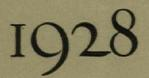


ARCHITECTURALENGINEERING Solution BUSINESS

PART TWO

DECEMBER

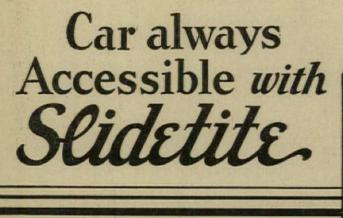


HOSPITALS REFERENCE NUMBER PRICE \$3 Just by glancing at the illustration shown below, you can see how easy and simple it is to open or shut *Slidetite* equipped garage doors. Instead of being outside, all *Slidetite* garage door hardware is *inside*. So *Slidetite* doors can't blow shut. They won't stick or sag. They won't rust. And because they do away with dangerous center posts, they give an unobstructed, full-width opening.

No matter what weather conditions may be, you can always get in and out of your garage as easily as you enter or leave your house—once you have installed *Slidetite*. In the most bitter days of winter, as in mid-summer, they respond instantly even to the light touch of a child. In brief, *Slidetite* is the very last word in garage-door convenience and efficiency!

Hanger for any Door tha

New York AURORA, ILLINOIS, U.S.A. - Chicago Boston Philadelphia Cieveland Cincinnati Indianapolia St. Louis New Orleans Des Moiners Minneapolia Kanasa City Los Angeles Sar Francisco Omaha Seattle Detroi Montreel RICHARDS-WILCOX CANADIAN CO., LTD., LONDON, ONT. - Winniper





Slidetite

Prevents this!

THE

BARRIER

NATCO BARS DISSATISFACTION

AJOB to go right from start to finish—to stay right year after year in service—needs Natco, the Complete Line of Hollow Building Tile. The varied Natco products fill every building need. Here are a few.

NATCO DOUBLE SHELL LOAD BEARING TILE for stuccoed structures. It bonds tightly with stucco on one face, plaster on the other. No warping, rotting, or rusting; the stucco sticks.

NATCO HEADER BACKER AND NATCO UNIBACKER for brick faced structures. They save dead load, labor, mortar, and time—provide so intimate a bond that full bearing value is allowed on the total thickness of the wall.

NATCO TEX-TILE AND NATCO COMBED FACE for finished face structures. Available in attractive shades for laying up an insulated, load bearing wall.

NATCO VITRITILE for finished interiors. A sanitary, beautiful tile, with one or both faces glazed, for interior load bearing walls and partitions. (Also furnished kerfed, or split for furring.) Easy to clean.

NATCO

The wall illustrated is built of Natco Tex-Tile, a hollow building tile with a texture face as beautiful as the finest tapestry brick, and furnished in a range of attractive shades. Natco Tex-Tile walls are strong, self-insulated, moisture resisting, require no painting, repairs or maintenance, are unaffected by the elements, are permanently attractive and permanently satisfactory.

Natco assures dependable deliveries —a responsibility that does not quibble or compromise—speedy, economical construction—a long span of completely satisfactory service. In construction as in use, Natco bars dissatisfaction.

NATIONAL FIRE PROFING COMPANY

General Offices: Fulton Building, Pittsburgh, Pa. Branch Offices: New York, Flatiron Bldg; Chicago, Builders Building; Philadelphia, Land Title Bldg; Boston, Textile Bldg. In Canada: National Fireproofing Co. of Canada, Ltd., Toronto, Ontario

NATCO

THE COMPLETE LINE of HOLLOW BUILDING TILE

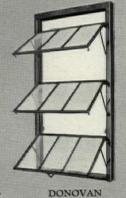
HOLLOW BUILDING TILE

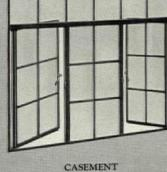
SAFETY and SANITATION in HOSPITAL BUILDINGS



90








DAYLIGHT AND VENTILATION: The ideal window for private rooms, solariums, operating rooms, laboratories, or any other hospital use is found among the various types of Truscon Steel Windows. Besides providing ample daylighting and ventilation, their steel construction insures the fire protection and sanitation so essential to hospitals. Truscon Window Specialists will gladly suggest methods of solving any problem.

FIREPROOF FLOOR CONSTRUCTION: For hospitals, Truscon Steel Joists provide fire-proof floor construction which is simply, quickly and economically installed. Soundproofness, sanitation and permanence are other advantages. Truscon provides both open truss and plate girder steel joists to meet every practical condition. Suggestions, estimates and literature are sent on request.

CRACKLESS PLASTER WORK: Metal Lath thoroughly reinforces the plaster against cracks and protects against fire. Truscon 1-A Lath is an ideal plaster base because of its perfect key and rigidity. The Truscon Metal Lath Line is complete, including 1-A and 2-A Lath, ³/₈" and ³/₄" Hy-Rib, Diamond Lath, Cornerite, Corner Beads and accessories stocked in our warehouses in distributing centers and by dealers everywhere.

Truscon Engineers in principal cities will cooperate with architects in any way desired

TRUSCON STEEL COMPANY, YOUNGSTOWN, OHIO Warehouses and Offices in All Principal Cities



Foundation 'for New York Dock Co., Brooklyn, N. Y. Russel G. Cory, Architect.

Not only do we place tapered concrete piles for such work as pictured, but if desired we will install the concrete foundations. We specialize in (1) Concrete Piles and (2) Concrete Work of any unusual nature, such as heavy monolithic foundations, docks, bridges, etc.

RAYMOND CONCRETE PILE COMPANY

New York, 140 Cedar St. Chicago, 111 W. Monroe St.

RA

CAST IN PLACE PILES COMPOSITE PILES PRECAST PILES PIPE PILES Raymond Concrete Pile Co., Ltd. Montreal, Canada Branches in Principal Cities



BUILDING FOUNDATIONS BULKHEADS AND DOCKS UNDERPINNING ETC. BRIDGES 91

KEWANEE STEEL BOILERS

Equally Efficient with Coal or Oil

> If you intend to burn oil in a boiler, three things are vital: Unimpeded Circulation-a High Firebox-and Great Strength.

Oil produces a quick, hot fire: Free and Rapid Circulation is necesssary in order that the heat may be absorbed by the water: Burning oil requires lots of air-demanding a firebox of generous proportions. And naturally the sudden temperature changes from burning oil put unusual stress on the firebox-so Great Strength is needed.

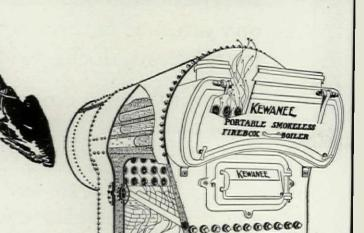
The water tube grate and header is built into Kewanee Smokeless Boilers in the high temperature zone of the firebox directly above the oil burner. The pumping action furnished by the rapid formation of steam in these tubes causes forced circulation of the whole large waterways. This circulation sweeps the steam bubbles from the heating surfaces and thus maintains the most effective condition for the transfer of heat.

> Ask for special data on burning oil in Kewanee Boilers

KEWANEE BOILER CORPORATION

Kewanee, Illinois STEEL HEATING BOILERS

Branches in 40 Principal Cities RADIATORS WATER HEATERS TANKS AND WATER HEATING GARBAGE BURNERS



All of these essentials are provided by Ke-

wanee design and steel riveted construction.

Part Two

The beautiful new Vento equipped Library of the Harvard Law School Library of the Harvard Law School Architects: Coolidge, Shepley, Bulfinch and Abbott, Boston, Mass. Engineers: Densmore, Le Clear & Robbins, Boston, Mass. Job: The Library of Harvard Law School, Harvard University, Cambridge, Mass. Blower Company Heating Contractor: Jas. S. Cassidy, Cambridge, Mass. Square Feet of Vento, 11,579





A representative section of a Vento Heating Unit.

A World-Famous Institution Chooses **VENTO HEATERS**

THAT led the engineers for Harvard Law School to choose Vento Heaters for its splendid new library? Nothing else but the desire for the best heating equipment available at reasonable cost!

And it is for this reason that dozens of America's finest buildings are similarly equipped with Vento Cast Iron Heaters.

After all, there is no substitute for quality and performance. And when these two factors are joined to fair prices and lifetime wear, no argument can stand against them.

Consider: Vento Heaters are absolutely correct in principle: they are built with infinite care to last as long as the building. Yet comparative bids show the net installed cost in most instances to be in favor of Vento.

Know more about Vento Heaters. Send today for our revised edition of engineers' data applying to this superior equipment.

ERICAN

816-820 S. MICHIGAN AVE.

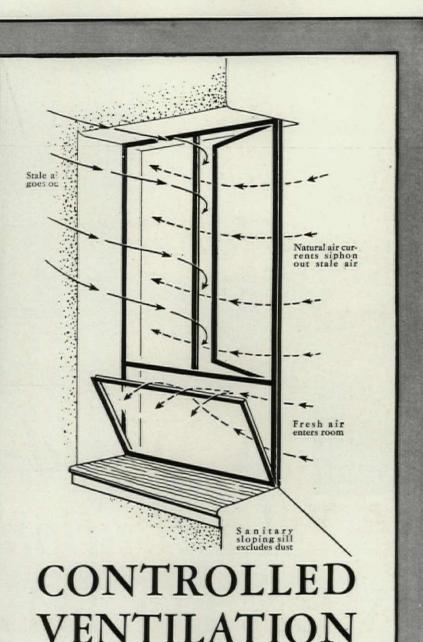
VENTO DEPT. V-312

CHICAGO, ILL.

Part Two

The perfected WINDOWS of STEEL for Office Buildings

1450 Lupton Combination Casements are being installed in the 31-story Smith-Young Tower. San Antonio, Texas, A. B. & A. M. Ayres. Architects. McKenzie Construction Company. Contractors



LUPTON Combination Casements set a new high standard of natural ventilation in multi-story buildings. The controlled ventilation and abundance of fresh air they provide give real comfort to building occupants.

The projected ventilator movement, originated by Lupton fifteen years ago, has reached the maximum efficiency of application in these new and perfected windows.

Already architects and engineers are installing these new Lupton Combination Casements in many notable office buildings. Send for Catalog P-50 which completely describes these windows.

DAVID LUPTON'S SONS COMPANY 2207 E. Allegheny Ave., Philadelphia



THE ARCHITECTURAL FORUM





WESTINGHOUSE ELECTRIC & MANUFACTURING CO., EMERYVILLE, CALIF. Bernard J. Prack, Architect and Engineer



BIRD & SON (ROOFING MANUFACTURERS) Chicago, Ill.

.

IRI

Bloxonend is made of Southern Pine with the tough end grain up. It comes in 8 ft. lengths with the blocks dovetailed endwise onto baseboards.

A Versatile Floor

Leading elevator manufacturers recommend BLOXONEND FLOORING for freight elevators; nationally known industrials

use it on factory areas; prominent school architects specify it for shops and gymnasiums. Its end-grain surface resists wear indefinitely and *stays smooth*. Inherently resilient, clean, odorless, dustless and sliver-proof, BLOXONEND makes the ideal floor for all surfaces exposed to trucking or excessive footwear. Write for specifications and sample.

> Carter Bloxonend Flooring Co. Kansas City, Missouri

Branch offices in leading cities-See Sweet's

SEFTON MFG. CORP. Chicago, Ill.

Other Users Include A. C. SPARK PLUG CO. ARMSTRONG CORK CO. AMERICAN CAN CO. ARMOUR & COMPANY C. M. & ST. P. Ry. CHICAGO EVENING POST CONDE-NAST PUBLICATIONS CREAM OF WHEAT CO. THOS. A. EDISON, INC. GREAT A. & P. TEA CO. GENERAL ELECTRIC CO. HEARST PUBLICATIONS HOOVER COMPANY INTERNATIONAL SHOE CO. LINK BELT COMPANY NEW DEPARTURE MFG. CO. NATIONAL CARBON CO. NATIONAL LAMP WORKS NATIONAL TEA CO. STEINWAY PIANO CO. U. S. GOVERNMENT VISCOSE COMPANY

Lay's Smooth Stay's Smooth

N-END



REGARDLESS of size or type of heating installation—the Milwaukee Valve Company has systems and specialities that work economically and efficiently.

Heating engineers and contractors know from experience that they can build prestige and make profits with Milvaco equipment. One manufacturer—one guarantee, means satisfaction to all.

For 27 years the Milwaukee Valve Company has also been specializing in the manufacture of the unexcelled line of "Milwaukee" standard brass valves, packed type radiator valves, gate, globe, angle, check valves, etc.

Write for complete information

MILWAUKEE, WISCONSIN OFFICES IN ALL PRINCIPAE CITIES

96

Colormix border and base Jamaica Hospital

Where hard type floors serve best

> Hospital for Joint Diseases, New York Buchman & Kahn, Architects

EFFICIENCY and economy demand hard-type floors in certain areas of the modern hospital. Colored, hardened COLORMIX concrete floors meet these requirements so completely that they have become a recognized standard for such areas as are pictured here. They are recommended by the A.H.A. Committee on Floors in their Bulletin No. 47.

COLORMIX is the original integral colored hardner and waterproofer which produces non-absorbent, dust-proof surfaces of tile-like beauty, gloss and hardness, easily kept clean and sanitary. Nine attractive colors available at a cost but a few cents a foot more than ordinary concrete.

Typical installations to which you may refer include The Hospital for Joint Diseases, N. Y. C.; St. Joseph's Infirmary, Louisville; Glockner Sanitarium, Hot Springs; Providence Lying-In Hospital; Asbury Hospital, Minneapolis; Jewish Hospital, St. Louis; and many others. Send for "The Colormix Floor Hand-book" in colors and samples of Colormix concrete free on request.

Laundry in Hospital for Joint Diseases

Nurses' Room Hospital for Joint Diseases

 ς

Corridor on service floor Hospital for Joint Diseases

Stairways Jamaica Hospital

Sales Offices in One Hundred Cities

Jamaica Hospital, Jamaica, L. I.


M. L. and H. G. Emery, Architects

THE MASTER BUILDERS COMPANY, Cleveland, O. Factories at Cleveland and Irvington, N. J.

COLORMIX FLOORS

ARCHITECTURAL ENGINEERING AND BUSINESS

Part Two



Made rugged ~ to give years of low cost operation

 $\mathbf{F}_{\text{heavy arm on the copper ball float, every part of the Jennings Sewage Ejector is carefully designed and staunchly made.$

Float mechanism is strong and located above sewage level check valve hinges are placed in air chambers to keep them clean—double disc gate valves are provided at inlet—and outlet. The entire unit is compact and sturdy—assuring low cost operation for years to come and with a minimum of attention.

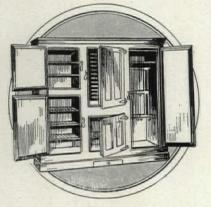
For apartment houses, hotels, office buildings or hospitals where drainage or sewage must be raised to the street sewer level—for municipal work in moving crude sewage from lowlying sections—for pumping effluent, sludge, and heavy liquids—there is no more reliable apparatus made than this Jennings equipment.





You will find more complete information in our Bulletin 67. Send for a copy.

WORLD'S LARGEST MANUFACTURER OF REFRIGERATORS FOR ALL PURPOSES



In Every Detail As You Would Build It

As an architect you are as much concerned with in-built quality as with outward beauty. Especially in the case of equipment from which service of such vital importance is required as refrigerators must deliver.

Inquire where you will, in the field of refrigerator manufacture the name which commands instant and undisputed respect is McCray. This prestige and position has been won by more than a third-of-a-century — 39 years to be exact — devoted to building refrigerators of the highest quality for every business.

In every hidden detail the McCray is built as you architects would build it. Finest materials, expert craftsmanship, soundest methods, everything to insure efficient, enduring service. Pure corkboard insulation is used in every McCray.

Stock models in many sizes and styles to meet all needs in homes, stores, markets, hotels, clubs, hospitals, institutions, florist shops. We also build to order to meet individual requirements. Our engineers will prepare blue prints and specifications based on your sketches, without obligation.

Every architect should have our portfolio on refrigeration for his files, as well as the current catalogs of our various lines. Send now for your copies.

> McCRAY REFRIGERATOR SALES CORPORATION 864 Lake St., Kendallville, Indiana

M^gCRAY REFRIGERATORS

Part Two

Consult **Troy Advisory Service**

in planning and laying out your institutional laundry

OOK into any Troy-planned, Troy-equipped institutional laundry and you will see that the equipment layout has been suited to the work to be done, the space available, the location of doors, windows and bin space. Linens and garments are passed through the several laundering processes without waste motion-in a direct line from one operation to another. Future expansion,

LAUNDR

also, has been provided for.


To assist the architect in giving these important factors the care and expert attention they deserve, Troy offers without charge the TROY ARCHITECTS' ADVISORY SERVICE-in planning, estimating and preparing specifications for laundry equipment in any type

Feel free to take advantage of it.

Chicago - New York City - San Francisco - Seattle - Boston - Los Angeles JAMES ARMSTRONG & CO., Ltd. European Agents; London, Paris, Amsterdam, Oslo Factories: East Moline, Ill., U. S. A.

SINCE 1882... THE WORLD'S PIONEER MANUFACTURER of LAUNDRY MACHINERY





Four Heggie-Simplex Steel Heating Boilers, gas fired, in the Charleston High School, Charleston, W. Va.


Gas Meters Run Slower With These Modern Boilers

HEGGIE-SIMPLEX Boilers having as much as 38% of their heating surface in the fire box are especially fitted for use with gas. Their rearfront-rear flue passage traps what heat has not already been absorbed in the combustion chamber. Water circulating freely around both the firebox and flues transfers heat to the outlet with maximum efficiency.

Electrically welded of steel, these boilers provide the crack-proof protection, essential to automatic firing. Designed for easy installation of grates, they are readily convertible to use with any fuel.

> Heggie-Simplex Boiler Co., Joliet, Illinois. Representatives in principal cities — telephone and address listed under "Heggie-Simplex Boiler Company."

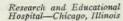




North Western Metal Lath Assures BUILT-IN Fire Resistance

The very nature of a hospital makes it imperative that its fire preventive efforts be as independent of the human equation as possible. Steel-Strengthened walls and ceilings —North Western Metal Lath, in connection with 3-coat plastering—provide a Full One

Hour Fire Safety Rating. Moreover, time little lessens the effectiveness of this built-in safety. And its lower cost makes it a logical alternative for more expensive, yet no more dependable, types of fire-proofing.






2-InchSolid Partitions Save Space

Part Two

In addition, solid metal lath and plaster partitions are sanitary, notably sound-proof, and permit of easy remodeling. We are glad to furnish specifications for this economical form of hospital contruction.



METAL LATH

U. S. Veterans Hospital-Chillicothe, Ohio Arch.-U. S. Quarter Master Dept.



Architects having hospital work on their boards are invited to critically inspect the plastering in any of the nationally known institutions in which North Western Metal Lath has been used. The marked absence of cracks, streaks and other plastering defects

bespeaks sound judgment on the part of the designer in his choice of a plastering base. And the attractive interiors and economy in decorating and repair costs are of course very satisfactory to the hospital authorities.

Metal Lath for Every Building Need

Contained in the North Western line you will find the one "best" plastering base for the work you have in hand. May we send you samples, together with our Recommended Specifications?



EXPANDED METAL CO. CHICAGO, U.S.A.






North Western Metal

Lath Lessens "Upkeep,"

-Retards Depreciation

Providence Hospital and Nurses Home-Oakland, Calif. Arch.-R. A. Harold, Sacramento, Calif.



This system is used for carrying chart records, miscellaneous hospital records, letters and medicine in liquid and powdered form. Glass containers are whisked hundreds of feet and gently deposited safe and sound at their destination, all in a few seconds. For saving time and doing the job efficiently, you can't go wrong in specifying Standard Pneumatic Tube Systems.




North St. Paul, Minnesota

sponsible architect.

New York Office, 420 Lexington Avenue Chicago Office, 549 West Washington Street Philadelphia Office, 3110 Market Street Ideveland Office, 119 Hippodrome Building Buffalo Office, 908 Ellicott Square Kansas City Office, 419 Manufacturers' Ex. Bldg. Milwaukee Office, 209 Wisconsin Avenue Los Angeles Office, 335 So. San Pedro St. Seattle Office, 301 Builders Bldg.

Double Door Overshot Terminal, Vacuum. Used at either initial or intermediate stations when silent delivery of carrier is required. 21/4-in., 3-in. and 4-in.

104



Adopted as standard by the leading sterilizer manufacturers

Two years ago Webster announced Series "78" fully Thermostatic traps for apparatus using "process steam" at 10 to 100 lbs. pressure.

It was pointed out that maximum efficiency of such equipment depended upon, first, complete discharge of water of condensation; next and most important, complete discharge of air. Webster Series "78" Traps perform both these functions quickly, auto matically and continuously.

During the past two years, Webster Series "78" Traps have been put through exhaustive tests by the leading sterilizer manufacturers and found so superior to the older methods of condensation and air removal that they are now widely used in outstanding sterilizer installations.

To assure your clients of the improved performance resulting from sterilizers equipped with Webster Series "78" Traps your specifications should read in part: "Provide a separate Webster Series "78" Trap or equal on each sterilizer unit to automatically and continuously discharge air and condensation from the steam compartment."

If complete data on the Webster Series "78" Trap would interest you fill in and mail the coupon below.

Warren Webster & Company

Pioneers of the Vacuum System of Steam Heating Camden, N. J. 52 U. S. Branch Offices In Canada, Darling Bros., Ltd., Montreal



Sterilizer Installations in these hospitals are equipped with Webster Series "78" Traps

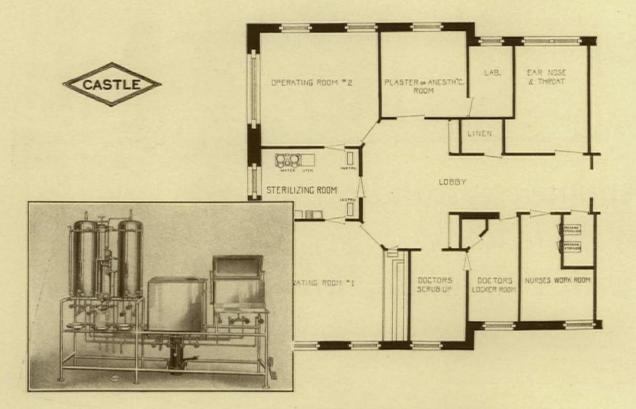
Baby Hospital, Oakland, Calif. Mercy Hospital, Buffalo, N. Y. Georgetown Univ. Hospital, Washington, D. C. Methodist Hospital, Dallas, Texas Ottawa Gen. Hospital, Ottawa, Ont. Cleveland Clinic Hospital, Cleveland, Ohio Beth Israel Hospital, New York City Columbia Presbyterian Hospital, New York City French Hospital, New York City St. Mark's Hospital, New York City Ontario Hospital, New York City Ontario Hospital, Orillia, Ont. W. C. A. Hospital, Jamestown, N. Y. Strong Memorial Hospital, Rochester, N. Y. Crouse Irving Hospital, Syracuse, N. Y. Hurley Hospital, Flint, Mich. Allentown Hospital Association, Allentown, Pa. Marietta Memorial Hospital, Marietta, Ohio Glenridge Sanitarium, Schenectady, N. Y. Worcester City Hospital, Worcester, Mass. Lee Homeopathic Hospital, Johnstown, Pa.

Warren Webster & Company, Camden, New Jersey

Please send Bulletin 1200-A giving facts regarding Webster Series "78" Traps for users of process steam.

NAME_______CITY______AF-12-28

CASTLE STERILIZERS



Recent Installations:

Montreal General Hospital, Montreal, Que. The Woman's & Children's Hospital, Chicago, II. City Hospital, Worcester, Mass. Bethesda Hospital, St. Paul, Minn. Providence Infirmary, Mobile, Alabama City Receiving Hospital, Los Angeles, Cal. Grady Hospital, Atlanta, Ga. St. Barmabas Hospital, Portland, Maine Children's Hospital, Winnipeg, Manitoba Haywood County Hospital, Winnipeg, Manitoba Haywood County Hospital, Winnipeg, Nanitoba Haywood County Hospital, Waynesville, N. C. Rex Hospital, Raleigh, N. C. Mercy Hospital, Valley City, N. Dakota St. Mary's Hospital Inverness, Nova Scotia Ohio State University, Columbus, Ohio General Hospital, Rochester, N. Y.

When you are writing plumbing specifications for a hospital, let us *then* help you with the sterilizers.

We shall gladly show you what our help is like if you will sign your name opposite.

Consultation on Hospital Sterilizing Room Layout

Perhaps we can help you with the sterilizer layout in a new hospital. Our experts are at your service if you wish. They are experienced in all sorts of sterilizer installations and can offer practical help in solving some of the ticklish problems that are bound to come up in laying out an operating suite.

Selection of sizes, location of interrelating units, specifications—are all matters on which we offer competent counsel without assuming any duties which are rightly others.



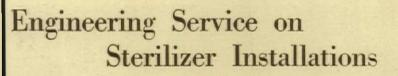
World's Largest Makers of Sterilizers for Hospitals, Physicians, etc.

CASTLE STERILIZERS

PRESSURE

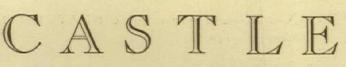
OLD

UTENSIL




Hospital Sterilizers must be planned before contracts are let, though the actual sterilizer contract may be a separate later matter. The plumbing and steam fitting specifications must be definitely correct in their sterilizer provisions at the very outset.


Help in making these is part of Castle engineering service. Our men are on call to deliver plans and specifications showing all roughing-in requirements for plumber, steam fitter and electrician. These working drawings are correct according to sterilizer requirements and meet the strictest codes of sanitation.



1209 University Avenue

Rochester, New York





Recent Installations:

Columbia Hospital, Astoria, Oregon Doernbecker Hospital, Portland, Oregon Polyclinic Hospital, Harrisburg, Pa. Memorial Hospital, Orand Rapids, Mich. City Receiving Hospital, Detroit, Mich. Baby Hospital, Oakland, Call. Georgetown University Hospital, Washington, D. C. Strong Memorial Hospital, Rochester, N. Y. Brownsville & E. New York Hospital, Brooklyn, N. Y. Methodist Hospital, Dallas, Texas Hurley Hospital, Flint, Mich. Cleveland Clinic Hospital, Cleveland, Ohio St. Joseph's Hospital, Boston, Mass.

Wilmot Castle Co., Rochester, N. Y. You may send the data which concerns architects to: No. 51 of a series of advertisements featuring prominent laundry installations



Architect: James Gamble Rogers

Part Two

The immense Columbia-Presbyterian Hospital, New York City. Its multi-story laundry building was designed in collaboration with the engineers of The American Laundry Machinery Company.

This multi-story laundry is different from present-day laundry design

RCHITECTS frequently have occasion to consult American Laundry Machinery Company engineers in working out unusual problems in the design of institutional laundries. Take the Columbia-Presbyterian Hospital, for example, at New York City-a medical center with a tremendous weekly tonnage of soiled linens . .

How the laundry problem was solved so satisfactorily for this great institution is an interesting story. The laundry is housed in a separate building, of multi-story design. The work is gravity-routed, from top-floor washroom

to bottom-floor finishing department. And, as you can readily understand, gravity holds operating costs down, too!

From this top-floor washroom, Columbia-Presbyterian Hospital's enormous weekly wash is gravity-chuted to the finishing equipment on the floors below. Have us send you photographs and blue prints of this unique "American" installation.

varied experience with every kind of institutional laundry, can give you counsel and suggestions that will be valuable to you. "American" engineers, in the light of their Their services are at your disposal, any time.

THE AMERICAN LAUNDRY MACHINERY CO., Norwood Station, CINCINNATI, OHIO

THE CANADIAN LAUNDRY MACHINERY CO., LTD. 47-93 Sterling Road, Toronto 3, Ont., Canada Agents: BRITISH-AMERICAN LAUNDRY MACHINERY CO., LTD. Underhill St., Camden Town, London, N.W. 1, England

108

THE ARCHITECTURAL FORUM



Home of J. H. Shreve at Cincinnati, Ohio. Masonite Insulating Lath was used to insure permanent freedom from plaster cracks and to provide protection from heat and cold

Modern plaster finish needs Masonite Insulating Lath for permanence

THE beauty of modern interiors is permanent when plaster finish is applied on Masonite Insulating Lath. For a Masonite plaster base insures freedom from unsightly cracks and lath marks.

Masonite holds plaster with a grip of 1000 pounds or more per square foot. And while it gives permanence to the interior beauty, it also gives enduring satisfaction, because of the way it insulates and deadens sound.

Write today for a sample of Masonite and Book of Specifications and Details.

MASONITE CORPORATION Dept. 6128, 111 W. Washington St., Chicago, Illinois Mills: Laurel, Mississippi



109

VAN ECULIPALENT SOLARD INCOMERCE DA MERT POLONO ULEAR THE COLONO LEARTH E COLONO LEARTH E COLONO ME FORM VAR ALOEOOL ENCOMMAN

110

Take the Kitchen Mind + with

The Van Kitchen of the Hotel Baker, St. Charles, Illinois, is simple, sturdy and efficient, capable of serving capacity business of the hotel without strain . . . yet with a minimum of space and equipment.

Part Two

C OMPLETING the hook-up of Van Coffee Urns on an urn stand. This Van Craftsman is typical of the superior workmen who have built into Van Equipment the calibre that has made it nationally respected and preferred. Nowhere will you find a more skilled or thorough organization. Their work is their pride.

Problem" off Your VAN Equipment >

EMEMBER one thing about kitchens in the beginning, and you can forget most things about them from that time on --- Specify Van Equipment! You and your client will then be sure of that trouble-free reliability and unfailing efficiency which go a long way toward guaranteeing success. And there will be no worries about speeding up service, replacing worn out equipment, or taking "time out" for repairs!

If you aren't planning a whole new kitchen -you can do wonders to an old one with the judicious addition of Van Equipment. A new range, coffee urn, dish warmer ... whatever you need can be added at a minimum of expense, with a maximum return for the investment. Van Equipment meets any appropriation - keeps the operating budget low year-in-and-year-out!


The careful buyer compares before buying. We urge you to compare Van Equipment with any other! Judge it for price, construction, quality and appearance. Investigate its method of manufacture. Then ask users. We welcome any comparison. We know that you'and your client will want Van Equipment and will be-like all Van userseven more enthusiastic as time goes on.

THE ALBERT P L. BARTH & CO., INC.

ALBERT PICK & COMPANY

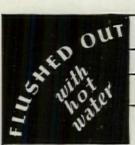
THE JOHN VAN RANGE CO., CINCINNATI, OHIO, Manufacturing Division

Coffee Shop Equipment is one of the specialties in the Van plant, where miles on miles of counter are constructed annually. This view shows the recently installed counter of the Hotel Baker, St. Charles, Ill.



For seventy years and more, Van Equipment has been built up to a standard. Every piece must measure up to the same rigid requirement! This is your assurance of superlative quality.

111



IHE ONLY LAUNDRY MODERN HOSPITAL

HOW IS THE GLASS-LINED CHUTE CONSTRUCTED?

ONE detail of modern hospital and hotel construction, important because it is economical, is the proper type of laundry chute to specify. Experience proves that every single Pfaudler chute installed during the last fifteen years has met requirements *exactly*. And what architect is not interested in recommending a proven product to his client?

The superiority of the Pfaudler chute is founded on the basic materials used in its construction. It is built of open-hearth steel, $\frac{1}{8}$ " in thickness onto which is fused a genuine glass enamel. This provides a degree of rigidity and sanitation equalled in no other chute. As long as the building stands so will a Pfaudler chute!

Made in two standard diameters, 18" and 24" inside, in 6'sections, the glass-lined chute may be obtained to meet the requirements of any building regardless of height.

The door throats are welded (not riveted) onto the tube proper, thus eliminating seams. The door frame assembly for both bottom elbow and service doors are reversible for either left or right hand swing. The doors are made of paneled aluminum, finished in gray "Duco."

A spray nozzle on the top section permits the ejection of hot water against the entire interior circular surface of the chute for cleaning purposes. In addition it also may be sterilized with live steam, a practice very desirable in hospitals.

\equiv Key to Diagram \equiv

1-34-inch nipple connection to flushing nozzle for joining to water service pipe. 2-3-inch coupling for ventilator pipe. 3-Dished aluminum door finisheoin gray "Duco." 4-Standard "Pfaudlerite" gasket. 5-2-inch standard pipe outlet drain connection.

1	Dia.	18"	24"
100	A	203811	20%
	в	18"	22"
	C	65"	69"

One of many recent institutional buildings to be equipped with Pfnadler chutes, is the Masonic Hospital, Utica, N. Y., shown in the photo below. Seven Pfaudler chutes have been installed in various buildings comprising this institution.

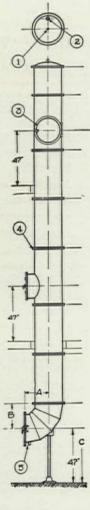


Left, view of the Pfaudler booth American Hospital Association Exhibit, San Francisco, 1928. Pfaudler has been a consistent exhibitor for manyyears. Below, Cook County Hospital, Chicago, where two Pfaudler chutes, installed in 1914, are still in excellent condition.









CHUTE THAT MEETS REQUIREMENTS exactly/

WHERE IS THE GLASS-LINED CHUTE INSTALLED?

While the institutions listed below represent only a few recent installations, they are representative of the modern trend toward Pfaudler Chutes. Where possible we have included the name of the architect (in italics), with whom you may wish to communicate on some point. The popularity of this chute with the architectural profession increases each year!

Partial list of recent installations only

Muniz Hospital Buenos Aires, Argentina

Essex County Sanitarium Verona, N. J. Arthur M. Maddock

Roosevelt Hotel Phoenix, Ariz. Wingren-Lawrence Glass Co.

Nurses Home Mt. Hope Retreat Mt. Hope, Md.

University of Minnesota Hospital Minneapolis, Minn. Edward Bjorklund

St. John Baptist School Mendham, N. J.

St. Regis Hotel New York City Leddy & Moore, Inc.

Hickory Grove Sanitorium Little Rapids, Wisc. Foeller, Schober, Berners

St. Mary's Hospital Quincy, Ill. Geo. Behrensmeyer

Michigan State Sanitorium Howell, Mich. Malcomson & Higgenbottom

Philadelphia Lying-In Hospital Philadelphia, Pa.

Girls Dormitory, Western Kentucky State Teachers College Bowling Green, Ky. B. B. Davis

Memorial Hospital Cumberland, Md. Zantzinger, Borie & Medary

Insular Penitentiary Rio Piedras, Porto Rico

Tiger Hotel Columbia, Mo. Simon Construction Co.

St. Mary's Hospital, Rochester, Minn., (below) has long enjoyed the use of a Pfaudler Chute, having installed it in 1921. The simplicity of disposing of solide laundry is clearly demonstrated in the photo at the right.

Neurological Institute Medical Center New York City Jas. Gamble Rogers, Inc.

Pittsburgh City Home and Hospital Mayview, Pa. Fisher & Wood Co.

Christ Hospital Nurses' Home Cincinnati, Ohio Tietz & Lee

State Infirmary Glengardner, N. J. Van Doren & Emens

Dante Sanitarium San Francisco, Calif. S. Racori Construction Co.

Masonic Home Buildings Utica, N. Y. Kinne & Frank

Emergency Hospital Annapolis, Md. Hopkins & Burton

Washington State School for Deaf Vancouver, Wash. C. F. Martin, Contractor

Egleston Memorial Hospital Atlanta, Ga. *Morgan & Dillion*

Presbyterian Hospital Newark, N. J. Sutton, Sutton, Calkins

Mississippi State Hospital Howell, Miss. N. W Averstreet

N. W Averstreet

Nurses Home, Highland Hospital Rochester, N. Y. S. Firestone

Edinburg City Hospital Edinburg, Tex. R. W. Briggs Construction Co. Ellis Hospital Schenectady, N. Y. Harris & Richards

W. A. C. Hospital Jamestown, N. Y. Oliver R. Johnson

Piccadilly Hotel New York City

Good Samaritan Hospital Lexington, Ky. Mercy Hospital, Gary, Ind.

Stark County Tuberculosis Hospital Canton, Ohio A. L. Thayer

Cook Memorial Hospital Fort Worth, Tex. W. G. Clarkson & Co.

Mary McClelland Hospital Cambridge, N. Y. Geekie, Naughton, Inc., Contractors

Ft. Wayne Lutheran Hospital Ft. Wayne, Ind. Rump-Kintz Co., Contractors

Children's Hospital, Iola Sanitorium Rochester, N. Y. Adam Graf & Son, Contractors

Hudson Towers Hotel Hospital New York City

John Dibert Nurses' Home New Orleans, La. Geo. J. Clover & Co.

Holy Name Hospital Nurses^{*} Home Teaneck, N. J. Whyle Construction Co.

Mills Memorial Hospital San Mateo, Cal.

Chester County Hospital West Chester, Pa. York & Sawyer

Addre

FOR COMPLETE SPECI-FICATIONS ON THE GLASS-LINED CHUTE MAIL THIS!

	A DECEMBER OF THE OWNER OWNE
THE PFAUDLER COMPAN	Y
89 East Avenue, Rochester, N.Y.	
You may send me a copy of Bullet specifications of the Pfaudler Chut	

City.





113






......

A.F. 12-28

A.P.W. PAPER COMPANY, ALBANY, N.Y. U.S.A.



Onliwon towel cabinet, solid white porcelain. Can also be supplied with nickel silver door and lock.

Better looking . . . fool-proof cabinets

NLIWON cabinets present a neat appearance and will actually save you money.

For they permit quick servicing . . . are easy to refill . . . and do not get out of order . . . strong and staunchly built to last for years. Onliwon towels help you save,

too. They are double folded, thus increasing absorbency while doubling the strength of the towel in the hand. One Onliwon towel does the work of two ordinary towels.

A. P. W. Paper Company, Albany, New York, U.S.A.



BOOK DEPARTMENT

"THE THEORY OF STRUCTURES"

Reviewed by FRANK W. SKINNER

PROFESSOR SPOFFORD'S long theoretical re-searches and experience as professor of civil engineering at the Massachusetts Institute of Technology, justly famed for its unusually high standards and thorough training in scientific and mathematical subjects, plus his distinguished record of design and construction in his consulting capacity, have well qualified him as an authority on the principles and methods of analysis and computation of bridges, buildings, roofs, arches, trusses, and girders that are essential elements of a large proportion of architectural and engineering construction. His thoroughness, clear thinking and writing, keen analysis and simple, direct methods, accurate, workable results and complete treatment of fundamentals, illustrated by everyday examples that demonstrate applications, make this volume not only authoritative, but exceptionally convenient and attractive both for study and for application to practical problems.

While it is primarily a comprehensive textbook for the technical student, it is exceptionally useful to the busy architect, engineer and designer who may follow it implicitly, and rely on it for rational and accurate methods of computation easily understood and efficiently applied. Its broad engineering field also covers features not

usually specialized in by architects but which are here discussed and accessible in case of need. The chapters on Outer and Inner Forces, Laws of Statics, Reactions, Shears and Moments, Influence Lines, Concentrated Load System, and Graphical Statics, if carefully assimilated, afford adequate knowledge for the appreciation, understanding and solution of most ordinary stress problems. Especially valuable to the architect are the chapters on Framed Bents for High Buildings; Design of Columns and Tension Members; Beam Design, Plate Girder Design, and Space Framework; while the chapters on Three-hinged Arches, and on Masonry Arches with Fixed Ends, although specifically prepared for bridge work, are equally applicable to the principles involved in arches for walls, roof trusses and other architectural details. Chapter IV gives very simple explanations of shear and moment formulæ by which the strength of steel, concrete and wooden beams may be computed, and handbook tables checked or verified give an easy and rapid check on a large proportion of the members of ordinary floor construction. A convenient list of commercial dimensions of beam timbers and examples of computations for wooden steel beams is included. Chapter V presents a thorough discussion of

0

"Hotel Planning and Outfitting"

EDITED BY C. STANLEY TAYLOR and VINCENT R. BLISS

Here is a volume which for the first time adequately reviews the entire subject of the modern hotel,—its planning, designing, equipping, decorating and furnishing. It covers every detail, from the beginning of sketch plans to the registration of guests when the house has been completed and opened. All the different types of hotels are dealt with,—the Modern Commercial Hotel, the Residential or Apartment Hotel, the Resort Hotel, and the Bachelor Hotel. The volume is replete with views of hotels in different parts of the country; their exteriors and interiors, and in many instances their plans are included and fully analyzed. The editors have been assisted in the preparation of the work by widely known hotel architects and interior decorators and by actual operators of hotels,—practical men, experienced in the management of the "back" as well as the "front" of a hotel. The volume's treatment of hotel furnishing and equipping constitutes the final word on this important subject. There are included views of hotel restaurants, cafeterias, kitchens, pantries, "serving pantries," refrigerating plants and all the departments which are necessary in a modern hotel of any type. The work is of inestimable value to architects, builders and engineers, as well as to practical hotel men.

438 pages, 81/2 x 111/2 inches-Price \$10

ROGERS & MANSON COMPANY 383 Madison Avenue, New York

Any book reviewed may be obtained at published price from THE ARCHITECTURAL FORUM

single and multiple-web plate girders and the formulæ necessary for the computation of stresses and the proportioning of rivets, splices, stiffeners, flange plates, connection angles and fillers, besides consideration of practical details and illustrative problems that can be easily followed and applied for long or heavy spans in public and industrial or commercial buildings, etc. Chapter VII summarizes truss theory and the analytical and graphical methods of analysis and computation, determination of shear stresses and shear methods; it gives diagrams of typical trusses and examples of problems in stress determination, besides covering features most likely to occur in architectural work.

The discussion of three-hinged arches in Chapter X includes data on influence and stress tables that can be applied to long-span armory and auditorium trusses, etc. There is in Chapter VI a brief discussion and an explanation of popular formulæ for short and long columns. It shows principal types of riveted columns, briefly investigates eccentric forces, flexure and thrust, dimensions and cross sections, and illustrates methods of design and computation. Chapter XVI on Space Framework deals with structures composed of end-connected bars lying in more than one plane, which, owing to the arrangement of members, cannot be solved by division into several planar structures, and is devoted chiefly to computations of stresses and reactions in tripods, pyramids, frustums, polygonal rings and the Schwedler dome, illustrated by the solution of sample problems. Chapter XXI, the last in the volume, develops, explains and applies approximate methods of determination of stresses due to lateral forces, such as those from wind

Architectural Construction

By WALTER C. VOSS and RALPH COOLIDGE HENRY

DEALS with all types of construction, from the simplest suburban structure of wood to the more complex fire-resistant construction of our large cities, fully illustrated and described. The work consists of 358 plates, 9x11½ ins., 381 figures and 1246 pages and includes complete working documents of executed buildings, photographic records of results accomplished, with original drawings, details and specifications by a number of well known American architects.

ROGERS & MANSON COMPANY 383 MADISON AVENUE NEW YORK pressure, earthquakes, machinery vibrations, etc., in portal type framed bents of tall buildings where diagonal bracing is omitted and where the girders are rigidly fastened to the columns by connections capable of transmitting large bending moments through the columns to their foundations. These methods are based on assumptions that there are points of contraflexure of columns and girders and that the direct unit stresses and shears in columns are proportionate to the comparative locations of the columns with reference to the direction of the wind.

Data especially valuable to structural engineers and bridge engineers are given in other chapters that discuss bridge trusses with secondary web systems, trusses with multiple web systems, lateral and portal bracing, transverse bents and viaduct towers, skew bridges, lateral bracing trusses, transverse bents in mill buildings, long-span bridge types, cantilevers and equations of conditions, riveted truss joints, bridge pins and the arrangement of members on pins, statically indeterminate girders and trusses, continuous girders, three-moment equation, theory of least work, slope deflection theorem, redundant members and temperature stresses, swing bridges, masonry dams, earth pressure, cohesion and friction, and surcharged walls.

The volume is neither elementary nor complex; it does not abound in short cuts, easy approximations or long tables giving general results by inspection or interpolation. It does not serve as a handbook of arbitrary, empirical or commercial information for the non-technical designer incompetent to analyze and compute. It is a book easily digested by a designer familiar with simple computations and analysis who will find it a guide to the

American Architecture By Fiske Kimball WRITTEN for the layman as well as for the architect, Mr. Kimball presents a survey of American architecture from its first beginnings in the seventeenth century to its latest achievements in the twentieth. Mention of no important detail is omitted, and the carefully prepared text is accompanied by well selected illustrations in half-tone.

262 pages, 5½ x 8½ inches Price \$4

ROGERS & MANSON COMPANY 383 Madison Avenue · New York

Any book reviewed may be obtained at published price from THE ARCHITECTURAL FORUM

You will want to know about the **National Lumber** Consultants

SERVICES of the National Lumber Consultants, a staff of 100 trained men organized to help wood consumers get the best results from this material, are constantly available to architects all over the country. The Consultants group consists of architects, engineers, construction experts and wood technologists-men qualified by experience and training to assist you with your unexpected lumber problem.

How Consultants can serve you

You may want specific information on the successful use of short length lumber . . . the right size joists for an unusual type of span . . . proper grade of lumber to meet a particular requirement. A Consultant can bring this information to you. Another time you may want to know the insulating value of lumber for a certain type of construction . . . the latest way of preventing deterioration . . . the possibilities of a certain wood for interiors. As specialists in their line, these men are constantly on call to amplify further your own broad knowledge of lumber and its uses.

There is no charge whatever for this service. You may feel free to call on it at any time.

There is a Consultant near you

National Lumber Consultants are stationed in the 13 conveniently located offices of the National Lumber Manufacturers Association and at the offices of 17 affiliated associations. You can arrange to have a Lumber Consultant call on you by communicating with the nearest office.

Booklets you will want to have

Supplementing the Consultants Service you will find two booklets, "Frame Construction Details" and "Maximum Spans for Joists and Rafters" especially valuable for your office library. "The Cost of Comfort" will be indispensable for the solution of your heat insulation problems. Also, an interesting leaflet describing the Consultants Service is ready for you.

Why not send the convenient coupon now?

CERTIFIED BY CENTURIES ...WOOD.. Use it - Nature renews it

THESE 17 great associations affili-ated with the National Association maintain service organizations that coordinate with the general technical service of the National staff:

- coordinate with the general technical service of the National staff:
 and the service of Service of Service of Service of the Service of the Service of the Service of Se

State

National Lumber Manufacturers Association Transportation Building, Dept. 5001, Washington, D. C.

Gentlemen: Kindly send me the booklets checked:

- □ 100 Lumber Consultants at Your Service (FREE) □ Maximum Spans for Joists and Rafters (FREE)
- □ Frame Construction Details (\$1.00)
- Cost of Comfort (FREE)

Name Firm Street

NATIONAL LUMBER MANUFACTURERS

City.

ASSOCIATION

WASHINGTON, D. C.

New York	Atlanta 1	Pittsburgh	Boston	Chicago		napolis
Dallas	Memphis	San Francisco	Port	land, Ore. Kansas		Minneapolis
"American	a Standard	d Lumber	from	America's	Best	Mills"



KITCHEN MANAGEMENT Construction, Planning, Administration

J. O. DAHL Author of "Restaurant Management"

HERE is a work of enormous value to restaurant owners and managers, architects, chefs, stewards, kitchen engineers and manufacturers, in fact to all in any way connected with institutional kitchens. The author is a well known authority in the hotel and restaurant field. This book is the result of his experience, and of his interviews with literally thousands of experts, over 200 of whom directly cooperated in preparing the work.

of whom directly coöperated in preparing the work. It discusses expertly all phases of kitchen design, construction, equipment, and administration. It points out methods of standardizing every branch,—and in the most efficient, economical manner. Filled with practical suggestions and concrete examples, this work will save owners and managers of large kitchens many thousands of dollars. It is indispensable in the equipment of restaurants, hotels, clubs and community houses, and in architects' offices.

Price \$5

ROGERS & MANSON COMPANY 383 Madison Avenue New York

REAL ESTATE MERCHANDISING

By Albert G. Hinman and Herbert B. Dorau Assistant Professors of Economics, Northwestern University School of Commerce; Research Associates, Institute for Research in Land Economics and Public Utilities

50

A complete review of the business of dealing in real estate. It deals with the conducting of an active real estate business, with the buying and selling of realty by private investors, and with the improvement and holding of property for revenue. An eminently practical work on an increasingly important subject

363 pp., Price \$6

ROGERS & MANSON COMPANY 383 Madison Avenue New York solution of almost any ordinary structural problem, useful for reference and for reviewing mathematical and analytical methods. It is especially valuable to the allround designer having occasional framed structures of special character, and it summarizes advanced methods.

THE THEORY OF STRUCTURES. By Charles M. Spofford, 587 pages, 6 x 9 ins. Price \$6. McGraw-Hill Book Company.

PRACTICAL COLOR SIMPLIFIED. By William J. Miskella. 113 pp., 534 x 9 ins. \$3.50. Finishing Research Laboratories, Inc.

RCHITECTURE and interior decoration, if they are to entirely serve their proper functions, involve much use of color; unless they make use of the resources which color affords, architecture largely fails to meet its opportunities, and decoration becomes thin and anæmic. Americans have been said to be "afraid of color," and to be given to adopting cautious and tentative schemes which involve little of its use, the result of which leaves much to be desired. It is only during the past few years that color, so far as America is concerned, may be said to have come into its own, due of course to a better understanding of color and use of its resources to create that vitality which it is one of the purposes of architecture and decoration to supply. This volume is a valuable addition to a series of handbooks on the use of color. It deals with the subject in a way which is direct and logical, and one of its parts discusses the use of color and lighting in theaters and display windows, which of course are largely dependent upon lighting and color.


REAL ESTATE QUESTIONS AND ANSWERS. By I. Flapan. 342 pp., 6 x 9 ins. Price \$5. Prentice-Hall, Inc., New York.

HE development of many an architect's practice has come to involve considerably more than was imagined even a few years ago. Securing excellence of design and planning, important as it is, no longer constitutes the sole or even the chief end of an architect's endeavors, for securing the best and most efficient equipment of many kinds is now of as great if not greater importance, and lately the architect has been forced to enlarge the range of his activities by adding the exercise of other functions which touch even when they do not at least partially cover what is generally regarded as the province of the real estate operator. The client in many instances now looks to his architect for guidance through a maze of detail and technicality regarding the acquisition of property and its improvement. This involves matters of title, contract, payment, profitable investment, loans, bond issues, leases, etc., and added to all this there comes what constitute logically the architect's proper functions,the designing and planning of what is to be built. The architect, even though he may have at his beck and call the best of counsel and many of the adjuncts of big business, may well learn from whatever source he may.

This work, prepared by a member of the New York Bar, who is also manager of the Bronx County Mortgage Company, while intended primarily for the laity in general or for those who are about to enter the field of real estate, is filled with matter of interest to the architect. The author discusses, intelligently, the legal principles involved in real property in addition to the everyday problems of the practical side of real estate. The book

Any book reviewed may be obtained at published price from THE ARCHITECTURAL FORUM

SERVICE DATA FOR PROTECTIVE PAINT USERS CASE NO. 7




Washington Gas Light Company, Washington, D. C.

For severe service conditions, these gas producers use Dixon's **PAINT** –

AND, they have used it in quantities for years. gases invariably found around gas holders requires

Shown above are three of their gas holders recently painted with Dixon's Silica-Graphite Paint, and Dixon's Aluminum - Graphite Paint. The size of these jobs can be better understood when we consider that these holders have a capacity of 2,000,000 cu. ft. 2,500,000 cu. ft., and 3,000,000 cu. ft. respectively.

The selection of Dixon's Paint for this service is no The Washington accident. Gas Light Company knows from experience that extremes of weather conditions com-bined with the destructive



Adequate Protection at Minimum Ultimate Cost

a special kind of paint. They know, too, from experience that Dixon's, both the Silica-Graphite and Aluminum-Graphite Paints offer ideal protective coatings for this type of severe service.

The experience of the Washington Gas Light Company is the same as thousands of other industrial plants, railroads, chemical works, and the like who have used Dixon's Paints for years to protect their iron, steel and wooden structures from costly rust, corrosion, and process deterioration conditions.

is divided into eight complete sections. Each section gives a brief outline of its subject. Immediately following each outline, questions exactly like those met with in everyday practice are asked and answered. A few of the questions answered are:

When may a purchaser be compelled, specifically, to perform his contract, although title to the property purchased is defective and unmarketable?

What is meant by a "dummy" in realty transactions?

Is it permissible for a broker to receive compensation from both sides?

What is the difference between "sales talk" and misrepresentation?

What is a "cloud" on a title, and how can it be removed?

What is the significance of the phrase, "time is of the essence," in a contract for the sale of real estate?

What is meant by a merger of the terms of the contract in the deed?

What is a quit-claim deed?

Answers to 367 technical, legal and financial real estate questions are given. This complete question and answer book gives solutions to 93 realty problems and presents 33 filled-in real estate forms, taken from actual transactions. It is unlike any other real estate book on the market,—it will help anyone interested in real estate to better understand all the intricate phases of the subject by supplying just the information needed to make success more certain and more rapid, and the value of the work to architects and builders and to engineers is great.

BUILDING THE HOUSE OF GOD. By Elbert M. Conover. 217 pp., 6 x 8½ ins. Price \$2.50. The Methodist Book Concern, New York, Chicago and Cincinnati.

T HE designing of churches, along with the designing of structures for purposes secular, shows steady improvement. One has but to look back over the past one or two decades to realize that there were then hardly more than two or three American architects who possessed more than casual interest or more than average ability in the construction of churches, and those few were concerned chiefly, if not solely, with commissions of large extent involving considerable cost; the church of small or medium size was left to chance, with results which were not always encouraging. At present there are many architects whose church work is of great excellence, and the architectural publications are constantly presenting illustrations and plans of small churches,—sometimes very small,—which are admirable.

Many of the large religious bodies, realizing perhaps the need of improvement in church design and sensing the drift of public opinion, have established "departments of architecture" from which, under the supervision of trained architects, plans and designs are supplied to congregations about to build. This volume, issued by the Methodist Book Concern, is a review or survey of the activities of such a department, giving illustrations of many churches of varying sizes, and abounding in suggestions likely to be of value and interest to building committees and others concerned with the erection and equipment of churches and their accessory buildings. The volume lacks, however, the names of the architects who designed the churches illustrated.

PROVINCIAL HOUSES IN SPAIN By Arthur Byne & Mildred Stapley

ARCHITECTS value Spanish types of domestic architecture because of their simplicity of design and plan and also because they are easily developed in materials inexpensive and easily had. Spain offers a choice of several kinds of residence architecture, types sufficiently different from one another to afford considerable range of selection, yet all possessing the same strength and virility, the excellent lines, the same graceful but unaffected grouping, and the discriminating use of detail which renders distinguished so many Spanish domestic buildings.

Houses in various parts of the Spanish peninsula, particularly the buildings of medium size in rural districts or provincial towns, offer excellent precedent for use in different parts of America where climate conditions are about what prevail in the provinces of Spain.




IN this volume two well known writers on Spanish architecture and decoration review the various forms which are given to the small or medium sized house in Spain. To render the work as helpful as possible to architects, the authors have included many plans and drawings of different kinds, details of such exterior parts of buildings as friezes, cornices, windows, timber overhangs, soffits and balconies, or of such interior parts of the structure as ceilings, fireplaces, doors and stairways. Part of the work deals with the tiles, pottery, ironwork, plaster in relief and the other forms of craftsmanship which contribute so much to the excellence of domestic architecture in Spain. It is a work likely to be invaluable to the designer.

The book contains text and 190 plates 12^{1/2}x16 inches, and is bound in cloth. Price \$30, postpaid.

ROGERS & MANSON COMPANY, 383 Madison Avenue, New York

Any book reviewed may be obtained at published price from THE ARCHITECTURAL FORUM



No building-up or aligning to install Screwless Plates

Hubbell Metal Under-plate automatically brings the device flush with plaster. Then, snap on a Screwless cover-plate of Bakelite.

S INCE most walls are uneven the automatic aligning feature of Hubbell Screwless Plates almost invariably saves from 25 to 50% of installation time.

No building-up necessary when Screwless Plates are installed. The Hubbell Metal Under-Plate; to which the Screwless Cover-plate of Bakelite is snapped, automatically brings switch or receptacle flush with the plaster line. Then, only a moment is required to snap the Screwless Plate fast—in perfect alignment.

Hubbell Screwless Plates of Bakelite can be furnished to match exactly any color, wood, marble or plaster finish. This service makes it possible to harmonize switch and outlet plates with every room. Prospective tenants especially appreciate this feature, as well as the perfectly insulated, "dead front" surface of Screwless Plates.

All of these advantages are fully explained in our A. I. A. Bulletin No. 31c-7. The coupon will bring a copy promptly.

7 7

HARVEY HUBBELL, Incorporated BRIDGEPORT, CONNECTICUT, U.S.A.



HUBBELL	Screwless Plate.	5
IIODDLLL	Juliuss 1 mills	,

Name

Addr

City

Boston, Mass. 176 Federal St. Atlanta, Georgia 138 Marietta St. H. C. Biglin

New York City, N. Y. 30 E. 42nd St.

Mail coupon to our nearest office Main office : Bridgeport, Conn.

> Chicago, Illinois 318 W. Washington St. Denver, Colo. 1109 Broadway The Sales Service Co.

Philadelphia, Pa. Fifth St. — Philadelphia Bourse (Exhibition Dept.)

San Francisco, Cal. 390 Fourth Sr. Garnett Young & Co.

	Please send A. I. A. Bulleti	n No. 31c-7	
		The second	
ess			<u> 19</u>
und State			AF-12-28

A modernistic conception of sound waves after a photograph by Dr. Paul E. Sabine

Where Sound is a Problem we Offer a Complete Solution

GeneralLY speaking, control of sound falls into one of two broad classifications: the control of reverberation of the sound created in a room; and the prevention of undesirable sound travel.


Sabinite Acoustical Plaster, through reduction of reverberation, makes audition perfect in audience rooms; it also reduces the noise level within rooms, making them quiet.

The USG System of Sound Insulation is a supplemental construction adaptable to any type of structure. It prevents objectionable sound travel from the room in which it is created to other rooms or parts of the structure. It embraces the treatment of walls, floors, ceilings, ventilating ducts, mechanical equipment, etc.

Both Sabinite Acoustical Plaster and the USG System of Sound Insulation are fire and vermin-proof, durable, completely decoratable, and preserve their sound functions permanently.

The United States Gypsum Company offers to architects an authoritative service which covers any problem relating to sound. Completely equipped to handle every phase of the sound problem under "money-back" guarantees of performance, the company gives competent and unbiased advice. Your acceptance of this service means an *undivided responsibility* and *guaranteed results*.

If you will send us plans or sketches with information as



to occupancy and results desired, we will gladly provide without charge or obligation an analysis of any sound problem, accompanied by adequate recommendations for its solution.

SABINITE ACOUSTICAL PLASTER USG SYSTEM OF SOUND INSULATION UNITED STATES GYPSUM COMPANY, 300-R WEST ADAMS ST., CHICAGO, ILLINOIS

CONTENTS FOR DECEMBER 1928

Hospital Reference Number

PART ONE-ARCHITECTURAL DESIGN

Cover Design: College of the Vizcainas, Mexico City
From a Water Color by Edward A. Batt
The Editor's Forum Page 33
Medical Center, New York Frontispiece
PLATE ILLUSTRATIONS Architect Plate
Country Hospital, Shanghai 129, 130
L. E. Hudec
Highland Hospital, Oakland, Cal. 131, 132
Henry H. Meyers
Halifax District Hospital, Daytona Beach,
Fla. 133, 134
Charles C. Wilson and Stevens & Lee
St. Joseph's Home and Hospital, San Francisco 135
Bakewell & Brown
Children's Hospital, Cincinnati 136
Stanley Matthews-Elzner & Anderson
Louis Allen Abramson
Hollywood Hospital, Los Angeles 138
Robert H. Orr
Hurley Hospital, Flint, Mich. 139
Thielbar & Fugard
California Lutheran Hospital, Los Angeles 140
Walker & Eisen
St. Elizabeth's Hospital, New York 141
James W. O'Connor
Beth Israel Hospital, Boston 142
Densmore, LeClear & Robbins
Hospital of the Good Samaritan, Los Angeles 143, 144
Reginald D. Johnson
St. Luke's Convalescent Hospital, Greenwich,
Conn. 145, 146
William S. Gregory and Ernest Flagg
Green's Eye Hospital, San Francisco 147
Frederick H. Meyer
Tuberculosis Hospital, Philmont, N. Y. 148
Tooker & Marsh
Cottage Hospital, Grosse Pointe, Mich. 149
Stevens & Lee

PLATE ILLUSTRATIONS A	rchitect	Plate
Solemar Hospital, South Dartmouth, M Kendall, Taylor		150
Mills Memorial Hospital, San Mateo, C Lewis P.		151
Jewish Hospital, St. Louis Graham, Anderson, Probst &	White	152
General Hospital, Lincoln, Neb. Davis &	Wilson	153
Robinson Building, Homeopathic H Boston		154
Kendall, Taylor Palmer Memorial Hospital, Boston Ernest W. 1	1	55, 156
Shriners' Hospital, Portland, Ore. Sutton & N	1	57, 158
Cunningham Sanitorium, Cleveland Vernon Redding & As	1	59, 160
LETTERPRESS	Author	Page
Medical Center, New York C. Charles Burlingam. Ward Building, William H. Maybury		777
torium, Northville, Mich.		825
Children's Clinic, Memphis		826
Hospital Planning and Its Trend Frank E. Cl	hapman	827
St. Vincent's Hospital, Los Angeles General Considerations in Planning a	Small	833
Hospital H. Eldridge Han	naford	873
Deaconess' Hospital, Cincinnati		881
Grant Hospital Nurses' Home, Chicago Nurses' Home, South Side Hospital, Ba		882
N. Y.		884
Nurses' Home, State Hospital, Anna, I Edgar		885
Planning and Arrangement of an Eve H		887

Frederick H. Meyer

943

PART TWO-ARCHITECTURAL ENGINEERING AND BUSINESS

The Modern Hospital Under Construction		LETTERPRESS Author
Front	ispiece	The Lighting of Hospitals
LETTERPRESS Author	Page	Kirk M. Reid
Hospital Details and Finish Edward F. Stevens	889	Electrical Equipment for Hospitals Walter V. Batson
Hospital Construction in Warm Climates Myron Hunt	899	The Hospital Heating and Refrigerating Plants Alfred Kellogg Quiet for Hospitals
Providing for Hospital Equipment H. E. Hannaford	903	Clifford M. Swan Modern Hospital Sanitary Installations
Outline of Considerations in Hospital Planning Isador Rosenfield	909	A. R. McGonegal Business Relations With Hospital Building
Hospital Building Costs Carl A. Erikson	913	Committees C. Stanley Taylor

PARKER MORSE HOOPER, A.I.A., Editor

KENNETH K. STOWELL, A.I.A., Associate Editor

Contributing Editors:

Harvey Wiley Corbett; Aymar Embury II; Charles G. Loring; Rexford Newcomb; C. Stanley Taylor; Alexander B. Trowbridge

Published Monthly by

ROGERS & MANSON COMPANY

383 Madison Avenue, New York

Howard Myers, Pres.; James A. Rice, Vice-Pres.; Paul W. Hayes, Vice-Pres.; Robert Sweet, Sec. and Treas.

124

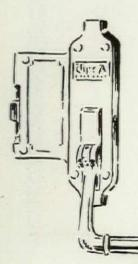
Self-Releasing Fire Exit Latches

Sweets, Pages B2036-2039 AIA 27c5

> If it were possible for every architect and every theatre owner to see the ghastly ruins of just one theatre fire, there would never be another theatre constructed without Von Duprin latches.


VONNEGUT HARDWARE CO. Indianapolis, Ind.


3





Part Two





BROOKLYN EYE AND EAR HOSPITAL CROW, LEWIS & WICK, ARCHITECTS

FROM A PHOTOGRAPH BY LEAF LEWIS

The Architectural Forum

VOLUME XLIX

THE ARCHITECTURAL FORUMA DECEMBER 1928

NUMBER SIX

HOSPITAL DETAILS AND FINISH

BY

EDWARD F. STEVENS

WHILE the architectural plan of the hospital with its correlation of one department with another, its protection of the patient from disturbing elements, etc., is most essential and necessary, the intimate details of finish, hardware, plumbing fixtures, floors and decorations have much to do with the comfort and well being of the patient and indirectly with the success of the institution. However fine the exterior design, and this is essential, each department must dovetail with another, and the essential parts of this dovetailing are the details and finish.

Perhaps there is no more discussed detail of the hospital than the floors, and most careful statistics have been compiled by hospital committees as to the wearing qualities, suitable colors, fitness of position, etc., of various materials. Many floor materials have been developed, tried and "found wanting." Others have proved satisfactory for a period of years, only to develop serious defects in manufacture until the hospital architect is "put to it" to know how to advise wisely. No material can be equally good for every place, but a material should be selected, (a)for its suitability for the location, (b) for color effect, (c) for its lasting qualities,—and just a few of these are mentioned here.

Cement. Perhaps more floors and bases are made of Portland cement than of any other material, principally because of its cheapness combined with its hygienic qualities; when properly treated it is very satisfactory, particularly for basements, room bases, and borders to floors where other materials are used for centers.

Terrazzo. No more enduring floor has been found than terrazzo,—a combination of marble chips and Portland cement,—which can be produced in many colors, and when combined with tiles or marble insertions, most satisfactory designs can be secured; when laid on reasonably small areas of from 10 to 20 feet, with metal separations, the result is generally satisfactory. Various forms of magnesite floors are used with varying results, depending on material and workmanship. For special uses, no better floor can be secured than one of the mastic or, as it is sometimes called, "plastic linoleum" type, and similar

material made in tile form, pressed to a hard surface, makes perhaps the most ideal laboratory and utility room floor.

Linoleum. For the patients' rooms, where resiliency and warmth of color are needed, there is no more suitable and inexpensive floor than linoleum, and with the varying colors and patterns now to be had, most pleasing effects may be obtained. When properly laid by experienced men, a most enduring floor is secured.

Rubber Tiles. With the vast possibility of color effects, use of combinations of designs and patterns has become almost universal for corridors, entrances, and in fact almost any place not affected by dampness from below. One of the great advantages of the rubber floor is the simplicity of care required and its freedom from noise,—two really important items in a well regulated hospital. Added to its need of little care is its resiliency, which acts as a sound absorber.

Tile in its various colors, shapes and sizes will many times prove to be the only satisfactory material for use in a solution of the floor problem. Perhaps no more satisfactory floor for the kitchen can be had than the so-called "quarry tile," or for the operating room than the vitreous flint tile.

Marble will always be, used for general floors where the strictest economy is not necessary. Care in selection of a close grain structure is essential. In the smaller hospitals, where frame construction may be necessary, the common practice is to use a wood floor of some hard material like maple or birch. Whatever be the floor material, care and upkeep must be considered for permanency. With the floors should also be considered the wall material, and here tile is the universal favorite for walls of operating rooms and certain service rooms: but even the finished tilework loses its dignity as a hygienic finish if not kept on a line with the frames and plaster, and this is done by allowing a recess of sufficient depth for tile setting, for while the projecting tile may finish with a beautifully moulded cap, there is always the feeling of something forgotten by the architect.

WALL TREATMENT. The methods of wall treatment possible are as varying as the treatment

of floors, and like floors they depend upon the clients' pocket books. For the walls of the kitchen and laundry, where steam is a factor, some vitreous surface is desirable,-either enameled brick which may be built with the construction, or glazed tile, which may be laid after construction. While it is desirable to extend the glazed surface to the ceiling, if for economy or other reason only a portion of the wall is tiled, the plaster line should continue on the same plane with the tile, and the door and window frames should be of sufficient width to receive the extra thickness. In such rooms as sink rooms, serving kitchens and toilets, especially back of plumbing fixtures, and in sterilizing rooms, the entire height, where possible, should be faced with tile, and at slight extra expense color can be used to advantage in panels and friezes. The walls of the operating rooms are more easily cleaned if they present a glazed surface. Light gray, buff or green are colors much used, and even the dark grav, with the equipment and gowns of the doctors and nurses of the same color, has become with some surgeons very popular.

Marble, especially fine grained marble, is not only a hygienic, but also a highly artistic wall material. For the wall treatment of toilets and shower baths, marble may be used with economy. Built-in metal cabinets of new and hygienic construction are beginning to replace plastered walls for clothes closets and cupboards and are vastly more flexible.

Vitreous slabs of opaque white or colored materials are made that are impervious, attractive and sanitary. They are available in large sizes, involving but few joints, and may be used in many places. *Rubber tile* makes not only a serviceable dado, but acts as a resilient buffer for beds and food carts. It should, however, be set even with plaster lines.

Terrazzo, either pre-cast or built-in-place, gives excellent wear.

Stucco, in the form of imitation stone, or applied in various forms and colors, provides simple and artistic wall treatments for entrances and official rooms.

Of course, the most common treatment of walls is with *plaster*, preferably of the hard variety, and when it is not subjected to rough usage it is a durable material. The most common method of treating plaster is with *paint*, and with well dried walls and a selection of the proper colors, with or without decoration, it is quite satisfactory.

The day of plain white walls is, let us hope, gone by, and decoration in the form of "sanitary" wall fabrics is now being used to good effect at low cost, so that the private room of the hospital may be as artistic as the private bed chamber of the home. Simple decorations for the children's wards and play rooms may be made by the pasting of paper figures on the walls and then treating them with varnish. The hanging of pictures upon the walls of the sick room is generally "taboo," but simple and artistic treatment may be obtained by making a slight insert in the plaster and securing with glue one of the many really beautiful colored prints, which is then varnished over.

FINISH. While rounded corners do not make a hospital, the absence of sharp angles, both interior and exterior, in finish and bases, has a tendency to

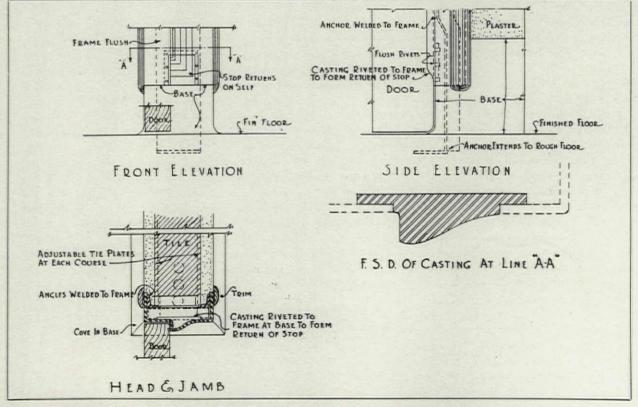


Fig. 1-Section Through Metal Hospital Door Frame, Showing Method of Carrying Wall Base Across the Face of Jamb

December, 1928

lessen the labor of the care of the building and to make it more hygienic from every standpoint. This "rounding" process should be carried out at the floor if nowhere else. The door jamb, instead of being carried to the floor with the rebates and mouldings, should be stopped at the height of the base, and the base material, whatever is used, carried through and the projecting finish, if any, carried to base. If small, it can be limited at the base (see Fig. 1), or if a more elaborate finish is used, finished to a plinth of the base material. Some of the standard details used in the writer's practice are here shown. (Figs. 1 and 2).

Windows form an important function in the lighting and ventilating of a hospital, and their detail is important. The placing of the windows on the plan so as to allow room for the bed without the necessity of crossing the window should be observed. The designing of the window frame and finish so that the room may receive fresh air from outside without producing a draft should always be considered, and where practicable reëntering angles and flat sills should be eliminated. A simple finish (without reëntering angles) may be used. (See Detail, Fig. 4). The sill at the bottom of the window may be straight or projecting above the stool, giving, when the window is slightly raised, a direct-indirect opening for fresh air, the deflection allowing the air to enter without draft. This method also provides for the entrance of air at the meeting rails of the sash. (See Fig. 4).

Doors. The flat or "slab" type doors have become widely used in the up-to-date hospital, and by the use of inlay they can be made as attractive as the more elaborate panel effect. The door frames should be of substantial material to resist the effects of frequent passage of the beds, the wheel stretchers and the food wagons, and steel jambs with or without mouldings have become almost universally used and are considered in the light of economy, although wood jambs in less frequently used doors may be installed. (See Fig. 1). Cabinets and cupboards open and free from contact with walls not only provide for utensils, but make possible frequent and thorough cleaning with the least effort.

Nurses' Stations. Around the nurses' station of the floor should be gathered as closely as possible the various details, such as the linen cupboards, the chart cases, the nurses' call annunciator, and within easy reach, the sink or workroom, the room for cut flowers, etc., and an accompanying cut shows one method efficiently worked out. (Fig. 3).

Sink Rooms, Sub-sink Rooms and Toilets. On all patients' floors the nurses' workrooms, commonly known as the "sink rooms," should be planned with ample spaces for the various details of equipment necessary for a properly functioning hospital,—bedpan hopper, sterilizer and storage racks, the slop sink, the ice box for cracked ice, the hot plate, cup board for specimens for laboratory examination, etc. The smaller sub-sink room need not have elaborate equipment, but merely a toilet for patients, which may be combined with a bedpan washing device, and as circumstances may dictate, a small sterilizer and pan rack. Where sub-sink rooms are placed between wards, the service is greatly simplified. (Fig. 5). Toilets connecting with patients' private rooms are

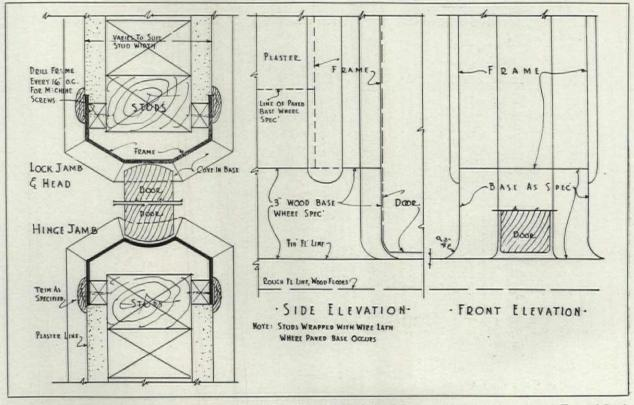
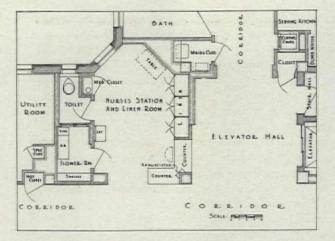


Fig. 2-Double Swing Door Frame, Showing Visual Cut Off at Hinge Side of Door and Integral Base Across Face of Jamb



892

Fig. 3-Nurses' Station at Grosse Pointe Cottage Hospital Showing Proximity to Adjoining Utilities

now looked upon as essential in private room service. These may be for the individual room or with one toilet serving two adjoining rooms, where with special interlocking hardware absolute privacy may be maintained and space and economy in construction gained. With this same plan showers and baths may be used to accommodate either room. (Figs. 6 and 21). Where a bath is desired for infrequent use, one may be planned to connect with two rooms, and by the use of one door only it may be used with absolute privacy to serve each room at will. (Fig. 7).

The increasing demand in the more modern hospitals for smaller units has brought into use cubicle divisions in open wards. These divisions, when considered in making the layout and provided with separate window and heating units, provide a maximum amount of privacy in the ward and at the same

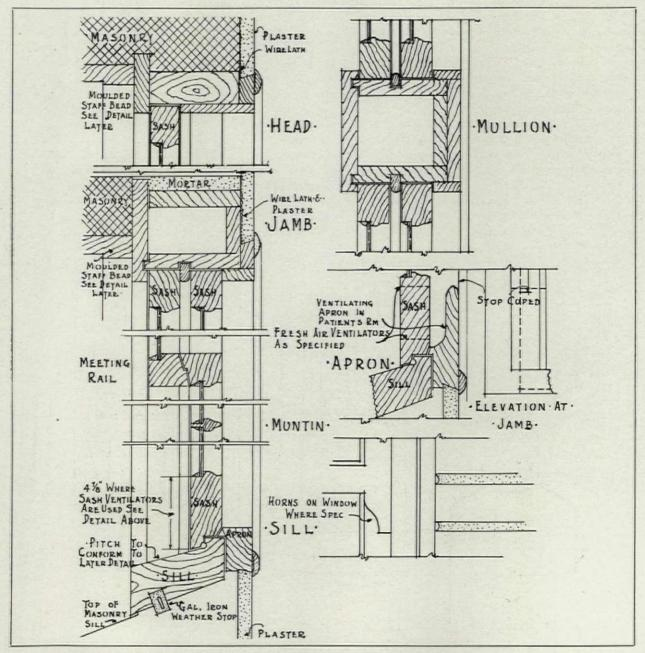


Fig. 4-Detail of Typical Double Hung Window, Showing Ventilating Apron and Simple Method of Finish Against Plastered Wall

December, 1928

time give the nurse complete surveillance of the ward from the nurses' station (Fig. 5), and when provided with sliding panels (Fig. 9) at the bed height it is possible for patients in adjoining beds to "visit" as readily as in the open ward. It is advisable to keep the bottom of the cubicle screen up a few inches from the floor and down from the ceiling for air circulation, and the connecting ties from one cubicle screen to another will provide for separating curtains for complete isolation. The material for the cubicle partitions may be solid plaster on steel frame, steel frame with asbestos lumber panels, or steel frame and panels, but if steel partitions are used, it is advisable to have "filled" panels to absorb the metallic ring of metal. When cubicle partitions are used for children's wards, it is customary to use glass in the upper panels, making possible a more

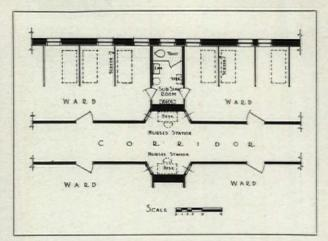


Fig. 5-Small Cubicled Wards, Showing Sub Sink Rooms and Nurses' Station Controlling Two Wards and Corridor

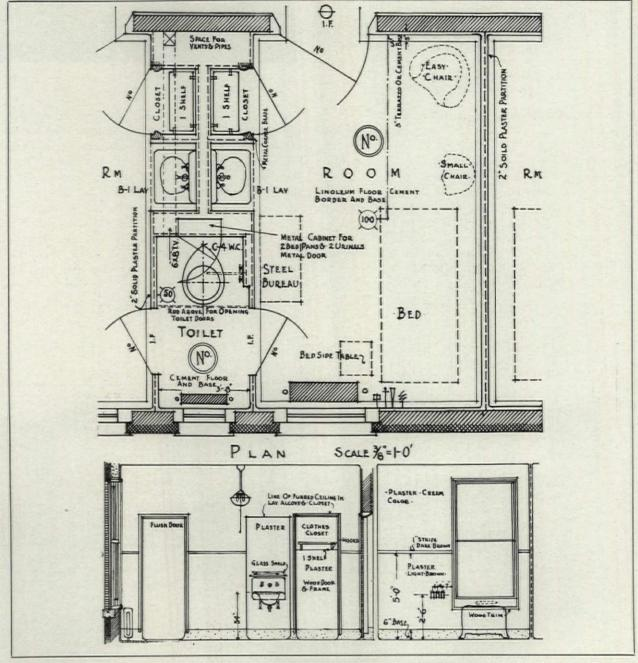
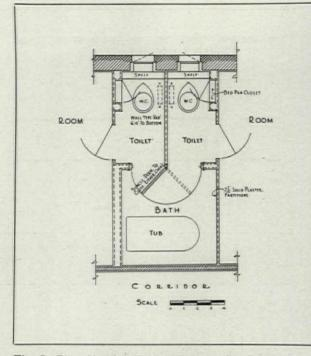


Fig. 6-Typical Arrangement of Private Rooms with Direct Toilet Connection, Showing Bed Pan Washing Device and Metal Cabinet for Utensils

ARCHITECTURAL ENGINEERING AND BUSINESS Part Two



894

Fig. 7-Plan Showing Private Rooms with Common Bath Controlled by Single Door

complete surveillance of the entire ward. (Fig. 8). Hardware. The click of metal against metal, whether it comes from the cogs of a motor, the rattle of metal utensils or the action of door hardware, is among the sounds most annoying to the patient, and to minimize noise should be the aim of the architect. There are no more annoying sounds than the clicking of the door latch and bolts to a door. It is common to see the latch bolt "muzzled" by a towel or a rubber strap, but some of us think the latch bolt may well be eliminated in the construction and device, but it should be so applied as not to inter-



Fig. 8-Children's Ward, Showing Glazed Cubicles, Scrub Up Bowls and Corridor Observation Window

by a self-closing, silent door check. The use of the friction hinge, or friction drag, for holding the door in any position and preventing slamming, sometimes accomplishes the same results. Whatever be the hardware used, it should be possible to enter and leave the patient's room noiselessly, and with the hands otherwise occupied; with this in view, use of the hook handle (Figs. 10 and 11) has given universal satisfaction. With the use of the self-closing check it is necessary to provide some "hold back" the door be held in place by a silent roll striker or fere with the ready opening of the door. Where it

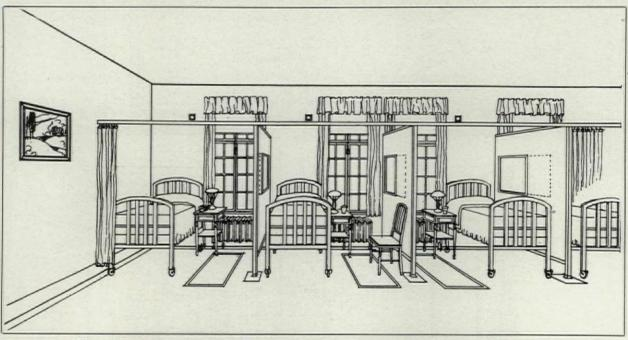
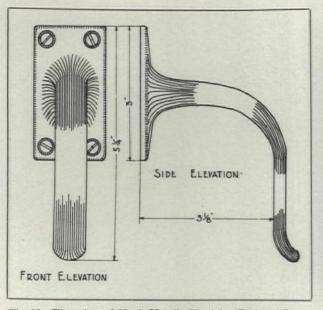


Fig. 9-Detail of Cubicle Partitions, Showing Inter Communicating Slides at Head of Bed

THE ARCHITECTURAL FORUM



December, 1928

Fig. 10-Elevation of Hook Handle Used for Patients' Doors

is desired to swing the door in both directions, the. floor checking hinge may be used to advantage, and by using a concave jamb on the hinge, the sight line at the hinge side is cut off. (See Fig. 2).

The noise from the elevator doors often causes great annoyance, and as these can be made to work without noise, great care should be used in the selection of the elevator fronts as well as of the elevator doors. As the openings in the hospital elevator must be wide enough to allow the passage of 3-foot beds, the three-fold sliding door would seem to be the most practical. There is no more important detail in the hospital than the elevator, for upon its smoothness of working, reliability and finish depends the comfort of the patient during transit from one floor to another. The possibility of securing perfect landing, exactly level with the floor, so that beds may be rolled from elevator to corridor without a jar, is



Fig. 11-Interior Playroom, Grosse Pointe Cottage Hospital

to be desired, and the extra cost of necessary equipment is warranted in most cases.

Heating. Insofar as the system of heating is concerned, whether it be hot water or steam, direct, indirect or direct-indirect, choice depends largely upon the type of hospital, climatic conditions and the clients' pocketbooks, but the extent of exposed surfaces of heating units should be considered along with other hospital details. If exposed radiators are used, the surfaces should be easily cleanable, and if set up on single legs or hung from the walls, the ease of cleaning is greatly facilitated (Fig. 12). The use of the direct-indirect radiator allowing for the introduction of fresh air and also ease of cleaning, has been made in certain localities where a greater amount of fresh air than can be admitted by the window is needed. This method of heating is particularly adapted to the operating room, where the

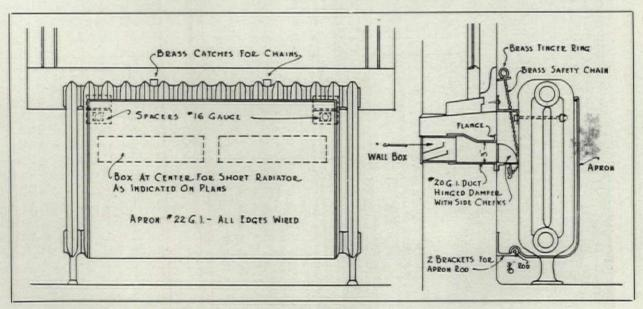


Fig. 12-Detail Showing Fresh Air Duct, Dampers and Method of Supporting Radiators

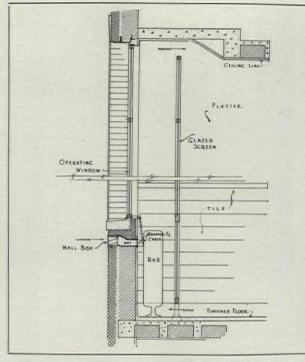


Fig. 13—Operating Room Window, Showing Method of Heating and Ventilating

radiator may be placed between the outer window and the window screen. (See Detail Fig. 13). Where ventilators occur, for the sake of hygienic cleanliness, it is the opinion of the writer that all grilles and register faces should be omitted and the ducts finished like the wall, and "get-at-able" at all times for cleaning.

Plumbing. A volume might be written on hospital plumbing, from the sewer to the last spigot, but as this subject is covered more fully elsewhere in this issue of THE FORUM, and as the writer is touching



Fig. 15-Detail of Private Room Toilet, Showing Bed Pan Washing Device

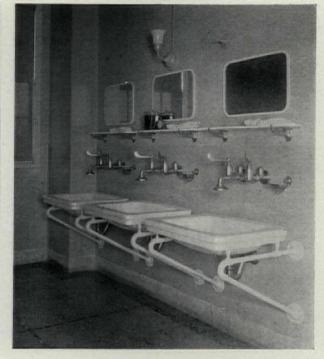


Fig. 14-Central Surgeons' Scrub Up Basin, Showing Elbow Valve, Spray Nozzle, Etc.

only on details and presumably interior details, he will mention a few only of the hygienic precautions which should be taken, and these are illustrated with a few diagrams. The most common piece of plumbing that may be used in every patient's room is the basin, and as this basin is used by the patient, the nurse and the doctor alike, it should have all of the elements for carrying out the strictest hospital technique and should have (a) absence of a concealed overflow, (b) possibilities of cleaning the drain pipe to the waist line of the trap, (c) possibility of drawing hot or cold water through an outlet sufficiently raised above the bowl to allow of filling pitcher or basin, and (d) control valves which may be when needed controlled by elbow or wrist. Such a basin simply made should be placed in every patient's room, dressing room and wherever water for cleaning the hands is needed in the hospital.

The surgeon's scrub-up bowls may be more elaborate with sprinkler head and large elbow valves (Fig. 14), but with the same principle of construction. Fixtures with "integral overflow," "pop-up waste," fixed standpipes, or any device which could allow a "flow back" from the previous contents of the fixture, should be avoided and the plumbing should be laid out to avoid any possibility of there being syphoning of sewage water into the fixtures or into the water supply. This precaution is very vital in connecting the sterilizers to water and drain systems. In no case should the water and drain connection be made through one pipe. The water should be brought over the top of the sterilizer. In many of the English hospitals the drain of the sterilizers, or any fixture in the operating section of the hospital, drains to an open gutter and thence to the house drain. With water sterilizers this pre-

December, 1928

THE ARCHITECTURAL FORUM



Fig. 16-Infants' Ward, St. Luke's Children's Hospital, New Bedford, Mass., Showing Glazed Cubicles and Scrub Up Bowl

caution is more essential than with boilers, and the writer believes that the interests of the hospital are safeguarded to a greater extent if all water used for surgical and drinking purposes is first distilled and conducted by gravity through sterilized pipes to various parts of the institution and locally reheated or re-cooled for use. (Fig. 17). The autoclave or pressure form of sterilizer is now being used very largely for instruments and basins, and when it is "built-in," very little heat is thrown out.

Sound. While the writer has mentioned some of the visible details which go to make up the efficiency of the hospital, the invisible detail of providing for a certain amount of sound absorption adds so materially to the comfort of the patient that providing it is unhesitatingly recommended. This subject is treated more fully in another article in this issue. Sound absorption may be effected either by wall or ceiling treatment, but the use of absorbing material on the walls is subject to more or less objection, owing to its being of necessarily porous material,it has been found that if the ceilings, which are less likely to collect dust, are treated, a sufficient amount of absorption is effected to make the hospital quiet for patients. It is as great a mistake to reduce the institution to the state of absolute quiet of oppression as to have it too noisy. For the purpose of securing this sound absorption, various materials consisting of loosely pressed fiber of cane, of mill shavings, of felt, etc., are used in slabs and fastened to the ceilings; or materials in the form of plaster of a fibrous nature. All have their value, for if from 30 to 50 per cent of the sound waves are absorbed, very little disturbance is felt. It has been found that if the ceilings of the corridors, the sink rooms, the serving

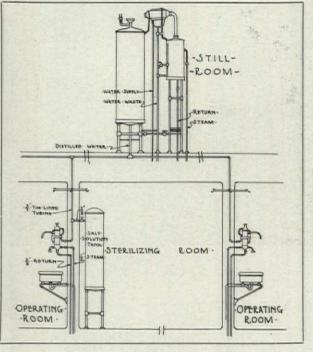


Fig. 17—Section Through Typical Water Distilling Plant for Supplying Distilled Water to All Surgical Connections

kitchens, nursery, etc., are protected, there is little need to carry the protection very far elsewhere, for the disturbing noises of the hospital emanate from these sources,—from the washing of utensils, from the crying of infants, from the clicking of hardware, and from thoughtless talking in the corridors.

Color and Decoration. With the detail ever so fine, the floors ever so smooth, the air and the water ever so pure, the absence of color may mar the psychological effect on the patient, so that use of



Fig. 18-Nurses' Station, Showing Chart Desk, Nurses' Annunciator, and Linen Cupboards



Fig. 19-Central Nurses' Station, Showing Nurses' Call Annunciator; the Charting Cases Are Within the Enclosure



Fig. 20-Cubicles, Scrub Up Bowls, General Ventilation and Decoration of a Hospital Ward

color,—and the *proper* color,—becomes most essential. Upon this use of color depends largely the "beauty of the hospital," as was so fittingly expressed by Father Moulinier at a recent meeting of the American College of Surgeons in Boston, but as

this subject is being discussed elsewhere in this Hospital Reference Number, the writer will be pardoned if he refrains from going further into the subject. One example is shown, however, of the possible decoration of a children's playroom (Fig. 11).

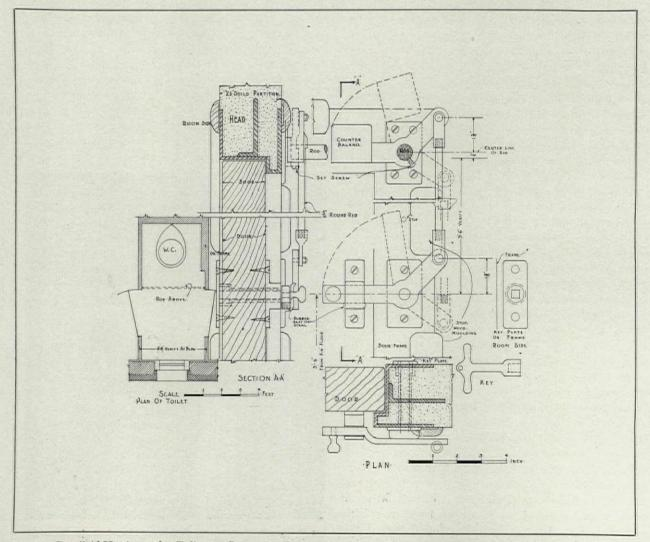


Fig. 21-Detail of Hardware for Toilets to Connecting Rooms, Securing or Releasing Both Doors at One Movement of Handle

HOSPITAL CONSTRUCTION IN WARM CLIMATES

BY

MYRON HUNT, ARCHITECT

T HE logical reasons which usually underlie the decision to erect a tall building, for any use whatsoever, might be said to be caused by a restricted site; the high valuation of land; the saving of expense, particularly when construction and floor resubdivision story by story can be standardized; the cost of foundations in cold climates, where frost extends 4 or 5 feet into the ground; the conservation of heat rising through the building; modern fireproof engineering and construction methods; and not the least of many considerations, the possibility of capitalizing the modern freight and passenger elevator.

In planning even a small hospital in a cold climate a sufficient number of such considerations will usually obtain to indicate a vertical rather than a horizontal development. In perhaps one third of the area of the United States, however, climatic conditions, with lower average land values, are such as to warrant the serious consideration of the advantages of one-story construction in the erection of a small hospital of say 100 beds and less. Some 20 years ago the writer built in Los Angeles County the first California school building planned on a large scale as a wholly one-story structure. It proved a success as a general scheme. Today in the country districts of the southwest, and largely in suburban districts, the one-story elementary school with its unglazed outside corridors in the form of long porches and its ventilation on two sides of every room, is quite the general rule. There is an actual reason for the California "bungalow," as there has proved to be good reason back of the erection of moderate-sized onestory schools, libraries, and more recently hospitals, in the southwest. Frost extending deep into the ground need not be provided against. Steam heat and its conservation are of less importance than the desire to produce airiness and the desire to move from the garden or grounds into any part of the building at will; and no snow drifts are encountered to make it necessary to set the first story high above the ground level. Under the conditions just suggested, the original expense can actually be reduced, and the upkeep cost of stairways and elevators may be eliminated; the land area, however, must be greater; contemplated expansion can more easily and economically be provided for, and the hospital can be made to look less institutional,-more domestic.

The spread-out plan, even for a 60- to 80-bed hospital, would at first appear to be probably a financial luxury, and certain to involve much walking from department to department. Experience,—the actual measurement of the average number of steps to be taken by the staff,—has, however, proved otherwise, up to 80 and perhaps, on some sites, 100 beds; this means up to a size which necessitates two nursing stations, and in some cases for three such executive centers of nursing activity. For instance, let us take the one-story building at Riverside, built as a twostation, 70- to 80-bed hospital with plans for future expansion, if need be, to a three-station hospital, caring for from 100 to 120 beds. This might have been considered vertically in a cold climate, perhaps as planned in this way. Basement: heating plant; refrigeration and other mechanical apparatus; incinerator; mattress sterilizer; laundry; storage; perhaps the morgue, etc. First story: perhaps the kitchen with its various adjuncts, including the service dining rooms which should perhaps have occupied more space than might have been available; emergency receiving and executive offices. On this floor, unless it had one-story wings, it would have been impossible to have included various desirable local stores; the physicians' and nurses' locker rooms; social service department; and certainly there would not have been space for physiotherapy, which, with its necessity for easy access from the street and the necessity of looking toward possible and almost certain extension, should not be tucked away in the basement. The second story would perhaps have contained from 28 to 33 medical beds. The third story might have contained the maternity department, which however, would have had to be cut down to fewer beds than would have been needed if the creche and its adjuncts, and particularly if the labor and delivery rooms, were kept on the maternity floor. The fourth floor: surgical beds. Here conditions in the community were such as to seem to require more surgical beds than beds for any other department, and a standard vertical building would not have had the surgical beds all on one level. Fifth floor : operating unit, with various laboratories and surgical work rooms, with perhaps labor and delivery rooms. Sixth floor: doubtless a sun parlor; and an intermediate seventh floor could easily have been argued for in order to take care of expansion which could not have been taken care of economically by the future additions horizontally in any vertical scheme or plan.

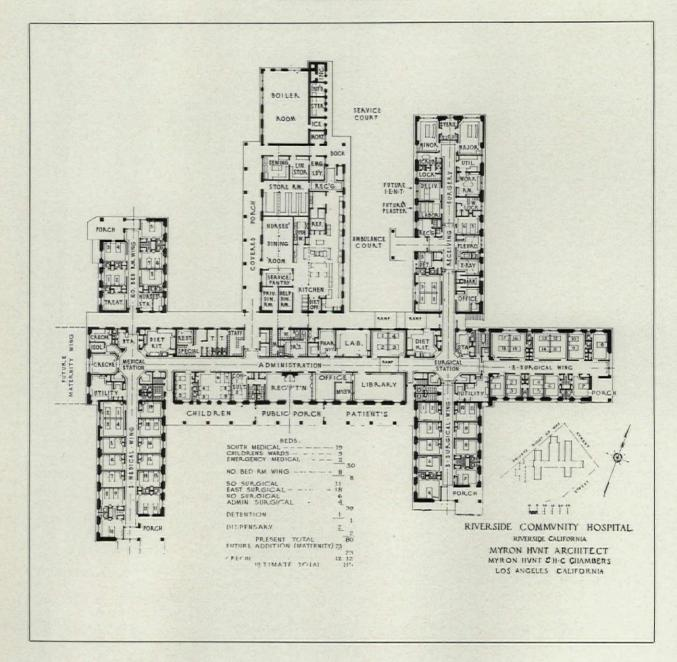
If it had proved desirable, in the Riverside problem, to put their requirements into a five-, six-, or seven-story and basement building, the difficulties to be solved from the standpoint of the inter-relationship of departments might be enumerated as arising from:

1. The desire to keep the kitchen and all service dining rooms out of the basement in a climate and locality where land valuation has developed no sufficient precedent for the basement arrangement; in other words, where it would have been very unpopular, as well as inconvenient.

2. The desire to get the out-patients' department, and the present with the future expanded physiotherapy department, where they would be accessible



RIVERSIDE COMMUNITY HOSPITAL, RIVERSIDE, CAL. MYRON HUNT, ARCHITECT



from the street. It is, however, to be noted that in this particular instance a hillside location was utilized, and these departments are in reality in a wholly exposed basement.

3. The desire to have in this community an emergency operating and receiving service separated from the main operating room unit, even in this small plant, although it continues to be adjacent to the regular surgical nursing service group.

4. The desire to have the X-ray and other laboratories close to both the emergency and regular operating units.

5. The desire for a large central first-story room for use not only of the board of directors, but also for the use of the local medical society.

6. The desire to get physicians' and nurses' rest rooms and also the dieticians' office near the central executive control.

7. The desire on the part of the board of directors of the hospital to provide an osteopathic unit which was to be in the building separate from the main structure, but with food service from the main kitchen. 8. The desire to have surgical beds on the same floor as the operating rooms, coupled with the apparent necessity for a larger number of surgical beds than of either medical or maternity, at present.

9. The desire to provide economically for a future maternity unit which should add 40 or 50 per cent to the total bed capacity at present required.

10. And the natural and usual desire to keep the ward corridors from being general utility and visitors' runways.

The climatic opportunity being assumed, it appeared possible to solve more of these problems in a one-story than in a many-storied plant and, strange to relate, at less expense despite the use of good construction. This expansible community hospital, general in type, carrying some 80 beds, was actually built for substantially \$3000 per bed, and when the plant is some day completed, the per bed cost will be cut another \$250 or more. This was accomplished in a small general hospital, in which, if one segregates the actual square foot area that is available to be occupied by patients (wards and patients' rooms), and sets this area against all the areas otherwise used, one will find that the 80 beds occupy only 221/2 per cent of the floor area of the entire hospital.

This always seems incredible, but a check of any reasonably complete general hospital of from 150 beds down to 70 beds, with all the departments to some extent represented, and all the space taken into account (that the visitors and the physicians and even the nurses seldom see,—but which must be counted in), such a check will seldom show that the actual rentable patients' space will exceed more than from 20 to 25 per cent of all space. Corridors, nursing units, kitchens, boiler and incinerator room, laundry, executive, storage, and out-patient departments, in addition to stairways, elevators, surgery and many minor units, add up in area enormously. Naturally this statement does not apply to a special hospital or to hospitals, which, not being general community hospitals, do not have at least the rudiments of the numerous departments which go with even a small general hospital, erected to supply as nearly as possible all the requirements of a district.

Since the erection of the Riverside Hospital, two others have been developed,—that at Upland (The San Antonio Community Hospital), and one now being built at Redlands, along similar lines. One is smaller and the other practically the same size as the Riverside. One has fewer departments, offices and social requirements, and the other has more such general units. More bed space per total area has been obtained, but only by curtailing units which seem more or less necessary in a self-contained and complete community hospital.

The construction of these buildings is: (1) reinforced concrete for foundations, exterior walls and for all that portion of the basement which extends above ground and is completely lighted; (2) concrete floors throughout, with terrazzo finish and cement base board; (3) concrete porches; (4) metal trim at door openings; (5) tile roofs; (6) interior partitions, except for cross wall fireproof partitions at intervals, made of wood studs with metal lath and plaster,—this wood, of course, a compromise, largely justified however by the comparative safety which comes with a one-story building.

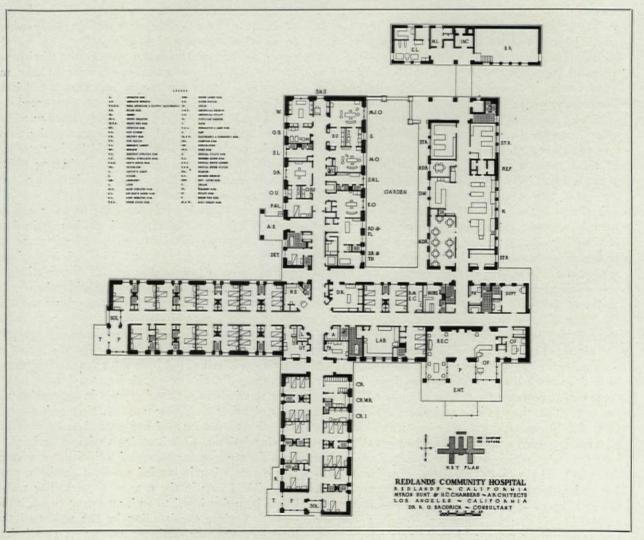
The amount of area saved through the elimination of stairways, elevators, and fire escapes added some 15 per cent to the number of beds that would have been available had these structures been worked out vertically. This method of one-story attack upon the small hospital problem has also been used by us at Artesia, at the Boys' and Girls' Aid Society at Altadena, in the Pasadena General Physiotherapy Building and Dispensary, and in the Pasadena City Contagion Hospital.

Sufficient experience is available to show conclusively that in warm climates and within certain limitations, economy of construction and of operation and efficiency in general may obtain in such hospitals. The principal characteristic of the construction of these buildings is a thick, hollow, reinforced concrete exterior wall, affording fire resistance from the outside, an appearance of stability as in the case of the early buildings of California, and insulation as a result of the hollow in the thick exterior wall. Such a wall is composed of a 4-inch outer wall of reinforced concrete and a similar 4-inch inner wall with crosswebs at windows and at intervals in long unbroken walls, leaving a hollow space which reduces the cost of construction and has proved to be magnificent insulation against heat from without and at the same time a great conserver of artificial heat within. The construction is carried on through the use of collapsible forms in the case of these hollow walls. It has been developed to such an extent through the southwest, since the building by the writer of the Flintridge Country Club ten years ago, that it has become a standard method of construction.

ARCHITECTURAL ENGINEERING AND BUSINESS Part Two



SKETCH OF COMPLETED REDLANDS COMMUNITY HOSPITAL, REDLANDS, CAL. MYRON HUNT AND H. C. CHAMBERS, ARCHITECTS



PROVIDING FOR HOSPITAL EQUIPMENT

BY

H. E. HANNAFORD

OF SAMUEL HANNAFORD & SONS, ARCHITECTS

THERE is probably no type of building in which the matter of planning for equipment plays such an important part as in a hospital. The planning of the building itself is highly complicated, and the purposes of the hospital, down to its minutest details, should be definitely pre-determined with the architect by those who will subsequently operate and manage the building. Each separate department should be allocated and arranged in accordance with its proper functions, and these functions must be clearly visualized. It is always preferable to have in charge of the work an architect who has had thorough hospital experience and who is fully conversant with departmental needs and hospital technique in all of its phases and who understands the equipment.


If a hospital is to render complete and intelligent service, the matter of equipment becomes one of paramount importance, and all equipment items should be considered as an integral part of the building and should be taken care of in the original planning and not left for subsequent consideration. For the purpose of this article, it is not our intention to consider the mechanical plant,-ventilating system, ordinary plumbing fixtures, elevators, plant for mechanical refrigeration, clock system, telephone system, nurses' and doctors' call system, linen chutes and incinerators,-as equipment. While it is true that all these might perhaps be considered as equipment items, they seem to the writer to be more parts of the building itself, and the subject matter of this article will be confined to other types of equipment.

Equipment seems to classify itself logically into two general types: 1. Built-in or fixed equipment, requiring structural provision to accommodate its proper placing in the building, or requiring plumbing, heating, ventilating or electrical connections to make it effective. 2. Movable equipment (which is usually just as essential as built-in or fixed equipment), the position of which must be accurately pre-determined and proper floor or wall space allowed for its subsequent placing. In general, built-in or fixed equipment items consist of kitchen equipment; laundry equipment; refrigerators; laboratory and pharmacy equipment; built-in cases, counters, bins and shelvings of all kinds; sterilizing equipment; special plumbing fixtures (such as plaster sinks, disposal sinks, bed-pan washers, infants' baths, etc.); X-ray equipment; physio and hydrotherapy equipment; lockers; instrument cabinets; dental chairs, etc. Movable equipment items are, in general, beds; dressers; chairs; desks; movable tables; filing cases; operating tables; examining tables; basin, instrument and irrigator stands; anæsthetizing equipment; dressing stands; bassinets (in the nursery); tray cars (in the kitchen); sorting tables and truck tubs (in the laundry); and a host of other items, all vitally neces-

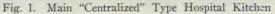
sary to the successful functioning of the hospital, and for which places must be found and proper provisions made.

From the foregoing, it can be readily seen that the matter of pre-determining the location of and providing for all equipment items becomes a matter of tremendous importance. It is not good practice, ever, to assume a room or department size and then try to put the equipment in it. The use of the room must be definitely foreseen and the equipment arranged so as to function to the best advantage in the most economical space, and from this arrangement the room size can then be determined and made a part of the finished plan. To illustrate this point, let us consider a small X-ray suite and its equipment. First of all, the walls (and also the floor and ceiling of patients' rooms below and above the X-ray department must be lead-lined; doors must be leadcored: windows must be provided with lightproof shutters or shades. The equipment to provide for consists of the X-ray machine proper; control room; a radiographic and fluoroscopic table; plate changer; stereoscope (for viewing of films); film storage cases; provisions for overhead high-tension wiring, etc. In the dark room in connection with the X-ray department, provision must be made for a five-compartment developing sink (with hot, cold and ice water supplies); work counter with film and chemical storage space below; film rack for drying films; fan for film drying; five electric light outlets provided with light-safe fixtures; light-tight, leadlined transition box in wall between dark room and X-ray room to permit passage of cassettes containing exposed films to dark room for developing. Provision must be made for dark room with automatic sprinkler system. The foregoing are minimum requirements for a very small X-ray department, and the architect should work with the Roentgenologist of the hospital in laying out this department so as to provide for every equipment item necessary for this important department.

Movable equipment is very often closely related to other equipment, and the proper arrangement and location of the movable equipment are very important. Frequently one goes into a hospital where the matter of purchasing and placing equipment has been left to a later time, and one sees then the real importance of giving the equipment consideration along with the general planning of the building. This is particularly true with such pieces of equipment as require water, waste, vent, steam or electrical connections, as these connections should be located and run at the time of constructing the floor slabs and installing the partitions. By following this procedure, a tremendous amount of subsequent cutting, and patching, with their resultant "extras," will be eliminated, and the



904



equipment will fit into the finished building in a neat and orderly way.

All of the matters discussed in the foregoing paragraphs may seem so obvious as to make them practically unnecessary, but the writer has seen so many hospitals in which, for some reason or other, the matter of equipment was not given consideration at the time the general drawings were made, that it seems advisable to touch upon a few of the more important points in connection with planning both the building and its equipment as a unit. Equipment will not "just place itself," and inasmuch as it is a vitally important part of the building, there seems to be no reason for not taking it into consideration at the very outset of the problem. As was said before, it



Fig. 2. A Small Floor Service Pantry

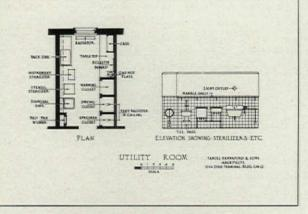


Fig. 3. Utility Room on Patients' Floor

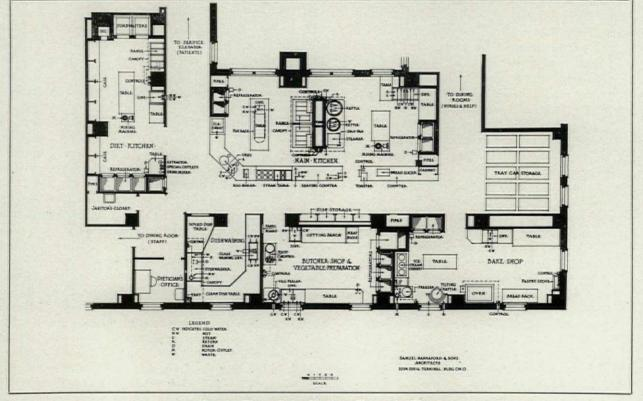


Fig. 4. Plan of the Kitchen Shown in Fig. 1. Samuel Hannaford & Sons, Architects

December, 1928



Fig. 5. A Typical Private Patient's Room

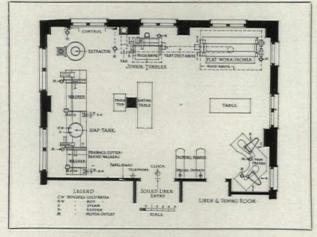


Fig. 7. Plan of Laundry, Showing Equipment

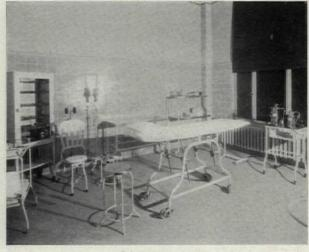


Fig. 6. A Typical Minor Operating Room

is bad policy to establish room sizes and shapes arbitrarily and try to get the equipment in afterwards. The consequences of this method of procedure are usually that either the room is unnecessarily large, thus wasting cubic contents and increasing maintenance expenses, or the room is so small as to develop cramped and poorly arranged equipment, thus cutting down the efficiency of the room and involving consequent maintenance cost, due to this decreased efficiency. This point seems of sufficient importance to warrant its being given emphasis in this article.

One of the fundamentals in developing any hospital project is, in the writer's opinion, an early determination of the administrative and operating policy of the hospital. This should be most carefully

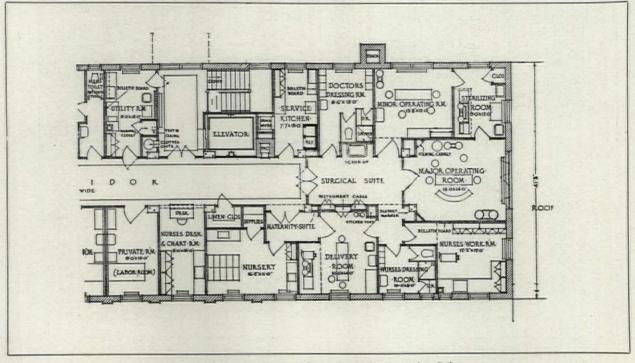


Fig. 8. Plan of Typical Operating and Maternity Suites Samuel Hannaford & Sons, Architects

ARCHITECTURAL ENGINEERING AND BUSINESS Part Two

906

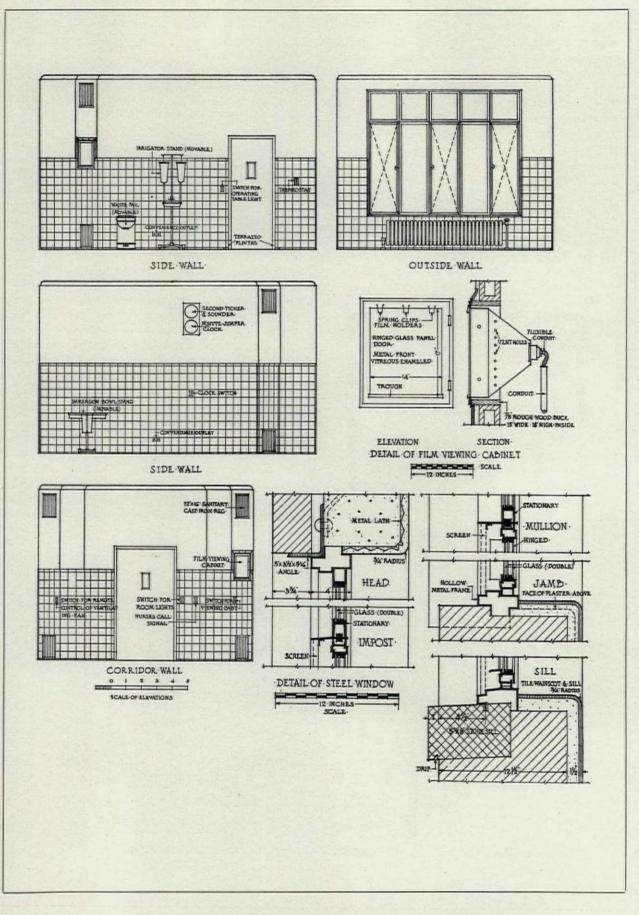


Fig. 9. Elevations and Details of a Typical Major Operating Room SAMUEL HANNAFORD & SONS, ARCHITECTS

worked out by those who will be entrusted with the hospital's management; and this policy, once established, should be rigidly adhered to. This predetermination of policy has a very important and definite bearing, which cannot be overstressed, upon every least portion of the hospital building. As a rule, when one sees a hospital which has been planned without a completely pre-determined administrative and operative policy, one sees a hospital which is not functioning as it should. Its arrangement is probably not efficient, the equipment has not been properly thought out or located, and the entire building seems unsatisfactory. The fault would appear to lie in two quarters: 1. Those who were to have the management of the hospital in their charge failed to visualize the administrative program and consequently failed to anticipate the needs of the various departments. Or (2) the architect employed did not have sufficient hospital experience to know what the various departments would require, and was not aware of the vital importance of planning for equipment and planning to meet the requirements of a definite administrative policy.

The various illustrations in connection with this article are designed to show some of the salient features discussed herein. Figs. 1 and 4 show the layout of a main kitchen of an average-sized hospital. The type of food service determined upon by the hospital authorities was, in this case, the "centralized" type, using food trucks from the main kitchen and distributing trays from these trucks to the various patients' floors. This was an important decision to make, as it naturally affected the general kitchen layout. By properly studying the kitchen service, the equipment was placed and all service connections of every sort run to proper locations as the building progressed. A great deal of equipment was designed to be set up on sanitary bases having tiled facings, and the sizes and locations of these bases were pre-determined and the bases constructed before the equipment was delivered. The completed kitchen is very efficient and satisfactory, and all equipment was placed and connected up without any changes, cutting or patching whatever.

Fig. 2 shows a small floor service pantry in the same hospital as the main kitchen just described. Inasmuch as the central tray service system of food distribution had been determined upon, these floor service pantries could be greatly reduced in size, as there is on actual preparation of food in this pantry for the various patients. The sizes and shapes of the rooms were determined entirely by the equipment layout, and all provisions to receive equipment and all service lines to properly service the equipment were installed as the building went up.

Fig. 3 shows a typical utility room on a patients' floor. Here again all equipment was carefully laid out; the size of the room was determined from the equipment arrangement. The other illustrations are practically self-explanatory in showing equipment.

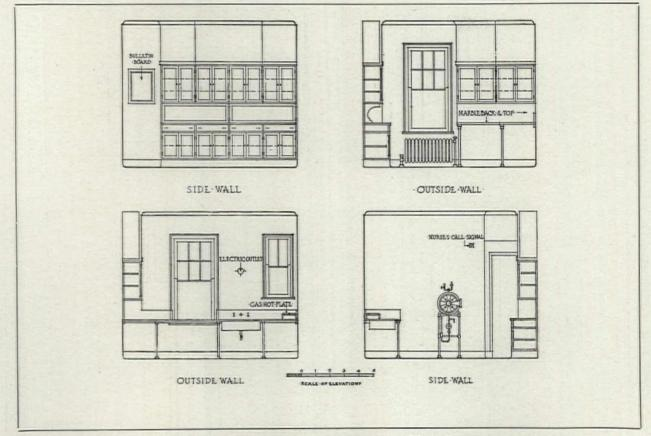
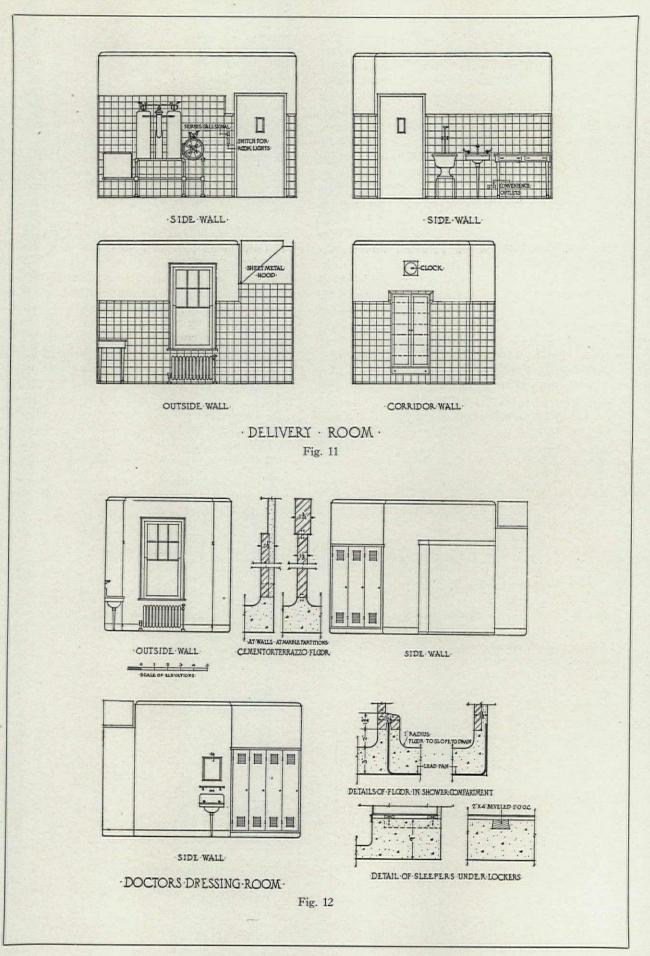


Fig. 10. Elevations of a Typical Nurses' Work Room

ARCHITECTURAL ENGINEERING AND BUSINESS Part Two



AN OUTLINE OF CONSIDERATIONS ON HOSPITAL PLANNING

ISADOR ROSENFIELD

OF KOHN, BUTLER, STEIN AND ASSOCIATED ARCHITECTS

T is generally conceded that hospital planning is more complex and technical than that of any other type of building. The units comprising a hospital are small, and their use and equipment are so diversified that it is exceedingly difficult to coördinate them into workable unity.

Before an architect begins to plan a hospital, he must be fortunate in either of these ways: he must have a client who thoroughly understands the problem in all its ramifications; or else he must himself have a complete grasp of hospital procedure. Seldom is the owner or the architect equipped with the necessary knowledge to properly determine the requirements and to coördinate them into a complete whole. For that reason, owners employ consultants, or the architect himself often engages the consultant. Whoever is charged with the function of determining the requirements, experience shows that unless many questions are asked, some plan features may never be brought out, and thus be inadvertently omitted. The accompanying outline is intended to serve as a guiding list of hospital considerations in the hope that it may bring out items that might otherwise be forgotten, and that it may provide useful data and information in regard to many details. It is not intended to cover every conceivable requirement or variation of requirement. The writer is well aware of the many points that could be included to amplify the present outline. In order to cover this subject in greater detail, more space would be required than is possible here.

Type of Ownership. (a) Governmental; 1. City. 2. State. 3. County. 4. Federal. (b) Civic; 1. Independent Association. 2. Industrial. 3. Fraternal. 4. Denominational. 5. Individual or Partnership.

Kind of Hospital. (a) General; 1. Teaching. (b) Special:

Children.	Convalescent.
Maternity.	Chronic.
Communicable Disease.	Cancer.
Surgical.	Eye, Ear, Nose, Throat.
Psychiatric.	Cardiac.
Tuberculosis.	Preventorium.

Size, Number of Beds Required. 1. Medical and surgical beds,—one for each 200 of population. Proportion between the two will vary to some extent with the degree of in-dustrialization of a given community. 2. Maternity,—one for every *primipara*. Add one bassinet for every maternity bed. 3. Tuberculosis,—one for every annual death. 4. Com-municable diseases,—one for each 2,000 of population. 5. Convalescents,-12 to 15 per cent of total number of beds, as determined here.

Another and cruder method of arriving at the number of beds required is based on these figures: (a) Number of sick people in average community equals

2 per cent of population.

(b) Number of sick requiring hospital care equals 20 per cent of all sick.

(c) Add 20 per cent for vacant beds. It is necessary to provide vacant beds for "peak loads" and for epidemic or catastrophic situations.

(d) Add 12 to 15 per cent to these figures for convalescents.

Note: The methods described here do not take into consideration local conditions which may alter the proportions to a greater or lesser extent. *Estimate of Cost.* 1. Cost per bed depends on type of

patient accommodations and the extent of treatment facilities. 2. Cost per cubic foot depends on nature of construction, sizes of units, extent of equipment requiring connections,

locations, etc. 3. Probably the best way to estimate the cost is to pre-pare preliminary plans and specifications and to obtain an estimate from a contractor experienced in the type of hospital building contemplated.

4. These references to cost per bed do not include cost of housing the personnel.

In the average good hospital there is one nurse for every two patients. This is for a two-shift day. More nurses are required for a three-shift day. The non-professional staff and servants form a group about as large as the nursing staff. Therefore, unless a part of the staff or servants is to live outside, it is necessary to provide housing and recreational facilities for a number of persons approximately equal to the number of patients' beds. Selection of Site. General Location,-country, suburb or

city. Accessibility,—for patients, personnel, supplies, visi-tors. Extent of Site,—cost, type of buildings, (i. e. cottage, pavilion or multi-story); possibilities for future extension. Latitude and orientation to sunlight. Shape and topography of terrain. Non-proximity to disagreeable surroundings. Availability of water, sewage disposal, gas and electricity. Type of Buildings-

Cottage Plan. Pavilion Ty Combination of These Types. Pavilion Type. Multi-story Buildings.

Type of Construction. Fireproof. Semi-fireproof. Frame Construction. It is generally conceded that patients should not be housed in any but fireproof buildings, even if the buildings are only one story high.

Criteria of Sound Hospital Plan. (a) Utility. (b) Di-versity. (c) Facility of Operation. (d) Flexibility. (e) Health. (f) Economy. (See article on "Introduction to Hospital Planning," by Dr. S. S. Goldwater, Modern Hos-pital Year Book, 1926.)

Departments and Services in a General Hospital.

Medical	Genito-urinary.
Surgical.	Nutrition.
Obstetrics and Gynecol-	Orthopædics.
ogy.	Contagious.
Pediatrics.	Tuberculosis.
X-ray and Radium.	Social Service.
Laboratory and Path-	Pharmacy,
ology.	Dental.
Physio-therapy.	Medical Records.
Dermatology.	Medical Staff.
Neurology, Psychiatry.	Nursing Staff.
Eye, Ear, Nose and	Male and Female Ser-
Throat.	vants.

Accommodations and Provisions Will Be Needed Also for:

Administration. Patients and Out Patients. Services. Operating. Delivery. X-ray. Physio-therapy. Laboratories and Drug Room.

Autopsy and Morgue. Preparation of Food. Laundry. Storage Facilities. Heating Plant. School of Nursing. Housing of Nurses. Housing of Staff. Housing of Servants.

Details To Be Considered

910

Administration. (a) Lobby,-information desk . . ., public tolets. . , public telephones . . , conference rooms . . (b) Business Offices,—general and private . . , board room with or without serving pantry . . . (c) Professional Offices, medical director . . ., record room . . ., superintendent of nurses . . ., admitting room and bath . . . (d) Social Service,

staff room . . ., consultation rooms . . ., library . . ., staff toilets . . ., ambulance entrance . . ., emergency room . . . *Patients' Quarters.* Wards,—for men, women, children, maternity, new-born infants. Separating or quiet room, one for each ten ward patients. Cubic feet of space required per patient in the ward; for adults, 800 to 1,000 cubic feet,— for children, 500 to 800 cubic feet,—for infants, 200 to 300.

Proportion of window area to floor area, 1/5 minimum. Separation of patients within ward: (a) By portable screens. ... (b) By fitted or fixed screens. ... 1. "Riggs" or "Spanish" method? ... 2. Cubicle method, with or with-out curtains? (c) With curtains on curtain rods or wires?

out curtains? (c) With curtains on curtain rods or wires? 3 Semi-private rooms, 2 to 4 patients. *Private Rooms*. Minimum size, 8 feet, 6 inches x 12 feet. Standard size, 9 feet x 14 feet. With lavatory in each room? With private toilet? With private bath? With space for a cot for special nurse or patient? Rooms en suite for "group nursing"? *Children's Wird*. Betizing betregenerated and it.

Children's Ward. Partition between ward and corridor should contain as much glass area as possible. Children's beds, separated by glazed screens?... Rooms specially decorated?... Size?...

Tated? ... Closets, wardrobes, or lockers? ... Size? ... *Extra-ward Facilities.* 1. Individual balconies or porches?
... 2. Common balconies or porches? ... 3. Solaria?
... 4. Sitting rooms in the case of use by chronics and convalescents? ... 5. Open decks? ... 6. Glazed or open porches? ... 7. Visitors' rooms? ...

Services

1. Corridors,-minimum width for children's wards, 7 feet; minimum width for adults' wards, 8 feet. Corridors may be narrower if they have frequent broad spaces suffciently wide to permit turning around of beds. Corridors should not be monotonously long. Bends in corridors serve to reduce noise. Natural light and ventilation of corridors are important. Grouping certain services about a common vestibule opening from corridor reduces traffic and noise.

2. Stairs. There should be at least two sets of stairs as far removed from each other as possible. Consult local laws governing stairs in hospitals. Naturally lighted stairs are preferred. Minimum width of run, 3 feet, 8 inches, no winders; avoid long runs. Stairs forming organic parts of buildings are preferred to fire escapes. Wall rails are as important as well railings. Risers should not exceed $7\frac{1}{2}$ inches; tread minimum, 10 inches. In children's hospitals. 6- or $6\frac{1}{2}$ -inch risers are preferred. Thickness of masonry required for enclosing stairs? ... Fireproof, self-closing

 or of 0/2-inch risers are preferred. Thickness of massing required for enclosing stairs? ... Fireproof, self-closing doors? ... Extent of wire glass in doors permitted? ... 3. *Elevators* are desirable even in two-story buildings. Push-button control vs. hand-operation . ..; economy vs. safety? One elevator for all purposes? ... Separate elesafety? One elevator for all purposes? . . . Separate ele-vator for service? . . . Elevator for service? . . . another for patients . . . , still another for public? . . . Consider grouping elevators for economic advantages. Safety de-vices? . . . Emergency stop button and emergency bell? . . . Thickness of walls required for enclosing shaft? . . . Fireproof doors,—swinging, self-closing, folding, or disap-pearing two- or three-speed doors? Maximum area of wire glass allowed? ... Standard finished dimensions of shaft large enough to accommodate a bed are 6 feet, 6 inches x 8 feet, 6 inches. Reduced and even speed of elevators for patients. . . Micro-leveling device? . . Overhead vs. basement location of elevator machinery? . . . 4. Baths and Toilets. Modern practice requires a lava-tory in every patient's room or ward. Such provision is

tory in every patient's room or ward. Such provision is regarded as necessary to carry out aseptic technique rather than for patient's comfort. If bath or toilet immediately adjoins the room or ward, the lavatory may be placed in bath or toilet. This is less costly and perhaps better for the appearance of ward or room, but it is false economy because the lavatory should be within sight and easy reach doctors and nurses. Except in case of private baths, the toilet should be in a separate compartment from bath. In case of congregate baths, bathing facilities should be in separate room, but there should be intercommunication be-

tween baths and toilets. In small compartments, doors should swing out, for if otherwise it would be hard to help a patient fainting in compartment. Private toilet, with or

without goose neck for bed pan washing?... 5. Utility Room. There should be at least one major utility room for each "nursing unit," centrally located, with sub-utility rooms at frequent intervals to save steps, particularly for bed pan technique. A good size for utility room is 9 feet x 14 feet. Utility room should contain:--

Bed pan washer, or hopper, or washer and sterilizer com-ned? Built-in or free-standing? . . . bined?

Utensil sterilizer, steam, gas or electricity?

Instrument sterilizer, steam, gas or electricity. Hot closet.

Hot plate, operated by gas or electricity. Ice box (cracked ice).

Sink, drainboard, wash tray.

Table. Bunsen burner outlet; electric utility outlet?

Shelf for solutions . . .; in hot closet? Space for soiled linen receptacle.

Bed pan rack . . ., heated?

Sub-utility room should contain fixtures necessary for bed pan technique. Doors to utility and sub-utility rooms to be double-acting with sight windows. 6. Serving Pantry. "Bacon Plan" hospitals have no serv-

ing pantries, but frequent, special lifts for food trays... "Bulk Service" requires steam table or electric steam table ... "Tray Service" does not require space for steam table ... If light cooking is required, provide hot plate,—gas or electricity ... If dishes are washed in serving pantry, is a dish washer wanted or a sink? ... Steam or hot water? ... If sterilization of dishes is required, steam is necessary (in contagious wards) . . . Kitchen dresser,—open shelves, or glazed front? . . . Wood or metal? . . . Sink,—single or double drain boards? . . . Refrigeration,—ice or me-chanical? . . . Local unit . . . or central plant? . . . Towel closet heated by steam or by gas? . . . Doors, double-act-ing with sight windows . . . Food delivered by dumbwaiter or adverter? or elevator?

or elevator? 7. Surgical Dressings. Special room or portable wagon? ... In alcove off corridor ... or in utility room? If in separate room, provide surgeons' sink, instrument sterilizer, instrument case, portable wagon for bedside dressing.

8. Clothes Chute. Metal . . . metal, glazed . . ., vitreous tile? . . Opening from utility rooms,—corridor . . ., special closet . . ., or slop sink closet? . . Doors kept locked? . . . 9. Incinerator Chute. Desirable from delivery rooms,

9. Incidentator Chute. Desirable from delivery rooms, serving rooms, etc. 10. Linen Room and Supply Closets. Metal... or wood shelves? ... Counter shelf 2 feet wide, 3 feet high ... Shelf under counter 16 inches wide ... Four shelves over counter 16 inches wide ... Shelves solid ... or slatted for ventilation? ... If solid, they should be supported on metal knees 1 inch out from wall ...

11. Nurses' Station, to command view of elevators and corridors. Rail enclosure . . . or alcove . . . or separate room? Medicine closet . . . or built-in cabinet? . . . Running water in closet . . . or outside lavatory? . . . All medica-ments in one closet . . . or separate closet for narcotics and poisons? Special measures to safeguard narcotics . . . Space for desk . . . If nurses' toilet is wanted, the best location is adjoinng nurses' station. Sitting room for special nurses?

nurses?... 12. Slop Sink Closet. One... or more to a floor? ... Minimum door width 2 feet. Depth sufficient to take a 2 x 2-foot slop hopper ..., work space in front for orderly or house maid ... Hopper with ... or without back?... The nozzle should be braced and have a pail hook ... There should be at least two shelves over hopper

... A row of hooks for brooms, mops, etc. ... 13. Flower Room. Separate room or in connection with bath? Sink . . ., drainboard . . ., cabinets or shelves for ases . . ., etc. 14. Stretcher and Wheel Chair Space. In corridor . . ., vases

in wards . . ., or in separate alcove off corridor? . . .

Operating Department

In a wing of first floor . . . or top story? . . . If in first story, this department should adjoin ambulance entrance . . . Number of major . . . and minor operating rooms?

... "Operating amphitheater"? ... Other rooms in this department are --Sterilizing room ..., Nurses' workroom ..., Anæsthetizing room ..., Scrub-up space ..., Recovery rooms ..., Surgeons' dressing room ..., Laboratory ..., Observation facilties ..., Orderlies' room ..., Nurses' toilet

1 Major operating rooms may be about $18 \ge 24$ feet; minor operating rooms about $14 \ge 16$ feet. Ceiling height should be about 12 feet. Orientation to north desirable. Surgeons' sink and instrument sterilizer in each room? Surgeons sink and instrument sterilizer in each room?... Instrument cabinet in room ... or outside? ... Biult-in ... or free-standing? ... Floor drain? ... Ejector oper-ated by running water? ... Skylight lighting ... vs. window light ... Wall finish,—marble ..., tile ..., cement plaster ... or ...? Floor finish,—tile ..., terrazzo ..., treated cement ... or ...? Brass strips in floor grounded to pipe to prevent explosions of anæsthetics, due to static to pipe to prevent explosions of anæstnetics, due to static electricity . . . Means of darkening eye-operating room . . . 2. Sterilizing Room. Located between two major operat-ing rooms . . . or en suite with workroom? . . . Water still . . ., dressings sterilizers . . ., utensil sterilizers . . ., in-strument sterilizers . . ., sink and drain board . . . If dis-tilled water piping system is desired, still may be best located in port house. in pent house

3. Nurses' Work Room. Long table, cabinets and cup-bards . . . Blanket warmers? . . . boards . . .

4. Anasthetising Room. Finished like typical patient's room . . . Not within sight of operating rooms, if possible . . . No fixed equipment required.

ble . . No fixed equipment required.
ble . . . No fixed equipment required.
5. Surgeons' Scrub-up. In operating department corridor
. . or in alcove within sight of operating rooms? . . .
Scrub-up sinks,-knee control . . ., elbow control . . ., or foot pedal control? . . .
6. Recovery Rooms. Required if operating service is in connection with large wards . . .
7. Surgeons' Dressing Room. Lockers . . ., lavatory . . ., toilet . . . shower . . .

toilet . . ., shower . . . 8. Laboratory. Desirable when main laboratory is not

close to operating department . . . 9. Observation Facilities. Amphitheater? . . ., gallery between each pair of operating rooms . . ., stand in each operating room? . . .

Delivery Department

(a) Labor room or rooms? . . . Lavatory in each . . .
(b) Delivery room or rooms? . . . Equipped much like a minor operating room . . . North light preferred
(c) Sterilizing room like that in operating department, often combined with functions of nurses' work room of operating department. ating department . . . (d) Surgeons' dressing room should, in addition to items

already enumerated, have space for a cot . . .

Laboratories

Laboratories and Drug Room or Pharmacy. Good natural light a factor; north light preferred. Location between in-patient and out-patient departments preferred. Small laboratory, all functions in one room . . . Sometimes com-bined en suite with pharmacy . . . Large laboratories sub-divided into branches, as—Routine . . , Chemistry . . ., Bac-

teriology . . ., etc. Essential Features of Laboratories. Counter tops of stone ... or wood? ... Cupboards ..., cases and shelves ..., for chemicals ..., instruments ..., reagents ..., etc. Sinks for washing ..., and preparation of stains ... Gas outlets for Bunsen burners ... and autoclaves ... Electric outlets for centrifuge ..., incubators ..., etc. Refrigeration,—ice ... or mechanical? ... Metabolism laboratory?

X-Ray Department

The location should be dry and accessible to both in-and out-patients. A *small department* should have (a) com-bination fluoroscopy . . , radiography . . . and treatment room . . . (b) Office and interpretation room . . . (c) Developing room . . . (d) Waiting space . . . Large Depart-ment. (a) One . . . or more radiography rooms . . . (b) One . . . or more fluoroscopy rooms . . . (c) Deep therapy room . . . with machine in separate and extra-insulated room . . . (d) Light treatment room . . . or rooms . . . (e) Viewing room . . . (f) Office . . . (g) Developing room . . . (h) Waiting space . . . (i) Dressing rooms . . . (j) Plate storage room . . . (k) Toilet in connection with gastro-intestinal work . . .

Ceilings. Ceiling height not less than 10 feet in clear of all beams, pipes, etc.

of all beams, pipes, etc. Insulation. Floors . . . , doors . . . and partitions to height of 7 feet (but not exterior walls) insulated with lead? . . With barrium plaster? . . Thickness of insula-tion? . . Method of fastening lead to partition? . . Color of fluoroscopy room walls and ceilings? . . . Color of walls and ceiling in developing room? Prevention of shock to operator by use of rubber mats? Conducting access of static blasteristic be use of termere

. Conducting away of static electricity by use of terrazzo

floors with brass strips grounded to water pipe... Dark Room Entrance by maze ... special revolving door ..., or specially rabbeted door?... Manner of intro-ducing fresh air without admitting light ..., and of con-ducting away of foul air?... Electric Current. Characteristics of? ... Independent

line from transformer? . . .

Physio Therapy

Facilities in each organized section; office . . ., dressing cubicles . . ., treatment cubicles . . ., or common room? . . . Rest room with . . . or without cubicles? . . . Toilets . . .

1. Hydrotherapy and massage may require any of these details; needle bath . . ., douche . . ., sitz bath . . ., mud baths . . ., continuous baths . . ., electric water baths . . ., salt . . ., sand . . ., carbondioxide . . ., or sulphur baths . . ., massage . . ., hot and cold packs . . ., corrective gym-nastics . . ., swimming pool . . 2. Artificial Heliotherapy. Bedside treatment . . . or sepa-rate department?

rate department? . . . Individual lamps? . . . Congregate arc lamps?

3. Natural Heliotherapy. Usually combined in one de-partment with artificial heliotherapy. Direct sun treatment ..., shade treatment ..., protection from view ..., protec-tion from wind ..., treatment under glass which transmits the ultra-violet ray . . ., kind of glass? . . . 4. Occupational Therapy. Bedside work? . . . Special

shops? . . . Storage of materials . . ., instruments . . ., and appliances . . .

Other Provisions

Autopsy and Morgue. Location in basement . . Autopsy and Morgue. Location in basement . . ., near elevators . . ., exit not visible to patients . . . Autopsy room equipped with autopsy sink . . ., table . . ., cabinet . . ., floor drain . . . Morgue separate . . . or combined with autopsy room? . . Morgue equipped with table . . ., sink . . ., floor drain . . ., body refrigerator . . . Mechanical refrigeration? . . . Number of boxes? . . . Out Patient Department. In same building with hospital . . . or separate building? . . . If in separate building, how connected to main hospital? . . Covered passage . . or tun-nel? . . . To what extent will diagnostic and treatment facili-ties of main hospital be available for out-patient department? ., near

ties of main hospital be available for out-patient department? Arrangement of diagnostic and treatment facilities should be such as to be available without duplication for both hospital and out-patient department. If in same building with main hospital, provide separate entrance . . ., waiting room . . ., information office . . ., cashier's office . . ., toilets ., detention rooms for patients with symptoms of contagious diseases . . . dressing rooms, lockers, and toilets for out-patient staff. Diagnostic and treatment facilities are not re-enumerated, as it is assumed that either the hospital facilities will be utilized or that a separate set of facilities will be provided . . . For possible clinics see list of "Ser-vices and Departments," page 909. Ascertain schedule of clinics and what rooms if our could be used for more than clinics and what rooms, if any, could be used for more than one clinic at different times.

Typical examination room should have: Examining table ., desk . . ., lavatory . . ., cabinet for supplies . . ., one or more dressing cubicles .

Special Rooms. 1. Surgical dressing room shall have: Simple operating table..., sterilizers..., surgeons' sink ..., supply cabinet..., instrument cabinet... 2. Dental room, —one or more chairs with the other usual equipment ... cabinet . . . Small dark room . . .

Housing of Personnel

1. The Superintendent. (a) Separate dwelling . . . loca-tion . . ., capacity . . ., private garage? . . . (b) In wing

of staff house . . . separate entrance . . ., number and dis-position of rooms . . ., relation to staff house? . . . 2. Internes and House Staff. (a) In separate building? . . relation to other buildings . . . Provision for members with families? . . . Common sitting room . . , library . . . , reception rooms? Single rooms . . . or suites? . . . With study? . . . Congregate . . . or individual baths? . . . Din-ing room . . . and pantry? . . . (b) In hospital building? . . . Location adjoining operating . . . or delivery depart-ment? ... Location adjoining operating ... or delivery depart-ment? ... Single rooms ... or two in a room? ... Running water in each room? ... Common bath? Tub or shower?... Sitting room?... 3. Nurses. In separate building preferred ...

Location. . . . relation to hospital buildings . . . Connection to hospital by covered passage? . . . (a) Undergraduate Nurses,— One . . . or two in a room? . . . Running water in each room? . . . Wardrobes or closets? . . . Mirror on closet door? . . . Baths . . . and toilets . . . in separate rooms, but connected by door . . . Showers? . . . One tub or shower for each 5 or 6 nurses, one water closet for 5 or 6 nurses. 1 lavatory for each 4 nurses. Kitchenette on each floor? . . Sitting room . . . adjoining kitchenette? . . . Sewing room? . . Linen room . . or closet on each floor . . . Slop sink closet on each floor . . . (b) Supervisors, instruc-tors and other assistants of prefersional grade. Two had Stop sink closet on each noor . . . (b) Superclosers, instruc-tors and other assistants of professional grade. Two bed-rooms en suite with common bath . . . Common sitting room for this grade? . . . Distribution of suites in building for effective supervision . . . (c) Superintendent of Nurses. Living room . . ., bedroom . . ., bath . . ., private porch? . . . (d) General Features. Common living room with kit-chemetic Reception rooms. Public toilies Curre chenette . . . Reception rooms . . . Public toilets . . . Gym-nasium with swimming pool? . . . Showers, . . . common locker room . . . or individual dressing rooms? . . . Sleeping porches? . . . (e) Administrative Features. Lobby with entrance from street . . . Separate exit to permit going to hospital . . . without passing through lobby. Matron's office . . Post Office, in-and-out board . . . (f) *Training School*. In separate building . . . or in nurses' residence? . . . Rela-tion to nurses' residence . . . Auditorium or assembly hall . . . Large lecture room . . . Small lecture rooms . . . or classrooms . . . Demonstration room with these features in classrooms . . . Demonstration room with these reathers in alcoves or separate rooms: 1. Bed care demonstration. 2. Utility demonstration. 3. Serving kitchen demonstration. Laboratories,—chemistry,—biology,—bacteriology,—dietetics . . . Massage room? . . . Library? . . . Study rooms? . . . Offices for instructors? . . . Storerooms and closets for equipment and materials? . . . (g) Separate kitchen and Offices for instructors? . . . Storerooms and closets for equipment and materials? . . . (g) Separate kitchen and dining room . . . or in connection with hospital plant? . . . (h) Infirmary for Sick Nurses. Location? . . . Typical nursing unit? . . . Single rooms for those seriously ill? . . . Wards for convalescents? . . . Examination room for school physician? . . . (i) Provisions in Basement. Trunk room . . . Nurses' personal laundry? . . . "Beauty shop"? . . . General stores? . . . 4. Housing personnel of non-professional grade. Loca-tion? Over garage or service building or in sepa-

tion? Over garage . . . or service building . . . or in sepa-rate building? . . . Relation to other hospital buildings? . . . Division between male and female servants? Horizontal or vertical? . . . Provisions for flexibility? . . . One or more in a room? . . . Congregate baths and toilets . . . (See nurses' baths for schedule of fixtures.) Common sit-ting room, . . . kitchenette? . . . Post Office . . . and pack-age room? . . . Personal laundry? . . .

Kitchen and Services

Kitchen. Type of service required? . . . Location in upper . . . or lower story? . . . Food storage rooms, . . . refrigeration . . . Mechanical refrigeration . . . or ice?

(a) Main Kitchen. 1. Preparation space,-vegetable (a) Main Kitchen. 1. Preparation space,—vegetable preparation, sinks . . , parer . . , tables . . , meat preparation, block . . , sink, . . . grinder, . . . table . . . ; fish ice cream machine, salt box . . . , table . . . 2. Daily supplies and refrigeration. 3. Ranges, . . broilers, . . . bake ovens . . , soup kettles . . , vegetable steamers . . . , hood . . . hood lights, . . . hood steam jet for fire extinguishing . . . 4. Cook's table, . . . , toaster . . . , sink. 5. Salad table . . , bread slicer . . . , coffee, milk, cream and hot water urns . . . 6. Pot sinks . . , table . . , mixer. 7. Dish washing,—soiled dish table . . , garbage pails . . . , silver sinks . . . , dish washer . . . , clean dish table . . . , shelving for

washing,—soiled dish table . . ., garbage pails . . ., silver sinks . . ., dish washer . . ., clean dish table . . ., shelving for dishes, etc. 8. Serving table . . ., tray trucks . . ., tray setups . . . 9. Cold water. . . 10. Space for food carts.
(b) Diet Kitchen. 1. Ranges . . . 2. Refrigeration . . . 3. Sinks . . . 4. Tables.
(c) Dietitian's Office, commanding view of kitchen. Equipment,—desk . . ., files . . ., telephone . . . (d) Dining Rooms. 1. For nurses . . . one or more sittings? . . . Cafeteria . . ., or waiter service . . ., or convertible for either? . . . 2. For staff . . . waiter service? . . . 3. For male and female servants . . . in one or in separate for om? . . . Cafeteria service? . . . 4. Separate dining room for superintendent and distinguished visitors? . . . 5. Dining for superintendent and distinguished visitors? . . . 5. Dining room for out-patients and visitors?

Store Rooms. Storekeeper's office . ., receiving room receiving entrance.

Food storage,-groceries . . ., staple vegetables . . ., meat . ., perishable vegetables . . ., fruit . . ., dairy products . . ., eggs.

Bedding storage . . . and carpenter shop. Patients' clothing.

Soiled linen room. Dead records room.

Drug room.

General supplies.

Ice-making machine . . ., ice tank . . . and ice storage bin. Storage for screens . . ., ladders . . ., hose . . ., shovels . . ., etc.

Miscellaneous Facilities (usually provided in basement). 1. Locker room . . . with toilet and shower facilities for special nurses. 2. Locker room . . . with toilet and shower facilities . . . for servants; separate facilities for male . . . and female help. 3. Housekeeper's office. 4. Machinery room or rooms.

Laundry. Location where noise of machinery will not disturb patients. or interfere with diagnostic procedure. asturb patients, or interfere with diagnostic proceedire. *Elements*,—receiving and sorting space . . , washing . . . , drying . . , and ironing space . . , clean linen room . . . , sewing room . . , supply room or closet . . , servants' toilet. *General Considerations*,—One-story . . , vs. two-story plan . . , rotation of working process . . , light and ventilation . . , nature of motors . . , characteristics of available cur-rent . . . , type of machine control,—i.e., single panel with individual motors . . , or single motor with continuous shaft? Available steam pressure? water pressure? individual motors . . , or single motor with continuous shaft? . . Available steam pressure? . . , water pressure? . . . Machinery and Equipment,—Mattress disinfector? . . . Sterilizing washers? . . . Wood washers . . , copper wash-ers . . , or monel metal washers? . . . Sorting trucks . . . , Soaking tubs . . , Water softeners? . . . Sorting trucks . . . , Starch cookers . . , Extractors . . , Drying tumblers . . . , Drying racks . . , Flatwork ironers . . , prim presses . . . , hand ironers . . , Sewing machines . . . , foot . . . , or elec-trically operated? . . . Tables . . . , shelving for handling and storing clean linen. and storing clean linen.

HOSPITAL BUILDING COSTS

BY

CARL A. ERIKSON

OF SCHMIDT, GARDEN & ERIKSON, ARCHITECTS

'HE only proper introduction to this subject would be a thousand or more pages discussing and illustrating hospital planning and detail. As that privilege would, no doubt, be denied me, I must content myself by saying that hospital costs are pretty largely determined by the ideals, purposes, and purse of the sponsors. It is hard on me to be denied the privilege of explaining why, but easier on anyone who chances to read this article. It is difficult to convey information of this kind in such a way that it will not be misunderstood or misinterpreted; just the necessary definitions would probably exhaust the entire space assigned to me. It would be easy to becloud this subject with vaporings as useless as spent steam on a frosty morning. But I know that architects would like information that they can "put their teeth into."

I propose to discuss the questions in regard to costs in the order in which they usually come up in our practice. The first question is always "What does a hospital cost per bed?" Similar questions are constantly being asked about the cost per seat of schools, theaters, and churches, and of the cost per room of apartments, hotels, etc. It does no good to tell your client that such figures are valueless,-he still wants to know the answer. The architect experienced in any one of these classes of buildings can extract enough information from the client in a few moments to give a figure that is within 25 per cent of the correct amount by comparison with the costs per room, per seat, or per bed of buildings similar to that described by the client. Every architect, no doubt, qualifies such answers in every possible way. "What does a hospital cost per bed?" raises three additional questions at once: (1) What kind of a hospital? (2) What is to be included in costs? (3) What is a bed? There are as many different kinds of hospitals as there are of women's hats. A teaching hospital in a large city is far more expensive than a hospital serving a small town and its environs. A hospital consisting of large wards is far less expensive than one consisting of rooms for private patients. One with a large outpatient department will obviously cost more per bed than one without an out-patient department.

For the purposes of this article, I have included in the costs everything that is permanently attached to the building except sterilizers and laundry and kitchen equipment. The costs do not include any planting, roads or landscaping, nor do they include the architect's fee. The costs of laundry, sterilizers and kitchen equipment will be from 3 to 6 per cent of the other building costs. Loose equipment, including X-ray, laboratory, linens, etc., will add from 10 to 18 per cent to the basic building costs.

In all costs and calculations we give here, we do

not include the costs of nurses' homes or of servants' quarters. Such buildings vary greatly in size in proportion to the bed capacity of the hospital. In many cases, no servants' quarters are included. In others, only a very few servants are housed, while an occasional hospital makes ample provision for them. Such housing must be estimated separately. The number of nurses to be housed also varies greatly,as well as the method of housing. In an occasional hospital, the number of nurses may be as high as one nurse to a patient, and then descends the scale to some county institutions with one nurse to six or ten patients. A nurses' home of an approved type will contain from 2,800 cubic feet per nurse to 6,000 cubic feet. If of fireproof construction, the cost of the building would be somewhere between 35 and 90 cents per cubic foot, depending on location, height, finish, detail, etc.

A bed, as we count it, is any bed *normally* in place except those bassinets in the nurseries of the maternity department. We have found that the space occupied by resident personnel, such as internes, nurses, executive staff or sisters, within the hospital, could in most cases be occupied by an equal number of patients. As the number of such residents varies greatly, we find that the most accurate of these very crude cost-measuring devices is the cost of *all* beds (except nursery).

The costs per bed for ten hospitals (including power house and laundry but not nurses' or servants' quarters) designed during the last five years were:

Hospi	ital	Per Bed	Per Patient
No.	1	\$5,447	\$6,370
"	2	3,290	3,430
"	3	9,750	10,450
"	4	5,750	6,025
"	5	5,380	7,040
"	6	4,700	5,100
"	7	3,814	4,525
"	8	2,902	4,191
"	9	7,268	7,822
**	10	5,820	6,040

If the nursery beds were added in the bed count, the costs would be reduced by from zero in one case to 25 and 30 per cent in others. If the potential or emergency capacity is figured, the costs per patient's bed would shrink another 25 per cent in some cases. Many figures lower than any of those given here are frequently quoted. Before worrying very much about them, the architect should first find out how the beds are counted, what kind of a hospital it is, and what the costs include. We have made similar inquiries so many times that we place little credence in low costs per bed. During the

913

.

past five years, we have built a structure (called a "hospital" by its owners) for less than \$2,000 per patient's bed. It is not an acute disease general hospital, and so it is not included. During the same time, we have built private-patient additions to hospitals that would have cost between \$15,000 and \$18,000 per bed had they included all of the necessary dependencies within the additions. What little dependence the architect or his client can place on "cost per bed" is evident.

The logical approach to any building project is in the setting down of the things that should go into the building,—in other words, the preparation of a program. Sometimes this comes to the architect rather fully developed by a consultant. More frequently, he must prepare it himself with such information as he can obtain from his clients and their advisers. Sketch plans should then be developed, and they will indicate the size or cubic contents of the building. As a guide, I have selected ten from among our recent hospitals and give the number of cubic feet per bed, and per patient:

Hos	pital	Per Patie	nt's	Bed	Per	Bed	
No.	1	10,250	cu.	ft.	8,746	cu.	ft.
	2	6,250	"		5,800	**	"
**	3	11,540	**	**	10,800	**	"
	4	9,350	44	**	8,940		"
"	5	13,400	**	"	10,250	"	**
**	6	8,540	**	**	7,860	**	"
"	7	7,600	"	**	6,410	**	"
"	8	10,440	**	**	7,220	**	"
"	9	8,000	**	**	7.660		**
"	10	7,840	**	**	7,560	-66	"

It might be well to add here that our definition of the cubage is identical with that of the A.I.A. as given in Document 234,—"the actual cubic space enclosed within the outer surfaces of the outside or enclosing walls and contained between the outer surface of the roof and the finished surfaces of the lowest floor." Is it possible to draw any general conclusion from the contents per bed or per patient's bed? The average would be of no value. About all that can be said is that a hospital of less than 7,000 cubic feet per patient is very tightly planned, with a minimum of space assigned to the auxiliaries.

INT PLA CHEIC	11	150	1			10-			-			-		Sin		110	1.1	100	2	g.c.	and a		2-2		0	1944	100	9	
100				11											10.	105	100							11.5	1007				1
.95	10	10		1		1	60			100		10)	11.0	12	10	100		16	100	193		1.5		101		100	115		1
.50				C	051	PE	2.0	UBI	CF	00	r or	54	HO	SPI	TA	13							-	1		1			
.83						co	157	R.U					0 1	928						(ed)	100								
.80				1				PL.		NE										5.0						5		•	
75	1								LC P	1178	LC	13								110			1	1.1	•	1	10		
.70				1				C	110	AGO	0,11	L.								12									
.60																									1.9	2	-		
.60										1		100												•	2		22		•
.55			111						110					1 10	1.1		1.0	101	1.1	fet				P	1		101		
.10	100					100								144								2	P				123	111	-
1.48	T		102								141	10	10.0	1		1.05		161	10.0	2	/		1						
.40			2		0.			100	1.1					1					F		134		12.5						-
38			100																	10.0									
.30			1111	111			1			1.1			•	•	2			•							1.1				
.25	1												2	•															-
.30		1			•			•	-																				
.15	1			-	-	1						101	31			1211				1							10		-
10		12					1			1	1													10	0.5				
84											111	0	1011	10.0								110							
YERRIS	1901	#01	1901	1904	1808	1904	1907	1908	1909	1910	1911	1912	1913	1914	198.5	1916	1917	19:8	1919	192.0	1941	1923	1929	1924	1915	1924	1927		

Chart 1. Cost of 54 Hospitals, per Cubic Foot, 1900 to 1928

The costs of any building might be expressed algebraically thus:


- (a, b, x = y):
 - if a = the volume,
 - b = the materials and method of installation, x = cost of construction and installation,
 - y = total cost.

The volume of the building has been roughly determined by the preliminary sketches. The architect will, no doubt, have a general idea of the client's wishes in the matters of detail and finish. It is not necessary to remind architects of how vitally their decisions in such matters will affect the cost of any building. Nor is it necessary to remind the architect of the importance of considering such matters as the location, kind of foundations, etc., in estimating the costs per cubic foot.

In the equation a, b, x = y, the contractor expresses the volume by accurate quantities of brick, pipe, etc., and x by the quoted prices of materials and estimated cost of labor required to install them, to which is added a profit (maybe). But the contractor will have before him voluminous drawings and specifications accurately describing the work to be done. The architect has before him four or five sheets of small-scale sketches. He expressed b, x, by costs per cubic foot. But the cost per cubic foot is very illusive. First, it is affected by the location of the project. Building costs are higher in New York and Pittsburgh than in Philadelphia, higher in Chicago than in Detroit, and higher in Detroit than in Battle Creek, Mich., and they fluctuate from time to time (with any appreciable change in the rates of labor or costs of material). An explanation of why this is so needs the combined efforts of an economist, a contractor, a psychologist, and finally a psychiatrist. But the cost per cubic foot is also importantly affected by the planning of the building. The "plump" building costs less per cubic foot than the "lean" structure. That is a matter of arithmetic. A building with high stories costs less than one with low stories,-again a matter of arithmetic. One with large, unfinished basements and attics costs less than one with none,-this time a matter of common sense. A "tightly" planned building (i.e., with small rooms and intensive use of all spaces) costs more per cubic foot than one liberally planned. One of the lowest cubic costs of our recent hospitals was not only in an unusually low-building-cost area, but was also very liberally planned as the 10,250 cubic feet per bed show. This high content per bed was not due to extraordinary liberality of the services, but due to such things as 10-foot corridors and private rooms averaging about 10 feet x 17 feet. Of course, the greater number of stories, the greater the cost per cubic foot.

When dealing with such an extraordinarily complicated building as the hospital, it is difficult to draw conclusions from the costs per cubic foot. In order to do so, it is necessary to know the buildings intimately. Hence, while we give here a diagrammatic

	AVERAGE	32.8	2.7		1.0	No. of the local division of the local divis	2.2	N. S. M.		9.3		011	1.6	2.4	F.	8.		7.1	and a start of	8.	9.	8.	.2	.05	111	74.4	6.7		÷-	3.6		:	1.6	4.	25.6			1
5		28.2	4.2	3.0	0.0		2.7	The second se	Harris Harris	6.8		9	2.1	2.5	l.	1.3	3.4	8.	4.8	2.1	1.	÷.	. 2	1.	1.2	73.6	20	8.6	i	5.9	1.6	£.	1.5		26.4			
DEAKING		33.3	2.5			1.2	1.	2.2		8.0	8.0		2.4	1.5	9		1.1		5.9	s.	1.	£.			1.5	73.3		-	8.8	4.0	2.1	4	2.		26.7	THE LUDED. CTS		
WALL		53.9	3.0		1		METAL			17.4	8.5		2.0	8.5	8.				1.8		0.5	CARPENTRY	0.4		1.2	81.2	00		5.8	1.7		1.1	1.2	MASOURY	18.8	ARTERS INCLUDE ARTERS INCLUDE		
		35.8	1.1	E.K.	3	1.	1	L	IN SHEET METAL	7.7	4.8	IN PLANTER	1.5	1.7	s.	s.		6.1		1.7	.6	. a.	1.		l. 1	72.	-	7.7	1.6	3.4		3.7	1.6	2	28.	ARE PERCI HELPS QUI CSON		
× -	No. No.	30.0	1.5				3.9			7.0	7.5	2.1	1.7	2.0	4.	ż		Î	5.9	s.	7.				1:0	68.8	a 01	10.4	1.6	ń	• •	3.6	2.1	5.	31.2	A ABOVE URSES OR IN & ERIN		
2		34.6	2,6		5		1.3		Id SHEET METAL	8.0	10.0		1.6	2.4	9.	1:1	5.		6.9		1.0	1.	.2	.2	1.0	76.		i	7.5	3.5			1.6		24	FIGURES GIVEN ABOVE ARE FER TAL COST. NO NURSES OR HELPS O SCHMIDT, GARDEN & ELNISON		
2 ×		36.	4.0	3.0			1.1 +		IN SHEET HETAL	1.11	5.0	2.	1.3	2.5	6.	1.4	1.1	1.0	4.1	1.	2.	7.	.2	1.	6.	75.8		18.1		2.9		ī	1.1	MASSARY	24.2	FIGURES GIVEN ABOVE ARE PERCENTAGES OF THE TOTAL COST. NO NURSES OR HELFS GUNRTERS INCLUDED. SCHMIDT, GARDEN & ELLISSON ARCHITECTS		
IRADES		MASOMRY, CONC. & TILE	CUT STORE & TERRACOTTA	SIEEL - STRUCTURAL	ORNAMENTAL IRON & BROWIN	ELEVATOR DOORS	Hollow Meral Doors	STEEL FRAMES	HOLLOW METAL WIND.	CARPENTEY & RECOMPER	Layu d Plasten	Sound Assessing May.	Rooping & Suger Meral	PAINTING	GLATING	MARBLE	7.14	RUBBER TILE	TERRAIZO	METAL CASES ETC.	REFRIGERATORS	Screeks	WEATHER STRIPS	MISCELLANIOUS	LIGHT FIXTURES	Total Architectural	PLUMAING	HEATING	VENTILATING	WIRING	ELEVAJORS	DUMBWAITERS	REFRIG. MACHINE	INCIMERATORS N	TOTAL MECHANICAL			





915

HOSPITAL COSTS ANALYZED TO SHOW PERCENTAGES BY TRADES

THE ARCHITECTURAL FORUM

December, 1928

chart of the costs per cubic foot of hospitals, it is with a realization that they can be only a very crude guide. No additions are included,—no matter how large they may be,—for they are not comparable to the complete hospital unit.

The ascending curve of cubic-foot costs, shown on Chart 1, is explained in part by the rise in costs of building, and in part by the better buildings now commonly erected,-and also by the improvement in the quality of finish and details now considered necessary in the modern hospital. With hospitals costing so much, it is obvious that rigid economy of the use of space is necessary. An interesting study was made in our office a few years ago to determine the percentage of space utilized for various departments. The hospital was erected in the middle west a few years ago. It houses 177 patients (normally, largely in private rooms, many with private or communicating toilets). It provides for 31 babies in the nursery of the maternity department. Provision has been made in most of the departments to care for an additional 50 to 100 patients should they be needed. I cannot say that this is a typical mid-western hospital, for we have not made similar calculations for other hospitals. It is interesting to note that only 20.6 per cent of the gross area developed within the outside walls is used in the patients' rooms and wards.

Here is another interesting comparison that is passed along for whatever it may be worth. It concerns the private-room floors of six hospitals designed between the years of 1923 to 1925 and gives the area per room of these floors.

Epworth	257	sq.	ft.	
Christ's	209			
Illinois Central North	287	"	**	
Mt. Sinai	324		**	
St. Agnes'			**	
Washington	494	**	**	

The difference between 257 square feet and 494 square feet per room may occasion some raising of eyebrows, but it need not, for each one of these hospitals is economically planned for the purpose intended.

Another interesting comparison between the ward floor and the private-room floor of a hospital now under construction is that the ward floor has 52 beds divided into 24 beds in 4-bed wards, 20 beds in 2-bed rooms, and 8 private rooms. The private-room floor has 28 private rooms.

Ward floor 52 patients 250 sq. ft. per patient Private rooms 28 " 465 " " " "

And yet the statement is frequently heard that private rooms cost no more than ward beds! Its absurdity is manifest.

To show where the hospital building dollar goes, we have prepared a tabulation of the percentages of costs for the various trades. We do not include in these totals the cost of laundry machinery, kitchen equipment or sterilizing equipment. The buildings vary in cost from 47 cents to 72 cents per cubic foot, and all are of fire-resisting construction with reinforced concrete floors. Four are of skeleton concrete construction; three are wall-bearing with interior columns of skeleton construction.

Many of the differences in the percentages can be readily explained, but in some cases they "surpass all understanding." I have presented the percentages of the total costs rather than of the cubic foot costs, for, as said before, Duluth costs cannot be compared with Chicago or Pittsburgh costs.

The architect with but little experience with hospitals is likely to underestimate their costs. He will make comparisons with hotels and perhaps conclude that the hospital will not cost as much. In this he will make a grievous error. A carefully detailed hospital will probably cost from 10 to 25 per cent more per cubic foot than a hotel that is in any way comparable.

As I said at the beginning, this is a hard assignment. I doubt whether I have helped anyone with his problem. The records I have given here are a faithful transcription from our own records, but they will be of little value to anyone unless they are accompanied by plans and specifications,-in other words, with that intimate knowledge of the project which comes from living with it day by day. Yet we have found our estimates of cost, based on these and many other similar projects, uncannily accurate in predicting cubic foot costs. Sometimes they are wrong,-as often our estimates are too high as they are too low. Yet the hard assignment made by the editors of THE FORUM is as nothing compared to the assignments being daily given to architects. What will this hospital cost? The architect has before him a few preliminary sketches,-a hazy idea of the client's ideas as to finish, etc., and upon this he is expected to predict within a small percentage what a building will cost from two months to a year later. When the completed working drawings and specifications are submitted to the contractors for tenders. 30 to 50 per cent variations in the figures submitted are commonplace. Yet, if an architect's estimate is that much too low, he often finds himself bitterly condemned because he hasn't the gift of prophecy! About the only thing that the architect can definitely promise a hospital client is the extent of the cubic contents after preliminary studies have been approved. He will find that this requires eternal watchfulness or he will find a foot added there, something here, etc., as the working drawings progress. He will often find that the cubic contents are like a balloon,-constantly being blown up,-and when the bids come in, the balloon bursts and the architect finds himself without a parachute. Never be without one! Notify your client daily, if necessary, of the state of inflation of the cubic contents!

THE LIGHTING OF HOSPITALS

BY KIRK M. REID

R ETROSPECTION. we may safely conclude, has always been held in somewhat ill repute. In Biblical times, Lot's wife looked back at blazing Sodom and promptly became a pillar of salt. In the middle ages an Italian gentleman by the name of Dante could imagine no worse punishment for those who dared to pose as prophets than that they be sentenced to wander through Hades with their heads reversed on their necks,—permanent retrospection, as it were. And now, in this era of rapid locomotion and building for the future, paying too much attention to the past is usually considered to be a sign of old age or lack of creative ability. Yet, in order to get a general view of the subject of hospital lighting, we ought to devote a few moments to past practice.

It quickly becomes evident that the early methods of hospital lighting will not afford the inspiration derived from a Parthenon or a Reims Cathedral. Ouite the reverse. Until a very few years ago the hours for operating were confined to the period during which there was good daylight, and woe to the unfortunate patient who had to have an emergency operation at night! The light sources were feeble enough at best, and to complicate matters they had to be kept far enough away from the wound to avoid contagion from the gaseous or solid products of combustion. While the development of the incandescent lamp in 1878 made available a light source free from all emanations, these early lamps had to be located fairly close to the operating area in order to provide enough light for the surgeon, and the lighting equipment was a potent dust collector. Because of the primary importance of asepsis, all sorts of schemes were tried to eliminate the necessity of having lighting equipment suspended above the operating table. One installation, now obsolescent, consisted of a battery of lamps in reflectors mounted outside of the operating room skylight. Another plan involved the use of a number of mirrors to re-direct to the operating table beams of light projected from an arc lamp in an adjoining room. But the usual operating room light, consisted of one large incandescent lamp, or a number of small lamps, in a reflector located above the operating table and directing the light down to it.

The subject was constantly receiving attention, but constructive ideas about hospital lighting seemed to be lacking. In 1922, to cite an actual example, there was a joint meeting of the Illuminating Engineering Society of England and the Royal Society of Medicine. After listening to one of the lighting experts tell his full story of the then "modern" methods of hospital lighting, a prominent physician remarked that he had expected to be told that his present lighting practice was wrong, but he found that nothing very new had been put forward, and

certainly nothing in any sense revolutionary. To one acquainted with the noteworthy developments which had, by that time, been made in other fields of illumination, this apparent lack of progress in hospital lighting is hard to explain. Judging from the account of this London meeting and from other printed matter on the subject, it seems that the year 1923 marked the real beginning of good artificial illumination in hospitals. True, there were a few commendable installations before that time, and there have been a number of mediocre installations since; but commencing in 1923 the trend has been distinctly upward. There is a better understanding of the problem, and good lighting systems have been developed.

At this point we might pause and draw two general conclusions based upon the foregoing retrospection. First, the science of hospital lighting is still in its infancy, and, as it is true in the case of any comparatively new development, architects are in an ideal position to render valuable service to hospital authorities by making a careful study of the problem before drawing up lighting specifications. Second, past practice is of little or no value as a guide; in any hospital which was built more than half a dozen years ago and has not since been re-lighted, the lighting facilities are almost certain to be obsolete. Further, the lighting of even a new hospital should not be used as a model without making sure that it really represents good practice.

Light for Operating Rooms. Few subjects are so fraught with brickbats for the hapless author as is color quality of light for hospital operating rooms. Widely different views exist among those who are recognized as experts in the matter of color quality. This is quite indicative that there are several more or less conflicting factors involved, and until investigations have been made to obtain more definite data, the balancing of these conflicting factors is largely a matter of opinion.

In stating the principal requirements to be met by a lighting system for an operating room, surgeons seem to agree that the operating table should be supplied with a comparatively high intensity of light, approximately white in color. There are, of course, other requirements. The light should be properly directed and sufficiently diffused to penetrate a deep incision without objectionable shadows from the surgeon's head or hands; no glaring light sources should exist within the field of view; the light should be steady and reliable; the temperature rise on the operating table should not be excessive; and the lighting equipment should not collect or disseminate dust. These latter requirements, while unquestionably important, are not quite as fundamental as the two first mentioned, and furthermore, they do

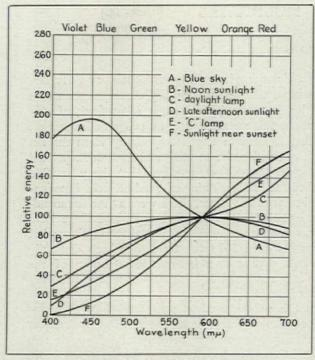


Fig. 1. Spectral Analysis of Daylight and Lamps

not offer much room for argument. In marked contrast, both intensity and color quality are largely relative and therefore controversial.

First, it is hard to put a definite foot-candle valuation on the requirement that there be a "comparatively high tensity" of light on an operating table. Not much help is obtained from a study of daylight values. It is generally known that outdoor daylight illumination, excluding direct sunlight, varies from around 100 foot-candles on a dark day to about 2000 foot-candles. Interior daylight illumination follows the outdoor variations, although the intensities are, of course, only a fraction of the outdoor values. In factories and offices, from 10 to 20 foot-candles over an entire room may be regarded as good practice for both artificial and natural illumination. In a hospital operating room having a large skylight, where translucent screens or other means are provided to exclude direct sunlight, the daylight illumination on the operating table will usually range from 50 foot-candles to about 1000. Perhaps half this much light will be obtained if the operating room has side windows instead of a skylight. Except for the general experience that the lower levels of daylight illumination fall below the desirable minimum for operating, these figures are not particularly helpful. However, they do explain, at least in part, why the intensities of artificial illumination recommended by various authorities range from around 1000 footcandles to about 1200 foot-candles.

In regard to *color quality of light*, we must realize that comparison plays a large part in color vision. When the gas-filled lamp was developed in 1913, its light was described as "practically white," because its predecessors,—the early tungsten lamp and the carbon lamp,—gave off a light which was distinctly

ruddy in comparison. Yet a gas-filled lamp with a clear glass bulb, when compared with a blue bulb "daylight" lamp, gives off a light which is not white at all, but quite reddish. And, in turn, the light from a "daylight" lamp does not appear white when compared with the light from a "north sky" color matching unit. So our standard of "white light" cannot very well be based on artificial illumination. The obvious way out of this dilemma seems to be to define an approximately white light as meaning the color quality of daylight. This is what many surgeons have done, and it is logical that they should ask for a duplication of daylight, because for centuries the human eye has evolved, and its sense of color values has been built up almost entirely under daylight. So we turn confidently to a spectral analysis of daylight, and find the situation presented graphically in Fig. 1. Curve A shows that light from a blue sky has a marked excess of energy in the short wave lengths and therefore cannot claim to be the true "white" light. This conclusion may seem a little radical in view of the fact that north sky light has long been regarded as the standard for color matching, but it should be remembered that the principal reason for this was the constancy of north sky light rather than its spectral quality. Curve B, showing the energy distribution of noon sunlight, comes quite close to the perfectly flat line which represents theoretically white light. As the sun drops, the curves show that sunlight has an increasingly marked deficiency in the blue region, accompanied by an excess in the red region. While not



Shadows and Eye Strain Are Eliminated from the Operating Room

December, 1928

of practical value, it is interesting to consider that once in a great while,—when the sun shines through a film of clouds with just the right amount of the blue sky showing,—we actually have white daylight. The rest of the time daylight is not truly white. And it is far from constant in color quality,—a most annoying situation to anyone who seeks to make a duplication of daylight indoors. Energy distribution curves for the gas-filled lamp and the "daylight" lamp have been included in Fig. 1. Here they may be compared directly with the various daylight curves.

Thus far we have given separate consideration to intensity and color quality. As a matter of fact, they are almost too closely related for this treatment. For example, it has been found that without any change in the color quality of the light, color discrimination improves as the intensity is raised. Also, from the practical standpoint, it is noteworthy that color correction of the light from incandescent lamps is accomplished by means of absorption. Starting with a clear bulb lamp, we find that the light covers the entire range of the visible spectrum, but there is an excess of energy in the red region. The blue glass bulb of a "daylight" lamp makes a step toward balancing the energy distribution by absorbing part of the excess in the red region. This absorption amounts to about one third of the light emitted from the lamp filament. Where still further "color correction" of the light is made by means of enclosing globes of plates of dense blue glass, the absorption is still higher. To obtain the color quality of light designated as "noon sunlight," about two thirds of



Floodlights of a Focusing Type Leave the Table Free from Shadows

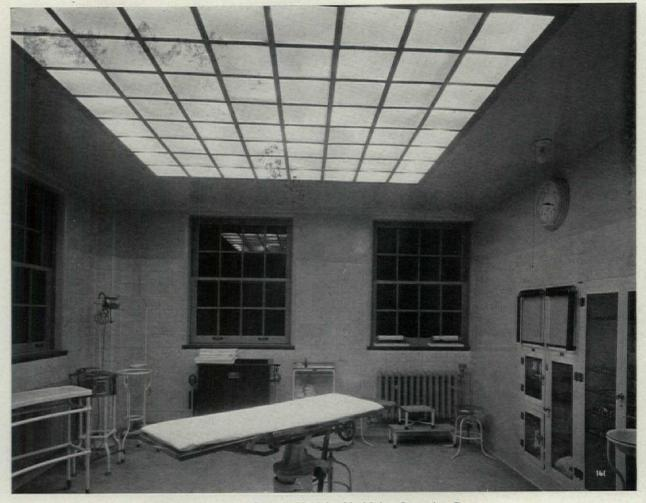


Operating Rooms for Contagious Diseases Requires High Intensity Light

the light is absorbed, while for "north sky" quality about five sixths is absorbed. Therefore, whenever the color quality of the light is changed by a blue glass bulb or accessory, the wattage must be increased or there will be a marked reduction in intensity.

A considerable amount of space has been devoted to these matters because there are such conflicting opinions on them. One prominent company manufacturing lighting equipment for operating rooms is apparently convinced that by providing on the operating table several hundred foot-candles, of the color quality emitted by clear bulb lamps, the requirements of color discrimination are met. Another prominent manufacturer has long maintained that a color quality approximating theoretically white light is of such primary importance that it easily justifies the use of several times as much wattage. Perhaps the "daylight" lamp is a compromise between these two extremes. It seems that the subject offers a splendid opportunity for practical research, through the installation of a test system capable of providing a wide range in intensity, color quality, and distribution of light. Apparently no comprehensive investigation of this nature has ever been conducted.

Operating Room Lighting Systems. There have been many operating rooms in which the major source of illumination was an adjustable spotlight employing a single large lamp. From the illumination standpoint, the extreme contrast between the bright spot of light and the surrounding dimly



Color Correcting Glass is Used in this Major Operating Room

lighted area causes a condition of eve strain which usually manifests itself as eve fatigue and general fatigue of the surgeon. Also of importance is the fact that lamps burn out when least expected, and if the spotlight lamp fails during an operation, it leaves the surgeon without a high-intensity source of illumination. Further, adjustable mechanism sometimes fails to operate smoothly, and even under the best of care, particles of dust on the unit may be disturbed in the process of adjustment after the patient is on the table. These difficulties are overcome by the installation of a number of light sources properly placed at or in the ceiling above the operating table. The extremely bright spot is eliminated, shadows are materially softened, asepsis is assured, and the failure of a lamp during an operation is not serious.

920

Among the overhead lighting systems the direct type is best suited for this application. Indirect lighting, in which all the light is thrown upward against the ceiling, might also be considered. It is characterized by softness of shadows and absence of specular reflection from instruments and from fluids in a wound. While the diffusion is sufficient, so that light penetrates even a deep incision fairly well, indirect illumination has the disadvantage that there is no more light on the operating area than elsewhere in the room, and that unless the wattage is very large, the intensity is comparatively low.

It seems more logical to employ a system which directs most of the light to the operating area, at the same time providing sufficient illumination throughout the room to avoid extreme brightness contrast. Such a system provides excellent penetration for a deep incision, and by making the light sources of large area, the diffusion is markedly improved. The lamps can be circuited to permit wide flexibility in control, making it possible for the surgeon to have the predominant light come from whatever direction is best for the particular operation at hand. The ultimate operating room lighting system will probably be of the direct type, providing an intensity of around 500 foot-candles, of a color quality somewhere between noon sunlight and late afternoon sunlight. As previously pointed out, full research work along this line is yet to be done. For diagnosis and for minor operations, there is sometimes use for a portable stand lamp. With a good overhead lighting system, however, there is no occasion for the regular use of any portable lighting equipment.

Emergency Lamps. Every operating room should



Prismatic Glass Properly Arranged Provides Efficient Illumination for Operating

be equipped with an emergency hand lamp, supplied by storage batteries, for use whenever the power supply fails. Recently an operation in a Cleveland hospital, well lighted except for an emergency provision, had to be finished by candle light because the power cable supplying the hospital burned out. It is advantageous to have a luminescent front on the emergency lamp cabinet to indicate in the dark its exact position.

Lying-in Rooms. A lying-in room in a maternity hospital differs from an operating room in that the light should come largely in a horizontal direction, or within 45 degrees above the horizontal. For this distribution artificial "window" and "cornice" lights are often recommended. One accompanying illustration (page 922) shows a typical installation. Where this type of lighting cannot be employed, fairly good results may be obtained by the use of a large portable spotlight.

Private Rooms. In very few hospitals are the private rooms well lighted. This is somewhat surprising, because the problem is not difficult, and suitable lighting fixtures have been on the market for years. For general illumination an indirect or dense semi-indirect unit is recommended, as any other type becomes uncomfortably bright to the

patient who must lie looking up toward it. The general practice of finishing the ceiling and upper walls in a light tone permits the use of indirect lighting without undue sacrifice in efficiency. In a small private room, a 100-watt or 150-watt lamp provides sufficient general illumination, while in the larger rooms a 150-watt or 200-watt lamp is recommended. For reading and writing in bed, the general illumination should be supplemented by some form of local lighting near the head of the bed. This lighting also proves useful for examinations and ministrations by doctors and nurses. Since floor lamps and table lamps are almost invariably in the way, properly shaded wall brackets, one on each side of the bed, are recommended for this service. In selecting the type of wall bracket, care must be taken to avoid glare. If the brackets are of the type in which the lamp bulbs hang downward, the shades should be small at the bottom so as to shield the bright bulbs from the eyes of the patient. If the lamp bulbs point upward, either cone-shaped shades or halfshades may be used. For brackets of both these types, 60-watt inside-frosted lamps are recommended. Recently there have been developed several good semi-indirect wall brackets. These are so well suited for use in hospital rooms that they will undoubtedly



Minor Operating Room with Prismatic Glass Projectors

be widely adopted for this service. Since wall brackets of this type contribute to the general illumination as well as providing local illumination, they should be equipped with 100-watt lamps. For night lighting of a private room, there are on the market several forms of overhead lighting equipment supplied from two circuits,-one bright and one dim. This arrangement is not entirely satisfactory, because even a dim overhead light is likely to arouse a fitful sleeper. It is much better to use a small lighting unit recessed in the wall about a foot above the floor. The sketch on page 924 represents a suggested design. Such a unit provides sufficient illumination for attendance to the patient by the nurse on night duty, without making it objectionably light in the room. For the use of electrical equipment, such as electro-cardiographs, heating devices, and portable examination lamps, a convenience outlet or two should be installed in the wall near the bed.

The foregoing comments on the lighting of private rooms have dealt with what might be called the practical side of the problem. We must not overlook the other side,—the æsthetic. There is no question but that a homelike atmosphere is conducive to gen-



Artificial Windows Used in a Delivery Room

eral pleasantness and quick recovery, and lighting which adds to the attractiveness of the room as well as meeting the utilitarian requirements exerts a psychological influence which is beneficial to the patient.

General Wards. The lighting requirements of a general ward are substantially the same as those of a private room. The desirability of obtaining minimum brightness in the general lighting equipment,especially in children's wards,-suggests the use of indirect lighting. Having total wattage equivalent to from $1\frac{1}{2}$ to 2 watts per square foot of floor area is a good general rule to follow. Care should be taken that the wall brackets for local lighting at each bed do not cause glare in the eyes of those whose beds are along the opposite walls; the use of good shades or semi-indirect brackets is especially important on that account. Night lights and convenience outlets are needed here as in a private room. For wash basins, nurses' desks, medicine cabinets, and other details at which light may be required at night, it is desirable to employ lighting equipment having opaque or dense shades which confine light. Corridors. For the lighting of corridors, good



X-ray and Therapy Rooms Require Good Illumination



Side Light Brackets Instead of Portable Lamps for Reading

December, 1928

THE ARCHITECTURAL FORUM



Diffused Light is Supplied in the Ward by Indirect Fixtures

results are obtained with equipment consisting of white glass or prismatic glass globes, completely enclosing the lamp. Equipment of this type has the advantage of high efficiency, and while it is too bright for comfort where it is in the field of view for any appreciable length of time, as in a ward or room, it does not become particularly uncomfortable during the short time it takes to wheel a patient through a corridor. Enclosing globes, mounted at the ceiling, spaced 15 to 20 feet apart along a corridor, and equipped with 150-watt or 200-watt lamps. are recommended for this service. For night illumination a few brackets or recessed wall units are sufficient. In most modern hospitals the nurses' call systems employ signal lights, but a discussion of this matter hardly belongs in an article on lighting.

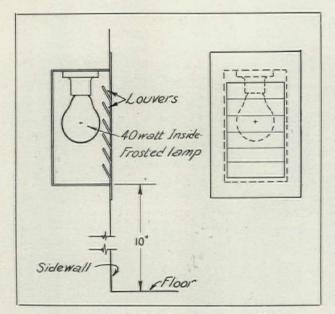
Laboratories. The work in hospital laboratories is of a varied nature, and provision should always be made for a fairly high level of evenly distributed general illumination. Satisfactory results are obtained with enclosing glass globes, spaced not farther apart than one and one-half times their height above the work tables, and equipped with a total lamp wattage amounting to about 2 watts per square foot of floor area. There are some classes of work in the laboratory which require special lighting in addition to the general illumination of the room. One common example of this is found in microscopic laboratories. Here there is need for local lighting equipment consisting of a small box mounting a 25-watt or 40-watt lamp. On one side of the box is a frosted glass plate; the light passes through this plate and strikes the mirror on the base of the microscope, which is set at the proper angle to reflect the light up and through the slide under examination. A frosted blue glass plate may be used if it is desired to have light approximating daylight in color quality, for the inspection of colored slides and also for comparing slides under both artificial and daylight color qualities of light. Some of the later types of microscopes have small light boxes permanently installed on the bases of the instruments; in other cases the light



Indirect Lighting in Private Room



A Well Lighted Children's Ward



924

Night Lighting Unit for Rooms and Wards

boxes are part of the regular laboratory equipment.

Offices. Lighting equipment of the indirect or semi-indirect types is recommended for offices. With a good system of general illumination, there is no need of individual desk lamps, with the attendant glare, specular reflections, and bothersome shadows. A total of about 3 watts per square foot of floor area should be installed in the overhead lighting system.

Reception Room. The hospital reception room is no longer a bleak and uninviting place. While not a "sales room" in the usual sense of the word, the reception room is relied upon to create a favorable impression of the hospital in the minds of entering patients and visitors. In nearly every case the room is comfortably furnished, and much thought is obviously put on the decorations, the interior finish, and the design of its doorways, windows, and other architectural features. Recognition is given to the importance of the lighting in that it is not unusual for the lighting equipment to be specially designed to harmonize with the motif of the room. In this connection there are two points which it seems to me ought to be mentioned. One is that even though the lines and proportions of a fixture are excellent, if the lamp bulbs in it are unshaded it loses a large part of its attractiveness when lighted. The trend toward use of shaded light has resulted in the addition of shades to many formerly unshaded ceiling and wall fixtures, and the selection of the shades has not always been given proper care. The very fact that a fixture is of sufficient importance to be specially designed is a convincing argument that the original design ought to include a shade which will be in perfect harmony with the fixture. The second point is that frequently the wattage employed in a reception room is too low. There is no need of a high level of illumination in a hospital reception room, but neither should it appear dimly lighted.

Gloom is closely associated with gloominess, and that is "bad medicine" for the incoming patient.

There is no particular problem in connection with the lighting of the hospital rooms not already covered,—kitchens, dining rooms, laundries, sterilizing rooms, toilets, utility rooms, and similar places. In every case it is simply a matter of supplying reasonably uniform illumination, with an occasional local light at important working places.

Lighting Cost. The cost of a lighting system is an item which always comes in for close scrutiny when specifications are being drawn up. Lighting is like most other things,-however much or little you spend, you just about get value received. Taking a broad view of the matter, everyone agrees that any expenditure which is at all within reason is justified wherever human life is at stake. For an operating room, it certainly does not seem exorbitant to spend about as much for a good lighting system as for sterilizing equipment. And the cost of burning the lights,-including lamp renewals and current,might be about equal to the cost of the gauze and bandages! Speaking from the standpoint of one whose contact with hospitals is not as impersonal as could be desired,-during the past three years my own "investment" in surgeons and hospitals just misses four figures,-good operating room lighting is worth far more than it costs. Yet hospital building funds have a habit of being more or less inadequate to make the dreams of the medical boards come true, and lighting costs must stand the scrutiny along with everything else. The result has been that in several modern hospitals the operating rooms have been equipped with excellent artificial lighting systems, with only enough window space for ventilation and for light to clean the rooms. In this way the total lighting cost is little if any more than it would be for good natural lighting and indifferent artificial lighting. In some cases the elimination of windows in an operating room offers the further advantage that the student observation space is about doubled. In private rooms and wards the additional cost of good lighting over mediocre lighting is not large in comparison with the charges made by hospitals.

There is one last suggestion to those who have taken the trouble to read through this rather lengthy article. The suggestion also applies, by the way, to those who started the article and then skipped to the last paragraph to see whether it had a happy ending. It is this: install wiring which is adequate not only for the present needs but also for probable future needs. In factories, offices, and stores,-as in hospitals,-the wattages installed today are double or triple or even quadruple those installed just a few years ago. If the outlets are properly installed as regards both spacing and sizes of wire, then a change in reflector type or lamp size may be made with ease. But if there is an insufficient number of outlets or if the wiring is inadequate, then every change in lighting becomes a "major operation," with attendant cost.

ELECTRICAL EQUIPMENT FOR HOSPITALS

BY

WALTER V. BATSON ELECTRICAL ENGINEER

E LECTRICITY continues to be one of the greatest aids to modern life, not only from the standpoint of utility, but also in our leisure moments, and at no time can electricity be of greater service than during illness. Electricity properly used produces cold and heat, the cheer of a brightly lighted room, or only the dim light which may enable us to perform our duties when the usual brilliance is objectionable. Electricity properly used relieves us of much physical labor in performing our daily tasks; it allows us to communicate with our friends at distant points, so heartening during illness, and in our convalescence it brings us entertainment by the leading artists and musical organizations. Electricity through the marvelous, invisible X-ray assists the physician and surgeon to observe conditions within the body, so that they may apply the remedy.

Sources of Electricity. The proper equipment of a hospital to utilize to advantage all the possibilities of the various applications of electricity is of the utmost importance. The first consideration in a logical development of the subject should be given to the source and form in which electricity is to be supplied. At the present time there are few places where it is not possible to purchase satisfactory service from a reliable public utility corporation. If the hospital is sufficiently large and if the grounds provide space for a separate building, it may be desirable to install an isolated plant for this purpose. The employment of a separate building to house an isolated plant is an important point, as it is practically impossible to operate such a plant without some noise and vibration, both of which are especially objectionable in an institution of this kind. Besides the question of isolation to prevent disturbance, there is the question of the cost of supplying the service. It is not feasible without considerable expense to store electrical energy, so it becomes necessary to operate the generating apparatus continuously, which involves constant attention. The necessary labor for this purpose involves frequently such a large expense that the cost of generating electrical energy may prove to be much greater than the cost of purchasing it. No fixed rule can be given to determine whether or not an isolated plant should be installed, and it therefore becomes advisable that a competent engineer be employed to make the necessary calculations and recommendations to decide this matter.

Electrical power is usually furnished by one of two forms of current,—direct and alternating current, commonly spoken of as "D.C." and "A.C." Nearly all forms of electric lighting units and heating units may be operated by either form of current, but motors, X-ray apparatus and some other forms of equipment are definitely designed to be operated by

one or the other of the two kinds of current. It is. therefore, necessary to make a decision as to the kind of current which is to be used. If an isolated plant is to be installed, apparatus to produce either form of current may be readily obtained. Each form has its advantages and its disadvantages. The principal advantage of the direct current is that motors may be designed to be operated by it at very slow speeds, thus allowing the direct connection of the motors to the driven apparatus. Slow-moving machinery is always less noisy than that which is running at a high rate of speed, and it is always desirable to be free from the use of belts in connecting motors and the driven machines. Directcurrent apparatus is also quieter than alternatingcurrent apparatus on account of the absence of a humming noise which frequently accompanies the operation of the latter type of machinery.

While alternating-current motors are simpler in construction and therefore cost less for maintenance, the chief reasons for the use of alternating current are the advantages it possesses for the public utility company in its generating and distributing. If the electricity is to be purchased, moreover, it will be found that in most cases only alternating current is available, and this may be used with entire success. Before the selection of apparatus for a hospital, the characteristics of the current to be supplied should be definitely ascertained and specified when securing information or ordering apparatus. Alternating current will be distributed by a public utility company at a voltage much higher than can be used directly at the lamps or other apparatus, and it is necessary that suitable devices for transforming the voltage of this current should be provided.

Distribution System. After the decision has been made as to the source and character of electrical power, the next consideration is the distribution system. If an isolated plant is to be installed, then a main distributing switchboard will be installed in the generator room from which feeders must be carried to the different parts of the hospital. It is advisable to provide separate feeders for light and power. It will also be necessary to run separate feeders for X-ray equipment. One or more feeders for lights should be carried to each building, and it is also advisable to make such interconnections that the failure of a feeder will not deprive any building of its supply. If the power is purchased, a main distributing switchboard should be located at some central point from which feeders should be run to the different parts of the hospital, as previously described. The feeder cables should be drawn into conduits which may be installed in a pipe tunnel between the main switchboard and the centers of distribution in each building or in conduits which are installed entirely outside of the pipe tunnels. The author prefers, where possible, to provide the separate duct lines, as pipe tunnels are usually much congested with the steam, water and plumbing pipes, and the high temperatures which are usually found in pipe tunnels may cause deterioration of the insulation of the feeder cables. The separate duct system will be more expensive, but unless it is necessary to reduce the cost to the lowest limit, the expense is justified.

A subsidiary switchboard must be located in each building, from which mains will run to centers of distribution in different parts of the building, at which centers there should be groups of fuses in cabinets to protect the smaller groups of lamps and motors. If possible, it is advisable to place the fuse cabinets for tap circuits near enough together so that no group of lamps will be more than 75 or 100 feet from a cabinet.

Power Equipment. In practically all hospitals there will be a number of motors for driving fans, elevators, kitchen equipment, etc. Special care should be taken that the noise and vibration of motors shall not be transmitted through the structure to distant parts of the building. Motor foundations should be sufficiently massive to absorb the vibration, and these foundations should be separated from the building structure by material such as sheet cork, compressed fiber blocks, etc., which will prevent the transmission of the vibration from the foundation to the building. All anchor bolts which must be attached to the building structure for holding motors and moving machinery in place, must be separated by suitable deadening materials in the form of fiber bushings and washers so that no part of the machine will be in direct contact with these bolts or supports. Motor starting apparatus, especially for alternating current, is often a source of annovance, and it should be mounted away from the steel frame of the building or isolated from it by fibrous material.

Each direct-current motor larger than 1/4 h.p. should have a safety knife switch and an enclosed type motor starter. The writer recommends the automatic type of starter with push-button station, even if the starter is located beside the motor, in order that the rapidity with which the motor is brought up to speed may be adjusted to the proper rate and not left to the devices of a careless operator. The starter should provide overload and no-voltage protection. The writer does not think it advisable as a general practice to have motors started from a distance when the operator cannot see the motor, but thinks it advisable to have the engineer see the motor every time it is started; otherwise, there may be a tendency to neglect the machines. When necessary to install motors in places to which access is difficult, then a push-button starter for starting the motor may be placed at a convenient point. A motor which is started from a distance should have a safety type switch and a push-button station located at the motor so that a mechanic at work on the machinery

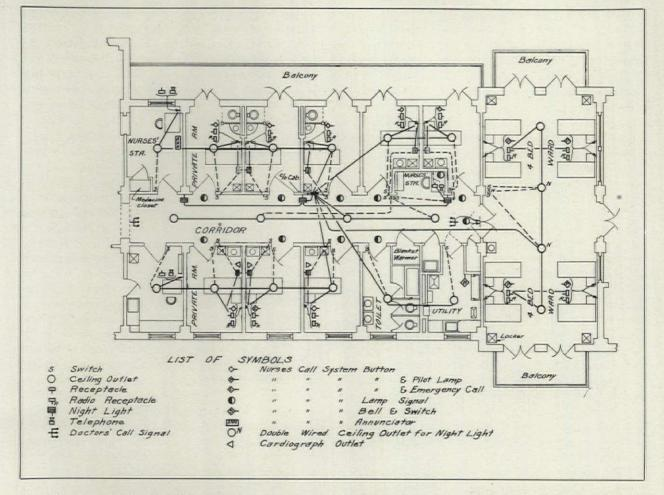
may protect himself from injury by disconnecting the motor so that it cannot be started until the work is completed. The push-button station enables the mechanic to test the operation of the motor and observe its action without leaving it. Alternatingcurrent motors up to 5 h.p. capacity should have a starter of the hand-operated type with thermal cutouts or thermal relays to protect the motor against overloads; motors larger than 5 h.p. should, in general, be provided with a safety type knife line switch and a starting compensator with overload and novoltage protection. Alternating-current elevator motors should be protected by a reverse energy relay and circuit breaker which will disconnect the motor from the supply should the phase rotation of the supply be changed.

Signals and Communication. A hospital should be equipped with telephone connection between the superintendent, the service rooms, nurses' duty stations, doctors' and internes' rooms, and to the local exchange of the telephone company. It is becoming common to provide for telephone connection from patients' private rooms to the commercial system by the use of portable instruments plugged into outlets in the rooms.

Nurses' Call System. Means should be provided by which a patient may call the nurse. The system usually consists of buttons at all beds, a signal lamp or annunciator at the nurses' duty station, a signal lamp and bell in diet kitchen or utility rooms, and signal lamps in corridors over doors of wards and private rooms, to which may be added a supervisory annunciator at the head nurse's or superintendent's office and a device which will record the elapsed time between the making of the call by the patient and the time when it is responded to by the nurses. There are several systems available, some of which use the 110-volt lighting current to operate the lamps and other apparatus, while other systems use batteries, or use transformers to cut down the lighting voltage, so that the voltage used will be from 6 to 24 volts.

In a hospital with several floors on each of which there are wards containing several beds and a number of private rooms, there would be a nurses' duty station on each floor and one or more rooms such as a diet kitchen, utility room, etc.; the equipment would consist of a button outlet by each bed in wards and private rooms, at each outlet a receptacle and plug with cord and button, the cord being long enough to allow buttons to lie on the bed or table within reach of the patient. At outlets by beds in wards having two or more beds there would also be a pilot lamp behind a colored jewel set in the plate with the button receptacle. At each bed outlet there is also a button or other device by which the nurse answering the call can cancel the signal. In the corridor over or beside each room door there would be a signal lamp. In diet kitchen and in each utility room there would be an outlet with a signal lamp, a single-stroke bell, and a switch which will silence

December, 1928



the bell when this is desirable. At the nurses' duty station there would be at least a signal lamp and frequently an annunciator to indicate the point from which a call is made.

When a patient pushes a button, if he is in a private room, the signal lamps in corridor, in diet kitchen and utility rooms and at the nurses' duty station are lighted simultaneously, and each bell makes a single stroke. The nurse seeing the flash of a signal lamp or hearing the sound of the bell looks down the corridor and sees by the signal lamp by the door, from which room the call came. On arriving at the bed she cancels the call by pushing a button in the outlet plate or releasing the button. The only difference in the operation of the system in case the call was made by a patient in a ward with several beds, is that the signal lamp at the button outlet is also lighted to direct the nurse to the particular bed from which the call was made. The nurse on arrival cancels the call as already described. It is sometimes desirable to equip a few of the button outlets with an emergency call. This consists of a button in the outlet plate to be operated by the nurse, should she find assistance necessary. The operation of this button lights a red lamp in the corridor over the room door, rings bells at the duty station and in the utility rooms, operates a floor indicator, and rings in the superintendent's office.

Call Systems. In order that doctors, the super-

intendent, head nurses or other officials visiting the wards may be reached when necessary, there should be a calling system which will notify each person to call the telephone switchboard operator who can give the required information. Such a system may consist of a telephone transmitter by means of which loud speaker telephone receivers located in the various parts of the hospital will simultaneously repeat the call made by the operator. This type of call is sometimes considered undesirable because of the sound. Other systems which operate silently consist of lamp signal annunciators placed at duty stations and at various positions in corridors where the person to be called might pass. A bank of buttons at the calling point operates the annunciators, on each of which a number, a name or some symbol is shown. Each person who may be called is assigned some special call, and on seeing his signal is expected to go to the nearest telephone and call the operator to find out what is wanted. In another system groups of lamps are placed at various points as are the annunciators just mentioned. A device at the transmitting point causes lamps to flash a code signal. Each person to be called is assigned to a signal and is expected to communicate directly with the operator by telephone, as already explained. It has been found that the flashing signal will attract the attention more quickly than the indicator or annunciator will do.

The wiring for nurses' and doctors' calls should be done as carefully as the wiring for lights and motors. If current at a potential in excess of 24 volts is used to operate the system, no wires smaller than No. 14 may be used, but if potentials of less than 24 volts are used, No. 16 or No. 18 wires may be used if runs are of moderate length. It is desirable to use no wire smaller than No. 16. All wires should be rubber-covered and be pulled into iron conduits built into the structure. No joints should be allowed in wires, but all wires should be connected through suitable connecter strips placed in accessible cabinets. A cabinet should have a directory indicating the location of the other end of every wire entering, and the system to which it belongs.

Diagnosis and Treatment Equipment. Electricity is applied to the diagnosis and treatment of cases in various ways, such as, through X-ray cabinets containing a large number of incandescent lamps, the patient being seated in the cabinet; cauteries; and the electric cardiograph. Heating pads may also be required. Probably all hospitals except the smallest will have rooms fitted for examination by X-ray. It is advisable to provide alternating current for this purpose. The wires supplying X-ray machines should be not smaller than No. 1 or equivalent for each machine, and if the runs are long, larger wire must be used. Modern X-ray apparatus requires wiring for controllers placed at a distance from the transformers and tubes, and as different makes of X-ray apparatus differ in their needs, the manufacturers should be consulted before attempting to lay out the detailed wiring for this apparatus.

A large hospital will have several sets of equipment requiring considerable wiring. The connections between the transformers and the X-ray tubes carry current at extremely high potentials, in some cases over 200,000 volts. The work will always be done by the manufacturer of the apparatus. As it is frequently necessary to make X-ray examination at the patient's bed, 30-ampere receptacles should be installed in the corridor on each floor at two or more places so that the distance from any receptacle to any room will not exceed 50 feet. Current should be supplied to these outlets at 220 volts. Use wire not smaller than No. 6 to feed the receptacle in any vertical line. These circuits should be connected to the alternating-current supply. Although not a part of the electrical equipment, the architect should not overlook provision for shielding the operator and all others except the patient from the X-rays by heavy lead linings on partitions and floors surrounding X-ray rooms.

The electrical equipment for a hospital should include plate or viewing boxes in the X-ray department and in all operating rooms. These viewing boxes consist of cabinets containing incandescent lamps with reflecting surfaces which will so direct the light from the lamps that diffusing glass fronts of the boxes will be brightly and uniformly illuminated. Suitable provision is made to hold the X-ray films in front of the illuminated glass so that the details may be readily seen. The wiring contacts should provide receptacles to which the boxes may be connected. For the light cabinets, circuits of wires not smaller than No. 8, and 30-ampere receptacles should be provided.

The electric cardiograph is an instrument by means of which the extremely small electric currents generated by the movements of the heart may be made apparent to the physician. The indicating apparatus, which is a very sensitive galvanometer, is located at a convenient point and cables are run from this point to operating and examining rooms. The manufacturer of this apparatus will furnish receptacles to be installed at the examining points, connection blocks for connecting branches from the main cables to it, and the special cables which contain the wires for conveying the small current from the patient to the indicating instrument, and also wires for telephonic communication between the doctor at the patient's side and the operator of the indicating instrument. The cables must be pulled into conduits like other wires, but they should never run paralled to alternating current circuits which are nearer than 3 feet, and they should not cross such circuits at less than 8 inches away from them. They should be kept as far as possible away from wires carrying large currents, and they should never be run in elevator wells.

Ground Wires. It is considered necessary by some to provide in each operating room a binding post connection to a wire which is permanently grounded, from which a wire may be run to the frame of the operating table. Convenience outlets should be liberally provided in wards, private rooms, examination rooms, etc., each outlet being equipped with a duplex receptacle. A diet kitchen should have one or more outlets equipped with a receptacle switch and pilot lamp, each outlet being supplied by a separate circuit. These outlets may be found very convenient for the use of stoves, water heaters, etc.

Radio. The radio which brings pleasure to so many is an important part of hospital equipment. It is customary to provide for two receiving sets and amplifiers, and to run two sets of wires to outlets at each bed, to the rooms of the internes and nurses, and to the recreation room of the servants. At each outlet there should be installed a plate with two receptacles for plugs for a head receiver or loud speaker. The two sets of wires may be run in one conduit, but it is recommended that one pair be enclosed in a lead sheath. A twisted-pair telephone wire is suitable for a number of stations which are connected in parallel. Loud speakers can be used only in the recreation rooms of the staff and servants, and head receivers for patients, in order to avoid possible annovance to some.

THE HOSPITAL HEATING AND REFRIGERATING PLANTS

BY

ALFRED KELLOGG

CONSULTING ENGINEER

BEFORE the architect can decide upon the type and design of the several engineering utilities entering into the hospital he is to plan, he must consider the size and purposes of the project, its location and proximity to labor markets, and whether the operating personnel is to be drawn from an urban or a rural community. Consideration of these and possibly other factors should enter into the calculations of not only the building arrangement, but also of the heating and ventilating, refrigerating, plumbing, laundry, electrical and equipment installations, and along with these (and of prime importance) the probable operating personnel.

Quite naturally, the small hospital of 50 beds or less will require different treatment from one to house 200 or 300 patients. In the care of the plant after it is turned over to the owner, the small hospital will probably employ but one engineer, who must be a jack of all trades and reasonably expert at each. He may be expected to operate the laundry machinery and the refrigerating plant, if any there be; to attend to the upkeep of the piping and radiators, sterilizers, electric light wiring, the nurses' call system, etc. The larger hospitals will of necessity employ a greater number of and possibly better trained aids, in which case the qualifications of those employed in the mechanical operation of the plant are likely to be subject to statute or local ordinance, and not at all unlikely also, to the demands of the labor unions! It therefore behooves the designer to make a careful survey of the field before committing himself to any type of mechanical design. In no class of building is there greater need of the specialist than in the designing of the hospital and its equipment. Bear in mind that after the building is completed it will be turned over to a corps of men and women expert in their several professions, who know what is required of the plant provided for their use and who will also know whether or not it functions properly. In this brief article the endeavor will be to assist the architect in the selection of engineering materials and in the general design of the plant, subdivided into: 1. Plant Materials; 2. Heating and

Ventilation; 3. Refrigeration; 4. Fire Protection. Materials

Pipe. The quality of the materials will be governed in some measure by the funds available. It is considered good engineering, and wise economy also, to install in steam and return lines the best noncorrosive pipe for the purpose. A small saving may be effected if the steam supply lines are not of such high grade, but all return and drip piping should be of the best, as should all concealed piping. The extra-strong pipe in the usual heating system is not specified for the increased strength that may be secured, but that it may withstand corrosion for a longer time, owing to the greater wall thickness.

Valves everywhere in the plant should be of the highest grade. In the boiler room and in the main piping elsewhere, the principal valves,-3-inch and larger,-should be of the rising stem type, because at a glance the engineer can see whether they are open or closed. Globe pattern valves should be installed where there is the necessity of controlling the volume of steam or water, and gate valves elsewhere. Fabrication of pipe lines by the welding process is fast becoming the custom. This may be done usually at a lower cost than by the older method of connecting pipes through flanges, unions and fittings, in sizes of 2 inches or 21/2 inches and larger. The elimination of joints in pipe lines makes for lower cost of upkeep, greater rigidity, less weight, and freedom from leakage. New connections to existing pipe lines can be made in less than half the time and at much less than half the cost where a system of welded piping is installed. It is poor economy to install smoke connections of light weight. If lowpressure boilers are installed for heating purposes only, as would probably be the case in a small hospital, the boilers will usually lie idle for three or four months each year, and corrosion of smoke connections will be rapid; therefore, it is recommended that the connections from boilers to chimney be of not less than No. 12 steel, and in the larger plants somewhat thicker.

Radiators are generally of cast iron of open pat-The more recent fin types of concealed raditern. ators are efficient but may not lend themselves readily to ease in cleaning, and in hospitals, above all other considerations, cleanliness should be paramount in importance. For many years cast iron radiation, known as "hospital type" has been generally employed, and this pattern is today believed by many engineers to be unsurpassed for hospital purposes owing to the ease of cleaning. A newer pattern, the "tube type" radiator, is offered as a substitute, and some makes appear to be suitable for hospital use. In the better class hospitals, legless radiators are almost invariably specified, but the installation cost is greater. Leg pattern radiators make it more difficut to clean under and at the backs.

Insulation of all hot surfaces is essential on the score of economy, for one thing, and to avoid the overheating of rooms through which steam pipes pass. Hospital superintendents invariably complain of the overheating of the wards. To partially remedy this situation it is well to insulate the mains and risers in all bedrooms. Concealed risers should always be insulated. First class work calls for 85 per cent magnesia insulation, in standard thickness up to 50-pound steam pressure, and 1½-inch thick-




Fig. 1. Boiler Installation with Oil Burners

ness for greater pressures. The strictly low-pressure heating pipes may be insulated with the better class asbestos air cell covering at a small saving in cost, but it should be of not less than the 4-ply thickness with 5-ounce canvas jacket,—not 3-ounce which is "standard." The latter covering would ordinarily be used in small hospitals or where first cost must be considered. Heating returns are frequently left uncovered through the reasonably warm basements, especially with a vacuum system of heating.

Flues and ducts may be built of masonry or sheet metal,-usually the latter. They should be rigid, with all exposed edges wired and openings into rooms left open. Hoods are regularly placed over kitchen ranges, kettles and steamers, also over dish washers and sterilizers, and frequently in laundries over washers, drying tumblers and ironers. Such hoods are usually built of sheet metal of substantial design, and the heat and steam are withdrawn by exhaust fans. Registers and grilles collect dirt and are rarely removed for cleaning. If control of the flow of air is necessary, one may install dampers of the friction pattern located in accessible places, wherever this is practicable. The ventilators and exhaust flues from the chemical laboratory fume hood or cabinet, should preferably be made of some non-corrosive sheet metal or clay tile, and the exhaust fan of noncorrosive metal. Ventilators should be built of copper.

Heating and Ventilation

The type of heating and ventilation to be installed will depend upon the class of hospital under consideration. It is not so many years ago that it was considered necessary to provide *every* hospital with a complete system of fans and ducts for supplying fresh air to each room, and for the removal of air therefrom. Just now, however, the pendulum has swung pretty well to the other extreme, and it is a question if it has not swung too far. Today, only hospitals for contagious diseases, hospitals for the insane and feeble minded, and special rooms in every class of hospital, are provided with indirect systems


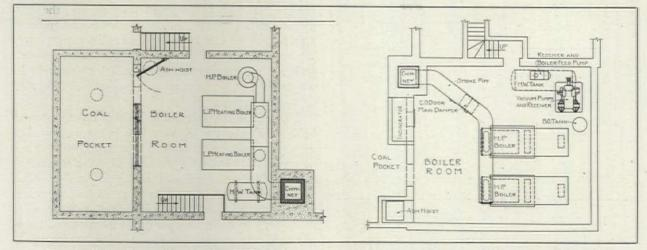


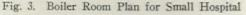
Fig. 2. Soft Coal Pulverizer and Feeder

of heating and ventilation; direct is used elsewhere. In any hospital there are certain rooms that from the natures of their purposes should be supplied with exhaust fans or, at any rate, with ducts and flues for ventilation. These in general, are the laundry, all kitchens and serving rooms, sink or utility rooms, the X-ray suite, dark (X-ray photographic) and transformer rooms, clinic, autopsy, sterilizer, plaster, anæsthetizing and operating rooms; all laboratories, delivery rooms, and the nursery or creche; all general and private toilets and bathrooms located away from outside building walls, and preferably wherever located. The removal of the air from these rooms may be in many cases by gravity, provided however, that the vent flues lead direct to the roof or at most with but a short offset. Certain rooms, on the other hand, will not be considered properly ventilated unless the air is removed by fans. These are the operating and X-ray rooms or suites, chemical laboratory, the autopsy room, maternity suite, main kitchen, and laundry. In some instances, however, hospital authorities require all rooms to be ventilated by mechanical means, but this is quite unusual at the present time.

Private rooms and two-bed wards are seldom provided with fresh air other than through windows, and no ventilating flues are installed for these rooms, but in wards with four or more beds it is usually found necessary, for the sake of harmony among the patients, to provide means for control of each unit of the heating, air supply and ventilation. As to temperatures, these also vary, but in general, a temperature of 70° is considered proper, except in operating rooms, labor and delivery rooms, and the nearby nursery; also in the dressing rooms connected with the X-ray department, hydrotherapy and patients' shower rooms. These should be capable of being heated to 80 or 85°,-both summer and winter,-at the lowest outside temperature for the locality. In such rooms, and in the administration offices, the control of the temperatures should be automatic where the appropriation for building will per-

THE ARCHITECTURAL FORUM





December, 1928

mit. In all patients' rooms hand control of radiator valves is considered the most practical.

Air conditioning of the premature wards in children's hospitals is frequently required. The chief value of air conditioning is the resulting stabilization of the body temperature, and this is accomplished by maintaining uniform temperature and humidity adjusted to the physiological needs of the infants. The conditions best conducive to the requirements are dry bulb temperatures varying from 75 to 88° and 65 per cent relative humidity. From 30 to 50 air changes per hour are needed, and automatic control of temperature and humidity is imperative.

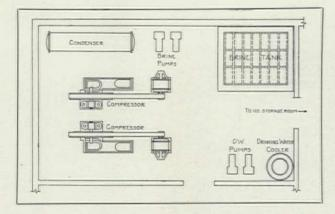
Boiler Room Installation. If the hospital is not larger than of 50- or 60-bed capacity, the boilers will probably be of the low-pressure cast iron type for heating the building and the domestic hot water supply. For supplying steam for the sterilizers and kitchen, a high-pressure steel boiler will usually be employed, or this equipment may be provided for by the use of city gas or electricity. - The high-pressure boiler installation will be found to be the most economical to operate, and it may also be used in the summer to heat the domestic water supply and the operating and maternity suites, thus obviating the installation of a coal or gas heater for the purpose. In a larger hospital or one operating a laundry, it will be better to install high-pressure boilers only, and these in duplicate. Such boilers will provide steam at from 80 to 100 pounds pressure for the laundry, and through suitable pressure-reducing valves at 60 pounds for the sterilizers and water stills, and at 30 pounds for the kitchen and again at 5 pounds or less for heating. The domestic hot water will be heated from either the 5-pound or the 30-pound line as most convenient. Exhaust steam from engines or pumps may be available and for economic reasons will be used.

The system of heating the building will usually be either by hot water, low-pressure steam, one- or two-pipe with gravity return *direct* to the boilers (termed a "closed system"), or low-pressure steam with gravity return pumps which in turn deliver the Fig. 4. Boiler Room Plan for Large Hospital

water back into the boilers. In place of pumps the condensation may in the smaller buildings be returned by boiler return traps direct to the boilers, while in hospitals of considerable size a vacuum return system will probably prove the best from an economical and operating point of view.

Hot water heating of small and medium-sized hospitals is seldom employed. Where installed, it will usually be a "forced" hot water system. The so-called "closed" system of low-pressure steam heating will probably not be installed in other than the very smallest cottage hospital. The types of heating, variously known as "vapor" or "modulation" systems, where properly installed, give generally satisfactory service. If ample fall to the boiler room for the condensation is possible and if the runs of piping are not too long, there will be no necessity of installing a vacuum pump, as what is termed a "condensation pump" will serve quite as well.

Architects and contractors alike should have it fully impressed upon them that the successful operation of any vapor, modulation or vacuum heating system, depends wholly upon the uniformity of the pressure of the steam supply to the radiators. With properly sized pipe connections and radiators fitted with fractional valves that may be partly closed at will, room temperatures may be very accurately controlled. This depends upon just two things,sensitiveness of the damper regulator or pressurereducing valve and the occasional adjustment of the radiator supply valves. Quite recently a system of high (and variable) vacuum heating has been made available to the designer, whereby room temperatures may be quite accurately maintained to meet variations in outside temperatures. This is accomplished by varying the vacuum carried on the return lines and the pressure in the supply lines. Properly installed and competently operated, this system should effect marked savings in fuel, and secure a high degree of temperature control. In the very lowpressure heating installations it is well to carry 10 to 15 pounds pressure on the boilers all the time and through a proper valve reduce the pressure for heat-



932

Fig. 5. Plan of a Central Refrigerating Plant

ing to a few ounces. Thus a wide variation in boiler pressure due to intermittent firing will not affect the heating pressure upon which successful temperature control depends.

A vacuum system of heating will probably be considered in larger installations, where condensation must be lifted from lower levels, or where extra long lines of return piping must be drained back to the boilers. The accuracy of temperature control of the radiators depends upon a uniform and unvarying steam pressure.

High-pressure steam, varying from 30 pounds in the kitchen to 80 pounds in the laundry, is needed in all but the smallest hospitals. In the laundry this pressure is required during the daytime only, and it is quite the custom to carry but from 50 to 60 pounds pressure on the boilers at other times for the sterilizers. Steam and return piping connections are made to the laundry, kitchen and sterilizers of sizes to meet the needs of the equipment furnished. It is a trade custom that the heating contractor shall furnish and install all the traps, valves, etc., needed to connect the laundry and kitchen equipment. The sterilizers and distilled water equipment, however, should be supplied by their makers with all the traps, valves and immediate piping, all nickel plated and brought to a convenient point for connections by the steam heating contractor.

The boiler room, in the small hospital, will probably be located in the basement. For obvious reasons this room should be built as nearly fireproof as it is possible to build it. If located in the hospital it should be as convenient to the service entrance to the building as possible. It should also have an entrance from outside the building, and all entrances should have self-closing firedoors. The boiler room in any case would be better housed in a separate building, and in the larger hospitals this becomes more important. By placing the boiler, refrigerating and laundry plants in a separate building, the fire risk is reduced, and the dirt and attendant noise greatly lessened,-and these are important considerations. If possible, the coal storage space should be placed outside the building or boiler house and be of such design that coal trucks may drive over it and discharge the coal therein with little or no handling. Quiet about a hospital is indispensable, and patients should not be disturbed oftener than necessary. Fig. 3 is a plan of a small boiler installation suitable for the smaller hospital of 50 or fewer beds. Fig. 4 is a suitable plan for hospitals of from 50 to 100 beds.

The low-pressure cast iron heating boilers or steel boilers suitable for high or low pressure, together with the boiler piping, hot water tank, heaters, and pumps, should be installed in the simplest manner to accomplish the desired results. In the small hospital it is good judgment, on the score of economy and convenience of operation, to incur extra expense (if necessary) to secure simplicity in installation, keeping in mind the probable lack of skill of the attendants the hospital is likely to employ, and the multiplicity of duties that fall to the lot of the engineer.

Steel boilers will usually be brick-set, and it is poor economy to permit use of an indifferent quality of brickwork for the small first cost savings that may be effected. Poor settings mean leakage of cold air into the combustion space, a lowering of the temperature of the gases, low boiler efficiency, and waste of fuel. Coal, oil or possibly natural or artificial gas may be the proper fuel to burn, depending upon the cost of each in the particular locality. Gas and oil fuels cause less dirt about the building; fires may be started more quickly, and there are lower standby losses than when burning solid fuels. Where soft coal is burned, a larger combustion space in the boilers is required, which means greater height in the boiler room due to setting the boilers higher. Horizontal return tubular boilers should be set with the distance from grates or stoker to shell of about 3 feet, 6 inches in the 48-inch and 54-inch sizes, increasing 4 inches for each increase of 6 inches in boiler diameter. Fig. 1 is a good illustration of a low-pressure cast iron boiler installation burning oil fuel. Fig. 2 shows a unit soft coal pulverizer and feeder for the larger installations. Such an installation is suitable only for a hospital with a detached boiler house. Scales for weighing coal should be provided, and many patterns are obtainable.

An incinerator will probably be built in the boiler room except in the smaller hospitals. These are usually brick-set and fired with coal, gas or oil, although there is usually enough combustible refuse available to burn the garbage. In the smaller hospitals the refuse is either burned in small gas- or coal-fired incinerators, locally placed, or is taken in suitable containers and burned under the boilers. In such plants the kitchen wastes are collected daily and carted away to be disposed of.

Refrigeration

Refrigeration in hospitals is fully as essential as heating, and in all but the very smallest hospitals it will be obtained by artificial means. Natural ice may be used in the very small hospitals in country districts, where a good quality of ice is abundant,

December, 1928

but even in such locations, artificial ice is coming more and more to be used. Refrigeration is of course needed for the preservation of food stuffs at temperatures of from 32 to 36° for meats, fish, etc., and of from 34 to 38° for dairy products and vegetables. Fruits are best kept at a slightly higher temperature, or at about 40°. These temperatures apply to commodities for current use. Where they are to be stored over long periods, slightly lower temperatures would be required.

Where garbage is kept temporarily awaiting removal by teams, the temporary storage room should be refrigerated to about 32°. Refrigeration is also extensively employed in the laboratories where sharp freezing for microscopic work, at from 5 to 10°, is required; also in hardening ice cream at from zero to 5° after its manufacture; in the cooling of water for drinking purposes at from 40 to 45°, and for maintaining a temperature of 64 or 65° in the developing and fixing solutions in dark rooms where X-ray negatives are developed. The mortuary cabinets require refrigeration to about 32°. Air conditioning also requires the extensive use of refrigeration for operating rooms and premature wards of children's hospitals, but the details of their installation are too extensive to be described in a short paper. Ice is used in hospitals principally in making ice packs. For this purpose it is usually crushed in the ice-making room and kept in compartments of the diet kitchen refrigerators on the several floors, or in special storage containers in the nurses' work rooms.

Artificial refrigeration is produced in one of two ways; (a) by a centrally-located machine employing either ammonia or carbon dioxide as the refrigerant in connection with a brine cooling tank located in close proximity to the machine room, and a system of pumps and piping for distributing the brine to the refrigerators; or (b) my means of small self-contained automatic units. These machines are relatively small in refrigerating capacity, and usually employ as a refrigerant ethyl chloride, methyl chloride, sulphur dioxide, or other refrigerants. They are usually suitable for small refrigerators only, but where two or three small diet kitchen boxes come over one another on several floors, one machine may be installed to advantage for their operation. These machines may be successfully employed in making ice cream and for ice cream serving (not hardening) boxes and for cooling drinking water where a central refrigerating plant is not to be installed. They undoubtedly fill a very decided need in the small institution and in detached locations not easily accessible for brine circulation. Carbon dioxide machines are coming more and more to be used in hospitals, especially if the machine is to be located in the hospital proper, or in a place where escaping ammonia fumes would prove dangerous. If the refrigerating plant can be placed separate with free access to out of doors, the ammonia type machine is entirely satisfactory. In the south, unless conCHESSE VEELTABLIS HILLK DUITERHEEG FRUITS FRUITS VECTABLIS FRUITS VECTABLIS VECTABLIS STORAGE VECTABLIS VECTABLIS VECTABLIS VECTABLIS VECTABLIS

Fig. 6. Built-in Storage Refrigerator plant

densing water of below 85° temperature is available, carbon dioxide machines cannot be successfully employed. Automatic temperature control is highly essential in all refrigerating plants, more especially for laboratory service. Fig. 5 is a plan of a central refrigerating machine room, with brine tank. This design will be suitable generally for refrigerating plants of from 5 to 20 tons capacity.

Refrigerators for hospital use are of either the portable or the built-in types or a combination of both. The small hospital will probably install portable boxes only, and these may be had in a variety of sizes to meet the demand for storage of food stuffs sufficient for one or two days' use. The "built-in" refrigerator with full-sized doors may be of any required size. In the larger institutions there may be several such boxes opening onto an insulated corridor or vestibule. The vestibule is not refrigerated, but the temperature remains sufficiently low to prevent raising the temperature of the boxes when the doors opening onto the vestibule are opened. The vestibule is also frequently supplied with sink and cutting table and used for meat cutting. Such refrigerators are mainly used for storage and frequently have a capacity for a week's supply.

The main vegetable storage room is usually located in the basement. In the smaller hospitals such rooms are not as a rule supplied with refrigeration. In the larger hospitals, however, such rooms are usually kept at below 60°. Service boxes, usually of the portable type, are installed in the main and diet kitchens, the pantry, bakery, dairy and the laboratories. Frequently, however, the storage refrigerators, if located conveniently to the main kitchen, may be divided in such a way as to povide one or more "reach-in" compartments accessible from the outside. Where this is done, a day's supply of food is usually placed on the shelves of these compartments from inside of the main boxes. This arrangement obviates the installation of a number of portable service boxes, and it also obviates carrying food from the storage refrigerators to separately located service boxes through a hot kitchen.

The walls of refrigerators are insulated according to the service required. The built-in boxes usually have floors 6 inches thick of natural cork laid in hot

pitch on a concrete floor or base. The walls and ceilings are usually 4 inches thick, but in some locations or where temperatures below 25° are to be maintained, they may be 6 inches thick. Fig. 6 is a plan of a built-in storage refrigerator large enough for a 200-bed hospital. Note the two-door (upper and lower) service boxes for dairy products, cheese, fruits, meats, etc., and the ice-cooled fish chest. This refrigerator was built in the main kitchen of a prominent eastern hospital of 300-bed size.

Portable refrigerators are insulated with natural cork or equivalent insulating material, waterproof sheathing paper, and wood or metal. The thickness of the insulation should be at least 2 inches in the smallest boxes and 3 or 4 inches in the larger sizes. The inside lining may be tile, white glass, baked enameled iron, one-piece porcelain or monel metal. The outside surfaces may be wood or baked enameled iron with refrigerator type doors and heavy bronze hardware. Refrigerator shelving may be made of galvanized steel sheets, heavy galvanized wire netting, monel metal, or glass. Fish chests use crushed ice in which the fish are packed. The box and cover linings are usually of galvanized steel or monel metal.

The cooling of refrigerators for hospital use is often done by the circulation of calcium chloride brine from the refrigerated brine tank located near the compressor through steel pipes to the various locations. A direct expansion system is not suitable for hospital use. The brine is circulated by means of pumps, and the pipe circuits are continuous from the brine tank to the refrigerators and back again to the tank. The brine circulation pipes should be cork insulated, of "brine thickness" or heavier if the pipes pass through especially hot rooms or have to carry brine at unusually low temperatures. The cooling pipes within the refrigerators are called "bunker coils." These may be supported from the ceiling if the height is at least 10 feet, 6 inches; otherwise from the side walls. The overhead arrangement is considered the best, as it does not take up desirable space for shelving and food storage along the walls. In either case, pans must be placed under the coils to catch the water while the coils are being defrosted. These pans have to be drained to the general drain from the refrigerator. Portable boxes should always be set on a concrete or tile base about 3 inches above the finished floor, with a sanitary cove. The required amount of ice for the hospital will be made in the brine tank near the compressor. Ice cans are made in sizes to hold from 25 up to 300

pounds. The 50-pound size is convenient for hospitals. Near where the ice is made, a motor-driven crusher should be installed, and ice in that form stored nearby; from there it is carried to the work rooms.

Fire Prevention

Prevention of fire in hospitals is essentially a matter of building design, construction and equipment. The maximum degree of safety is attained by the use of fire-resisting materials and the installation of an automatic sprinkler system. Actual data show that a hospital burns every day somewhere in the United States : that three institutions or asylums for the unfortunate are burned or badly damaged by fire every week. In addition to complete destruction, out of every 16 institutions in the country, one suffers a serious fire every year, and there are upward of 10,000 such institutions in the country, making from 600 to 700 hospitals that suffer in some measure from fire each year. Aside from monetary losses running into the millions, consider if one will, the sick, feeble and helpless patients, and give careful consideration to the type of building construction and equipment for which the architect assumes a considerable measure of responsibility. Statutes and building laws establish building requirements in many cases, especially in the larger communities, but nevertheless the same care should be exercised even wherever greater freedom of design is permitted. Thoughtful hospital authorities will reject wood construction in other than one-story buildings. In multistoried buildings fireproof construction becomes an absolute necessity. Boiler rooms should be isolated by fire walls, ceilings and doors from other parts of the building, and similar construction should extend to rooms in which chemicals, paints, oils, and X-ray films are to be stored. Such rooms should be amply ventilated and shut off from other rooms by fire doors.

The automatic sprinkler is probably the best safety device for putting out fires, and its use is constantly urged by fire authorities. It is also required by statute in many cities. Standpipes and fire hose are of questionable value in some cases, inasmuch as the heavy equipment cannot be readily handled by nurses. Fire extinguishers placed at stragetic points are valuable in putting out fires before they attain dangerous proportions, and to hold fires in check until the arrival of the regular fire-fighting force. If for any reason second class construction be employed, then a sprinkler system assumes greater importance in affording adequate protection from fire. BY

CLIFFORD M. SWAN

ESPITE all that has been said and written concerning the subject of hospital quieting during the past few years, there still seems to be a large lack of appreciation of the importance of this subject. This may be due in part to the reluctance or inability of trustees and building committees to increase expense, but since the most elementary and inexpensive precautions are so often overlooked, it would appear that the explanation is to be sought elsewhere. Certainly, if doctors and superintendents insist on having anything they consider vital to a hospital's needs, they are likely to get it; since the element of sound prevention is so frequently neglected, it seems probable that the hospital staff becomes so accustomed to its surroundings as not to realize and stress the problem. To the average layman, however, even when strong and healthy, the sounds, sights and odors of a hospital are disquieting if not actually terrifying. How much more is this the case when he is a patient,-weak, sick and worried! If a doctor would appreciate only a small fraction of the suffering caused to a fevered or apprehensive mind by the sounds which carry through a hospital, he would be very prompt in demanding action to eliminate the noise problem. What is more essential to recovery of health than relaxation of nerves and repose of mind? Quiet surroundings and freedom from irritating or exciting noises are of primary importance. To produce such conditions should be a matter of prime consideration for all hospital architects, consultants and superintendents.

Disturbing sounds originate in a number of sources. They may come from outside the building, as from passing street traffic, factory whistles or shouts of children. Again, and with more annoyance, they may come from within, as in the rattle of dishes, banging of doors, groans of patients, cries of infants, or conversation in corridors. To be sure, quiet zones are established in many cities in streets surrounding hospitals, but such regulations are largely ineffective, and noises may and do come also from areas beyond the zones. Sometimes the hospital is not careful about traffic within its own grounds. A friend once told the writer of lying awake night after night in a hospital listening to automobiles and ambulances driving up to the door several stories below his window, imagining in his fever-stricken brain that they were carrying away the bodies of patients who had died during the day! Did that aid in his recovery? Even today that man has an abiding horror of hospitals.

As far as possible, the hospital should be designed and administered so as to keep seriously ill persons at the greatest distance from external sounds. Equally important is it to keep the windows closed, using double panes of quarter-inch plate glass if necessary, and supplying fresh air by forced ventilation. Sounds generated within the building should be less difficult to control, provided the wish to do so exists. It is, of course, axiomatic that all preventable noises should be eliminated at their sources. There must necessarily remain, however, a large and varied assortment, of sounds which are inherent in the operation of such an institution. These must be prevented from reaching the patients.

There are four factors to be considered in such a process, and they should be studied carefully while the building is still in the design stages, and adequate provision for them should be made in the specifications. These four items are: prevention of magnification due to the reverberation in the room where the sound is produced; the stopping of transmission of such sound through the floors, walls and structural fabric of the building; elimination of its travel through open corridors; and, finally, the counteracting of its possible amplification by the reverberation in those rooms or wards which it ultimately reaches. The second of these is a problem in wave conduction and transmission through the materials in the structure of the building. The other three come under cases of sound reflection, and consequently must be studied with relation to the materials and finish of exposed surfaces which the sound strikes.

Let us first consider the transmitted sound. This may be carried along structural members such as columns and girders, or along conduits, steam, water and soil pipes, or through ventilating ducts; or it may pass upward or downward through ceilings or floors, or laterally through wall partitions. If the source is the hum of a motor or fan, the pounding of a pump or compressor, the click of circuit-breakers of elevators, or similar noises, the first thing is to insulate these machines as fully as possible from the supporting structure. This is usually accomplished by bolting the machine to a heavy concrete bed set on an isolating layer of cork sheets. There are also patented systems which have been used with good effect. The insulation of these foundations is of the utmost importance. Perhaps there is nothing so annoying in the small hours of the morning, when all else is still, as to hear the distant monotonous and relentless throb of a pump or similar machine.

The next step is to prevent the sound waves, traveling through the air and impinging on the walls, floor or ceiling, from transmitting their energy through these surfaces or along pipes which may pass through the rooms. This means the construction of soundproof floors and walls, which may be done more or less successfully by various meth-




Sound Absorbing Ceiling Quiets the Corridor

ods, too complicated to describe here. It is well to seek expert advice with relation to the best method to meet local conditions. Pipes should be insulated by wrapping them in soundproof covering wherever there is danger of communication through them. A great deal of sound will pass through a narrow opening, so it is essential that cracks around doors shall be sealed by rabbeted and felted jambs or by weather strips. Doors should be flush and solid, and be kept closed.

Having taken every precaution to prevent the conduction and transmission of sound through the structural elements of the building, the next thing is to take care of reflected sound. In any enclosed space bounded by hard reflecting surfaces, such as concrete, hard plaster, terrazzo, glazed tile and the like, a sound once created will be reflected back and forth several hundred times before its energy is so far absorbed as to make it inaudible. This process takes an appreciable interval of time. If other sounds are generated during that time, they add their energy to the first and to one another, producing an accumulation of energy which causes an increase in the loudness of the sound. Not only this, but if any of this sound penetrates into another room which is itself reverberant, the process is there repeated. This means that the reverberation must be diminished not only in rooms where noise originates, but also in all other rooms where quiet is desired, even if no noise is produced directly in them. Furthermore, the same process of reflecting causes sound to travel readily along corridors and through elevator and dumbwaiter shafts to all parts of the building. Such channels of communication act much like large speaking tubes.

The remedy in all of these cases is to be found in the reduction of the reflecting power of a portion of the surfaces, except perhaps in shafts, where it is better to prevent the egress of sound by means of soundproof doors. Whatever is used to absorb the sound, and thus reduce the amount of reflection, it must be applied as a surface layer exposed to the sound waves, and must be of sufficient thickness to be effective. Such materials run from one half inch to one inch or even more in thickness. Furthermore, the treatment must look well, and it must have a sufficiently high reflection for light so that undue wattage need not be expended in illuminating the room. Some materials have a natural finish which answers the purpose; others require a covering or coating. If this is necessary, even if only a coat of paint is used, there is danger of lessening the efficiency, as the sound waves may not easily penetrate the covering.

All of the surfaces in a reverberant room or corridor do not require absorptive treatment. The noisy condition can be reduced to a practical degree of comfort usually by a marked reduction in the reflection from the ceiling alone, sometimes accompanied, in extreme cases, by a partial treatment of the upper walls. On walls and furred ceilings the absorbing layer should be applied over a brown coat of plaster to insure a level surface. This also will prevent air suction through the treatment and lessen the rapidity of soiling. On ceilings which are not furred, the plaster may be placed directly against the concrete slab between beams. There are many materials on the market which have a high degree of absorption for sound, and which are practical as an interior finish. They vary considerably in efficiency, however, as well as in appearance, sanitary quality and economy of maintenance, so that some are not suitable for hospital use. They fall into three general groups,-fiber boards, felts, and masonry materials such as tile and plaster. In every case the absorption is due to a maze of small intercommunicating pores, nearly uniform in size, permeating the whole structure of the material. If these pores become sealed at the surface, the absorption is very much diminished, especially for sound waves of high pitch, which are present in large number in the voice as well as in most sharp noises. It is essential, therefore, for effective use, that the sound shall have free and unimpeded access to the voids in the material. Here is a difficulty. If the surface must present open pores, it will of necessity collect dirt and germs. How serious the bacterial problem may be is a moot question; it is certain, however, that accumulation of dirt is a real problem, affecting both appearance and light reflection. A material should therefore be selected which can be readily cleaned or redecorated without loss of absorbing power. At the present time, there is no material which ideally meets these conditions, although some are much better than others. Among the fiber boards we find such substances as flax, sugar cane, or mineral-coated excelsior, compressed into rigid sheets or tile, and sometimes perforated to increase the absorption. They usually cannot be washed; cleaning or redecoration must take the



Sound Absorbing Materials Make Kitchens Less Noisy

form of spraying or stippling with a thin paint, except in the case of the perforated material, which may be painted as desired. Felts are made of jute, wool, cattle hair, goats' hair, wood fiber, etc. They were the first materials in the development of the art to be used for the purpose of sound absorption and acoustical correction. They are usually covered by some fabric in order to present an acceptable appearance. If this membrane is unbroken and painted, the pores of the felt are sealed, with the result already described. This limits the desirability of the material as a quieting medium to some extent. If holes are punched in the membrane of sufficient size and number to restore the absorption, the problem of redecoration again becomes difficult, the maintenance cost comparatively high, and the holes give the surface a rather restless appearance. The cleaning problem is much simplified, both for fiber boards and felts, if they are covered with a thin perforated metal sheet. This can be easily painted without refilling the holes, and can be washed or scrubbed without difficulty; but the appearance of the dotted surface is a consideration, as with the perforated cloth.

Tiles and plasters are structural, permanent and fireproof, and give a normal appearance to the surface treated. Their absorption is not quite as great as that of some of the other substances mentioned, but they can be applied over large areas and thus give equal results. The plasters are comparatively low in cost and can be stippled or sprayed with thin. paint when soiled. Acoustic tiles, although higher in initial cost, are inexpensive to maintain, can

readily be scrubbed with soap and water, and do not need painting. In reaching a decision as to which of all these treatments should be used in any particular case, consideration should be given to the percentage of sound absorption, especially over the upper half of the scale of pitch, to the appearance and light-reflecting qualities, to the possibility of maintaining these, and to the combined cost of such upkeep plus the original cost of installation. Floors should also be given some attention. Marble, concrete or terrazzo simply add to the extent of reverberant surfaces. Linoleum, cork or rubber tile, or composition floorings of similar resilient type, are much more conducive to quiet.

Practically every department in a hospital requires some absorptive treatment. Noises are generated in offices, diet and other kitchens, dishwashing rooms, serving pantries, nurseries, labor and delivery rooms and elsewhere,—noises which should be muffled at the outset by one of the treatments described.

Use of the precautions and corrective measures thus briefly outlined will require some little time and thought in the planning of a new hospital and the letting of contracts, but the labor thus expended will be well worth the trouble in the results which can be attained. If hospital authorities can but realize what a saving in time, health and nervous energy, as well as in actual discomfort and suffering, a little preliminary attention to such details will bring about, our hospitals will not be the maddening sound boxes which many patients think them, and will become more effective places of healing.

LAUNDRY EQUIPMENT FOR HOSPITALS

BY RALPH M. HUESTON

SUPERINTENDENT, SILVER CROSS HOSPITAL, JOLIET, ILL.

A LAUNDRY as part of a hospital of 50 beds or more is essential for three major reasons. First, the hospital can usually do its laundry more economically than a commercial laundry can afford to do it. Second, there is a material saving of linen in the personal supervision of the way in which the linens are laundered. Third, promptness of service makes it unnecessary to maintain a large reserve supply of linen.

There are two principal considerations of equal importance with reference to the location of the laundry. One is accessibility to prompt hospital service for delivery of soiled linens to the department and the return of clean linens. Chutes of the type that can be cleaned properly are recommended for the soiled linens. In hospitals where one chute cannot service the entire hospital, more may be provided or else auxiliary service in special soiled linen trucks should be maintained. The same trucks should never be used for both soiled linens and clean linens. The second consideration has to do with the supervision of the mechanical equipment by the chief engineer. The laundryman has all he can do to operate the equipment, and it should not be up to him to do the necessary repair work. The latter should be part of the duty of the engineer. Unless the equipment receives constant mechanical supervision and inspection by the chief engineer or his assistant, the equipment may not give the service the hospital's needs demand. Such things as oiling and greasing can be done by the laundryman, but they should be checked by the engineer.

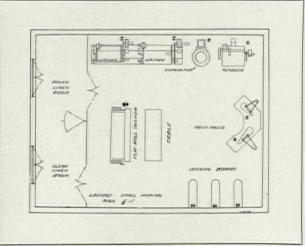
A well planned hospital laundry department should have a minimum of four rooms,—one soiled linen room, one wash room, one clean linen room, and one supply store room. In a hospital that has a

school of nursing, it is most desirable, even in one of the smaller hospitals, to have a special clean linen room for personal linens. Care should be given in arranging the units of the department so as to avoid as much cross traffic as possible. Thought should be given to planning so that the operating costs can be kept to the minimum. Many features of economy can be included. In the average small or medium-sized hospital it is possible to utilize each employe's services for more than one particular work. The washman need spend only his mornings in the laundry, while in the afternoon his time can be spent working in some other department. We know that it usually takes four girls to operate the mangle. When the mangle is not running, a sufficient number of hand ironing boards and prim presses should be available to keep these girls busy. At least one third of the shelf space in the clean linen room should be of the locker type so that a reasonable supply of clean reserve linen could be kept ready for an emergency. Attention should be given the size of the supply store room so as to permit the management to take advantage of quantity prices. However, linens in storage should not be kept in the laundry supply store room.

The equipment needed in the laundry is determined by the demands of the hospital. The minimum equipment for first class work,—two washers, one extractor, one mangle, one prim press, three hand ironing boards and one tumbler,—can be made to give efficient service, using the different sizes available, in a small hospital of 50 beds or even in a medium-sized hospital of from 150 to 200 beds. This amount of equipment can be relied upon to turn out from one thousand to four thousand pieces of hospital linens in an average eight-hour day.



A Well Equipped Hospital Laundry



Plan for Laundry of Small Hospital

MODERN HOSPITAL SANITARY INSTALLATIONS

BY

A. R. McGONEGAL MEMBER AMERICAN SOCIETY OF SANITARY ENGINEERING

TIME was when a hospital was simply a room or rooms or even a whole building for the gathering of the sick or injured so that continuous care in nursing, and proper diet, dressings and medicines could be regularly administered, but without plumbing equipment other than toilet facilities and a few sinks for a supply of water to be boiled for sterilization.

Hospital operation requires comparatively large quantities of water, for cleanliness is the basis of efficient service, and in order to economize the labor of nursing and housekeeping staffs and save precious time of the medical and surgical personnel, it is very necessary that fixtures to supply water and to remove waste must be well distributed and that the fixtures themselves be adapted to the service, so as to be as far as possible self-cleansing.

Necessity and Danger. Plumbing has advanced till it may be said that the modern hospital is built around its plumbing. After it is once installed, less attention is paid to the plumbing than to any other part of the plant or structure. The hospital authorities, usually physicians, generally know little of the practical end of sanitation in plumbing, and are likely to explain unexpected relapses and cases of infection as due to any source other than to thoughtless tinkering with the plumbing system. Scores of such cases, previously unexplained, have been definitely traced to defective plumbing,-usually carelessly or ignorantly mutilated plumbing. It can be seen that the hospital's greatest asset,-a comprehensive plumbing system,-can also be its undoing. Post-operative infection is probably in nine cases out of ten traceable to washing the wound with infected water supposed to be sterile, or to the use of There is usually no contaminated dressings. thought given to the sterilizer and the possibility of infection from that source, as it is a mechanical appliance and is not supposed to go wrong. It may have been so connected with sewer pipe and water supply that pollution or infection is not only possible but probable each time certain conditions occur co-incidentally, and in the usual plumbing installation such conditions occur with more frequency than one would expect. Check valves and other mechanical appliances in water and waste lines are no bar to the passage of the minute organisms, and that the natural laws of gravity and siphonage are operative in every plumbing system.

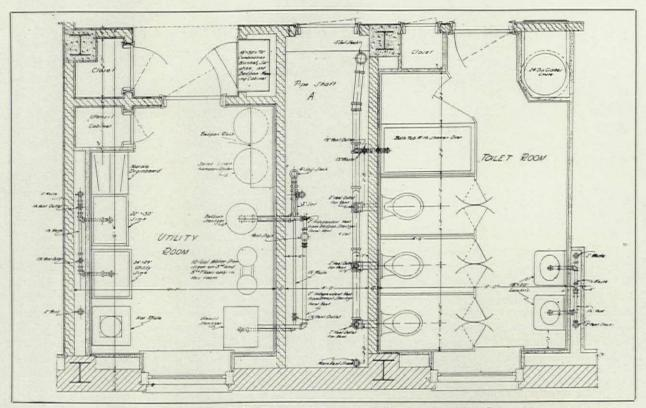
The Source of Trouble. It is customary to provide water supply pipe sizes only sufficiently ample to care for a part of the fixtures drawing at one time; therefore, with a large number of connections on a single riser of many stories, the opening of several faucets on the lower floors creates a pressure reduction above, even extending to a point of pressure (or lack of it) where gravity from the higher levels will overcome it and cause siphonage of the contents of the attached fixtures or appliances if the supply valves be intentionally opened or if the valves are in a leaky condition, or possibly if through carelessness they have not been shut off tightly. This same condition occurs whether the water supply comes from the street pressure or from an overhead tank. If the siphoned fixture happens to be a bed pan sterilizer in a typhoid fever ward, the siphonage of the contents back into the general water supply line of the hospital may occur.

The Remedy. There is no known positive remedy or preventive of this condition except the use of a definite "air break" between the water supply and the fixture served. An air break is the delivery of the water supply freely through the air from an opened valve above the fixture, such as the faucet over a kitchen sink. A direct connected pipe is subject to siphonage whenever it is possible, even under unusual conditions, such as obstruction of the waste, for the water level in the appliance to rise as high as the supply connection. Vacuum valves in the water supply line will provide protection as long as they remain in operative condition, but they may get out of order, someone may place something so as to obstruct them, or other conditions may interfere with their action, and while their use might be considered permissible in apartment houses, hotels and other structures where the risk of infection is not great, they should not be used in hospital work.

At the present time most of the plumbing appliances used in hospital equipment are of the closed pattern, with both water supply and waste to sewer having direct pipe connections, each being closed off with a valve. These valves, water-tight when in proper repair, are never gas-tight except when water is in the fixture, and not fully so then, as the standing water at any temperature under 140° will become contaminated through absorbing sewer air. This is a slow, normal contamination and is distinct from the definite infection just described. It is only in the last two or three years that this condition and the necessity for special sewer and water connection in hospital work have been recognized.

Cross Connections Fatal. One writer claims that nine out of ten present-day hospitals have one or several serious examples of cross connections between water supply and sewage, which directly cause many otherwise unexplainable fatal terminations in medical cases through use of drinking water contaminated in the building and in surgical cases through wound-washing with infected water and dressings. Conservative thought would not

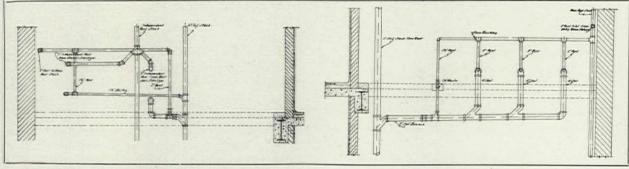
ARCHITECTURAL ENGINEERING AND BUSINESS Part Two



Plan of Utility Room, Toilet Room and Pipe Shaft Showing Plumbing Connections

place the proportion so high, but certain it is that many, many hospitals should have an expert sanitary engineer of unquestioned ability go over their equipment and give it a thorough dye test. While lack of knowledge may in the past have been some excuse for permitting the creation of a condition out of which direct or indirect contamination and infection could arise, there is, in the light of present-day research and information, no excuse for permitting the erection of a new hospital and installing its equipment with sterilizers and other sewer- and water-connected fixtures in such a manner as to make a cross connection even remotely possible. It is reported that one very large hospital project, only recently completed, developed under a dye test eight different types of improper connections with many instances of each, and that the correction of these, before throwing the doors open, cost in the neighborhood of \$60,000. This should have been taken care of in the design.

Importance of Pipe Sizes. Design and sizing of the water supply system are second in importance only to the type and design of the fixtures to be used, and much care should be taken in the layout. The exact sizes can be determined only when the size of the structure and the type of service to be provided for are definitely known, but all supply pipes leading to nursing service rooms, generally known as sink rooms, to all sterilizer rooms and to diet kitchens should be full size to care for all openings operating simultaneously without undue pressure drop. To some this might seem to require absurdly large riser lines, but in hospital design it is better to err on the safety side. In tall buildings it is good practice to make the drop line from the tank somewhat smaller and group larger supplies to each floor or to two floors on a pressure-reducing valve; in fact the use of pressure reductions is to be recommended, as it is volume that is desirable and not pressure. Low pressure and large pipes make for



Section Through Pipe Shaft Showing Utility Room Connections

Section Through Pipe Shaft Showing Toilet Connections

reduction in velocity with consequent elimination of noise from the system, and if the velocity can be kept below 9 or 10 feet per second and if all ends of long runs are protected by elastic disc shock absorbers, the water supply system will be effectively silenced and protected against strains.

Proper Pipe Sizes. In sizing supply lines it is customary to assume the discharge area of all compression valves or faucets as 60 per cent of the cross-sectional area of the tailpiece of the couplings, which is usually a 3/8-inch or 1/2-inch iron pipe size. The inside area of pipe is not the same as the area of a circle of the same denomination but differs slightly for mechanical reasons, the effective area of a 3/8-inch pipe being .191 square inch instead of .110, and of a 1/2-inch pipe, .304 square inch instead of .196; the actual diameters being .493 and .622 inch respectively. The reason for assuming 60 per cent of the pipe supply area of a compression valve or faucet is that the disc never lifts more than half the diameter above the seat, and there is a considerable friction component to be added; and it follows then that the effective flow area to be figured for a 3/8-inch compression connection is .12 and .18 for a 1/2-inch. For a gate valve connection full area must be used. Knowing the total number of outlets, it is a simple matter to add them up and to size the pipes accordingly, as on risers and short runs at low velocities the frictional drop can be practically disregarded. One error frequently made in sizing supply pipes is in using the nominal instead of the actual diameters and areas, and another is using the old "rule of thumb" that doubling the diameter increases its capacity four times. Doubling the diameter does increase the area four times, but it only doubles the inside circumference, called the "wetted perimeter," and it is the relation between this and the area which determines much of the frictional resistance to flow. Therefore, instead of pipe capacities being to each other as the squares of their diameters, their relation is as the square root of the fifth power, or instead of 1 to 4, it will be about 1 to 5.7, at least in the sizes of pipes we have to deal with in plumbing a building. Adherence to use of these proportions will give ample flow, without undue drop in pressure, and the pipe sizes generally will be much less than as if full areas are taken.

The main supply pipe from which the various risers are taken, whether run around the building in the basement, or around the top story ceiling, or in the clear space under the roof, should be larger than proportional requirements so that it can act as a drum or header, allowing free pressure distribution in each direction. The tank, pump, or street pressure connection to it, however, can be smaller and of just sufficient size to furnish the required supply at times of peak load. The lateral branch to each riser should grade back to the drum, each branch should be valved and tagged, and it is also good practice to make these branches one size larger

than the riser lines. If supply is from a city main, arrangement should be made for storage of a small supply to tide over possible shut-offs to the neighborhood, or a nearby fire, which might drain the supply by suction. A gate valve and an efficient check valve should be provided on the entering main and three gate valves and a check valve provided on the meter by-pass.

Unless the source of the supply is of unquestioned character, a battery of filters should be installed. The most satisfactory type for hospital use is the gravity sand and quartz filter with a reversible washing arrangement. These filters can be so installed that they can be cut in when needed, and in battery so that any one may be cut out of service for washing or repair without affecting the others.

The hot water supply of a hospital is usually maintained at a higher temperature than for other classes of buildings and as precipitation is more active in such a case, brass pipe will probably be used, preferably U. S. Government Class A pipe with Navy Standard fittings. In high-temperature hot water service there is much strain on joints, owing to extreme expansion and contraction, and ordinary brass fittings are likely to deform and strip threads. Navy Standard fittings are designed to prevent this and have been found entirely satisfactory in high grade work. In passing, it is interesting to know that cast iron is not subject to the same limitations as wrought iron or steel in water supply work, and there are many instances where, to save expense, uncoated cast iron fittings have been used with brass pipe and are apparently satisfactory.

Cold Water Supply. Need for the best non-corrosive pipe for cold water supply is not generally so pronounced, although deemed necessary in certain sections; but it is well to consider the desirability of its use for all riser lines and concealed piping, at least. Genuine galvanized wrought iron pipe may well be used for exposed main piping and headers, as it can readily he repaired or replaced when the need arises, and in the larger pipes the difference in cost would seem to justify such construction. Any pipe added to the water sterilizer outlet must be glass, glass lined, or block tin.

Soil and Waste. Too much care cannot be given to the soil, waste and sewer installation. Every fixture trap should be self-cleansing, all changes in direction should be made with what are termed "long-turn fittings," and the sizes should be as small as possible consistent with fixture waste requirements so as to be self-scouring. In the absence of any local plumbing code, the work should be done in accordance with the accepted requirements of the so-called "Hoover Code." A full vented plumbing system is desirable in any building, but in a hospital structure it is a necessity, and even added relief vents may well be used. The sewer and house drain generally will, of course, be of extra heavy cast iron soil pipe with lead calked joints, but there is some leeway in the selection of the kind of pipe for the stacks and branches. The use of standard weight galvanized steel or wrought iron pipe has been quite general, since it possesses advantages of fewer joints, better finish and less space occupied by pipes in walls, chases and bulkheads; but the almost universal use of concrete as a floor slab and skin wall material has brought into question its effective life in the building, due to possible corrosion from contact with that material. Acids are also used in hospital work in the laboratory and to a limited extent in the nursing service rooms and elsewhere, and as steel pipe is very susceptible to injury by certain acids, interior pipe corrosion may ensue. Extra heavy cast iron soil pipe is also subject to corrosion, but in a more limited way owing to its granular structure. In some cities it is a requirement that all sewage from a hospital unit or group must pass through a disinfecting chamber, and it is a question as to whether it should not be done whether required or not. Such a chamber can be easily provided in the shape of a concrete flush tank of suitable capacity, arranged to receive and retain the sewage the while an automatic feeder applies the proper solution at intervals, and then periodically flushing it out into the sewers by means of an automatic sewage siphon.

Fixtures. In addition to the usual toilet and bath fixtures of a hospital, which are usually of the standard types used elsewhere, there are many special fixtures for the surgeons' or nurses' special requirements and several used in special treatments. Equipment for both main and diet kitchens, and laundry equipment too, are what might be specified in hotel work, except that the laundry will be equipped with disinfector, and there should be additional and positive dish sterilizers in the kitchen and pantry instead of relying on the hot water in a mechanical dish washer. The usual laundry sterilizer equipment is of the rectangular type.

Sterilizers. Not only are steam pressure sterilizers used for dressings, but additional "autoclaves," as they are called, are used for utensils and instruments. They may be operated by gas or electricity, but steam is preferable in all cases where a highpressure boiler system is in service in the building at all hours of the day and night. If this dependable supply of pressure steam from the boiler is not available, the use of electricity is usual. Autoclaves for dressings are either part of the main battery in the sterilizing room between the operating rooms, or, in larger hospitals, in the nurses' work rooms. Instrument and utensil sterilizers may be of either the open boiling type or of the pressure type. The most advanced pressure steam sterilizers are of the concealed wall type. The number, size, type and location of sterilizers are important to the architect in planning for their connections.

Water sterilizers in the sterilizing room will vary in size according to the demands and size of the hospital. A pair of 15-gallon water sterilizers with a 1-gallon still is satisfactory for hospitals of up to 15 or 20 beds. Thirty-five or 50-gallon sterilizers with a 4-quart still are suitable for hospitals of from 50 to 100 beds. Utility rooms should have a small portable electric instrument sterilizer for treatment work. They should also be provided with apparatus for emptying and cleansing bed pans. The open hopper sink for bed pans is being discarded in favor of the bed pan washer and sterilizer. With all sterilizing apparatus great care must be taken to avoid cross connections which may cause polution of the water supply or contamination that will cause postoperative infections. Water supply lines must be so arranged that water from them cannot siphon back into the water supply in case the pressure is taken off while the supply valve is open or leaky. The water supply to sterilizers should be by gravity from a special tank with an elevated ball cock arranged to have the supply to it discharge above the water line so that siphonage is impossible.

Sinks and Lavatories. In addition to sterilizing apparatus, each nursing service room should be provided with a slop sink with full 3-inch trap way, a service sink, and a pack sink. The service sink is for handling icebags, hot water bags, utensils and similar work, and the pack sink is for preparation of hot and cold wet packs for patients. A 22-inch x 36-inch sink 10 or 12 inches deep will answer for either of them, and quite frequently a double fixture is used. It is also wise to provide a special nurses' wash-up lavatory with the water supply control through a mixing box operated by elbows, knees or by foot pedals. Such a fixture enables the nurse to thoroughly cleanse and sterilize her hands without soiling them again by touching the faucets to shut the water off, and in making ready to handle and dress open wounds even the remote possibility of infection from the valve handles must be avoided.

Other special fixtures are the babies' bath in the nursery service room, a plaster sink with a special plaster-intercepting trap in the cast room, and 'straddle stands" in venereal treatment rooms. The water supply to these latter fixtures must always be taken from a special gravity tank for obvious reasons, and surgeons' wash-up lavatories should also be provided in the rooms. Post-mortem and morgue tables are sometimes provided with a sewer connection, but it is considered better practice to discharge them over a trapped and vented floor drain. Floor drains may also be installed in nursing service rooms and where floors are expected to be washed down with a hose, and all floor drains should be of the flushing-rim, flush-valve-operated type. A sewerconnected floor drain or other sewer-connected fixture should never be put in an operating room on account of the possibility, however remote, of back pressure's blowing the seal during an operation.

Some hospitals maintain hydrotherapeutic sections for the giving of percussion treatments, Scotch douches, and kidney and liver spray baths. Such equipment, consisting of control table, shower, needle and sitz baths, and the continuous-flow baths so much used in mental cases, may be had in many forms.

BUSINESS RELATIONS WITH HOSPITAL BUILDING COMMITTEES

BY C. STANLEY TAYLOR

HE development of a hospital project brings the architect into contact with a hydra-headed client,-many heads, each thinking independently and each demanding consideration of its own problems on the part of the architect. There is no single responsible client in institutional building problems, and the architect who engages in this form of work soon finds that he must develop in his dealings with this composite type of client a technique somewhat different from what he customarily employs in ordinary domestic work or in the development of an investment or business structure which is dominated by a single individual whose authority is complete. This body with many heads must not be confused with the hydra-headed monster of mythology, for it is composed of a group of very normal human beings. The complexity of the architect's business relations may be somewhat increased, and he may find it more difficult to establish a division of responsibility.

We cannot speak of a typical hospital building committee with any more precision than we can speak of a typical man, but nevertheless, it is possible to broadly define the composition of the usual or normal hospital building committee. Its membership varies in size from three to five hand-picked members (the ideal committee) to a conglomerate body of from 50 to 100 individuals who have been organized rather heedlessly under the misconception that the greater the number the more funds for the project and the more ideas from which to derive a perfect hospital structure. Usually the membership includes one or more laymen selected for their business acumen and knowledge of finance; a small group of public spirited citizens, who are included because of their willingness to devote time to any public welfare enterprise, or who may be important for local social or political reasons; one or more members of the medical staff; and usually the hospital superintendent or some representative from the executive staff. In addition, the hospital committee may have a hospital consultant as its technical adviser. Out of this group there usually evolves a small active sub-committee that does most of the work, and this sub-committee almost inevitably will include a member of the medical staff, a member of the executive staff, and a business representative of the board of governors or directors. This latter individual may be put on the active committee to control finances,-which is highly desirable.

Unless a hospital project has its genesis in an unexpected endowment, the first problem of the building committee is to establish a budget covering the necessary construction and development expenses. The budget must be predicated on a knowledge of what the hospital requirements of the community may be, and this involves a determination of the type of hospital building, its size, layout, and the nature

of its accommodations and equipment. Frequently the architect is not engaged in time to render much needed advice during this preliminary stage, with the result that an inadequate budget is often established, or else the committee ultimately raises funds for a building which is not well adapted to the actual re-This situation usually necessitates requirements. planning and re-budgeting the project in a manner which may be quite contrary to the contributors' expectations. The next step involves raising funds for the hospital, and this is of utmost importance to the architect, since once the funds are raised it is exceedingly difficult to get additional money to meet unexpected contingencies or an over-run on building costs. Secondly, if the financial campaign is unsuccessful, the entire budget and the preliminary plans must be revamped to accord with the money available.

When financial matters are settled, the building committee turns more definitely to the solution of many technical problems involved in the actual design of the desired structure, and at this stage the services of the architect and the hospital consultant are fully appreciated and are drawn upon heavily. The committee has an important problem within its own body to correlate and adjust the frequently conflicting ideas of its several members,---a problem of no mean importance, in which the experienced architect must display extraordinary tact, a sound knowledge of hospital design and construction, and a measure of firmness which is founded upon confidence in his own competence. Subsequently, out of this mass of problems there emerges a definite building plan and construction program, and the committee faces its final problems of contracting for the work and supervising construction. At this stage the intelligent building committee desires relief from the responsibility of construction supervision, but, unfortunately, the work then being in tangible form. the committee usually undertakes personal supervision to a degree which amounts to actual interference with the architect's proper work.

Upon the architect and his colleague, the hospital consultant, there devolves the critically important problem of correlating the interests of the building committee. By keeping the various points of view constantly in mind and conforming in all of his contacts to the points of view of the individual members with whom he is dealing for the moment, the architect can make substantial progress and avoid the difficulties which usually arise when the professional adviser "takes sides" with one or another element in a composite body of this sort. This thought applies to the procurement of architectural commissions during contacts or solicitations with the various members of the newly formed building committee, as well as to dealings after the commission has been secured.

Before important decisions are reached, it is essential that the building committee function as a unit and become a homogeneous body working harmoniously toward a definite objective. No contracts can be signed and no permanent decisions reached if five or six minds are working in as many different direc-Theoretically, perhaps, the architect is not tions. the chairman of the building committee and, therefore, does not necessarily face the problem of welding the committee into a smoothly working unit, but his technical training and his knowledge of the problem to be encountered logically equip him to assist in this work. One effective method of accomplishing this result is to frankly make the building committee itself appreciate its normal divisions of interest and to openly deal with certain members on costs; with other members on plan and equipment from the medical point of view; and with the rest of the committee on the practical problems which relate to operation and maintenance. The architect, by thus dividing the committee, must himself assume the responsibility for adjusting conflicting requirements, but he is equipped to do this work better than anyone else, unless it be the hospital consultant.

To digress for a moment, it may be worth while to consider the architect's relation with a hospital consultant employed directly by the committee. There are a number of architectural offices which have handled hospital projects in sufficient number to have become thoroughly qualified to serve a hospital building committee without the aid of a specialist as consultant. Such an organization has at least one individual on the staff who is conversant with all types of hospital food service systems, with the latest advances in medical and surgical equipment, and with the detailed problems of hospital operation and man-Such individuals are rare, and usually agement. sooner or later they branch out as hospital consultants on their own account, for it must be recognized that hospital planning is a complex science that has reached the state of development where it requires intensive study and intimate knowledge of the almost daily developments in hospital practice. Lacking such an individual in the architect's organization, the best interests of both the client and the architect are served by recommending the employment of a qualified individual to serve in a consulting capacity. The consultant should be chosen only with the architect's approval and coöperation. It is the function of a hospital consultant to know the merits and demerits of every alternative arrangement and of every item of equipment down to the last detail of hardware. The architect working with a competent consultant saves himself a great deal of expense and time in developing an efficient plan and proper specifications, and he in no wise impairs his professional standing by recommending the employment of a specialist.

Returning again to the building committee, there are several matters to which the architect should pay particular attention if difficulties are to be avoided and a pleasant relationship maintained. The first

principle of good management in building projects is to arrive at a settlement of every conceivable problem before the client is committed to an actual construction contract. The architect, therefore, should prepare his preliminary drawings with exceptional care and carry them to considerable detail in their final stages before asking approval preparatory to starting working drawings and specifications. Similarly, the preliminary drawings should be accompanied by outline specifications in which every item of material is brought up for discussion with the building committee and a written record retained of its approvals and disapprovals of the architect's recommendations. The preliminary studies and specifications should finally be accompanied by estimates prepared by competent builders, estimates which are likewise submitted to the committee for study in order that every precaution may be taken to prevent an over-run in construction costs. A fourth detail of almost equal importance is to insist that the building committee submit the preliminary plans to a competent insurance broker or direct to an insurance rating bureau for the purpose of obtaining recommendations which may reduce insurance rates.

After the working drawings and final specifications are completed, it is advisable to submit these also to the building committee, and to make a careful check of the final documents with the approved preliminary drawings and specifications in order to demonstrate that the architect has not deviated from his instructions or exceeded his authority in a manner which might subsequently result in increased cost which the committee has not had an opportunity to approve. These precautions will simplify the always troublesome problem of opening bids and completing construction contracts. So long as the building committee is completely informed of every step of the work being done by the architect and is required to express approval of his actions wherever they relate to materials or costs, there can be no loss of confidence in the architect's capacity or integrity. If the committee is left ignorant of many such details, and if the cost subsequently exceeds its expectations, it inevitably blames the architect for extravagance or incompetence, regardless of the care he has exercised to protect the committee's interests.

In the final stages of actual construction work, the architect should exercise equal care to obtain the written approval of the building committee for every change in the plans or specifications which affects the contract price by either an increase or a decrease in This is necessary for the protection of the cost. architect and the contractor, as well as to protect the committee from committing itself to an expenditure for which there are no funds. It is equally important to impress upon the committee that it has no right or authority to deal directly with the contractor or to make criticisms or changes except through the architect. A clean-cut division of responsibilities between the committee, the architect, the consultant and builder, will simplify the work of all.

December, 1928



New York Life Insurance Company Building, New York. Cass Gilbert, Inc., architects. Equipped with plumbing fixtures made from Solid Nickel Silver^o by the Meyer-Sniffin Co., New York.

SOLID NICKEL SILVER* PLUMBING FIXTURES by MEYER-SNIFFIN

Solid Nickel Silver, with its unusually attractive color -with its brightness and lustre-adds a note of permanence and quality found in no other suitable ma-

terial. It is corrosion-resisting. It is easy to clean. Even under severe use Solid Nickel Silver plumbing

fixtures will not lose their silvery lustre or become unsightly... The toughness and wear-resistance of Solid Nickel Silver plumbing fixtures surpass those


of materials more commonly employed. When properly prepared with a sufficiently high percentage of Nickel, they possess a hardness and color comparable

> to Pure Nickel...Solid Nickel Silver plumbing fixtures are manufactured on a production basis by


127

many fabricators of sanitary equipment. They meet the requirements of architects who welcome the opportunity to specify the most modern type of equipment.

^b Diamond Metal is the name used by the Meyer-Sniffin Co. to identify its Nickel alloy used in manufacturing Nickel Silver plumbing fixtures. This is a solid white metal and contains a high percentage of Nickel.



The BRILLIANT CRODON FINISH ---- of plumbing fixtures never will water-spot, tarnish or corrode ---



BRIGHT gleaming surfaces ... beautiful to the eye ... non-tarnishing ... everlasting even though handled constantly ... these are CRODON features that greatly improve the lifelong appearance of plumbing fixtures.

For CRODON'S initial lustre does not fade with time. Bathroom, kitchen and public wash room fixtures, plated with this durable chromium plate, retain their beauty always.

And true cleanliness is made easy to attain. Polishing and constant care are unnecessary. An occasional wiping is all that's required.

Because their finish is permanent ... because maintenance is low ... CRODON fixtures are being used more Fixtures by Peck Bros. and Co.

and more in hotels, hospitals, apartments, public buildings and homes. To supply the growing demand manufacturers and jobbers carry them in stock. Builders hardware and other metal fittings are also finished in CRODON in ever-increasing numbers.

Our Service Department would welcome the opportunity to furnish full details about CRODON and its advantages . . . they will gladly refer you to our licensees if estimates for any building project are wanted.

CHROMIUM CORPORATION of AMERICA 120 Broadway - - - New York City Branch Offices and Plants:

4645 West Chicago Ave., Chicago, Ill. – 3125 Perkins Ave., Cleveland, O. – and at Waterbury, Conn. Metal and Thermit Corp., Agents, South San Francisco, Cal.



BEAUTIFUL . DOES NOT TARNISH - WEARS INDEFI

December, 1928

FAUCETS ARE THE VITAL SPOTS OF PLUMBING

Architect's Office MUELLER CO. 101 Park Avenue Room 1126 New York City Telephone Caledonia 6312

New York Branch MUELLER CO. 135th Street and Walnut Avenue Bronx New York City Telephone Ludlow 8629-30-3


Beauty that endures

The new Mueller All Metal Chro- - short for enameled iron lavatories mium Plated Lavatory Combination and long for those of vitreous china has met the modern demand for with hooded overflows. The brilliant better and more beautiful toilet luster of this fitting is in perfect appurtenances.

harmony with colorful surroundings and it is serviceable as only Mueller

Spouts are furnished in two lengths products can be.

MUELLER CO., (Established 1857) Decatur, Illinois World's Largest Manufacturers of Plumbing Brass Goods Branches: New York, Dallas, San Francisco, Los Angeles Canadian Factory: MUELLER, Limited, Sarnia



PLUMBING BRASS AND VITREOUS WARE

ARCHITECTURAL ENGINEERING AND BUSINESS Part Two

A Constant Progress in Beauty! That, in a phrase, sums up the growth of the Kohler line of plumbing fixtures and fittings. The illustration, reproduced from a strikingly handsome back cover in color in the December 15th issue of Liberty Magazine, shows two of the newest Kohler patterns—the Bellaires vitreous china lavatory and the Mayfair bath. New beauty of design, new beauty of color, new beauty of Kohler-quality fittings in gold, chromium, or nickel... there is a threefold inspiration for the Architect who works with Kohler Ware!



KOHLER CO., Founded 1873, KOHLER, WIS. - Shipping Point, Sheboygan, Wis. - Branches in Principal Cities

KOHLER OF KOHLER Plumbing Fixtures



THE "modern" plumbing of only a decade ago is decidedly out of date today. Higher standards of health, of comfort, of sanitation have demanded better and better fixtures.

The very shape of the quiet Si-wel-clo indicates how much consideration has been given to the subject. Notice how the dip in the rim elevates the front and rear of the bowl opening, minimizing the possibility of soiling. The comfort of this saddle seat encourages the natural seating position of the body, aiding organs and muscles to function thoroughly and naturally.

Even before this scien-

tific saddle seat became

known the Si-wel-clo

achieved distinction be-

cause of its extremely

quiet operation. By doing away with noisy, gurgling and dripping sounds -quite embarrassing when guests are present—the Si-wel-clo has won a host of friends.

Like all other Te-pe-co ware, Si-welclo is graceful and elegant. It typifies the highest grade of workmanship. You can rest assured when the Te-pe-co Trade Mark appears on a closet, tub, washstand, etc., the fixture will wear long and well.

THE TRENTON POTTERIES COMPANY

TRENTON, N. J., U. S. A.

Boston San Francisco New York Philadelphia

Export Office: 115 Broad Street New York City

Plan your bathroom with care. Let this book "Bathrooms of Character" be your guide. Send 10e for the latest edition.

0



The Te-pe-co Trade Mark appears on all goods manufactured by this company and serves as a guarantee that you have received exactly what you paid for.

ARCHITECTURAL ENGINEERING AND BUSINESS

Should jewelry be slighted?

BERE is something worth thinking about before you write your next bathroom specifications:

Fixtures on lavatory and tub are the jewelry of the bathroom. They are the final touch which give it sparkle, brilliancy and distinction.

Mere run-of-the-mine fixtures won't do. Their effect on bathroom decoration is important enough to require careful consideration on their own merits.

Part Two

That is why it will pay you to specify, not only the nationally famous Speakman Showers, but the brilliant, superlativelybeautiful Speakman fixtures for lavatory and tub which match the Speakman Showers in design, pattern and quality.

SPEAKMAN COMPANY, Wilmington, Del.



The

ARCHITECT turns decorator

There seems to be no limit to the demands placed upon the architect.

Today he must have a decorator's flair for contrasts and colors. He must not only plan but *furnish* — with taste, sophistication and distinction one of the show rooms of the house. For today's bathroom calls, not for grab-bag fixtures, but *furniture* — chosen with the same discrimination and care as that of the living room or bedroom.

Maddock-makers of the beautiful and famous Improved Madera toilet - now offers new, utterly distinctive creations in styled bathroom furniture. Furniture both in gleaming white and in new, exquisite Blentone colors, harmonizing two soft tones in the vitreous china underbody. Furniture of striking distinction of design, with trims of mirror-bright chromium plate and glowing gold. 133

Both the nationally known Improved Madera and the new styled bathroom furniture are pictured and described in a new de luxe book. It will be sent at once to architects who write for it on their professional stationery.

THOS. MADDOCK'S SONS CO. TRENTON, N. J.

DDOCK



A Donald Douglass Aquatint study of the new Fisher Building, Detroit, Michigan, an office building in which is located a large theatre \checkmark For the building, Albert Kahn, Inc., Detroit, Architects and Consulting Engineers \backsim For the theatre, Graven and Mayger, Chicago, Architects \backsim Lieberman and Hein, Chicago, Structural Engineers \ldots For both building and theatre, H. G. Christman-Burke Company, Detroit, General Contractor \backsim Johnson, Larsen and Company, Inc., Detroit, Heating and Ventilating Contractor \backsim R. L. Spitzley Company, Detroit, Plumbing Contractor \ldots Jenkins Valves are used for plumbing and heating and in the machine room \ldots Jenkins Bros. \backsim New York \backsim Boston \backsim Philadelphia \backsim December, 1928

THE ARCHITECTURAL FORUM




Stronger Plumbing For Specialized Hospital Needs Hospital plumbing must have a stout heart. It gets no days off — Sunday brings no fewer hours of work.

With this in mind, Clow builds hospital plumbing stronger and heavier than usual.

Moreover, Clow equipment is designed by specialists who know the needs of hospital plumbing—the most specialized field of all. Many special brass fixtures are made to order by Clow.

Above is shown the Clow Vichy Bath for hydrotherapeutic treatments.



Alban & Fischer Plumber: Shaw & Co.

JAMES B. CLOW & SONS, 201-299 NO. TALMAN AVE., CHICAGO Sales Offices in Principal Cities





DOUGLAS PLUMBING FIXTURES FOR HOSPITALS

As manufacturers of hospital plumbing fixtures, since 1887, we understand their special requirements.

The latest Douglas hospital plumbing catalog illustrates and describes plumbing fixtures to meet every hospital purpose. This valuable publication will be mailed on request.

Partial list of recent Douglas installations

Walter Reed Hospital -				-		-		- Washington, D. C.
Gallinger Municipal Host								
Rochester General Hospit	al	(gi	rou	(q			-	- Rochester, N. Y.
Southern Baptist Hospita	1 -	-	-		-		-	- New Orleans, La.
U. S. Naval Hospital -			-		-	-		- Mare Island, Cal.
U. S. Veterans Hospital	-	-	-	-	-	-	-	Fort Snelling, Minn.
Protestant Hospital	-	-	-	-	-	-	-	Nashville, Tenn.

The John Douglas Co-Cincinnati, Ohio

Makers of High Grade Plumbing Fixtures

December, 1928

Reliability

Cohoes genuine wrought iron pipe, unfailingly serves in installations where only a pipe of known reliability could meet the strains of severe service.

COHOES

Because it is non-corroding ... rust-resist-ing ... leak proof ... there is no substitute for Cohoes Pipe.

United Artists Building Walker & Eisen and C. Howard Crane Architects

OLL

BRANCH OFFICES : PHILADELPHIA · CHICAGO · LOS ANGELES · NEW YORK



Another Cohoes Installation

MILL CO.

The Importance of Properly Hanging Lateral and Vertical Lines of Soil Pipe /

Strength Where Strength Is Needed Most ※ 別

D CENTRAL FOUNDRY CO. AVG. WEIGHT 13

Patent Applied For By Joseph J. Crotty

Copyright 1928 by The Central Foundry Company

A MOST important essential in soil pipe construction is the proper placing of hangers on vertical stacks and lateral runs of soil pipe to guard against displacement or sagging. Some practical ideas that meet this situation in modern plumbing design are presented herewith.

A, B and C on the drawing show types of concrete inserts used for attaching pipe hangers. These inserts are placed in the false work and become firmly imbedded when the concrete is poured. The accompanying drawing shows a vertical soil stack, 4" in size, connected at basement to a horizontal run of 8" soil pipe. Different types of pipe hangers are shown in detail, and their use illustrated in both reinforced concrete construction, and buildings wherein steel work is used.

Cast iron pipe rests for vertical stacks are not recommended, particularly where they are arranged so as to span the opening through which the soil stack occurs.

Friction hangers made of wrought strap iron properly bolted represent by far the best anchorage for vertical soil stacks. A spacing of 8' between hangers on lateral runs is considered the best practice from 2" to 8" soil pipe. Upon larger sizes of soil pipe, the spacing should be closer. A certain flexibility may be observed in connection with this rule on smaller sizes of pipe than 4", although in certain types of construction, the question of vibration must always be considered, and for that reason departure from the 8' spacing between hangers, is not recommended.

Figure 1 shows a ring and bolt hanger.


Figure 2 shows an adaptation of the cradle hanger to use on a vertical

1.

SOIL PIPE

LBS.

PER



OLD STYLE

Which Soil Pipe? Compare photo 1 with photo 2. Note thin easily broken wall at base of hub in old style pipe. See how this glaring weakness has been eliminated in NUHUB pipe. stack run on the face of a steel beam. As shown in the illustration the bolts for the cradle hanger have hooks which enable them to fit securely over the flange of beam, and by tightening the nuts on the bolts the stack is rigidly anchored.

Figure 3 is a closed hanger which must be used before the pipe is caulked together as the ring must be slipped over the pipe.

Figure 4 shows a very practical method of hanging vertical stacks. It can be made in all lengths and is dependable for use in spanning openings through which the soil pipe stack is brought up.

Figures 5 and 6 are variations of the same method.

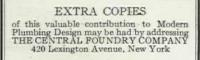
Figures 7 and 9 hangers may be used in connection with a long threaded bolt which permits the proper adjustment to hang a horizontal run of soil pipe and maintain the pitch as laid out by the plumber.

Figure 8 is what is known as a cradle hanger. There are many different ways in which this hanger can be used to advantage. The bolts are sometimes dropped through large plate washers which bear directly on the concrete. Proper adjustment to the pipe is secured by reason of the threads and nuts upon which the cradle hanger rests.

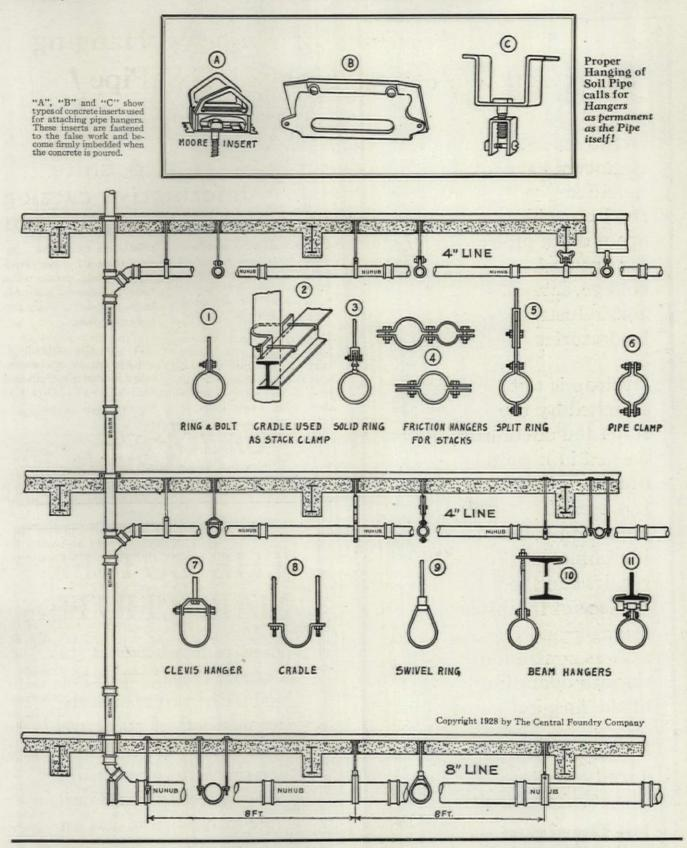
Figures 10 and 11 show types of beam clamps that may be used in conjunction with hangers for horizontal runs of soil pipe.

The use of light strap iron, wire or link chains, which have a tendency to stretch, is not advocated as sound practice.

Since it is universally acknowledged by architects and engineers that cast iron soil pipe for drainage makes for a permanence far superior to pipe of all other materials, this article is particularly addressed to the *Plumbing Contractor*. The proper hanging of soil pipe calls for the use of hangers as permanent as the pipe itself.



THE ARCHITECTURAL FORUM



FOR THE TALLEST BUILDINGS !

No matter how many stories high NUHUB soil pipe meets the present day requirements of expan-sion and contraction. Every length of NUHUB pipe is tested under fifty pounds hydrostatic pressure. Price no higher than that asked for old style soil pipe. For sale by jobbers of plumbing supplies.

Specify NUHUB! Use NUHUB! Look for the Bead at the Base of the Hub and the Led-LoK Groove inside!

THE CENTRAL FOUNDRY COMPANY

AND ASSOCIATE COMPANIES: ESSEX FOUNDRY, CENTRAL RADIATOR COMPANY MOLBY BOILER COMPANY, INC. AND CENTRAL IRON AND COAL COMPANY SUBSIDIARIES OF THE UNIVERSAL PIPE AND RADIATOR COMPANY

General Offices: Graybar Building, Lexington Avenue at 43rd Street, New York Birmingham Boston Brooklyn, N.Y. Chicago Dallas Newark, N.J. San Francisco

> Also manufactured under special agreement by ESSEX FOUNDRY, NEWARK, N. J.

ARCHITECTURAL ENGINEERING AND BUSINESS

Part Two

1103

architects and engineers have specified Duriron acidproof drain pipe for hospital, college, school and industrial laboratories

K

D PROOR

URIRO

Duriron is not attacked by the acids and chemicals wasted in hospital drains it passes all plumbing codes it eliminates repairs and the menace of insanitary leakage—and it assures continuous smooth operation of the hospital

Duriron is produced only by

The Duriron Company, Dayton, Ohio



A definite informative catalog of toilet seat equipment

Church Sani-White and Sani-Black Seats are recognized nationally as the leading toilet seats made. They are described in detail in our illustrated, 100-page architects' catalog.

Whether you specify Church Seats or not, this catalog merits a permanent place in your reference library. It will be of definite value to you in determining which types of toilet seats meet most completely the needs of every building—hospitals, hotels, office buildings, industrial and public buildings as well as apartments and private homes.

Write for this catalog! It will be sent to you without charge. Address C. F. Church Manufacturing Co., Dept. 6-12 Holyoke, Mass.

sani~white

Also manufacturers of Church Sani-Black Seats

THE CUTLER MAIL CHUTE

In its perfected form is the outcome of long experience, and is designed to meet the requirements of public use under Postoffice Regulation. It is simple and substantial in design and construction, durable in finish, and has an Architectural quality which is appreciated and much commended by Architects.

Full information, details, and specifications on request.

THE CUTLER MAIL CHUTE CO. GENERAL OFFICES AND FACTORY ROCHESTER, N.Y. THE ARCHITECTURAL FORUM

December, 1928



The modern hospital needs Pure Iron protection

WHEREVER sheet metal enters into the construction of the hospital building and equipment there rust-resisting ARMCO Ingot Iron serves long and saves much for your clients.

Cornices, conductor pipe, flashing, heating and ventilating ducts, stacks, kitchen equipment—these are some of the places where your specification of ARMCO Ingot Iron assures long, low-cost service.

ARMCO Ingot Iron, being virtually freed of rust-promoting impurities, costs slightly more, initially, than less-pure irons and steels. Yet the extra measure of service it gives means a far lower cost per year of service.

The twenty-one year service record of ARMCO Ingot Iron is significant to the architect who must reduce costs, yet obtain attractiveness and durability in sheet metal construction. Shall we tell you more about this record?

The American Rolling Mill Company

Executive Offices, Middletown, Ohio Export: The ARMCO International Corporation Cable Address—ARMCO, Middletown, (O)

District Offices Detroit New York Philadelphia

Pittsburgh St. Louis San Francisco

- r. Methodist Hospital, St. Joseph, Mo. All sheet metal of ARMCO Ingot Iron Installed 1924
- The Architect: Walter Boschen, St. Joseph, Mo.
- 2. St. John's Hospital, St. Louis, Mo. Cornice of ARMCO Ingot Iron Installed 1910
- The Architects: Ba-nett, Hayes and Barnett, St. Louis, Mo.
- 3. Hatcher Hospital, Winfield, Kansas All sheet metal work of ARMCO Ingot Iron

Installed 1915

The Architect: H. S. Conrow, Wichita, Kansas.



4. Muncipal Hospital, Shawnee, Okla. All sheet metal work of ARMCO Ingot Iron. Installed 1020

- The Architect: S. H. Lester, Shawnee, Okla.
- Kitchen of The Jewish Hospital, Cincinnati, Ohio.
 Ventilating hood and ducts of ARMCO
- Ingot Iron Installed 1923
- The Engineer: Carl J. Keifer, Cincinnati, O.
- 6. Tacoma General Hospital, Tacoma, Wash. All exterior sheet metal work of
- ARMCO Ingot Iron Installed 1926
- Installed 1926 The Architects: Sutton, Whitney & Dugan, Tacoma, Wash.



but-why repeat our mistake?

T'S the old story over again, Mr. Ralston. I know you want to keep your costs down—every owner does. Frankly, I'm prejudiced against cheap pipe. Why, the pipes in the old building are the worry of my life; and they aren't ten years old! I actually lie awake nights wondering where they'll break next; and every morning when I get on the job, I'm almost afraid to ask how things are.

Yes, but this new pipe is different, I'm convinced of that. The manufacturers are a very big concern, you know—and very successful; and they've no end of evidence as to the merits of their product. Some well

tripe

known metallurgists consider it even better than wrought iron. The world hasn't stood still for ten years, Briggs; and there's been a great improvement in pipe making.

That's just what we were told ten years ago, Mr. Ralston; and we changed from Byers to the cheaper pipe after our specifications had all been made up. The architects will bear me out in this, I'm sure. You remember, don't you, Mr. Whitman? I thought so.

I'd forgotten that.

Oh, yes. Every known merit or advantage of Byers was supposed to be equalled or bettered, for less money. There's nothing new in these technical, metallurgical arguments, either. As for evidence, there's just one evidence of the durability of pipe, I've learned, and that's its length of life in actual service.

ENUINE WROUGHT IRO

Naturally, I don't want to repeat old mistakes. Remember, though, that we stand to save a clean \$2,000 on pipe alone.

Part Two

Two thousand dollars wouldn't pay our pipe repair bills for a single year. They're burdensome now, and growing worse all the time.

Well, you two seem to agree; and I'm glad these facts have been brought to my attention. Make it Byers. I want to save money, but not where the consequences are apt to be so disastrous.

A. M. BYERS COMPANY Established 1864 Pittsburgh, Pa.

Send for Bulletin No. 38 "The Installation Cost of Pipe." Contains cost analyses of scores of heating, plumbing, power and industrial pipe systems. Shows the high cost of replacing rusted pipe and the folly of using cheap pipe.



Our Contribution to the art of Heating & Ventilation



F^{IVE} YEARS AGO when the Herman Nelson light weight, compact, indestructible radiator was placed on the market, it was immediately accepted as the greatest advance in the art of Heating and Ventilation in a generation. It has made possible heating and ventilation dependability and performance hitherto unattainable. The Herman Nelson Wedge Core Radiator is an exclusive feature of all Herman Nelson Heating and Ventilating Products and accounts for their unequaled performance. HEATING VENTILATING COOLING DRYING CONDENSING

UNIVENT

for the ventilation of schools, hospitals, offices and other buildings presenting an acute ventilating problem.



HERMAN NELSON Invisible RADIATOR



... supersedes all previous radiators, radiator cabinets or enclosures. Occupies no room space and

makes possible any desired decotative scheme or furniture arrangement. Indestructible in service.



It operates at steam pressures from 1 to 150 lbs., and offers the better and more economical way



of diffusing heat in Factories, Railroad Shops, Roundhouses, Mills, Warehouses, Garages, Gymnasiums and Industrial Buildings.

Herman Nelson Radiator Sections for Blast Heating and Cooling



Indestructible, operating at any steam pressure from 1 to 150 lbs., non-corrosive and leak-proof.

May be arranged in banks to solve any special problem of heating or cooling.

THE HERMAN NELSON CORPORATION . Moline, Illinois Builders of Successful Heating and Ventilating Equipment for over 20 Years

- Sales and Service -									
BELFAST, ME. UTICA		SAGINAW	CINCINNATI	DES MOINES	ST. LOUIS	DALLAS	SALT LAKE CITY	SAN FRANCISCO	
BOSTON BUFFALO		DETROIT	TOLEDO	MILWAUKEE	BIRMINGHAM	EMPORIA	SPOKANE	VANCOUVER	
NEW HAVEN PHILADELI		CLEVELAND	INDIANAPOLIS	GREEN BAY	ATLANTA	KANSAS CITY	PORTLAND	TORONTO	
NEW YORK CITY WASHINGT		COLUMBUS	CHICAGO	MINNEAPOLIS	MEMPHIS	DENVER	SEATTLE	WINNIPEG, MAN.	



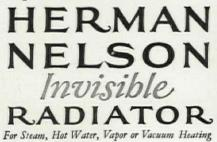
RADIATORS-yes, but out of sight-out of the way

NOLONGER need space wasting radiators intrude upon beauty in the home, office, or monumental building. An Architect's ideal has been made a reality by the Herman Nelson Invisible Radiator.

Once walled in, this compact modern heating unit offers all the advantages of finest radiator heat, yet permits of unlimited scope in the arrangement of furniture or decorative scheme.

Indestructible, rust-proof and leakproof, it never requires service. Even freezing does not harm it.

From the standpoint of comfort, sanitation or investment, the Herman Nelson Invisible Radiator represents a new heating standard. Let us send you our book and complete data. The Herman Nelson Corporation, Moline, Illinois.



EQUITABLE TRUST COMPANY BUILDING

wbridge & Living Meyer, Strong &

AT THE 's FINANCI

NATIONAL

EEGBEE

EFFFEEEEEE

EEF EFF EE

EE

EE

EE

EEF

EEP

CROSS the street from where the first President of the United States took oath of office, A and on one of the most valuable pieces of land in the world, a new and magnificent structure now towers far into the air.

Within the shadow of its casting are the world's most famous financial headquarters. Here will stand another landmark created by master minds of the architectural and engineering professions-emphasizing modern beauty and efficient design.

Responsibility for such structures rests heavily. Every selection of materials will challenge the wisdom of their sponsors as time determines their service quality, adequacy and dura-bility. Many miles, many tons, of "NATIONAL" Pipe have now become an integral part of this building. The reputation for general dependability, consistently appearing through-out tubular history from the earliest days of pipe making, gives every promise that this piping bears the same ratio to successful performance as the building itself.

NATIONAL TUBE COMPANY, PITTSBURGH, PA. District Sales Offices in The Larger Cities




146

NEW MOTOR REVOLUTIONIZES UNIT HEATER INDUSTRY

The speed of the Adjustable Varying Speed Baldor Condenser Motor is controlled by a turn of the switch, thus providing for a variation of the number of heat units thrown off by the heater. This motor brings a new day to the unit heater industry. Motor is totally





No finer testimony

to the excellence of Kitchen Maid Units can be found than the fact that, today, the name Kitchen Maid is written into architects' specifications more often than any other name in the field of built-in equipment for the kitchen.

Wasmuth-Endicott Co., 1812 Snowden St., Andrews, Ind-If in Canada, address Branch Office, Waterloo, Ontario



Dependable Information on Steel Products

EVERY district sales office of The Youngstown Sheet & Tube Company is a "consulting room" maintained for the service of users of steel. There you can go with any question regarding pipe, sheet-metal or electrical conduit with the assurance that it will receive the prompt, courteous attention of a specialist. A telephone call will bring this service.

Should your problem prove to be new or complex, these offices have at their immediate disposal all the facilities of The Youngstown Sheet & Tube Company's modern research laboratories and skilled engineers.

For sound advice on any problem in steel do not hesitate to call upon the nearest Youngstown office—they are there to serve you.



The Milam Building, San Antonio, Tex., where Youngstown Steel Pipe is used exclusively throughout. Architect, George Willis; General Contractor, L. T. Wright & Co.; Plumbing Contractor, A. H. Shafer

THE YOUNGSTOWN SHEET AND TUBE COMPANY "Pioneer Manufacturers of Copperoid Steel" General Offices—YOUNGSTOWN, OHIO

ATLANTA-Healey Bldg. BOSTON-80 Federal St. BUFFALO-Liberty Bank Bldg. CHICAGO-Conway Bldg. CINCINNATI-Union Trust Bldg.

 DISTRICT
 SALES
 OFFICES:

 CLEVELAND-Union Trust Bldg.
 MINNEAPOLIS-Andrus Bldg.

 DALLAS-Magnolia Bldg.
 NEW ORLEANS-Hibernia Bldg.

 DENVER-Continental Oil Bldg.
 NEW YORK-30 Church St.


 DETROIT-Fisher Bldg.
 PHILADELPHIA-Franklin Trust Bldg.

 KANSAS CITY, MO.-Commerce Bldg.
 PITTSBURGH-Oliver Eldg.

 LONDON REPRESENTATIVE-The Youngstown Steel Products Co.
 Dashwood House, Old Broad St., London, E. C. England

SAN FRANCISCO-55 New Montgomery St. SAVANNAH-M and M T Terminals SEATTLE-Central Bldg. Bldg. ST. LOUIS-1501 Locust St. YOUNGSTOWN-Stambaugh Bldg.





Floor Satisfaction Assured with MASTER MASTIC

OORING

The record made by T-M-B in hundreds of schools, hospitals and offices over a period of years definitely establishes its satisfactory service.

A soft, velvety, rubber-like, seamless surface-cleanliness -great durability-ease of repair-pleasing color-these are the outstanding characteristics of T-M-B.

Both first cost and maintenance cost are considerably lower than other types of approved materials.

T-M-B is manufactured and installed by one of the oldest and strongest companies in the flooring field.



-Administration Building, St. Olaf College, Northfield, Minn. Coolidge & Hodgdon, Architects. 20,000 sq. ft. of T-M-B used.

Left—Presbyterian Hos-pital, Denver, Colorado. 8,000 sq. ft. of T-M-B— W. E. and A. A. Fisher, Architects.

THOS. MOULDING FLOOR CO.

(Flooring Division-Thos. Moulding Brick Co.) 165 W. Wacker Drive-Chicago-General Offices and Display Rooms Grand Central Terminal Building, New York Chamber of Commerce Building, Pittsburg

Selected List of Manufacturers' Publications

SERVICE OF ENGINEERS. DECORATORS. AND The publications listed in these columns are the most important of those issued by leading manufacturers identified with the building industry. They may be had without charge, unless otherwise noted, by applying on your business stationery to The Architectural Forum, 383 Madison Ave., New York, or the manufacturer direct, in which case kindly mention this publication.

ACOUSTICS

- R. Guastavino Co., 40 Court St., Boston. Akoustolith Plaster. Brochure, 6 pp., 8½ x 11 ins. Important data on a valuable material.
- U. S. Gypsum Co., 205 W. Monroe St., Chicago, Ill. A Scientific Solution of an Old Architectural Problem. Fol 6 pp., 8½ x 11 ins. Describes Sabinite Acoustical Plaster. Folder

AIR FILTERS

Staynew Filter Corporation, Rochester, N. Y. Protectomotor High Efficiency Industrial Air Filters. Booklet, 20 pp., 8½ x 11 ins. Illustrated. Data on valuable detail of apparatus.

BASEMENT WINDOWS

Genfire Steel Company, Youngstown, Ohio Architectural Details. Booklet, 28 pp., 8½ x 11 ins. Details on steel windows. A. I. A. File No. 16E.

BATHROOM FITTINGS

- A. P. W. Paper Co., Albany, N. Y. Onliwon for Fine Buildings. Folder, 8 pp., 3½ x 6 ins. Illus-trated. Deals with toilet paper fittings of metal and porcelain.
- Architects' File Card. 81/2 x 11 ins. Illustrated. Filing card on toilet paper and paper towel cabinets. A Towel Built for Its Job. Booklet, 8 pp., 43/4 x 95/6 ins. Illus-trated. Paper Towel System and Cabinets.
- Cabinets and Fixtures. Booklet, 31 pp., 544 x 444 ins. Illustrated. Catalog and price list of fixtures and cabinets.

BRICK

- American Face Brick Association, 1751 Peoples Life Building, Chicago, Ill.
- Brickwork in Italy. 298 pages, size 7½ x 10½ ins., an attractive and useful volume on the history and use of brick in Italy from ancient to modern times, profusely illustrated with 69 line drawings, 300 half-tones, and 20 colored plates with a map of modern and XII century Italy. Bound in linen. Price now \$3.00, postpaid (formerly \$6.00). Half Morocco, \$7.00.
- Industrial Buildings and Housing. Bound Volume, 112 pp. 8½ x 11 ins. Profusely illustrated. Deals with the planning of factories and employes' housing in detail. Suggestions are given for interior arrangements, including restaurants and rest rooms. Price now \$1.00, postpaid (formerly \$2.00).
- Common Brick Mfrs. Assn. of America, 2134 Guarantee Title Bldg.,
- Cleveland. Brick; How to Build and Estimate. Brochure, 96 pp., 8½ x 11 ins. Illustrated. Complete data on use of brick. The Heart of the Home. Booklet, 23 pp., 8½ x 11 ins. Illus-trated. Price 25 cents. Deals with construction of fireplaces
- trated. Price and chimneys.
- Brickwork. Brochure, 15 pp., 8½ x 11 ins. Illustrated.
 Tells how to secure interesting effects with common brick.
 Building Economy. Monthly magazine, 22 pp., 8½ x 11 ins.
 Illustrated. \$1 per year, 10 cents a copy. For architects, builders and contractors.

CEMENT

- Carney Company, The, Mankato, Minn. A Remarkable Combination of Quality and Economy. Booklet, 20 pp., 81/2 x 11 ins. Illustrated. Important data on valuable 20 pp., 8 material.
- Kosmos Portland Cement Company, Louisville, Ky. Kosmortar for Enduring Masonry. Folder, 6 pp., 3½ x 6½ ins. Data on strength and working qualities of Kosmortar. Kosmortar, the Mortar for Cold Weather. Folder, 4 pp., 336 x 61/2 ins. Tells why Kosmortar should be used in cold weather.
- Dusville Cement Co., 315 Guthrie St., Louisville, Ky. BRIXMENT for Perfect Mortar. Self-filing handbook, 8½ x 11 ins. 16 pp. Illustrated. Contains complete technical descrip-tion of BRIXMENT for brick, tile and stone masonry, speci-fications, data and tests.
- Missouri Portland Cement Company, St. Louis, Kansas City, Memphis.
- Mempins.
 Twenty-four Hour Cement. Booklet, 15 pp., 8½ x 11 ins. Illustrated. Data on a cement which makes a quick-drying concrete.
 Precautions for Concrete Paving Construction in Cold Weather. Folder, 4 pp. 6 x 9 ins.
 Design and Control of Concrete Mixtures. Booklet, 32 pp. 8½ x 11 ins. Illustrated.
- Concrete Paving Construction in Hot Weather. Booklet. 11 pp. 6 x 9 ins. Illustrated.
- Pennsylvania-Dixie Cement Corp'n, 131 East 46th St., New York. Celluloid Computing Scale for Concrete and Lumber, 456 x 2½ ins. Useful for securing accurate computations of aggregates and cement; also for measuring lumber of different sizes.
- Portland Cement Association, Chicago. Concrete Masonry Construction. Booklet, 47 pp., 81/2 x 11 ins. Illustrated. Deals with various forms of construction.

CEMENT—Continued

- Town and Country Houses of Concrete Masonry. Booklet, 19 pp., $81\!\!/_{\!\!/} \times$ 11 ins. Illustrated.
- Facts About Concrete Building Tile. Brochure, 16 pp., 8½ x 11 ins. Illustrated.
- The Key to Firesafe Homes. Booklet, 20 pp., 8½ x 11 ins. Illus-trated. Design and Control of Concrete Mixtures. Brochure, 32 pp., $8\frac{1}{2}$ x 11 ins. Illustrated.
- Portland Cement Stucco. Booklet, 64 pp., 81/2 x 11 ins. Illustrated.
- Concrete in Architecture. Bound Volume. 60 pp., 8½ x 11 ins., Illustrated. An excellent work, giving views of exteriors and interiors.

CONCRETE BUILDING MATERIALS

Kosmos Portland Cement Company, Louisville, Ky. High Early Strength Concrete, Using Standard Cosmos Portland Cement. Folder, 1 p., 8½ x 11 ins. Complete data on securing high strength concrete in short time.

CONCRETE COLORINGS

- The Master Builders Co., 7016 Euclid Ave., Cleveland. Color Mix, Colored Hardened Concrete Floors (integral). Bro-chure. 16 pp. 8½ x 11 ins. Illustrated. Data on coloring for floors.
 - Dychrome. Concrete Surface Hardener in Colors. Folder. 4 pp. 8 x 11 ins. Illustrated. Data on a new treatment.

CONSTRUCTION, FIREPROOF

- Master Builders Co., Cleveland, Ohio. Color Mix. Booklet, 18 pp., 8½ x 11 ins. Illustrated. Valuable data on concrete hardener, waterproofer and dustproofer in permanent colors.
- National Fire Proofing Co., 250 Federal St., Pittsburgh, Pa. Standard Fire Proofing Bulletin 171. 8½ x 11 ins. 32 pp. Illus-trated. A treatise on fireproof floor construction. Northwestern Chicago, Ill Expanded Metal Co., 1234 Old Colony Building,
- Northwestern Expanded Metal Products. Booklet. 8½ x 10¾ ins. 16 pp. Fully illustrated, and describes different products of this company, such as Kno-burn metal lath, 20th Century Corrugated. Plaster-Sava and Longspan lath channels, etc. A. I. A. Sample Book. Bound volume, 8½ x 11 ins., contains actual samples of several materials and complete data regard-ing their use.
- ing their use.

CONSTRUCTION, STONE AND TERRA COTTA

- Cowing Pressure Relieving Joint Company, 100 North Wells St., Chicago, Ill.
 - Pressure Relieving Joint for Buildings of stone, terra cotta or marble. Booklet. 16 pp., 8½ x 11 ins. Illustrated. Deals with preventing cracks, spalls and breaks.

DAMPPROOFING

- Genfire Steel Company, Youngstown, Ohio. Waterproofing Handbook. Booklet. 8½ x 11 ins. 80 pp. A. I. A. File No. 7. Illustrated. Thoroughly covers subject of water-proofing concrete, wood and steel preservatives, dusting and hardening concrete floors and accelerating the setting of con-crete. Free distribution.
- The Master Builders Co., 7016 Euclid Ave., Cleveland. Waterproofing and Dampproofing Specification Manual. Booklet. 18 pp., 8½ x 11 ins. Deals with methods and materials used. Waterproofing and Dampproofing. File. 36 pp. Complete de-scriptions and detailed specifications for materials used in building and concrete.
- Sonneborn Sons, Inc., L., 116 Fifth Ave., New York. Specification Sheet, 8½ x 11 ins. Descriptions and specifications of compounds for dampproofing interior and exterior surfaces.
- The Vortex Mfg. Co., Cleveland, Ohio. Par-Lock Specification "Forms A and B" for dampproofing and plaster key over concrete and masonry surfaces.
- Par-Lock Specification "Form J" for dampproofing tile wall sur-faces that are to be plastered.
- Par-Lock Dampproofing. Specification Forms C. F. I and J Sheets 8½ x 11 ins. Data on gun-applied asphalt dampproofing Sheets 81/2 x 11 ins. for floors and walls.

DOORS AND TRIM, METAL

The American Brass Company, Waterbury, Conn. Anaconda Architectural Bronze Extruded Shapes. Brochure, 180 pp., 8½ x 11 ins., illustrating and describing more than 2,000 standard bronze shapes of cornices, jamb casings, mould-ings at a standard bronze shapes of cornices. ings, etc.

SELECTED LIST OF MANUFACTURERS' PUBLICA'TIONS—Continued from page 149

DOORS AND TRIM, METAL-Continued

Richards-Wilcox Mfg. Co., Aurora, Ill. Fire-Doors and Hardware. Booklet. 8½ x 11 ins. 64 pp. Illus-trated. Describes entire line of tin-clad and corrugated fire doors, complete with automatic closers, track hangers and al the latest equipment—all approved and labeled by Underwriters I construction. Illus-Laboratories.

Truscon Steel Company, Youngstown, Ohio. Copper Alloy Steel Doors. Catalog 110. Booklet, 48 pp. 8½ x 11 ins. Illustrated.

DOORS, SOUNDPROOF

Irving Hamlin, Evanston, Ill. The Evanston Soundproof Door. Folder, 8 pp., 8½ x 11 ins. Illustrated. Deals with a valuable type of door.

DUMBWAITERS

Sedgwick Machine Works, 151 West 15th St., New York. Catalog and Service Sheets. Standard specifications, plans and prices for various types, etc. 4% x 8% ins. 60 pp. Illustrated. Catalog and pamphlets, 8% x 11 ins. Illustrated. Valuable data on dumbwaiters.

ELECTRICAL EQUIPMENT

- Baldor Electric Co., 4358 Duncan Avenue, St. Louis. Baldor Electric Motors. Booklet, 14 pp., 8 x 10½ ins. Illustrated. Data regarding motors.
- General Electric Co., Merchandise Dept., Bridgeport, Conn.
 Wiring System Specification Data for Apartment Houses and Apartment Hotels. Booklet, 20 pp. 8 x 10 ins. Illustrated.
 "Electrical Specification Data for Architects." Brochure, 36 pp., 8 x 10½ ins. Illustrated. Data regarding G. E. wiring materials and their use.
 - "The House of a Hundred Comforts." Booklet, 40 pp., 8 x 10¹/₂ ins. Illustrated. Dwells on importance of adequate wiring.
- ms. Illustrated. Dwells on importance of adequate wiring.
 Pick & Company, Albert, 208 West Randolph St., Chicago, Ill.
 School Cafeterias. Booklet. 9 x 6 ins. Illustrated. The design and equipment of school cafeterias with photographs of installation and plans for standardized outfits.
 Westinghouse Electric & Mig. Co., East Pittsburgh, Pa.
 Electric Power for Buildings. Brochure. 14 pp., 8½ x 11 ins. Illustrated. A publication important to architects and engineers.

- Variable-Voltage Central Systems as applied to Electric Elevators. Booklet, 13 pp., $8\frac{1}{2} \times 11$ ins. Illustrated. Deals with and important detail of elevator mechanism.
- Modern Electrical Equipment for Buildings. Boo ins. Illustrated. Lists many useful appliances. Booklet, 81/2 x 11
- Electrical Equipment for Heating and Ventilating Systems. Booklet, 24 pp., 8½ x 11 ins. Illustrated. This is "Motor Application Circular 7379."
- Westinghouse Panelboards and Cabinets (Catalog 42-A). Booklet, 32 pp., 8½ x 11 ins. Illustrated. Important data on these details of equipment.
- Beauty; Power; Silence; Westinghouse Fans (Dealer Catalog 45). Brochure, 16 pp., 8½ x 11 ins. Illustrated. Valuable infor-mation on fans and their uses.
- Electric Range Book for Architects (A. I. A. Standard Classi-fication 31 G-4). Booklet, 24 pp., 8½ x 11 ins. Illustrated. Cooking apparatus for buildings of various types.
- Westinghouse Commercial Cooking Equipment (Catalog 280), Booklet, 32 pp., 8½ x 11 ins. Illustrated. Equipment for cook-ing on a large scale.

Electric Appliances (Catalog 44-A). 32 pp., 81/2 x 11 ins. Deals with accessories for home use.

ELEVATORS

- **Deterministic Section** 2015 Section 2015
- Richards-Wilcox Mfg. Co., Aurora, Ill. Elevators. Booklet. 8½ x 11 ins. 24 pp. Illustrated. Describes complete line of "Ideal" elevator door hardware and checking devices, also automatic safety devices.
- Sedgwick Machine Works, 151 West 15th St., New York, N. Y. Catalog and descriptive pamphlets, 4½ x 8½ ins. 70 pp. Illus-trated. Descriptive pamphlets on hand power freight elevators, sidewalk elevators, automobile elevators, etc.
- Catalog and pamphlets. 8½ x 11 ins. Illustrated. Important data on different types of elevators.

ESCALATORS

Otis Elevator Company, 260 Eleventh Ave., New York, N. Y. Escalators. Booklet, 32 pp. 8½ x 11 ins. Illustrated. A valua-ble work on an important item of equipment.

FIREPROOFING

Concrete Engineering Co., Omaha, Nebr. "Handbook of Fireproof Construction." Booklet, 53 pp., 8½ x 11 ins. Valuable work on methods of fireproofing.

FIREPROOFING-Continued

Genfire Steel Company, Youngstown, Ohio. Fireproofing Handbook, 8½ x 11 ins. 32 pp. Illustrated. Gives methods of construction, specifications, data on Herringbone metal lath. steel, tile, Trussit solid partitions, steel joists. Self-Sentering formless concrete construction.

Part Two

- North Western Expanded Metal Co., 407 South Dearborn St., Chicago. A. I. A. Sample Book. Bound volume, 81/2 x 11 ins. Contains actual samples of several materials and complete data regard-ing their use ing their use.

FLOOR HARDENERS (CHEMICAL)

- Master Builders Co., Cleveland, Ohio. Concrete Floor Treatment. File, 50 pp. Data on Securing hard-
- ened dustproof concrete. Concrete Floor Treatments-Specification Manual. Booklet, 23 pp., 8½ x 11 ins. Illustrated. Valuable work on an important pp., 81/2 subject.
- Someborn Sons, Inc., L., 116 Fifth Ave., New York, N. Y. Lapidolith, the liquid chemical hardener. Complete sets of speci-fications for every building type in which concrete floors are used, with descriptions and results of tests.


FLOORS-STRUCTURAL

- Truscon Steel Co., Youngstown, Ohio. Truscon Floretyle Construction. Booklet. 8½ x 11 ins. 16 pp. Illustrations of actual jobs under construction. Lists of prop-erties and information on proper construction. Proper method of handling and tables of safe loads.
- Structural Gypsum Corporation, Linden, N. J. Gypsteel Pre-cast Fireproof Floors. Booklet, 36 pp., 8½ x 11 ins. Illustrated. Data on flooring.

FLOORING

- Armstrong Cork Co. (Linoleum Division), Lancaster, Pa. Armstrong's Linoleum Floors. Catalog. 8½ x 11 ins. 40 pp. Color plates. A technical treatise on linoleum; including table of gauges and weights and specifications for installing lino-leum floors.
- Jeum Hoors.
 Armstrong's Linoleum Pattern Book, 1927. Catalog. 3½ x 6 ins. 272 pp. Color Plates. Reproduction in color of all patterns of linoleum and cork carpet in the Armstrong line.
 Quality Sample Book. 3½ x 5¼ ins. Showing all gauges and thicknesses in the Armstrong line of linoleums.
 Linoleum Layer's Handbook. 5 x 7 ins. 32 pp. Instructions for linoleum avers and others interested in learning most satisfactory methods of laying and taking care of linoleum.
 Enduring Floors of Good Taste. Booklet. 6 x 9 ins. 48 pp. Illustrated in color. Explains use of linoleum for offices, stores, etc., with reproductions in color of suitable patterns, also specifications and instructions for laying.
 Iabon Company. Geo. W., Nicetown, Philadelphia, Pa.
- Blabon Company, Geo. W., Nicetown, Philadelphia, Pa. Planning the Color Schemes for your Home. Brochure illus-trated in color; 36 pp., 7½ x 10½ ins. Gives excellent sug-gestions for use of color in flooring for houses and apartments. Handy Quality Sample Folder of Linoleums. Gives actual sam-ples of "Battleship Linoleum," cork carpet, "Feltex," etc.
- ples of Battlesnip Linoleum, cork carpet, Feitex, etc. Blabon's Linoleum. Booklet illustrated in color; 128 pp., 3½ x 8½ ins. Gives patterns of a large number of linoleums. Blabon's Plain Linoleum and Cork Carpet. Gives quality sam-ples, 3 x 6 ins. of various types of floor coverings.
- Bonded Floors Company, Inc., 1421 Chestnut St., Philadelphia, Pa. A series of booklets, with full color inserts showing standard colors and designs. Each booklet describes a resilient floor material as follows:
- Battleship Linoleum. Explains the advantages and uses of this durable, economical material.
- Marble-ized (Cork Composition) Tile. Complete information on cork-composition marble-ized tile and many artistic effects obtainable with it.
- Treadlite (Cork Composition) Tile. Shows a variety of colors and patterns of this adaptable cork composition flooring.
- Natural Cork Tile. Description and color plates of this super-quiet, resilient floor.
- Resilient Floors in Schools. Resilient Floors in Stores. Resilient Floors in Hospitals. Resilient Floors in Offices. Resilient Floors in Apartments and Hotels. Booklets, 8 pp., 8½ x 11 ins. Illustrated.
- Specifications for Resilient Floors. Leather bound booklet, 48 pp., 8½ x 11 ins. Illustrated. Practical working specifications for installing battleship linoleum, cork composition tile and cork tile.
- Carter Bloxonend Flooring Co., Keith & Perry Bldg., Kansas City, Mo
- Bloxonend Flooring. Booklet. 33/ x 63/ ins. 20 pp. Illustrated. Describes uses and adaptability of Bloxonend Flooring to con-crete, wood or steel construction, and advantages over loose crete, wood wood blocks.
- File Folder. 9% x 11% ins. For use in connection with A. I. A. system of filing. Contains detailed information on Bloxonend Flooring in condensed loose-leaf form for specification writer and drafting room. Literature embodied in folder includes standard Specification Sheet covering the use of Bloxonend in general industrial service and Supplementary Specification Sheet No. 1, which gives detailed description and explanation of an approved method for installing Bloxonend in gymnasiums, armorics, drill rooms and similar locations where maximum resiliency is required.

Co-operating with Co-operative apartments



Park Gables, one of seven buildings comprising the Indian Boundary Park Co-operative Apartment Development, Chicago, Ill. Gubbins, McDonnell & Blietz, realtors. Mr. James F. Denson, Architect.


Motor-driven Jennings Vacuum Heating Pump is installed on the return line of the vacuum steam heating system in Park Gables.

inas

N EAR the northern city limits of Chicago, surrounding three sides of a fifteen acre park that once divided the lands of the United States from those of the Chippewa, Ottawa, and Pottawatomie tribes, is the Indian Boundary Park Co-operative Apartment Development. 151

When completed, this project will comprise seven large apartment buildings, containing 327 co-operative homes in one of Chicago's exclusive residential neighborhoods.

A Jennings Vacuum Heating Pump is installed on the heating systems. By helping the radiation respond quickly to varying heating demands, this pump contributes to the comfort of the owner occupants. By enabling the heating systems to serve with substantial savings in boiler fuel, it also is co-operating with the owners in keeping operation within the estimated budget.



12 WILSON ROAD, SOUTH NORWALK

SELECTED LIST OF MANUFACTURERS' PUBLICATIONS—Continued from page 150

FLOORING -Continued

- Thomas Moulding Floor Co., 165 W. Wacker Drive, Chicago. Better Floors. Folder. 4 pp. 11¼ x 13¼ ins. Illustrated. Floors for office, administration and municipal buildings.
- Better School Floors. Folder, 4 pp., 111/4 x 133/4 ins. Illustrated. Characteristics, Specifications and Uses. Brochure. 16 pp. 111/4 x 133/4 ins. Illustrated. Data on floors.
- Structural Gypsum Corporation, Linden, N. J. Gypsteel Pre-cast Fireproof Floors. Booklet, 36 pp., 8½ x 11 ins. Illustrated. Data on floorings.
- ins. Illustrated. Data on floorings.
 U. S. Gypsum Co., Chicago.
 Pyrobar Floor Tile. Folder. 8½ x 11 ins. Illustrated. Data on building floors of hollow tile and tables on floor loading.
 United States Quarry Tile Co., Parkersburg, W. Va.
 Quarry Tiles for Floors. Booklet, 119 pp., 8½ x 11 ins. Illustrated. General catalog. Details of patterns and trim for floors. Art Portfolio of Floor Designs. 9¼ x 12¼ ins. Illustrated in colors. Patterns of quarry tiles for floors.
 U. S. Rubber Co., 1790 Broadway, New York.
 Period Adaptations for Modern Floors. Brochure. 8 x 11 ins. 60 pp. Richly illustrated. A valuable work on the use of rubber tile for flooring in interiors of different historic styles.

FURNITURE

- American Seating Co., 14 E. Jackson Blvd., Chicago, Ill. Ars Ecclesiastica Booklet. 6 x 9 ins. 48 pp. Illustrations of church fitments in carved wood. Theatre Chairs. Booklet. 6 x 9 ins. 48 pp. Illustrations of theater chairs.
- Kittinger Co., 1893 Elmwood Ave., Buffalo, N. Y. Kittinger Club & Hotel Furniture. Booklet. 20 pp. 61/4 x 91/2 ins. Illustrated. Deals with fine line of furniture for hotels, clubs, institutions, schools, etc.
 - Kittinger Club and Hotel Furniture. Booklet. 20 pp. 6 x 9 ins. Illustrated. Data on furniture for hotels and clubs.
- A Catalog of Kittinger Furniture. Booklet, 78 pp., 14 x 11 ins. Illustrated. General Catalog.
- McKinney Mfg. Co., Pittsburgh. Forethought Furniture Plans. Sheets, 6¼ x 9 ins., drawn to ¼-inch scale. An ingenious device for determining furniture arrangement.
- New York Galleries, Madison Avenue and 48th Street, New York. A group of Distinguished Interiors. Brochure, 4 pp., 834 x 1134 ins. Filled with valuable illustrations.

GARAGES

- Ramp Buildings Corporation, 21 East 40th St., New York. Building Garages for Profitable Operation. Booklet. 8½ x 11 ins. 16 pp. Illustrated. Discusses the need for modern mid-city parking garages, and describes the d'Humy Motoramp system of design, on the basis of its superior space economy and fea-tures of operating convenience. Gives cost analyses of garages of different sizes, and calculates probable earnings. Garage Design Data Series of informal building income in here.
 - Garage Design Data. Series of informal bulletins issued in loose-leaf form, with monthly supplements.

GLASS CONSTRUCTION

- LASS CONSTRUCTION
 Adamson Flat Glass Co., Clarksburg, W. Va. Quality and Dependability. Folder, 2 pp., 8½ x 11 ins. Illustrated. Data in the company's product.
 Libbey-Owens Sheet Glass Co., Toledo, Ohio. Flat Glass. Brochure, 11 pp., 5½ x 7½ ins. Illustrated. History of manufacture of flat, clear, sheet glass.
 Mississippi Wire Glass Co., 220 Fifth Ave., New York. Mississippi Wire Glass. Catalog. 3½ x 8½ ins. 32 pp. Illustrated. Covers the complete line.

GREENHOUSES

William H. Lutton Company, 267 Kearney Ave., Jersey City, N. J. Greenhouses of Quality. Booklet, 50 pp., 8½ x 11 ins. Illus-trated. Conservatories making use of Lutton Patented Gal-vanized Steel V-Bar.

HARDWARE

- P. & F. Corbin, New Britain, Conn. Early English and Colonial Hardware. Brochure, 8½ x 11 ins. An important illustrated work on this type of hardware.
- Locks and Builders' Hardware. Bound Volume, 486 pp., $8\frac{1}{2} \ge 11$ ins. An exhaustive, splendidly prepared volume. Colonial and Early English Hardware. Booklet, 48 pp. $8\frac{1}{2} \ge 11$ ins. Illustrated. Data on hardware for houses in these styles.
- Cutler Mail Chute Company, Rochester, N. Y. Cutler Mail Chute Model F. Booklet. 4 x 9¼ ins. 8 pp. Illus-trated.

- McKinney Mfg. Co., Pittsburgh. Forged Iron by McKinney. Booklet. 6 x 9 ins. Illustrated. Deals with an excellent line of builders' hardware. Forged Lanterns by McKinney. Brochure, 6 x 9 ins. Illustrated. Describes a fine assortment of lanterns for various uses.
- Richards-Wilcox Mfg. Co., Aurora, Ill. Distinctive Garage Door Hardware. Booklet, 8½ x 11 ins. 6 Illustrated. Complete information accompanied by data illustrations on different kinds of garage door hardware. data and Distinctive Elevator Door Hardware. Booklet, 89 pp., 16 x 101/2 ins. Illustrated.
- Russell & Erwin Mfg. Co., New Britain, Conn. Hardware for the Home. Booklet, 24 pp., 3½ x 6 ins. Deals with residence hardware.

HARDWARE-Continued

- Door Closer Booklet. Brochure, 16 pp., 3½ x 6 ins. Data on a valuable detail. Garage Hardware Booklet, 12 pp., 3½ x 6 ins. Hardware intended for garage use. Famous Homes of New England. Series of folders on old homes and hardware in style of each.

HEATING EQUIPMENT

- American Blower Co., 6004 Russell St., Detroit. Heating and Ventilating Utilities. A binder containing a large number of valuable publications, each 8½ x 11 ins., on these important subjects.
- andrer of valuable publications, each 8½ x 11 ins., on these important subjects.
 American Radiator Company, The, 40 West 40th St., N. Y. C. Ideal Boilers for Oil Burning. Catalog 5½ x 8½ ins. 36 pp. Illustrated in 4 colors. Describing a line of Heating Boilers especially adapted to use with Oil Burners.
 Corto-The Radiator Classic. Brochure, 5½ x 8½ ins. 16 pp. Illustrated. A brochure on a space-saving radiator of beauty and high efficiency.
 Ideal Arcola Radiator Warmth. Brochure, 6¼ x 9½ ins. Illustrated. Describes a central all-on-one-floor heating plant with radiators for small residences, stores, and offices.
 How Shall I Heat My Home? Brochure, 16 pp., 5¼ x 8½ ins. Illustrated. Full data on heating and hot water supply.
 New American Radiator Products. Booklet, 44 pp., 5 x 734 ins. Illustrated. Complete line of heating products.
 A New Heating Problem. Brilliantly Solved. Broadside. 4 pp. 103/4 x 15 ins. Illustrated. Data on the IN-AIRID invisible air valve.

- Valve. In-Airid, the Invisible Air Valve. Folder. 8 pp. 3½ x 6 ins. Illustrated. Data on a valuable detail of heating. The 999 ARCO Packless Radiator Valve. Folder. 8 pp. 3½ x 6 ins. Illustrated.
- James B. Clow & Sons, 534 S. Franklin St., Chicago. Clow Gasteam Vented Heating System. Brochure, 24 pp. 8½ x 11 ins. Illustrated. Deals with a valuable form of heating equipment for using gas.
- C. A. Dunham Company, 450 East Ohio St., Chicago, Ill. Dunham Radiator Trap. Bulletin 101, 8 x 11 ins. 12 pp. Illus-trated. Explains working of this detail of heating apparatus.
- Dunham Packless Radiator Valves. Bulletin 104, 8 x 11 ins. 8 pp. Illustrated. A valuable brochure on valves. Dunham Return Heating System. Bulletin 109. 8 x 11 ins. Illus-trated. Covers the use of heating apparatus of this kind. Dunham. Vacuum Heating System. Bulletin 110. 8 x 11 ins. 12 pp. Illustrated.
- The Dunham Differential Vacuum Heating System. Bulletin 114. Brochure. 8 pp. 8 x 11 ins. Illustrated. Deals with heating for small buildings.
- The Dunham Differential Vacuum Heating System. Bulletin 115. Brochure. 12 pp. 8 x 11 ins. Illustrated. Deals with heating for large buildings.
- Excelso Products Corporation, 119 Clinton St., Buffalo, N. Y. Excelso Water Heater. Booklet. 12 pp. 3 x 6 ins. Illustrated. Describing the new Excelso method of generating domestic hot water in connection with heating boilers. (Firepot Coil eliminated.)

The Fulton Sylphon Company, Knoxville, Tenn. Sylphon Temperature Regulators. Illustrated brochures, 8½ x 11 ins., dealing with general architectural and industrial appli-cations; also specifically with applications of special instruments. Sylphon Heating Specialties. Catalog No. 200. 192 pp. $3\frac{1}{2} \ge 6\frac{3}{4}$ ins. Important data on heating.

S. T. Johnson Co., Oakland, Calif.
 Bulletin No. 4A. Brochure. 8 pp., 8½ x 11 ins. Illustrated. Data on different kinds of oil-burning apparatus.
 Bulletin No. 31. Brochure. 8 pp. 8½ x 11 ins. Illustrated. Deals with Johnson Rotary Burner With Full Automatic Control.

- Kewanee Boiler Corporation, Kewanee, Ill. Kewanee on the Job. Catalog. 8½ x 11 ins. 80 pp. Illustrated. Showing installations of Kewanee boilers, water heaters, radi-ators, etc.
- Catalog No. 78. 6 x 9 ins. Illustrated. Describes Kewanee Fire-box Boilers with specifications and setting plans. Catalog No. 79. 6 x 9 ins. Illustrated. Describes Kewanee power boilers and smokeless tubular boilers with specifications.
- May Oil Burner Corp., Baltimore, Md. Adventures in Comfort. Booklet. 24 pp. 6 x 9 ins. Illustrated. Non-technical data on oil as fuel.
- Taking the Quest out of the Question. Brochure. 16 pp. 6 x 9 ins. Illustrated. For home owners interested in oil as fuel.
- McQuay Radiator Corporation, 35 East Wacker Drive, Chicago, Ill. McQuay Visible Type Cabinet Heater. Booklet. 3 pp. 8½ x 11 ins. Illustrated. Cabinets and radiators adaptable to decorative schemes.
- McQuay Concealed Radiators. Brochure. 3 pp. 8½ x 11 ins. Illustrated.
- Illustrated. McQuay Unit Heater. Booklet. 8 pp. 8½ x 11 ins. Illustrated. Gives specifications and radiator capacities. Milwaukee Valve Co., Milwaukee, Wis. MILVACO Vacuum & Vapor Heating System. Nine 4-p. bulle-tins, 8½ x 11 ins. Illustrated. Important data on heating. MILVACO Vacuum & Vapor Heating Specialties. Nine 4-p. bulletins. 8½ x 11 ins. Illustrated. Deal with a valuable line of specialties used in heating. Modine Mfg. Company, Racine, Wis. Thermodine Unit Heater. Brochure. 24 pp. 8½ x 11 ins. Illus-trated. Apparatus for industrial heating and drying.





SYLPHON PACKLESS EXPANSION JOINTS ARE STEAM TIGHT and FREE FROM JAMMING RISK

Eliminate Story Height Space Wasting "Expansion Loops"

THE dependable Sylphon Bellows as the heart of the Sylphon Packless Expansion Joint provides a continuous yet flexible barrier to steam escape. The Sylphon Packless Expansion Joint easily installed in the vertical riser, allows absolutely no leakage, and operates for years without attention.

It obviates the use of packed or "sliding sleeve" expansion joints almost impossible to repack in the case of a riser concealed in furring.



Far Superior to Joints Stuffed With Commercial Packing

ENDORSED by architects, engineers and contractors, Sylphon Packless Expansion Joints are giving perfect satisfaction in many structures. They make for heating efficiency, save fuel and repair costs. Let us send you details of notable installations, and complete data, sizes, prices and shipping weights.

Your request for information implies no obligation on your part. Correspondence relative to any Sylphon Temperature or Pressure Control Specialty will be welcome. Write for Bulletin F J 100.

SELECTED LIST OF MANUFACTURERS' PUBLICATIONS—Continued from page 152

HEATING EQUIPMENT-Continued

- Thermodine Cabinet Heater. Booklet. 12 pp. 81/2 x 11 ins. trated. Cabinet heaters for buildings of different kinds. Illus-
- Nash Engineering Company, South Norwalk, Conn. No. 37. Devoted to Jennings Hytor Return Line Vacuum Heat-ing Pumps, electrically driven, and supplied in standard sizes up to 300,000 square feet equivalent direct radiation.
 - No. 16. Dealing with Jennings Hytor Air Line Heating Pumps. No. 17. Describing Jennings Hytor Condensation Pumps, sizes up to 70,000 square feet equivalent direct radiation.
 - to. 25. Illustrating Jennings Return Line Vacuum Heating Pumps. Size M, for equivalent direct radiation up to 5,000 square feet. No
- National Radiator Corporation, Johnstown, Pa. Aero Radiators; Beauty and Worth. Catalog 34. Booklet. 6 x 9 ins., 20 pp., describing and illustrating radiators and accessories. Six Great Companies Unite to Form a Great Corporation. Book-let, 27 pp., 8½ x 10½ ins. Illustrated. Valuable data on heating.
- Heating Homes the Modern Way. Booklet, 81/2 x 113/4 ins. Illus-trated. Data on the Petro Burner.
- Residence Oil Burning Equipment. Brochure, 6 pp., 8½ x 11 ins. Illustrated. Data regarding Petro Burner in a bulletin ap-proved by Investigating Committee of Architects and Engineers. Oil Heating Institute, 420 Madison Ave., New York. What about the Supply of Oil Fuel? Booklet, 16 pp., 5½ x 8 ins. Illustrated.
- Petroleum Heat & Power Co., 511 Fifth Avenue, New York. Petro Mechanical Oil Burner & Air Register. Booklet, 23 pp., 8½ x 11 ins. Illustrated. Data on industrial installations of Petro Burners.
- Present Accepted Practice in Domestic Oil Burners. Fo 4 pp., 8½ x 11 ins. Illustrated. A reprint from Heating Ventilating Magazine. Folder
- Ventilating Magazine.
 arco Company, Inc., 183 Madison Ave., New York City, N. Y.
 Steam Heating Specialties. Booklet, 6 pp., 6 x 9 ins. Illustrated. Data on Sarco Packless Supply Valves and Radiator Traps for vacuum and vapor heating systems.
 Equipment Steam Traps and Temperature Regulations. Booklet, 6 pp., 6 x 9 ins. Illustrated. Deals with Sarco Steam Traps for hospital, laundry and kitchen fixtures and the Sarco Self-contained Temperature Regulation for hot water service tanks.
 E Stutement MagaZine.
- B. F. Sturtevant Company, Hyde Park, Boston, Mass. Tempervane Heating Units, Catalog 363. Booklet, 44 pp., 8½ x 11 ins. Illustrated. Data on "Heating Every Corner with Maximum Economy."
- Trane Co., The, La Crosse, Wis. Bulletin 14. 16 pp. 8½ x 105% ins. Covers the complete line of Trane Heating Specialties, including Trane Bellows Traps, and Trane Bellows Packless Valves.
- Bulletin 20. 24 pp. 8½ x 10% ins. Explains in detail the opera-tion and construction of Trane Condensation. Vacuum, Booster, Circulating, and similar pumps. How to Cut Heating Costs. Booklet, 18 pp., 8½ x 11 ins. Illus-
- trated.

HOSPITAL EQUIPMENT

- HOSPITAL EQUIPMENT
 The Frink Co., Inc., 24th St. and Tenth Ave., New York City. Catalog 426. 7 x 10 ins. 16 pp. A booklet illustrated with pho-tographs and drawings, showing the types of light for use in hospitals, as operating table reflectors, linolite and multilite concentrators, ward reflectors, bed lights and microscopic reflectors, giving sizes and dimensions, explaining their par-ticular fitness for special uses.
 Holophane Company, 342 Madison Avenue, New York. Lighting Specific for Hospitals. Booklet, 29 pp. 8½ x 11 ins. Illustrated.

- The International Nickel Company, 67 Wall St., New York, N. Y. Hospital Applications of Monel Metal. Booklet. 8½ x 11½ ins. 16 pp. Illustrated. Gives types of equipment in which Monel Metal is used, reasons for its adoption, with sources of such equipment.
- The Pick-Barth Companies, Chicago and New York. Some Thoughts About Hospital Food Service Equipment. Book-let, 21 pp., 7½ x 9¼ ins. Valuable data on an important subject.
- Wilmot Castle Company, Rochester, N. Y. Sterilizer Equipment for Hospitals. Book, 76 pp., 8½ x 11 ins. Illustrated. Gives important and complete data on steriliza-tion of utensils and water, information on dressings, etc.
- Sterilizer Specifications. Brochure, 12 pp., 8½ x 11 ins. Prac-tical specifications for use of architects and contractors. Architects' Data Sheets. Booklet, 16 pp., 8½ x 11 ins. Illus-trated. Information on piping, venting, valving and wiring for hospital sterilizer installations.
- Hospital Sterilizing Technique. Five booklets. 8 to 16 pp. $6 \ge 9$ ins. Illustrated. Deals specifically with sterilizing instruments, dressings, utensils, water, and rubber gloves.

HOTEL EQUIPMENT

Pick & Company, Albert, 208 West Randolph St., Chicago, Ill. Some Thoughts on Furnishing a Hotel. Booklet. 7½ x 9 ins. Data on complete outfitting of hotels.

INCINERATORS

Home Incinerator Co., Milwaukee, Wis. The Decent Way. Burn it with Gas. Brochure, 30 pp., 5¼ x 7¼ ins. inside. Illustrated. Incinerator sanitation equipment for residence use.

INCINERATORS-Continued

- A. I. A. File, 12 pp., 834 x 1034 ins. inside. Suggestions for architect on incineration, showing installation and equipment. Specialized Home Comforts Service Plan Book. 40 pp., 834 x 11 ins. inside, illustrated. A complete outline of the many ad-vantages of incineration.
- lue Star Standards in Home Building. 16 pp., 5½ x 8½ ins. inside. Illustrated, explaining fully the Blue Star principles, covering heat, incineration, refrigeration, etc. Blue Star
- covering heat, incineration, refrigeration, etc.
 Cerner Incinerator Company, 715 E. Water St., Milwaukee, Wis.
 Incinerators (Chimney-fed). Catalog No. 15 (Architect and Builders' Edition). Size 8½ x 11 ins. 16 pp. Illustrated. De-scribes principles and design of Kernerator Chimney-fed Incin-erators for residences, apartments, hospitals, schools, apartment hotels, clubs and other buildings. Shows all standard models and gives general information and working data.
 Sanitary Elimination of Household Waste, booklet, 4 x 9 ins. 16 pp. Illustrated. Gives complete information on the Ker-nerator for residences.
- Garbage and Waste Disposal for Apartment Buildings, folder, 8% x 11 ins. 16 pp. Illustrated. Describes principle and de-sign of Kernerator-Chinney-fed Incinerator for apartments and gives list of buildings where it has been installed.
- Sanitary Disposal of Waste in Hospitals. Booklet, 4 x 9 ins. 12 pp. Illustrated. Shows how this necessary part of hospital service is taken care of with the Kernerator. Gives list of hospitals where installed.
- The Kernerator (Chimney-fed) Booklet. Catalog No. 17. 20 pp. 8½ x 11 ins. Illustrated. Data on a valuable detail of equipment.

INSULATING LUMBER

Masonite Corporation, 111 West Washington St., Chicago, Ill. Booklet, 12 pp., 8½ x 11 ins. Illustrated. Gives complete speci-fications for use of insulating lumber and details of construction involving its IISP

INSULATION

- Armstrong Cork & Insulation Co., Pittsburgh, Pa.
 The Insulation of Roofs with Armstrong's Corkboard. Booklet. Illustrated. 7½ x 10½ ins. 32 pp. Discusses means of insulating roofs of manufacturing or commercial structures.
 Insulation of Roofs to Prevent Condensation. Illustrated booklet. 7½ x 10½ ins. 36 pp. Gives full data on valuable line of roof insulation.
- Filing Folder for Pipe Covering Data. Made in accordance with A. I. A. rules. A. rules.
- "The Cork Lined House Makes a Comfortable Home." 5 x 7 ins. Illustrated.
- Armstrong's Corkboard. Insulation for Walls and Roofs of Build-ings. Booklet, 66 pp., 9½ x 1134 ins. Illustrates and describes use of insulation for structural purposes.
- Cabot, Inc., Samuel, Boston, Mass. Cabot's Insulating Quilt. Booklet. 7½ x 10½ ins. 24 pp. Illus-trated. Deals with a valuable type of insulation.
- Structural Gypsum Corporation, Linden, N. J. Heat Insulation Value of Gypsteel. Folder, 4 pp., 8½ x 11 ins. Brochure, by Charles L. Norton, of M. I. T.

JOISTS

- Bates Expanded Steel Truss Co., East Chicago, Ind. Catalog No. 4. Booklet, 32 pp., 8½ x 11 ins. Illustrated. Gives details of truss construction with loading tables and specifica-
- Genfire Steel Company, Youngstown, Ohio. Steel Joists. 8½ x 11 ins. 32 pp. A. I. A. File Number 13G. Illustrated. Complete data on T-Bar and Plate-Girder joists, including construction details and specifications.

KITCHEN EOUIPMENT

- The International Nickel Company, 67 Wall St., New York, N. Y. Hotels, restaurants and Cafeteria Applications of Monel Metal. Booklet. 8½ x 11 ins. 32 pp. Illustrated. Gives types of equipment in which Monel Metal is used, with service data and sources of equipment.
- Pick & Company, Albert, 208 W. Randolph St., Chicago, Ill. School Cafeteria Portfolio. 17 x 11 ins. 44 pp. Illustrated. An exhaustive study of the problems of school feeding, with copious illustrations and blue prints. Very valuable to the architect.
- School Cafeterias. Booklet. $9 \ge 6$ ins. Illustrated. The design and equipment of school cafeterias with photographs of in-stallation and plans for standardized outfits.

LABORATORY EOUIPMENT

- Alberene Stone Co., 153 West 23rd Street, New York City. Booklet 834 x 111/4 ins., 26 pp. Stone for laboratory equipment, shower partitions, stair treads, etc.
- Duriron Company, Dayton, Ohio. Duriron Acid, Alkali and Rust-proof Drain Pipe and Fittings. Booklet, 8½ x 11 ins., 20 pp. Full details regarding a valuable form of piping.

LANTERNS

- Todhunter, Arthur, 119 E. 57th St., New York. Hand Wrought Lanterns. Booklet. 5¼ x 6¼ ins. 20 pp. Illus-trated in Black and White. With price list. Lanterns appro-priate for exterior and interior use, designed from old models and meeting the requirements of modern lighting.

Home of Mr. Earle W. Vinnedge, Wyoming, Ohio, insulated with 1½ inches Armstrong's Corkboard on the walls and 2 inches on the roof.

Gas Bill 42% Less in this CORK-lined House

I T is not at all unusual for a home owner to find, after he has lined his new home with Armstrong's Corkboard, that the added comfort and the fuel saving are even greater than he had been led to expect. The following letter from Mr. Earle W. Vinnedge, of Wyoming, Ohio, is a typical illustration: "The deciding factor in my choice of your

"The deciding factor in my choice of your corkboard was the anticipated saving of fuel during the winter months. At the time of our discussion as to its merits, you advised that I could reasonably expect saving of about 35% in fuel costs, providing the proper type of heater was installed. This saving has been actually much greater than estimated and I find that my first winter's results represent a saving of about 42% over the average fuel used for an uninsulated house the size of mine. These results have been obtained from the Commercial Department of the Union Gas & Electric Company of Cincinnati.

"My home has been made more comfortable to live in both summer and winter and all of your statements, which were considered somewhat extravagant, have more than proved themselves."

If you haven't a copy of Armstrong's catalog and specification book in your files, send for one at once. It contains much valuable data on the use and performance of Armstrong's Corkboard in residence construction. Address Armstrong Cork & Insulation Company, 132 Twenty-fourth Street, Pittsburgh, Pa.; McGill Building, Montreal; 11 Brant Street, Toronto 2.

Armstrong's Corkboard Insulation

= for the Roofs of All Kinds of Buildings =

SELECTED LIST OF MANUFACTURERS' PUBLICATIONS—Continued from page 154

LATH. METAL AND REINFORCING

ATH, METAL AND REINFORCING
 Genfire Steel Company, Youngstown, Ohio. Herringbone Metal Lath Handbook. 8½ x 11 ins. 32 pp. Illustrated. Standard specifications for Cement Stucco on Herringbone. Rigid Metal Lath and interior plastering.
 National Steel Fabric Co., Pittsburgh. Better Walls for Better Homes. Brochure. 16 pp. 734 x 1134 ins. Illustrated. Metal lath, particularly for residences.
 Steeltex for Floors. Booklet. 24 pp. 8½ x 11 ins. Illustrated. Combined reinforcing and form for concrete or gypsum floors and roofs.

Combined reinforcing and form for contrast, and roofs. Steeltex Data Sheet No. 1. Folder, 8 pp. 8½ x 11 ins. Illus-trated. Steeltex for floors on steel joists with round top chords. Steeltex Data Sheet No. 2. Folder, 8 pp. 8½ x 11 ins. Illus-trated. Steeltex for floors on steel joists with flat top flanges. Steeltex Data Sheet No. 3. Folder. 8 pp. 8½ x 11 ins. Illus-trated. Steeltex for folders on wood joists. Northwestern Expanded Metal Co., 1234 Old Colony Building, Chicago, Ill.

Steeltex Data Sheet No. 3. Folder. o pp. 0% x 11 ms. Indstanted.
Steeltex for folders on wood joists.
Northwestern Expanded Metal Co., 1234 Old Colony Building, Chicago, Ill.
Northwestern Expanded Metal Products. Booklet, 8% x 1034 ins., 20 pp. Fully illustrated, and describes different products of this company, such as Kno-burn metal lath, 20th Century Corrugated. Plasta-saver and longspan lath channels, etc.
Longspan ¼-inch Rib Lath. Folder 4 pp., 8% x 11 ins. Illustrated. Deals with a new type of V-Rib expanded metal.
A. I. A. Sample Book. Bound volume, 8% x 11 ins. Contains actual samples of several materials and complete data regarding their use.
Norwest Metal Lath. Folder. 8% x 11 ins. Illustrated. Data on Flat Rib Lath.
Truscon Steel Company, Youngstown, Ohio.
Truscon ¼-inch Hy-Rib for Roofs, Floors and Walls. Booklet, 8% x 11 ins., illustrating Truscon ¾-inch Hy-Rib as used in industrial buildings. Plates of typical construction. Progressive steps of construction. Specification and load tables.

LAUNDRY CHUTES

The Pfaudler Company, 217 Cutler Building, Rochester, N. Y. Pfaudler Glass-Lined Steel Laundry Chutes. Booklet, 5½ x 73% ins. 16 pp. Illustrated. A beautifully printed brochure de-scribing in detail with architects' specifications THE PFAUD-LER GLASS LINED STEEL LAUNDRY CHUTES. Contains views of installations and list of representative examples.

LAUNDRY MACHINERY

American Laundry Machinery Co., Norwood Station, Cincinnati, Ohio. Functions of the Hotel and Hospital Laundry. Brochure, 8 pp., 8½ x 11 ins. Valuable data regarding an important subject.

LIBRARY EQUIPMENT

- Art Metal Construction Co., Jamestown, N. Y. Planning the Library for Protection and Service. Brochure. 52 pp. 8½ x 11 ins. Illustrated. Deals with library fittings of different kinds. Library Bureau Division, Remington Rand, N. Tonawanda, N. Y. Like Stepping into a Story Book. Booklet. 24 pp. 9 x 12 ins. Deals with equipment of Los Angeles Public Library.

LIGHTING EQUIPMENT

- IGHTING EQUIPMENT
 The Frink Co., Inc., 24th St. and 10th Ave., New York City. Catalog 415, 8½ x 11 ins. 46 pp. Photographs and scaled cross-sections. Specialized bank lighting, screen and partition re-flectors, double and single desk reflectors and Polaralite Signs.
 Holophane Company, Inc., 342 Madison Ave., New York. The Lighting of Schools; A Guide to Good Practice. Booklet, 24 pp. 8½ x 11 ins. Illustrated. Lighting Specifications for Hospitals. Brochure, 30 pp. 8½ x 11 ins. Illustrated.
 Industrial Lighting. Bulletin 448A. Booklet, 24 pp. 8½ x 11 ins. Illustrated.

Industrial Lighting. Bulletin 448A. Booklet, 24 pp. 8½ x 11 ins. Illustrated.
Holophane Catalog. Booklet, 48 pp. 8½ x 11 ins. Combination catalog and engineering data book.
The Lighting of Schools. A Guide to Good Practice. Booklet. 24 pp. 8½ x 11 ins. Illustrated.
Smyser-Royer Co., 1700 Walnut Street, Philadelphia. Catalog "J" on Exterior Lighting Fixtures. Brochure, illus-trated, giving data on over 300 designs of standards, lanterns and brackets of bronze or cast iron.
Todhunter, 119 East 57th St., New York.
Lighting Fixtures, Lamps and Candlesticks. 24 pp. 8½ x 11 ins. Illustrated. Fine assortment of lighting accessories.

LUMBER

National Lumber Mfrs. Assn., Washington, D. C. Use of Lumber on the Farm. Booklet, 38 pp., 8½ x 11 ins. Illustrated.

MAIL CHUTES

Cutler Mail Chute Company, Rorchester, N. Y. Cutler Mail Chute Model F. Booklet. 4 x 9¼ ins. 8 pp. Illustrated.

MANTELS

Arthur Todhunter, 119 E. 57th St., New York, N. Y. Georgian Mantels. New Booklet. 24 pp., 5½ x 6½ ins. A fully illustrated brochure on eighteenth century mantels. Folders give prices of mantels and illustrations and prices of fireplace equipment.

MARBLE

The Georgia Marble Company, Tate, Ga., New York Office, 1328 Broadway

Broadway.
Why Georgia Marble is Better. Booklet. 3½ x 6 ins. Gives analysis, physical qualities, comparison of absorption with granite, opinions of authorities, etc.
Convincing Proof. 3½ x 6 ins. 8 pp. Classified list of buildings and memorials in which Georgia Marble has been used, with names of Architects and Sculptors.

MARBLE-Continued

Hurt Building, Atlanta; Senior High School and Junior College, Muskegon, Mich. Folders, 4 pp. 8½ x 11 ins. Details.

METALS

The International Nickel Company, 67 Wall St., New York, N. Y. The Choice of a Metal. Booklet, 63/4 x 3 ins. 166 pp. Illus-trated. Monel Metal—its qualities, use and commercial forms, briefly described.

MILL WORK-See also Wood

- Curtis Companies Service Bureau, Clinton, Iowa. Architectural Interior and Exterior Woodwork. Standardized Book. 9 x 11½ ins. 240 pp. Illustrated. This is an Architects' Edition of the complete catalog of Curtis Woodwork, as de-signed by Trowbridge & Ackerman. Contains many color Edition of the compared & Ackerman. signed by Trowbridge & Ackerman. plates. Better Built Homes. Vols. XV-XVIII incl. Booklet. 9 x 12 ins. 40 pp. Illustrated. Designs for houses of five to eight rooms, respectively, in several authentic types, by Trowbridge & Ackerman, architects for the Curtis Companies. Curtis Details. Booklet, 19½ x 23½ ins. 20 pp. Illustrated. Complete details of all items of Curtis woodwork, for the use complete details of all items of Curtis woodwork, for the use Curtis Details. 2155 Elston Ave., Chicago, Ill.

- respectively, in several the Curtis Companies.
 Ackerman, architects for the Curtis Companies.
 Curtis Details. Booklet, 19% x 23% ins. 20 pp. Illustrated.
 Complete details of all items of Curtis woodwork, for the use of architects.
 Hartmann-Sanders Company, 2155 Elston Ave., Chicago, Ill.
 Column Catalog, 7% x 10 ins. 48 pp. Illustrated. Contains prices on columns 6 to 36 ins. diameter, various designs and illustrations of columns and installations.
 The Pergola Catalog. 7% x 10 ins. 64 pp. Illustrated. Contains illustrations of pergola hartices, garden furniture in wood and cement, garden accessories.
 Roddis Doors. Brochure, 24 pp., 5% x 8% ins. Illustrated price list of doors for various types of buildings.
 Roddis Doors for Hospitals. Brochure, 15 pp., 8% x 11 ins. Illustrated work on hospital doors.
 Roddis Doors for Hotels. Brochure, 15 pp., 8% x 11 ins. Illustrated work on doors for hotel and apartment buildings
 Clinton Metallic Paint Co., Clinton, N. Y.
 Clinton Mortar Colors. Folder. 8% x 11 ins. 4 pp. Illustrated in colors, gives full information concerning Clinton Mortar Colors. Folder. 8% x 11 ins. 4 pp. Illustrated in colors, gives full information concerning clinton Mortar Colors with specific instructions for using them.

MORTAR AND CEMENT COLORS

Color Card. $6\frac{1}{2}$ x $3\frac{1}{4}$ ins. Illustrates in color the ten shades in which Clinton Mortar Colors are manufactured. Something new in Stucco. Folder, $3\frac{1}{4}$ x 6 ins. An interesting folder on the use of coloring matter for stucco-coated walls.

ORNAMENTAL PLASTER

- JACOBSON & Co., 241 East 44th St., New York.
 A book of Old English Designs. Brochure. 47 plates. 12 x 9 ins. Deals with a fine line of decorative plaster work.
 Architectural and Decorative Ornaments. Cloth bound volume. 183 plates. 9 x 12 ins. 18 plates. Price, \$3.00. A general catalog of fine plaster ornaments.
 Geometrical ceilings. Booklet. 23 plates. 7 x 9 ins. An important work on decorative plaster ceilings.

PAINTS, STAINS, VARNISHES AND WOOD FINISHES

- Cabot, Inc., Samuel, Boston, Mass. Cabot's Creosote Stains. Booklet. 4 x 81/2 ins. 16 pp. Illus-

- Cabot, Inc., Samuel, Boston, Mass.
 Cabot's Creosote Stains. Booklet. 4 x 8% ins. 16 pp. Illustated.
 National Lead Company, 111 Broadway, New York, N. Y.
 Handy Book on Painting. Book, 5% x 3% ins. 100 pp. Gives directions and formulae for painting various surfaces of wood, plaster, metals, etc., both interior and exterior.
 Pater Lambert, Inc., Buffalo, N. Y.
 Pseification Manual for Paint, Varnishing and Enameling. Booklet, 38 pp., 7% x 10% ins. Complete specifications for painting, varnishing and enameling interior and exterior wood, plaster, and metal work.
 Parmer Millams Company, 601 Canal Rd., Cleveland, Oh. 8% x 11 ins. 8 pp. Illustrated. A complete specifications for security the most satisfactory enamel finish on interior and exterior wills and trim. 7, 8% x 11 ins. 12 pp. Illustrated. Thorough discussion, including complete specifications for securing the most satisfactory enamel finish on interior and exterior walls and trim.
 Pater Wall Finish, including texture effects, which are taking the country by storm. Every architect should have one on file.
 Protective Paints for Metal Surfaces. Bulletin No. 4, 8% x 11 ins. 12 pp. Illustrated. An excellent reference book on Flat Wall Finish, including texture effects, which are taking the specifications for security the Metal Surfaces. Bulletin No. 4, 8% x 11 ins. 12 pp. Illustrated. An excellent reference book on Flat Wall Finish. Metal Surfaces. Bulletin No. 4, 8% x 11 ins. 12 pp. Illustrated. An excellent reference book on Flat Wall Finish. Metal Surfaces. Bulletin No. 4, 8% x 11 ins. 12 p



Three Tube Aero Radiator. Grace-ful, and pleasing, it is particularly adaptedtonarrow corridors, and rooms where space is at a premium.

Five Tube Aero Radiator. This modelfinds its field of use in all gen-eral applications: Homes, schools, apartments, offics and everywhere.

HE RADIATOR THAT SET NEW STANDARDS ~~~

Four Tube Aero Radiator. The slender tubes make it charming and efficient; provide the scientifically correct ratio of air space to beating area.



Seven Tube Aero Radiator. A unit with tremendous warming capacity which is used where space limitations will not permit a long radiator.

Aero, the National Radiator, was the first to successfully combine beauty and efficiency, and revolutionized the cast iron radiator industry. what radiators should be. Aero pioneered in standardization, introducing __ in five models __ a type and style for every application.

For more than six years, Aero, the National Radiator, has led the field consistently. Imitated and followed, today it is the only tube type radi-Aero created a new appreciation of ator whose value and dependability have been proven over a period of years in all types of buildings all over the nation. Aero, a National Product, is the National Radiator.



Nine Plants devoted to National Service through these Branch Offices and Warehouses:

 Baltimore, Md. —2600-2622 Matthews St. Chicago, III. —2445 N. Keeler Ave.
 Boston, Mass. —93-97 Oliver St. Lindianapolis, Ind. —431 W. Georgia St. Milwaukee, Wis. —124-130 Jefferson St. Omaha, Neb. —108-112 S. Tenth St. Richmond, Va. —3032 Norfolk St.
 Boston, Mass. —93-97 Oliver St. Indianapolis, Ind. —431 W. Georgia St. New York, N. Y. —55 W. 42nd St. St. Louis, Mo. —1042 Central Industrial Ave.



SELECTED LIST OF MANUFACTURERS' PUBLICATIONS—Continued from page 156

PAPER

A. P. W. Paper Co., Albany, N. Y. "Here's a Towel Built for Its Job." Folder, 8 pp., 4 x 9 ins. Deals with "Onliwon" paper towels.

PARCEL DELIVERY DEVICES

Receivador Sales Company, Grand Rapids, Mich. Architects' Portfolio. Booklet, 12 pp. 8½ x 11 ins. Illustrated. Deals with delivery problems and their solution.

PARTITIONS

- PARTITIONS
 Circle A. Products Corporation, New Castle, Ind.
 Circle A. Partitions Sectional and Movable. Brochure. Illustrated.
 8½ x 11½ ins. 32 pp. Full data regarding an important line of partitions, along with Erection Instructions for partitions of three different types.
 Hauserman Company, E. F., Cleveland, Ohio.
 Hollow Steel Standard Partitions. Various folders, 8½ x 11 ins. Illustrated. Give full data on different types of steel partitions, together with details, elevations and specifications.
 Improved Office Partition Company, 25 Grand St., Elmhurst, L. I. Telesco Partition. Catalog. 8¼ x 11 ins. 14 pp. Illustrated. Shows typical offices laid out with Telesco nartitions. cuts of finished partitions units in various woods. Gives specifications and cuts of buildings using Telesco.
 Detailed Instructions for erecting Telesco Partitions. Booklet. 24 pp. 8½ x 11 lins. Illustrated. Complete instructions, with cuts and drawings, showing how easily Telesco Partition can be erected.
- be erected.
- Richards-Wilcox Mfg. Co., Aurora, Ill. Partitions. Booklet, 7 x 10 ins. 32 pp. Illustrated. Describes complete line of track and hangers for all styles of sliding parallel, accordion and flush door partitions.
- U. S. Gypsum Co., Chicago. Pyrobar Partition and Furring Tile. Booklet. 8½ x 11 ins. 24 pp. Illustrated. Describes use and advantages of hollow tile for inner partitions.

PIPE

- American Brass Company, Waterbury, Conn. Bulletin B-1. Brass Pipe for Water Service. 8½ x 11 ins. 28 pp. Illustrated. Gives schedule of weights and sizes (I.P.S.) of seamless brass and copper pipe, shows typical installations of brass pipe, and gives general discussion of the corrosive effect of water on iron, steel and brass pipe.
- effect of water on iron, steel and brass pipe.
 American Rolling Mill Company, Middletown, Ohio.
 How ARMCO Dredging Products Cut Costs. Booklet, 16 pp., 6 x 9 ins. Data on dredging pipe.
 Clow & Sons, James B., 534 S. Franklin St., Chicago, Ill.
 Catalog "A." 4 x 16½ ins. 700 pp. Illustrated. Shows a full line of steam, gas and water works supplies.
 Cohoes Rolling Mill Company, Cohoes, N. Y.
 Cohoes Pipe Handbook. Booklet, 40 pp., 5 x 7½ ins. Data on wrought iron pipe.
 Duriron Company, Inc. Davton, Ohio.

- Duriron Company, Inc., Dayton, Ohio. Duriron Acid, Alkali, Rust-proof Drain Pipe and Fillings. Book-let, 20 pp., 8½ x 11 ins., illustrated. Important data on a valuable line of pipe.

- lef, 20 pp., 5% x 11 ins., inustrated. Important data on a valuable line of pipe.
 National Tube Co., Frick Building, Pittsburgh, Pa.
 "National" Bulletin No. 2. Corrosion of Hot Water Pipe, 8% x 11 ins. 24 pp. Illustrated. In this bulletin is summed up the most important research dealing with hot water systems. The text matter consists of seven investigations by authorities on this subject.
 "National" Bulletin No. 3. The Protection of Pipe Against Internal Corrosion, 8% x 11 ins. 20 pp. Illustrated. Discusses various causes of corrosion, and details are given of the deactivating and deaerating systems for eliminating or retarding corrosion in hot water supply lines.
 "National" Bulletin No. 25. "National" Pipe in Large Buildings. 8½ x 11 ins. 88 pp. This bulletin contains 254 illustrations of prominent buildings of all types, containing "National" Pipe, and considerable engineering data of value to architects, engineers, etc.
 Modern Welded Pipe. Book of 88 pp. 8½ x 11 ins., profusely illustrated with halftone and line engravings of the important operations in the manufacture of pipe.

PLASTER

- Best Bros. Keene's Cement Co., Medicine Lodge, Kans.
 Information Book. Brochure, 24 pp., 5 x 9 ins. Lists grades of plaster manufactured; gives specifications and uses for plaster.
 Plasterers' Handbook. Booklet, 16 pp., 3½ x 5½ ins. A small manual for use of plasterers.
 Interior Walls Everlasting. Brochure, 20 pp., 6¼ x 9¼ ins. Illustrated. Describes origin of Keene's Cement and views of buildings in which it is used.

PLUMBING EQUIPMENT

- C. F. Church Mfg. Co., Holyoke, Mass. Catalog S. W.-3. Booklet, 95 pp., 734 x 10½ ins. Illustrated. Data on Sani-White and Sani-Black toilet seats.
- Clow & Sons, James B., 534 S. Franklin St., Chicago, Ill. Catalog "M." 91/4 x 12 ins. 184 pp. Illustrated. Shows complete line of plumbing fixtures for Schools, Railroads and Industrial District Schools, Railroads and Industrial line of Plants.

PLUMBING EQUIPMENT-Continued

- Crane Company, 836 S. Michigan Ave., Chicago, Ill.
 Plumbing Suggestions for Home Builders. Catalog. 3 x 6 ins. 80 pp. Illustrated.
 Plumbing Suggestions for Industrial Plants. Catalog. 4 x 6½ ins. 34 pp. Illustrated.
 Planning the Small Bathroom. Booklet. 5 x 8 ins. Discusses planning bathrooms of small dimensions.
- John Douglas Co., Cincinnati, Ohio. Douglas Plumbing Fixtures. Bound Volume. 200 pp. 8½ x 11 ins. Illustrated. General catalog. Another Douglas Achievement. Folder. 4 pp. 8½ x 11 ins. Illustrated. Data on new type of stall. Hospital. Brochure. 60 pp. 8½ x 11 ins. Illustrated. Deals with fixtures for hospitals.
- Duriron Company, Dayton, Ohio. Duriron Acid, Alkali and Rust-Proof Drain Pipe and Fittings. Booklet, 8% x 11 ins., 20 pp. Full details regarding a valuable form of piping.
- Imperial Brass Mfg. Co., 1200 W. Harrison St., Chicago, Ill. Watrous Patent Flush Valves, Duojet Water Closets, Liquid Soap Fixtures, etc. 8½ x 11 ins., 136 pp., loose-leaf catalog, showing roughing-in measurements, etc.
- Maddock's Sons Company, Thomas, Trenton, N. J. Catalog "K." 10% x 7% ins. 242 pp. Illustrated. Complete data on vitreous china plumbing fixtures with brief history of Sani-Pottery.
- Speakman Company, Wilmington, Del.
 Catalog K. Booklet, 150 pp., 8½ x 10% ins. Illustrated. Data on showers and equipment details.
 Trenton Potteries Company, Trenton, N. J. The Blue Book of Plumbing. Bound volume. 181 pp. 8½ x 10½ ins. Illustrated.

PUMPS

- Kewanee Private Utilities Co., 442 Franklin St., Kewanee, Ill. Bulletin E. 734 x 1034 ins. 32 pp. Illustrated. Catalog. Com-plete descriptions, with all necessary data, on Standard Service Pumps, Indian Brand Pneumatic Tanks, and Complete Water Systems, as installed by Kewanee Private Utilities Co.

- Systems, as installed by Kewance Private Utilities Co.
 The Trane Co., LaCrosse, Wis.
 Trane Small Centrifugal Pumps. Booklet. 3¾ x 8 ins. 16 pp. Complete data on an important type of pump.
 Weil Pump Co., 215 W. Superior St., Chicago.
 Pumps. Booklet, 8½ x 11 ins. Illustrated. Individual bulletins with specifications on sewage ejectors, and bilge, house, condensation, booster and boiler feed pumps.
 Ramp Buildings Corporation, 21 East 40th St., New York.
 Building Garages for Profitable Operation. Booklet. 8½ x 11 ins. 16 pp. Illustrated. Discusses the need for modern mid-city, parking garages, and describes the d'Humy Motoramp system of design, on the basis of its superior space economy and features of operating convenience. Gives cost analyses of garages of different sizes, and calculates probable earnings.
 Garage Design Data. Series of informal bulletins issued in loose-leaf form, with monthly supplements.

REFRIGERATION

- The Fulton Syphon Company, Knoxville, Tenn. Temperature Control of Refrigeration Systems. Booklet, 8 1 8½ x 11 ins. Illustrated. Deals with cold storage, chilling water, etc. 8 pp., of

REINFORCED CONCRETE-See also Construction, Concrete

- Genfire Steel Company, Youngstown, Ohio. Self-Centering Handbook. 81/2 x 11 ins. 36 pp. Illustrated. Methods and specifications on reinforced concrete floors, roofs and floors with a combined form and reinforced material.
- Truscon Steel Company, Youngstown, Ohio. Shearing Stresses in Reinforced Concrete Beams. Booklet. 81/2 x Shearing Stresses 11 ins. 12 pp.
- North Western Expanded Metal Company, Chicago, Ill.
 Designing Data. Book. 6 x 9 ins. 96 pp. Illustrated. Covers the use of Econo Expanded Metal for various types of rein-forced concrete construction.
 Longspan ¼-inch Rib Lath. Folder 4 pp., 8½ x 11 ins. Illus-trated. Deals with a new type of V-Rib expanded metal.

ROOFING

- The Barrett Company, 40 Rector St., New York City. Architects' and Engineers' Built-up Roofing Reference Series; Volume IV Roof Drainage System. Brochure. 63 pp. 8½ x 11½ ins. Gives complete data and specifications for many details of roofing.
 Bird & Son, Inc., E. Walpole, Mass. Bird's Roofs. Folder, 16 pp., 3½ x 6 ins. Illustrated. Data of roofing materials.

- roohng materials.
 Heinz Roofing Tile Co., 1925 West Third Avenue, Denver.
 Plymouth-Shingle Tile with Sprocket Hips. Leaflet, 8½ x 11 ins. Illustrated. Shows use of English shingle tile with special hips. Italian Promenade Floor Tile. Folder, 2 pp., 8½ x 11 ins. Illustrated. Floor tiling adapted from that of Davanzati Palace.
 Mission Tile. Leaflet, 8½ x 11 ins. Illustrated. Tile such as are used in Italy and southern California.
 Georgian Tile. Leaflet, 8½ x 11 ins. Illustrated. Tiling as used in old English and French farmhouses.

Exclusive Features found only in the Brunswick Closet Seats



Reinforced Cushion Edge on Brunswick White Seat Makes what has been the weakest part of a sheet-covered seat the strongest!

Hinge on the Whale-bone-ite Seat Makes the hinge of this finest of closet seats as permanent and indestructible as the seat itself.

"HE experience which has made Bruns service, greater value for your money. It of quality, in closet seats, is now applied no matter what type of closet seat you are to other types of seats. The result: con- looking for. Don't accept a substitute for struction features that will give you longer Brunswick Closet Seats.

wick's Whale-bone-ite Seat the standard pays now to consult Brunswick's catalog

ALE-BONE-ITE SEAT

THE BRUNSWICK-BALKE-COLLENDER COMPANY CHICAGO

Albany Atlanta Birmingham Boston

Chicago Dallas Buffalo Charlotte Cincinnati Cleveland

Detroit Denver Harrisburg Des Moines Houston

Kansas City Minneapolis Los Angeles El Paso New Orleans New York Philadelphia San Francisco Pittsburgh Richmond

Tampa Seattle St. Louis

Ottawa Washington Montreal Toronto Havana

If you do not have our catalog, write today for a copy. Address Dept. 320 Seat Department, 623 South Wabash Avenue, Chicago

SELECTED LIST OF MANUFACTURERS' PUBLICATIONS—Continued from page 158

ROOFING—Continued

- Ludowici-Celadon Company, 104 So. Michigan Ave., Chicago, Ill. "Ancient" Tapered Mission Tiles. Leaflet. 8½ x 11 ins. 4 pp. Illustrated. For architects who desire something out of the ordinary, this leaflet has been prepared. Describes briefly the "Ancient" Tapered Mission Tiles, hand-made with full corners and designed to be applied with irregular exposures. Structured Consum Compacting Linden N I

- and designed to be applied with irregular exposures.
 Structural Gypsum Corporation, Linden, N. J.
 Relative Effectiveness of Various Types of Roofing Construction in Preventing Condensation of the Under Surface. Folder, 4 pp., 8¾ x 11 ins. Important data on the subject.
 Gypsteel Pre-cast Fireproof Roofs. Booklet, 48 pp., 8½ x 11 ins. Illustrated. Information regarding a valuable type of roofing.
 U. S. Gypsum Co., Chicago, Ill.
 Pyrobar Roof Construction. Booklet. 8 x 11 ins. 48 pp. Illus-trated. Gives valuable data on the use of tile in roof con-struction. struction.
 - Sheetrock Pyrofill Roof Construction. Folder. 81/2 x 11 in Illustrated. Covers use of roof surfacing which is poured place.

SEWAGE DISPOSAL

Kewanee Private Utilities, 442 Franklin St., Kewanee, Ill. Specification Sheets. 734 x 1014 ins. 40 pp. Illustrated. 1 drawings and specifications covering water supply and disposal systems. Detailed

SCREENS

- American Brass Co., The, Waterbury, Conn.
 Facts for Architects About Screening. Illustrated folder, 9½ x 11¼ ins., giving actual samples of metal screen cloth and data on fly screens and screen doors.
 Athey Company, 6015 West 65th St., Chicago, Ill.
 The Athey Perennial Window Shade. An accordion pleated window shade, made from translucent Herringbone woven Coutil cloth, which raises from the bottom and lowers from the top. It eliminates awnings, affords ventilation, can be dry-cleaned and will wear indefinitely.
- and will wear indennitely. Orange Screen Co., Maplewood, N. J. Orsco Aluminum Screens. Booklet, 8 pp., 8 x 11 ins. Illustrated. Data on a valuable line of screens. Orsco Screens and Other Products. Brochure, 20 pp., 8 x 11 ins. Illustrated. Door and window screens and other hardware.

SHADE CLOTH AND ROLLERS

Columbia Mills, Inc., 225 Fifth Avenue, New York. Window Shade Data Book. Folder, 28 pp., 8½ x 11 ins. Illus-Window trated.

SHELVING-STEEL

David Lupton's Sons Company, Philadelphia, Pa.
 Lupton Steel Shelving. Catalog E. Illustrated brochure, 40 pp., 8% x 11 ins. Deals with steel cabinets, shelving, racks, doors, partitions, etc.

SOUND DEADENER

Cabot, Inc., Samuel, Boston, Mass. Cabot's Deadening Quilt. Brochure, 7½ x 10½ ins., 28 pp. Illus-trated. Gives complete data regarding a well-known protec-tion against sound.

STEEL PRODUCTS FOR BUILDING

- Bethlehem Steel Company, Bethlehem, Pa. Steel Joists and Stanchions. Booklet, 72 pp., 4 x 634 ins. Data for steel for dwellings, apartment houses, etc.
- Genfire Steel Company, Youngstown, Ohio. Herringbone Metal Lath Handbook. 8½ x 11 ins. 32 pp. Illus-trated. Standard specifications for Cement Stucco on Herring-
- bone. Rigid Metal Lath and interior plastering. Fireproofing Handbook. 81/2 x 11 ins. 32 pp. Illustrated. De-scribes the full line of products manufactured by the Genfire Steel Company.
- Steel Frame House Company, Pittsburgh. (Subsidiary of Mc-Clintic-Marshall Corp.) Steel Framing for Dwellings. Booklet, 16 pp. 8½ x 11 ins. Illustrated.
- Illustrated. Steel Framing for Gasoline Service Stations. Brochure, 8 pp. 8½ x 11 ins. Illustrated. Steel Frame Standard Gasoline Service Stations. Booklet, 8 pp. 8½ x 11 ins. Illustrated. Three standard designs of stations.
- Westinghouse Electric & Mfg. Co., East Pittsburgh, Pa. The Arc Welding of Structural Steel. Brochure, 32 pp., 8½ x 11 ins. Illustrated. Deals with an important structural process.

STONE, BUILDING

- Indiana Limestone Company, Bedford, Ind.
 Volume 3, Series A.3. Standard Specifications for Cut Indiana Limestone work, 8½ x 11 ins. 56 pp. Containing specifications and supplementary data relating to the best methods of specifying and using this stone for all building purposes.
 Vol. 1. Series B. Indiana Limestone Library. 6 x 9 ins. 36 pp. Illustrated. Giving general information regarding Indiana Limestone, its physical characteristics, etc.

STONE, BUILDING-Continued

- Vol. 4. Series B. Booklet, New Edition. 3½ x 11 ins. 64 pp. Illustrated. Indiana Limestone as used in Banks.
 Volume 5. Series B. Indiana Limestone Library. Portfolio. 11½ x 3½ ins. Illustrated. Describes and illustrates the use of stone for small houses with floor plans of each.
 Volume 6, Series B-Indiana Limestone School and College Buildings. 8½ x 11 ins., 80 pages, illustrated.
 Volume 12, Series B-Distinctive Homes of Indiana Limestone.
 8½ x 11 ins., 48 pages, illustrated.
 Old Gothic Random Ashlar. 8½ x 11 ins., 16 pages. Illustrated.

STORE FRONTS

- Brasco Manufacturing Co., 5025-35 South Wabash Avenue, Chicago, Ill.
- Catalog No. 31. Series 500. All-Copper Construction. Illus-trated brochure. 20 pp. 8½ x 11 ins. Deals with store fronts
- trated brochure. 20 pp. 8% x 11 ins. Deals with store fronts of a high class. Brasco Copper Store Fronts. Catalog No. 32. Series 202. Brasco Standard Construction. Illustrated brochure. 16 pp. 8% x 11 ins. Complete data on an important type of building. Detail Sheets. Set of seven sheets; printed on tracing paper, showing full sized details and suggestions for store front de-signing, enclosed in envelope suitable for filing. Folds to 8% x 11 ins.
- showing full sized details and suggestions for store holds to signing, enclosed in envelope suitable for filing. Folds to 8½ x 11 ins.
 Davis Solid Architectural Bronze Sash. Set of five sheets, printed on tracing paper, giving full sized details and sugges-tions for designing of special bronze store front construction, enclosed in envelope suitable for filing. Folds to 8½ x 11 ins.
 The Kawneer Company, Niles, Mich.
 Store Front Suggestions. Booklet, 96 pp., 6 x 8½ ins. Illus-trated. Shows different types of Kawneer Solid Copper Store Fronts.
 Catalog K. 1927 Editon. Booklet, 32 pp., 8½ x 11 ins. Illus-trated. Details of Kawneer Copper Store Fronts.
 Detail Sheets for Use in Tracing. Full-sized details on sheets 17 x 22 ins.
 Kawneer Construction in Solid Bronze or Copper. Booklet, 64 pp., 8½ x 11 ins. Illustrated. Complete data on the subject.
 Modern Bronze Store Front Co., Chicago Heights, Ill. Introducing Extruded Bronze Store Front Construction. Folder. 4 pp., 8½ x 11 ins. Illustrated. Contains full sized details of metal store fronts.
 Zouri Drawn Metals Company, Chicago Heights, Ill.

- Zouri Drawn Metals Company, Chicago Heights, Ill. Zouri Safety Key-Set Store Front Construction. Catalog. 8½ x 10½ ins. 60 pp. Illustrated. Complete information with detailed sheets and installation instructions convenient for architects' files.
- International Store Front Construction. Catalog. 8½ x 10 ins. 70 pp. Illustrated. Complete information with detailed sheets and installation instructions convenient for architects' files.

TERRA COTTA

- National Terra Cotta Society, 19 West 44th St., New York, N. Y. Standard Specifications for the Manufacture, Furnishing and Setting of Terra Cotta. Brochure. 8½ x 11 ins. 12 pp. Com-plete Specification, Glossary of Terms Relating to Terra Cotta and Short Form Specification for incorporating in Architects' Specification.
- Color in Architecture. Revised. Edition. Permanently bound volume, 9½ x 12¼ ins., containing a treatise upon the basic principles of color in architectural design, illustrating early European and modern American examples. Excellent illustra-tions in color. Permanently bound eatise upon the basic
- Present Day Schools. 8½ x 11 ins. 32 pp. Illustrating 42 ex-amples of school architecture with article upon school building design by James O. Betelle, A. I. A.
- Better Banks. 8½ x 11 ins. 32 pp. Illustrating many banking buildings in terra cotta with an article on its use in bank design by Alfred C. Bossom, Architect.

TILE, HOLLOW

- National Fire Proofing Co., 250 Federal St., Pittsburgh, Pa. Standard Wall Construction Bulletin 174. 8½ x 11 ins. 32 pp. Illustrated. A treatise on the subject of hollow tile wall con-
- struction. Standard Fireproofing Bulletin 171. 8½ x 11 ins. 32 pp. Illus-trated. A treatise on the subject of hollow tile as used for floors, girder, column and beam covering and similar construc-Illus-
- tion. Natco Double Shell Load Bearing Tile Bulletin. 8½ x 11 ins. 6 pp. Illustrated. Natco Uninbacker Tile Bulletin. 8½ x 11 ins. 4 pp. Illustrated. Natco Header Backer Tile Bulletin. 8½ x 11 ins. 4 pp. Illus-

Natcoffor Bulletin. $8\frac{1}{2} \times 11$ ins. 6 pp. Illustrated. Natco Face Tile for the Up-to-Date. Farm Bulletin. $8\frac{1}{2} \times 11$ ins.

TILES

- ILES
 Kraftile Company, 55 New Montgomery St., San Francisco.
 High Fired Faience Tile. Booklet. 32 pp. 8½ x 11 ins. Illustrated. Presents a fine line of tiles for different purposes.
 United States Quarry Tile Co., Parkersburg, W. Va.
 Quarry Tiles for Floors. Booklet, 119 pp., 8½ x 11 ins. Illustrated. General catalog. Details of patterns and trim for floors.
 Art Portfolio of Floor Designs. 9¼ x 12¼ ins. Illustrated in colors. Patterns of quarry tiles for floors.



MODERN—therefore economical, therefore Monel Metal • • • • •

WHILE the Medical Center establishes new precedents in many directions, it is like most leading hospitals in the fact that it uses Monel Metal equipment in nearly every department.

In its food service departments—its pantries and diet kitchens, for instance— Monel Metal is to be seen on every side. This attractive Nickel alloy was used in this hospital, as in hundreds of others, simply because it furnishes those properties that are absolutely essential to the economical maintenance of food

W. F. DOUGHERTY CO. of Philadelphia, Pa., who made the kitchen equipment

> service equipment... Natural cleanliness—rustimmunity—corrosion-resistance—dent and chipproof surface — these are properties that every

> > hospital needs to know more about. These are the properties that determine the economy or wastefulness of hospital equipment.

> > Why not let us give you more detailed information about Monel Metal in modern hospitals? Write today.

> > > SEND FOR BOOKLET "A HOSPITAL SHOW ON PAPER"

THE INTERNATIONAL NICKEL COMPANY (INC.)

Some of the Ideal Food Conveyors with Monel Metal tops, covers and shelves in the Medical Center, manufactured by the SWARTSBAUGH MFG. Co. of Toledo, Ohio.



SELECTED LIST OF MANUFACTURERS' PUBLICATIONS—Continued from page 160

VALVES

- Crane Co., 836 S. Michigan Ave., Chicago, Ill. No. 51. General Catalog. Illustrated. Describes the complete line of the Crane Co.

- line of the Crane Co.
 C. A. Dunham Co., 450 East Ohio St., Chicago.
 The Dunham Packless Radiator Valve Brochure, 12 pp., 8 x 11 ins. Illustrated. Data on an important type of valve.
 Jenkins Bros., 80 White St., New York.
 The Valve Behind a Good Heating System. Booklet. 4½ x 7¼ ins. 16 pp. Color plates. Description of Jenkins Radiator Valves for steam and hot water, and brass valves used as boiler connections.
 Jenkins Valves for Plumbing Service. Booklet. 4½ x 7¼ ins. 16 pp. Illustrated. Description of Jenkins Brass Globe. Angle Check and Gate Valves commonly used in home plumbing, and Iron Body Valves used for larger plumbing installations.

VENETIAN BLINDS

- Burlington Venetian Blind Co., Burlington, Vt. Venetian Blinds. Booklet. 7 x 10 ins., 24 pp. Illustrated. De-scribes the "Burlington" Venetian blinds, method of operation, advantages of installation to obtain perfect control of light in the room.

VENTILATION

- American Blower Co., Detroit, Mich. American H. S. Fans. Brochure, 28 pp., 8½ x 11 ins. Data on an important line of blowers.
- Duriron Company, Dayton, Ohio. Acid-proof Exhaust Fans. Folder. 8 x 10½ ins. 8 pp. Data regarding fans for ventilation of laboratory fume hoods. Specification Form for Acid-proof Exhaust Fans. Folder, 8 x 10½ ins.
- ins.
 Globe Ventilator Company, 205 River St., Troy, N. Y.
 Globe Ventilators Catalog. 6 x 9 ins. 32 pp. Illustrated profusely. Catalog gives complete data on "Globe" ventilators as to sizes, dimensions, gauges of material and table of capacities. It illustrates many different types of buildings on which "Globe" ventilators are in successful service, showing their adaptability to meet varying requirements.
 Staynew Filter Corporation, Rochester, N. Y.
 Protectomotor High Efficiency Industrial Air Filters. Booklet. 20 pp., 8½ x 11 ins. Illustrated. Data on valuable detail of apparatus.
- 20 pp., 83 apparatus

WATERPROOFING

- Genfire Steel Company, Youngstown, Ohio. Waterproofing Handbook. Booklet. 8½ x 11 ins. 80 pp. Illus-trated. Thoroughly covers subject of waterproofing concrete, wood and steel preservatives, dustproofing and hardening con-crete floors, and accelerating the setting of concrete. Free discribution distribution.
- Master Builders Company, Cleveland, Ohio
- Waterproofing and Dampproofing and Allied Products. Sheets in loose index file, 9 x 12 ins. Valuable data on different types of materials for protection against dampness. Waterproofing and Dampproofing File. 36 pp. Complete descrip-tions and detailed specifications for materials used in building with concrete.
- "Permantile Liquid Waterproofing" for making concrete and cement mortar permanently impervious to water. Also circu-lars on floor treatments and cement colors. Complete data and specifications. Sent upon request to architects using busi-ness stationery. Circular size, 8½ x 11 ins.
- ness stationery. Circular size, 39/2 x 11 ins.
 Sonneborn Sons, Inc., L., 116 Fifth Ave., New York, N. Y.
 Pamphlet. 33/4 x 83/4 ins. 8 pp. Explanation of waterproofing principles. Specifications for waterproofing walls, floors, swimming pools and treatment of concrete, stucco and mortar.
 The Vortex Mfg. Co., 1978 West 77th St., Cleveland, Ohio.
 Par-Lock Specification "Form D" for waterproofing surfaces to be finished with Portland cement or tile.
 Par-Lock Specification "Forms F and C" pershape perturbation.
- Par-Lock Specification "Forms E and G" membrane waterproof-ing of basements, tunnels, swimming pools, tanks to resist hydrostatic pressure.
- Par-Lock Waterproofing. Specification Forms D, E, F and G. Sheets, 8½ x 11 ins. Data on combinations of gun-applied asphalt and cotton or felt membrane, built up to suit requirements.
- Folder, 6 pp. 8½ x 11 ins. Official Bulletin of Approved Products,-Investigating Committees of Architects and En-Architects and En-

WEATHER STRIPS

Athey Company, 6035 West 65th St., Chicago. The Only Weatherstrip with a Cloth to Metal Contact. Booklet. 16 pp., 8½ x 11 ins. Illustrated. Data on an important type of weather stripping.

THE ARCHITECTURAL FORUM





Not merely an automatic telephone, but a perfect system of interior communication designed and built to the finest engineering standards and of the same type of equipment that has been adopted for public exchange service the world over.

EFFICIENCY

Efficiency, in its truest sense, means *results.* By eliminating and preventing wasted time, and wasted effort, Strowger P-A-X has proved its worth in virtually every line of industry in the world today. Interior communication is an all-important factor; and Strowger P-A-X provides communication by the most direct route. It is automatic—available 24 hours every day in the year. The full details of this extremely flexible service will prove of great interest, and will show you how real efficiency may be obtained. And in permitting Strowger engineers to present such details, you will not be obligated.



Strowger Automatic Equipment includes Public Automatic Telephone Systems . . . P-A-X (Private Automatic Exchange) Watchman Supervisory Systems . . . Tele-Chec Systems (for Theaters) Industrial Fire Alarm Systems . . . Supervisory Control Equipment for Industrial and Commercial Devices, and Railway Signalling and Communication Systems.



Atlanta, Ga. Los Angeles, Calif. Dallas, Tex. and Service Offices in a Detroit, Mich. Cleveland, Ohio New York, N. Y.

in the Following Cities: Philadelphia, Pa. St. Paul, Minn. Pittsburgh, Pa.

Boston, Mass. St. Louis. Mo. Seattle, Wash.

Export Distributors: For Australasia—Automatic Telephones, Ltd., Sydney For Canada—Independent Sales & Engineering Co., Ltd., Vancouver Elsewhere—Automatic Electric Company, Ltd., Chicago 164

ARCHITECTURAL ENGINEERING AND BUSINESS Part Two





How the Ritz guards its guests from fire

United Metal Elevator Enclosures prevent the spread of fire from floor to floor through the shafts. So complete is this protection that they have earned the Underwriters' label. But in addition, they provide smoothness of operation and beauty of design which makes them first choice for buildings like the new Boston Ritz.

This combination of Safety and enduring beauty is found in all United Metal Products. Write for complete information.

> THE UNITED METAL PRODUCTS CO. CANTON OHIO



SELECTED LIST OF MANUFACTURERS' PUBLICATIONS—Continued from page 162

WINDOWS

- The Kawneer Company, Niles, Mich. Kawneer Solid Nickel Silver Windows. In casement and weight-hung types and in drop-down transom type. Portfolio, 12 pp., 9 x 11½ ins. Illustrated, and with demonstrator. David Lupton's Sons Company, Philadelphia, Pa. Lupton Pivoted Sash. Catalog 12-A. Booklet, 48 pp., 85% x 11 ins. Illustrates and describes windows suitable for manufacturing buildings. buildings.

WINDOWS, CASEMENT

- Crittall Casement Window Co., 10951 Hearn Ave., Detroit, Mich. Catalog No. 22. 9 x 12 ins. 76 pp. Illustrated. Photographs of actual work accompanied by scale details for easements and composite steel windows for banks, office buildings, hospitals

- composite steel windows for banks, office buildings, hospitals and residences.
 Genfire Steel Company, Youngstown, Ohio.
 Architectural Details, Casement Windows and Doors. 8½ x 11 ins. 28 pp. A. I. A. File No. 16c. Specifications and construction details.
 Hope & Sons, Henry, 103 Park Ave., New York, N. Y. Catalog. 12¼ x 18½ ins. 30 pp. Illustrated. Full size details of outward and inward opening casements.
 The Kawneer Company, Niles, Mich.
 Kawneer Solid Nickel Silver Windows. In casement and weighthung types and in drop-down transom type. Portfolio, 12 pp., 9 x 11½ ins. Illustrated, and with demonstrator.
 David Lupton's Sons Company, Philadelphia, Pa.
 Lupton Casement of Copper Steel. Catalog C-217. Booklet, 20 pp. 8% x 11 ins. Illustrated brochure on casements, particularly for residences.
 Lupton Heavy Casements. Detail Sheet No. 101, 4 pp., 81% x 11

- residences. Lupton Heavy Casements. Detail Sheet No. 101, 4 pp., 8½ x 11 ins. Details and specifications only. **Richards-Wilcox Mfg. Co.**, Aurora, III. Casement Window Hardware. Booklet, 24 pp., 8½ x 11 ins. Illustrated. Shows typical installations, detail drawings, con-struction details, blue-prints if desired. Describes AIR-way Multifold Window Hardware. Architectural Details, Booklet. 8½ x 11 ins. 16 pp. Tables of Architectural Details, Booklet. 8½ x 11 ins. 16 pp. Tables of
- Architectural Details. Booklet. 3½ x 11 ins. 16 pp. Tables of specifications and typical details of different types of construc-tion. List of Parts for Assembly, Booklet. 3½ x 11 ins. 16 pp. Full lists of parts for different units.

WINDOW SHADES AND ROLLERS

Columbia Mills, Inc., 225 Fifth Avenue, New York. Window Shade Data Book. Folder, 28 pp., 8½ x 11 ins. Illus-trated.

WINDOWS, STEEL AND BRONZE

- Genfire Steel Company, Youngstown, Ohio. Architectural Details, Steel Pivoted, Commercial and Architec-tural Projected Windows, 8½ x 11 ins. 24 pp. A. I. A. File No. 16e. Specification and construction details.
- David Lupton's Sons Company, Philadelphia, Pa.
- A Rain-shed and Ventilator of Glass and Steel. Pamphlet, 4 pp., 8% x 11 ins. Deals with Pond Continuous Sash. Sawtooth Roofs, etc.
 How Windows Can Make Better Homes. Booklet. 3% x 7 ins. 12 pp. An attractive and helpful illustrated publication on use of steel casements for domestic buildings.
 Truscon Steel Company, Youngstown, Ohio.
- Drafting Room Standards. Book. 3½ x 11 ins. 120 pages of mechanical drawings showing drafting room standards, speci-fications and construction details of Truscon Steel Windows, Steel Lintels, Steel Doors and Mechanical Operators.
- Truscon Solid Steel Double-Hung Windows. 24 pp. Booklet. 8½ x 11 ins. Containing illustrations of buildings using this type of window. Designs and drawings of mechanical details.
- Continuous Steel windows and Mechanical Operators. Catalog 126. Booklet, 32 pp., 8½ x 11 ins. Illustrated.

WOOD-See also Millwork

- American Walnut Mfrs. Association, 618 So. Michigan Blvd., Chicago, Ill.
- Chicago, in. American Walnut, Booklet. 7 x 9 ins. 45 pp. Illustrated. A very useful and interesting little book on the use of Walnut in Fine Furniture with illustrations of pieces by the most notable furniture makers from the time of the Renaissance down to the present.
- "American Walnut for Interior Woodwork and Paneling." 7 x 9 ins. Pages illustrated. Discusses interior woodwork, giving costs, specifications of a specimen room, the different figures in Walnut wood, Walnut floors, finishes, comparative tests of physical properties and the advantages of American Walnut for woodwork.
- Curtis Companies Service Bureau, Clinton, Iowa.
- Better Built Homes. Vols. XV-XVIII, incl. Booklet. 9 x 12 ins. 40 pp. Illustrated. Designs for houses of five to eight rooms, respectively, in several authentic types, by Trowbridge & Ackerman, architects, for the Curtis Companies.
- National Lumber Mfrs. Assn., Washington. Airplane Hangar Construction. Booklet, 24 pp., 8½ x 11 ins. Use of lumber for hangars.

Dominating the sky-line of New York's Grand Central Zone, the new 56-story \$12,000,000 Chanin Building brings another Barrett Roof to a neighborhood in which *these* roofs

GRAYBAR BUILDING HOTEL COMMODORE

PERSHING SQUARE BUILDING HOTEL ROOSEVELT HOT CANADIAN PACIFIC BUILDING

are conspicuously numerous. This picture shows many of the best known structures in this famous area—roofed and protected by *Barrett*:

NEW YORK CENTRAL BUILDING FRENCH BUILDING HOTEL BELMONT HOTEL BILTMORE YALE CLUB ING NATIONAL CITY BANK



Another towering tribute



"Northers' most outstanding achievement."

Standards in architecture have changed. But one standard, a roofing practice of leading architects for many years, continues to carry on.

Just as the other two members of the "big three"—the 792 foot Woolworth Building (1913) and the Metropolitan Life Building (1890), with its 700-foot tower—are protected by Barrett Roofs, so too will this *newest* comer depend on Barrett Coal-Tar Pitch and Felt and gravel—*a Barrett Specification 20-Year Bonded Roof.* A roof that guarantees the owner against repair and upkeep expense for a full 20 years.*

The owners and architects chose a Barrett Specification Roof, which was approved by the investment bankers, S. W. Straus & Co. For they *knew* the records of this roof—they knew that Barrett Specification Roofs, though bonded only for 20 years, are still serving hundreds of old-timers, buildings erected way back in the 70's and 80's—still "licking" the weather and defeating expense.

This knowledge, together with the high reputation of Barrett Approved Roofers, cooperating on every job with Barrett inspectors, checking every step of the work, is responsible for this newest Barrett application in a neighborhood of *many* Barrett Roofs.

*The Barrett Company also offers a Specification Type "A" Roof which is bonded for 10 years. This type of roof is adaptable to a certain class of buildings. The same high-grade materials are used, the only difference being in the quantities.

THE BARRETT COMPANY 40 Rector Street New York City

IN CANADA: The Barrett Company, Limited, 5551 St. Hubert St., Montreal, Quebec



ARCHITECTURAL ENGINEERING AND BUSINESS

Part Two



Outstanding Contributions by General Electric to Elevator Control

- 1 A system of automatic speed regulation, maintaining through a simple device high schedule speed during rush hours, while facilitating accurate landing
- 2 A system of automatic control of acceleration and retardation, resulting in minimum time consumed, combined with maximum comfort
- 3 Development of motor and control design for utmost simplicity and lowest maintenance
- 4 A simplified and accurately responsive system of automatic leveling for building owners who require the highest grade of elevator service



Automatic Leveling

The car switch and car push buttons shown here are essential parts of the G-E automatic elevator control system with the G-E Leveler—a distinct contribution to elevator operation.

The G-E system is simple. Only a few more devices are necessary than in ordinary manual control.

This system is positive and accurate. There are no wearing parts in the hatchway or on the car; no floor selector is required, aside from that needed by the signals. And leveling time is exceptionally brief, reducing over-all trip time to the minimum.

The G-E system of automatic leveling, combined with G-E Automatic Control gives an elevator service of the highest grade.

The following manufacturers of gearless traction elevators use G-E gearless elevator motors with G-E elevator control exclusively:

American Elevator and Machine Co., Inc., Louisville Baker Iron Works, Los Angeles Gurney Elevator Co., New York Montgomery Elevator Co., Moline



Pacific Elevator and Equipment Co., San Francisco

Pitt Engineering Co., Chicago

Warner Elevator Manufacturing Co., Cincinnati



168

Part Two



N EPONSET BLACK is a tough, heavy Waterproof Building Paper that keeps out dampness and drafts. Its glistening, asphalt-coated surface sheds water like a duck's back.

For a permanent barrier against the elements, specify Bird's Neponset Black. Over roof boards and under slate, tile, metal or asphalt shingles it makes a watertight covering. When placed back of stucco and under clapboards or shingles it keeps out drafts and dampness and makes the heating of the house more economical.

Your contractor or builder can get Neponset Black at a moment's notice. It is standard stock with dealers in Bird's Building Products. Refer to Sweet's or write to us for complete specifications.

BIRD & SON, inc. Established 1795 EAST WALPOLE, MASS. Chicago Office and Plant: 1472 West 76 Street New York: 295 Fifth Avenue

Manufacturers of

NEPONSET TWIN SHINGLES PAROID ROOFING Bird's Asphalt Shingles Bird's Design Roofing Bird's Neponset Black Building Paper Bird's Neponset Rugs and Floor Coverings OTIS FOR NEARLY THREE QUARTERS OF A CENTURY

THE WORLD'S WORD FOR ELEVATOR SAFETY

OTIS ELEVATOR COMPANY OFFICES IN ALL PRINCIPAL CITIES OF THE WORLD



SEDGWICK DUMB WAITERS and ELEVATORS For All Purposes



Safety, ease of operation and simplicity are combined in the Sedgwick Automatic Brake Invalid Elevator.

Five standard sizes are ready to ship, while special outfits are shipped within a week.

SEDGWICK INVALID ELEVATOR

Write for New Booklet Fully Illustrated

SEDGWICK MACHINE WORKS 151 West 15th Street New York

"Sedgwick Service Satisfies."

In the Golden Triangle



Grant Building, Henry Hornbostel, Architect Thompson Starrett Co., Contractors



Koppers Building, Graham, Anderson, Probst and White, Architects: E.P. Mellon, Advisory Architect; Mellon Stuart Co., Contractors

▲ N Pittsburgh's Golden Triangle, so called because of this city's concentrated business district at the point where the Allegheny and Monongahela rivers form the Ohio, business expansion has necessitated the erection of a number of buildings which are outstanding examples of modern construction and equipment. With heights ranging up to forty stories, these buildings must have elevator service as modern as the structures themselves.

Swift, safe, sure, the automatic inductor control, as designed by Westinghouse, is the latest and best for elevator operation. The control is automatic—good service does not depend upon the skill of the operator. The motion is smooth at all times. There is no jockeying at floor landings, and passengers are never required to step up or down—the car always stops level with the floor.

> Westinghouse Electric & Manufacturing Company East Pittsburgh Pennsylvania Sales Offices in All Principal Cities of the United States and Foreign Countries

Westinghouse



170

Years ago, when we first started making Sarco Radiator Traps and Packless Inlet Valves, we had to tackle every engineer on every new building and prove with engineering facts that the Sarco were superior to any other make.

Today it's different. For thousands upon thousands of these Traps and Valves have been installed and are proving their own case in actual operation. Today most engineers and architects know Sarco features.


They know that Sarco Radiator Traps are usually long lived due to the helical expansion element; that they have a perfectly free discharge at all times; that they are noiseless, won't freeze, air bind or water hammer.

They know, too, that the Sarco Inlet Valve is a *true* packless supply valve, without any packing; that it operates by a three-quarter turn of the handle and that the pressure is always even, smooth and regular.

Yes, most well informed engineers know these features, and so today, whenever important buildings go up, the chances are that Sarco Traps and Valves go in.

All features of these modern units described in our Booklets AK-110 and AK-170. We'll be glad to send copies.





MINERAL WOOL The Perfect Insulator REDUCES UPKEEP

The proper insulation of any building is a real economy and an added comfort. Mineral Wool has conclusively proven to builders and home owners that its effective insulating qualities are exceptional and the cost insignificant for the advantages it supplies.

It keeps out both summer heat and winter cold and the saving it effects in winter fuel will pay for installation cost within a short period.

It is indestructible, vermin-proof and sound-proof and reduces the hazard of fire.

Sample and illustrated booklet on request.

U. S. MINERAL WOOL COMPANY 280 Madison Avenue, New York Western Connection: COLUMBIA MINERAL WOOL CO. South Milwaukee, Wisc.



ELECTROLUX VINDICATES the ARCHITECT'S JUDGMENT



Fred Anderson Apartments on Judson Avenue, Evanston, Illinois. Equipped with Electrolux Refrigerators.



Chef Model Electrolux...7cubicfeet food space. This convenient size is installed in the new apartment dwelling pictured above. Read why this architect chose the Gas Refrigerator as ideal for apartment house installation

ELECTROLUX vindicates the architect's judgment in selecting it. The gas refrigerator makes apartments easier to rent. The economy of gas is well known, and the total absence of moving parts in Electrolux insures absolute silence, long life and freedom from servicing.

That's why the architect of this handsome new apartment dwelling in Evanston, Illinois, chose Electrolux.

Freezes by heat

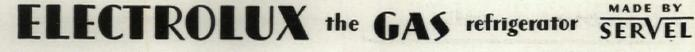
This amazing refrigerator freezes by the heat from a tiny gas flame. It has no moving, wearing parts . . . no motor, compressor, pump, fan, belt . . . nothing to need oiling or replacement. Engineers see no reason why Electrolux should ever wear out . . . why it should not last as long as the building. The freezing unit is hermetically sealed at the factory and never needs renewal or replacement.

A superior cabinet

The Electrolux cabinet is worthy of the unit it contains. It is an expression of the finest workmanship with materials of the highest quality. We are confident that Electrolux cabinet construction will pass your most minute technical scrutiny.

Besides the standard gleaming white finish, Electrolux is available in any of these four color finishes to suit your decorative scheme: Biscay Blue, Ivory Tan, Silver Grey, Crystal Green. The colors are applied by a new "veiling" process.

A letter will bring detailed specifications and other information you wish. This entails no obligation. Servel Sales, Inc., Evansville, Ind.



Part Two



When you realize that about 45 tons of dust, sand and soot settle over the average city block in twelve months—when you realize that this dust ruins interiors and furnishings and adds thousands of dollars to annual cleaning and decorating bills—and when you realize that it carries disease germs which attack the health of occupants—then the importance of adequate dust protection must be apparent.

Protectomotor Panel Air Filters are being installed in modern buildings everywhere because authentic tests prove that they actually deliver air that is 99-9/10% CLEAN!

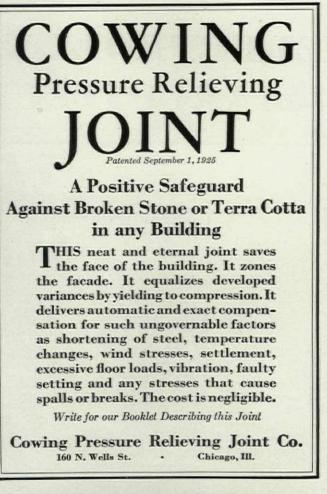
The Protectomotor Panel Air Filter consists of a fine texture felt filter medium formed in pockets over radial rust-proof wire screen fins, mounted in metal frames.

Initial cost is low and maintenance cost is practically nothing, as no oil drains or cleaning tanks are needed. It operates from 2 to 6 months without cleaning, depending on conditions and requires but half a minute per panel to remove all accumulations with our special vacuum cleaner. The resistance can be kept below any specified static pressure drop.

Write for our Catalog


STAYNEW FILTER CORPORATION 101 N. Water Street Rochester, N. Y.











PUT *cleanliness* into the homes you design-Specify INCINOR

Beauty of design is something that is instantly appreciated by those who know—

But *cleanliness* is a lasting satisfaction that is appreciated by all.

More and more, provision for cleanliness, and the security to health and property that goes with it, becomes a first consideration in every home.

You can insure a new measure of cleanliness and safety in any home you design, and at a most economical figure, by specifying INCINOR, the home incinerator.

INCINOR solves the garbage problem. INCINOR banishes the dirty, diseaseridden garbage can. INCINOR gets rid of the dangerous, fire-hazard accumulation of waste papers, rubbish and trash.

Burns all garbage, rubbish, trash—quickly, completely, cheaply—with gas. Reduces bushels at a time to a handful of clean, sterilized ash.

INCINOR installs as easy as a gas range. Uses about 1,000 cu. ft. of gas per month.

Indispensable where automatic heat is to be used.

The Decent Way to dispose of garbage, rubbish and trash is to burn it with gas. Know INCINOR and you will specify INCINOR. (^{Sweet's Catalogue},)

HOME INCINERATOR CO. Security Building Milwaukee, Wisconsin

INCINOR · Good Riddance GARBAGE · RUBBISH · TRASH

HOME INCINERATOR COMPANY Security Building, Milwaukee, Wisconsin Please send me free Architectural File data on home incineration.



Name

Address.

lwaukee,	Wisconsin	

© 1928. Home Incinerator Co.

ARCHITECTURAL ENGINEERING AND BUSINESS


Part Two



EAST

CHICAGO, IND

THE ARCHITECTURAL FORUM



PIPING

Among the many advantages of the Havemeyer Truss Floor System is the ease of placing pipes and conduits through the open webs of the trusses. The work is facilitated to such an extent that the mechanical trades are able to bring down costs through substantial time savings.

Because of the demand for comprehensive data on the various uses of Havemeyer Trusses, Concrete Steel Company has produced a complete folio of 32 pages and 3 data sheets giving the most recent information. In requesting this book "Structural Economies for Concrete Floors and Roofs", please address Executive Offices. HAVEMEYER

Executive

Offices

TRUSS Concrete Steel

42 Broadway New York

DISTRICT OFFICES: Birmingham, Boston, Chicago, Detroit, Kansas City, Milwaukee, Minneapolis, Omaha, Philadelphia, Pittsburgh, St. Paul, Syracuse, Washington, Wichita.

Part Two

fice Building in est Washington

ⁿ PHILADELPHIA

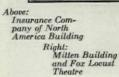
FI FI kr str dt tr m of See

These buildings and many others in Philadelphia have Bethlehem Wide-Flange Structural Shapes, commonly known as Bethlehem Sections, in their steel framework.

When Bethlehem Sections were introduced, years ago, architects and contractors everywhere adopted them, immediately recognizing their advantages of great strength and economy in weight and cost of fabrication. Bethlehem Sections are not an innovation. They have long been used, in structures of all sizes and types. Many of the finest buildings in the world have steel frameworks of Bethlehem Sections.

> Mastbaum Theatre





and Fox Locu Theatre Below: Liberty Title and Trust Company Building Above: Hahnemann Hospital Annex Right: Packard Building

With the introduction recently of the new 33- and 36-inch Wide-Flange Structural Shapes, Bethlehem broadened the utility of this line of famous Sections.

BETHLEHEM STEEL COMPANY General Offices: Bethlehem, Pa. District Offices: New York, Boston, Philadelphia, Baltimore, Washington, Atlanta, Buffalo, Pittsburgh, Cleveland, Cincinnati, Chicago, Detroit, St. Louis, San Francisco, Los Angeles, Portland, Seattle, Honolulu Bethlehem Steel Export Corporation, New York

Sole Exporter of our Commercial Products



STERLING LIFELONG BLACKBOARD

EXCELLENCE that merits the Architect's Specification

177

In specifying Sterling Lifelong Blackboard for any school installation, architects may do so with confidence that the market affords no better blackboard investment. So high a standard of quality has been built into it, that Sterling is guaranteed to give satisfaction, which guarantee is pledged by the integrity and reputation of a 46-year old institution and the distributor who sells it. A finer black writing surface, a body that seasons and improves with age—warp and buckle proof and strictly fireproof—these are but a few of the features that reflect the excellence of this lifelong Blackboard—and merit your specification. Hundreds of thousands of feet used daily in schools the country over.

A. I. A. File No. 35-b-12 Free to Architects

Prepared for you by Architects—ready for your files—15 pages of plans, elevations, and detailed specifications for installation of this foremost blackboard. Write for free copy and sample. Address Dept. Z S12,

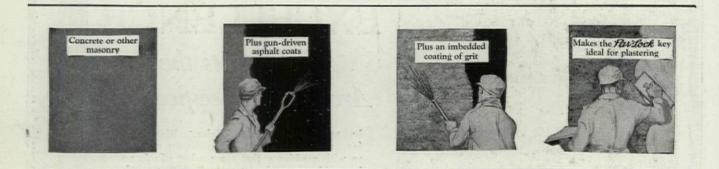
Weber Costello Co.

CHICAGO HEIGHTS, ILLINOIS Makers of Sterling Lifelong Blackboard, Old Reliable Hyloplate Globes - Maps - Erasers - Crayon

Par-Lock Stands Alone Among Pre-Plastering Treatments

PAR-LOCK offers the surest and most positive method of keying plaster to any masonry surface, but Par-Lock is more than a mere plaster key. The heavy coatings of asphalt in which the grit key is embedded afford an efficient protection against moisture, chill, stains or chemical reactions originating in the direct contact between plaster and structural surface.

Par-Lock also checks the excessive suction of the masonry and thus saves the water of crystallization until the plaster



is effectively set. Its ductility relieves the strains which arise through unequal expansion of the plaster and its backing.

Years of successful experience in America's finest buildings are a dependable recommendation for Par-Lock. Not left to the risks of hap-hazard sub contracting, Par-Lock is installed only by responsible, expert local appliers, whose experience is at your disposal. Get in touch with the nearest Par-Lock Applier and rely on





Par-Lock Appliers

MINNEAPOLIS. 434 Builders Exchange NEW YORK CITY, 50 Church Street PHILADELPHIA, 1700 Walnut Street PITTSBURGH, 614 Bessemer Building SCRANTON, PENNA. Cedar Avenue ST. LOUIS 1011TelephoneBuilding TORONTO, 2258a Bloor Street, West TRENTON, 339 Broad St. Bank Bldg. YOUNGSTOWN, 503 City Bank Building WILKES-BARRE, PA. 904 Second Nat'l Bank Building

P-27

THE VORTEX MANUFACTURING COMPANY · 1984 West 77th Street, Cleveland, Obio

Par-Lock Appliers

ALBANY, 425 Orange Street ATLANTA Bona Allen Building BALTIMORE, 613 West Cross Street BOSTON, 45 Commercial Wharf BUFFALO, 958 Ellicott Square Bldg. CHICAGO, 111 West Monroe Street CLEVELAND, 218 Hunkin-ConkeyBldg. COLUMBUS, 751 South Cassingham Rd. DETROIT, 2457 First National Bldg. KANSAS CITY, MO. 2035 East 19th Street Buffalo Museum of Science, Buffalo, N.Y. Esenwein & Johnson, Architects Felton Construction Co., General Contractors GypsteelPre-cast floors and ceilings throughout

They Saved \$12,000 Over Cost of **Concrete** Floors

When The Bids Came In Gypsteel floors saved \$12,000.

When Erection Started

floors grew with magic speed. No form work needed. Factory made slabs reached the job dry, ready to erect.

When The Blizzard Came

all other work stopped, but the laying of Gypsteel floors went on regardless.

When Ceiling Slabs Were Hung they were ready for plaster. No forms to drop. No wait for drying out. No plaster scratch cost required.

When They Finished The Floors And Ceilings

the work was two and a half months ahead of schedule. A dry job. A fast job. A winter job.

A Flat Ceiling Job

A thoroughly fire-proof construction. \$12,000 in money and two and a half months in time saved, because the architects knew about Gypsteel.

NOTE THIS

Shows how ceiling slabs are sus-pended from beams by sturdy hangers.


Sweets has four pages on Gypsteel. For smooth architectural ceilings. use Gypsteel Pre-cast Floors.

If showing of beams no objection, use Gypsteel Poured-in-place Floors.

For light weight fire-proof roofs, Gypsteel 30 in. or long span Pre-cast Slabs.


For sound-and fire-proof partitions, Gypsteel Hollow Partition Tile.

Motor truck deliveries to New York District from Linden, N. J. factory; Buffalo District from Akron, N.Y. factory.



an and mailer of the start

Part Two



Library in the Office of The Architectural Forum, New York

You are invited to use the offices of

The ARCHITECTURAL FORUM

as headquarters when you visit New York

Here will be found such practical conveniences as telephone and stenographic service, an adequate architectural library, and in fact many of the dozen and one things which may contribute to the pleasure and profit of a sojourn in New York.

THE ARCHITECTURAL FORUM, 383 Madison Avenue

Assuring Greater Permanency In Stucco Construction

The self-furring qualities of Cup Kalmanlath assure a more perfect and a more permanent bond between lath and stucco. The plasterer in applying stucco to Cup Kalmanlath is rigidly guided and compelled to give an adequate thickness of stucco by the unique "cup" design of the mesh. As a result Cup Kalmanlath forms a perfect backbone (not background) for the stucco. It gives you a wall with high crack-resisting qualities—a wall that can take up the twists and strains, thereby assuring greater permanency of construction.

KALMAN STEEL COMPANY

Chicago New York Buffalo Newark Detroit Newark Detroit Stature Export Office-New York Disconstruction New York Disconstru

Part Two

Quiet Offices

THE usual noises in many offices are being reduced by the use of INSULITE—the all-wood-fiber insulating board.

For acoustical correction in large and small offices—in churches, theatres, lodge halls, and other places where sound control is so important—its use is proving eminently successful.

The illustration shows a private office of the Pennsylvania Petroleum Co., North Kansas City, Mo. The result here is that noises are not reflected from walls and ceiling. Moreover, the effect is very pleasing to the eye.

This installation was made by SmithWood-Products,Inc.,North Kansas City. The INSULITE was applied directly over plastered walls and ceiling through the use of brads and waterproof cement. Specifications or recommendations on the use of INSULITE for any acoustical problem will be gladly given.

THE INSULITE COMPANY 1210 Builders Exchange Dept. 4 MINNEAPOLIS MINN.

THE ARCHITECTURAL FORUM

Rigid Skeleton Cuts Wind Sway

The construction of the Sharp Building, Lincoln, Nebraska, is very interesting. (Frame, reinforced concrete. Height, 16 stories. First floor area, 14,200 square feet.)

The reinforced concrete frame is so rigid, it withstands wind stresses that usually would crack brickwork and terra-cotta. From the 2nd to the 11th floors, steel reinforcing was increased in beams, spandrels and joists to allow for wind stresses. And a rich concrete was used. No extra provision was necessary for wind stresses above the 11th floor.

By using the maximum percentage of steel and spirals, the column sizes were held down. (Largest interior column, first floor, 32 inches square.)

Since the builders knew that reinforced concrete assures: strength, economy, speed, permanence, beauty -nothing but reinforced concrete was considered for this office building, the tallest concrete frame construction in Nebraska.

> Architects: Joseph G. McArthur Omaha, Nebraska.

*

Contractors: Selden-Breck Construction Co. St. Louis and Omaha.

REINFORCED CONCRETE

Concrete Reinforcing Steel Institute Tribune Tower Chicago

Rail Steel Bar Association **Builders Building** Chicago


ARCHITECTURAL ENGINEERING AND BUSINESS

Part Two


PERMANENTLY SANITARY

184

With Alberene Stone—and only with Alberene Stone—it is possible to make assemblies of sanitary work with tongue-andgroove, bolted-and-cemented joints which will never open up. This, coupled with the nonabsorbent quality of the stone, makes Alberene Stone Toilets and Urinals permanently sanitary, with no lodgment for filth or germs. Write Alberene Stone Company, 153 West 23rd Street, New York for description details and specifications.



A L B E R E N E S T O N E



here-

-it's



A practical and economical system for framing houses with steel

HERE at last, is the simple, practical system of steel house framing for which every progressive architect and building contractor in the country has been looking for many years—a system that makes the modern house truly firesafe, stormsafe and at a cost comparable to ordinary wood construction.

The complete steel frame is fabricated at the mill and delivered to the job site ready to erect with the use of ordinary tools. The wrench takes the place of the hammer and saw with this construction. Any competent building craftsman can assemble and erect a "STEEL FRAME HOUSE"—no specialized skill is required.

STEEL FRAME HOUSE COMPANY A Subsidiary of McClintic-MARSHALL CORPORATION OLIVER BUILDING PITTSBURGH, PA. INVESTIGATE this modern method of house construction. Send for our booklet "Steel FramingforDwellings"

ARCHITECTURAL ENGINEERING AND BUSINESS

G

H

T

LE

PE

E

U

B

H

INSULATION

B

Part Two

ASBESTOCEL, the nationally standardized covering for heating pipes, meets your specifications exactly regardless of the size or location of the building. Manufactured to definite standards and distributed throughout the country, it is always obtainable and always satisfactory.

HEN

This is important in buildings of great size where steam travels long distances to radiators. It is also important when appearance has to be considered. Asbestocel is uniformly circular. All As-

bestocel of the same number of plies is of uniform diameter. Pipes covered with Asbestocel have a neat, clean-cut appearance, which avoids the irregularities of ordinary air cell. In fact, a pipe covered with Asbestocel may be left in view when ordinary air cell would result in an unsightly effect undesirable even in a cellar.



In the Equitable Trust Building, New York, fifteen miles of pipe are protected by J-M Asbestocel Insulation.


TROWBRIDGE & LIVINGSTON, Architects ASBESTOS CONSTRUCTION CO., Insulation Contractors


The efficiency of Asbestocel is higher than that of other insulations of this type. This is due to the cross corrugations, to the precision used in manufacture, and to the uniform quality of the materials used. Actual tests have conclusively proved that this improved construction provides an insulating material which is fully 15% more efficient than air cell. Such a percentage means important savings in the operation of large buildings.

Contractors like to work with Improved Asbestocel

because a given number of feet can be applied in less time due to its uniform lengths and perfectly circular construction. We are always glad to confer or correspond with architects about pipe insulation for large buildings, or for small houses. Address Architects' Service, Johns-Manville Corporation, 292 Madison Avenue, New York City.









...Shows 14 Tested Indirect Hot Water Heater Installations

A Heater for Every Type of Boiler or Furnace




(Indirect) Removable Copper Coil Heaters for Steam or Vapor



Phaeton (Direct) Brass or Iron Heaters for Hot Water Boilers or Furnaces also gives helpful tables of water heater, tank and fixture capacities; and other information for those specifying the plumbing and heating details in residences, apartments, hotels, offices, etc.

If your file—A. I. A. 29-d—does not already contain this useful book, just write "Send me free copy of the new Excelso catalog" —and get in quick, concise form the story of the modern way to heat the domestic supply of water *without* the care and cost of separate fire and fuel.





SIZES FOR ONE FAMILY OR ONE HUNDRED FAMILIES

188

ARCHITECTURAL ENGINEERING AND BUSINESS

Part Two





Industrial Heating Dollars Go Farther Today!

Complete Trane Unit Heating System Saves 40% to 50% on First Cost — and Provides Features Worth the Highest Price in the Market

By a simple change in design, Trane engineers have increased the capacity of high-grade Trane Unit Heaters 20% to 40%, retaining all the former advantages which put them in the front rank of sales in less than a year. Trane Unit Heaters now cost 40% to 50% less than equivalent cast iron radiation—about the same amount of money as the lowest priced heaters in the field.

The new Trane unit is built for severe service. Copper steam tubes flared and rolled into a cast iron header, in typical boiler fashion. Positively can't leak from expansion and contraction. Standard units guaranteed for 150 lbs. working pressure.

For best results, equip Trane Unit Heaters with Trane accessories and get a complete system from one manufacturer. Investigate Trane Float Drip Traps which enable heaters to deliver their full capacity—the Trane Quick Vent and Float Vent —Trane Condensation Pumps, providing at least 25% saving on power cost in the new, compact model. Ask us about Trane Heat Cabinets for office heating. Mail the coupon.

H E A T TRANE CONCEALED CABINETS TRANE HEATERS PUMPS, UNIT HEATERS, AND HEATING SPECIALTIES

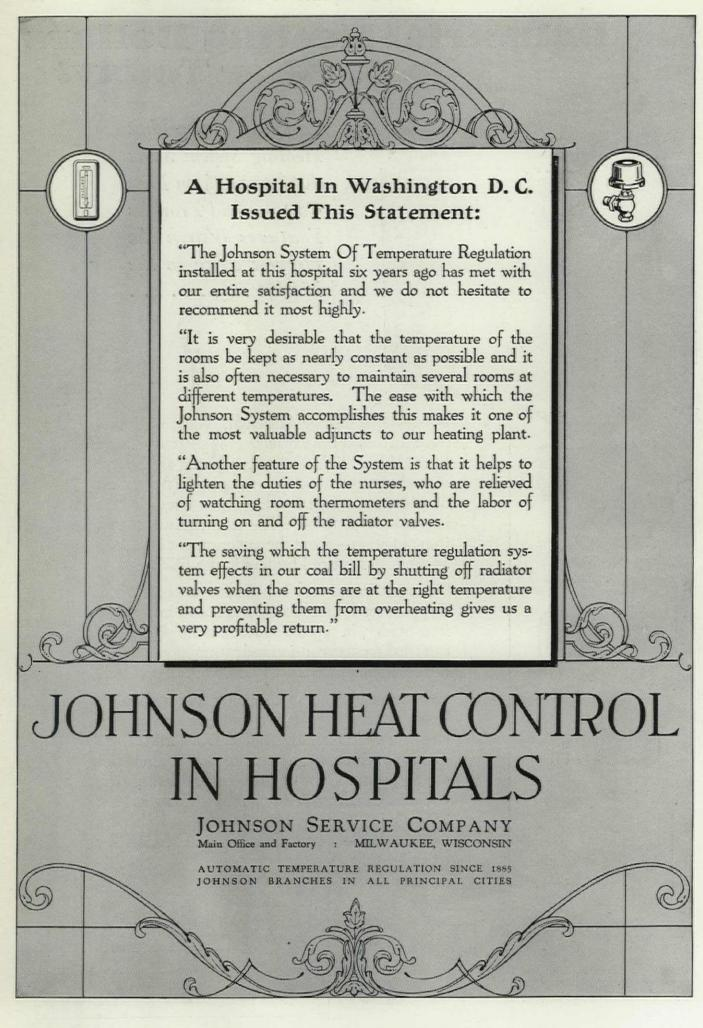
Heat Cabinet

	Send your free booklet on industrial heating.
Name	
Company	
Address	
C	

THE TRANE COMPANY, Department 11 220 Cameron Avenue, La Crosse, Wis.

ARCHITECTURAL ENGINEERING AND BUSINESS Part





The Dunham Differential Vacuum Heating System

is now being installed in the new Milwaukee County General Hospital Wauwatosa, Wis.

2 22223

עותן ורביה הרך

TRY

36666 656 556 55

339

333



U. S. Patent No. 1644114 Additional Patents in the United States, Canada and Foreign Countries now pending. Architects : Van Ryn & De Gellecke Milwaukee Armstrong & De Gellecke, New York Heating Contractor : Wenzel & Henoch, Milwaukee Consulting Engineers : Daniel, Moray & Wallen, New York

IN the magnificent new Milwaukee County General Hospital at Wauwatosa, Wisconsin, a Dunham Differential Vacuum Heating System is being installed in the buildings which will be completed early in 1929. There will be 69,925 sq. ft. of equivalent direct radiation.

The Differential System will provide an abundance of mild comforting warmth throughout all of the rooms of this great hospital, never overheating yet always sufficient for even the coldest days of the most severe winter weather. This will be accomplished without the drying out of the air — a factor of vital importance in hospital heating — and made possible in the Differential System because there is no overexpansion of the air within the rooms due to overheating. As only sufficient heat is supplied by the radiators to compensate for heat losses from the building, the temperature of the steam being controlled to achieve this end, marked fuel economies result.

We invite inquiries from Architects and Engineers regarding the application of the Differential System to hospital projects, and will gladly supply heating cost records and other data upon request.

C. A. DUNHAM CO.

Visit Our Working Exhibit Booths 235-236 New York Power Show

DUNHAM BUILDING

Visit Our Working Exhibit Booths 235-236 New York Power Show CHICAGO

Over eighty branch and local sales offices, in the United States and Canada and the United Kingdom bring Dunham Heating Service as close to you as your telephone. Consult your telephone directory for the address of our office in your city. An engineer will counsel with you on any project.

450 East Ohio Street



Strong Memorial Hospital, Rochester, N. Y. Gordon & Kaelber, Architects



SPENCER CLEANED HOSPITALS

Why build an expensive hospital, with provision for complete sanitation in every respect except the method of cleaning?

The Spencer System

does not raise dust and stir up germ-laden air—it sucks all dirt, dust and air out of the room—to a container in the basement —and then the exhaust air goes up the chimney flue.

> Any surface—bedding—walls—floors of any kind are quickly cleaned by a stroke of the light weight vacuum tools. No noise—no lost time—no chance for the spread of dirt, dust, or germ-laden material.

Data for Architects

Many leading architects endorse the Spencer System for hospitals. Its use in more than 10,000 buildings has resulted in a fund of valuable data. A letter concerning your projects will bring information of value to you.

THE SPENCER TURBINE CO. Central Cleaning Systems HARTFORD, CONN. (\$3031



Passavant Hospital, Chicago, Ill. Holabird & Root, Architects

Bellevue Hospital, New York, N.Y. McKim, Mead & White, Archts.



Beth Israel Hospital, Boston, Mass. Densmore, LeClear & Robbins Archts.




Fine hotels *must* have the finest of heating equipment

No other factor is so important to comfort as proper heating. Great hotels, specializing in "comfort," *must* select heating equipment wisely.

San Francisco's famed hotel, The St. Francis, solved its heating problem with the selection of Johnson Oil Burners.

And this preference for Johnson oil burning equipment extends from coast to coast. In small homes, large buildings, factories and industrial plants Johnson Oil Burners are giving trouble-free, dependable, economical service. There is a size and type for every heating and power requirement.

You can recommend and use Johnson Oil Burners with the assurance that they will give endur-



* Awarded Gold Medal, Sesqui-Centennial Exposition, Philadelphia, 1926, for "Excellence of workmanship and completeness of design."





St. Francis Hotel, San Francisco, – comfortably, economically beated with Johnson Oil Burners–also uses Johnson oil burning equipment in its kitchen. Where comfort and efficiency is paramount you find Johnson installations.

ing satisfaction day in and day out, year after year.

For behind every Johnson Burner lies the experience of more than 23 years in the exclusive manufacture of oil burning equipment. Scientific and precision methods of manufacture have won for Johnson Burners the world's highest award.*

The accumulated data of these 23 years is available to you. Our Engineering Department will welcome the opportunity of assisting you in the solution of your heating or power problems.

Oil Burning Equipment for Every Heating and Power Purpose

Johnson Rotary Burners, with either manual, semi-automatic or full automatic control, are made in three styles and six sizes—giving a range of from 250 to 27,800 square feet of steam radiation or the equivalent. We also manufacture natural draft, whirlwind, low pressure air and steam atomizing oil burners; also electric and steam driven oil pumping and preheating equipment.



Listed as Standard by the Underwriters' Laboratories

S. T. JOHNSONCO. Main Office and Factory, 940-950 Arlington Ave., Oakland, Calif. Factory Branches SAN FRANCISCO, SACRAMENTO, STOCKTON, PHILADELPHIA

YOU WILL FIND OUR LOCAL REPRESENTATIVE'S ADDRESS IN YOUR TELEPHONE DIRECTORY

ARCHITECTURAL ENGINEERING AND BUSINESS

Part Two

GE 47 3/ for any heating requirement

The introduction of the new Hardinge Junior for only \$385 less tank has caused thousands of leading architects to definitely specify Hardinge Fuel Oil Heat for any heating need. Our two models-domestic and industrial-are precision-built in twelve distinct sizes allowing specific treatment for any heating problem.

from Bungalow to Skyscraper

> See Our Catalog in Sweet's

Hardinge Brothers, Inc. Flamingo Hotel Boiler Room

Factory and General Offices: 4149 Ravenswood Avenue, Chicago, Ill

Factory Branches: CHICAGO Michigan Avenue at Ohio Street

194

BOSTON 839 Beacon Street

Distributors in All Principal Cities

Chicago Reichert, Architect Downs, Heating Contractor



you can give to any client

Architects need no reminder of the correctness of the Spencer principle. Of course fire burns up-hill and coal rolls down.

What architects want to know is the immediate, actual and net value of any material or fixture that they specify. Here is convincing reason why the Spencer Heater makes the



Take a small roll of paper. Holditslanting upward. Light it in the middle. Flames dart up and burn the upper half long before your fingers even feel the heat from fire creep-ing down. The Spencer Gable-Grate makes fire burn up-hill, the way it burns easiest and best.

greatest net saving that you can give to any client.

The architect is the guardian of the builder's upkeep dollar. Copper spouts and gutters, brass pipe, fire-proof and permanent roofs, insulation-all of these and more, the architect insists upon, to keep maintenance and repair costs down. Yet these are only deferred expenses. Even though we know that they defer repairs until a far distant date, still their saving is a deferred saving.

A Spencer Heater begins saving money for your client





Sugar poured from a spoon piles up in a heap. Take some away from the bottom of the heap, and more rolls down. Coal does the same. Fire in the Spencer Gable-Grate takes fuel away from the bottom and more automatically rolls down to keep the fire bed uniform in depth.

as half his annual fuel bill. In a comparatively short time, a Spencer not only pays its slight additional cost but its entire cost, in the amount of money it saves each year on fuel.

A Spencer requires attention only once

in 12 to 24 hours.

Spencer Heaters for steam, vapor, and hot water heating have been in successful use for more than thirty years. If you require any further information about the Spencer, write for illustrations and specifications with guaranteed capacities. We shall be glad to send you the names of architects near you who use the Spencer in their own homes for its convenience and saving. Spencer Heater Company {Division of Lycoming Manufacturing Company}, Williamsport, Pa.

even before he uses it. With the first order for fuel its saving begins. The Spencer will burn, efficiently, any small size of coal or coke.

No. 1 Buckwheat anthracite, for instance, costs an average of half the price of domestic anthracite sizes, so the home owner saves as much

Your HEATING and VENTILATING FILE is INCOMPLETE

FREE TO ARCHITECTS

.. without this "SIROCCO" BOOK

You naturally want to keep informed on the best and most modern Heating and Ventilating Methods. To that end we have prepared this 32-page book.


Beautifully illustrated, The SIROCCO BOOK contains valuable information on mod-

ern heating methods ... helpful installation diagrams ... capacity tables ... technical data and many other interesting and useful facts. A splendid reference book on INDUS-TRIAL HEATING and VEN-TILATING for your file. Mail the coupon today.

AMERICAN BLOWER CORP., DETROIT, MICHIGAN CANADIAN SIROCCO CO., LTD., WINDSOR, ONTARIO BRANCH OFFICES IN ALL PRINCIPAL CITIES



Full Address

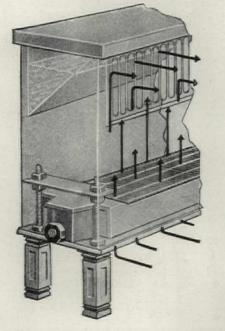


Selected for the Ball Brothers Memorial Hospital, Muncie, Ind., because of their beauty and ability to provide

Complete Circulation of Heated Air

Typical of the modern buildings in which McQuay Cabinet Radiators are being used, is the beautiful Memorial Hospital built by the Ball Brothers at Muncie, Indiana.

In this installationto conserve spacethe legs were eliminated and the radiators hung from the walls.



Cabinet RADIATOR A Complete Radiator-not just a cover

The phantom drawing shows comfortable heat is obtained the complete McQuay. Note that the heated air is impelled into the room (in a horizontal direction) with sufficient initial velocity to create positive circulation, distributing heat evenly and warming every spot in the room. The humidifying pan gives the air the moisture it must have for healthful, effective heating.

Due to the greater heating effectiveness of moist air, and the complete circulation provided by McQuay Radiators, with lower radiator temperatures-reducing heating costs considerably.

197

The attractive cabinet of heavy furniture steel (which completely hides the heating unit and the humidifying pan) can be painted or enamelled any desired color. The copper heating unit is immune from rust and corrosion, will not clog, and is practically indestructible.

Ask our nearest office for complete data on McQuay Cabinet and Concealed Radiators and Unit Heaters.

MEQUAY RADIATOR CORPORATION General Sales Office: Pure Oil Building, Chicago New York: 2148 Graybar Bldg. Newark, N. J.: J. F. McLaughlin Co., 738 Broad St.

Boston: 164 Federal St.

Cleveland: 291 E. 149th St.

REVIEWS OF MANUFACTURERS' PUBLICATIONS

DAVIS EXTRUDED SASH COMPANY, Lincoln, Neb. "Bronze Store Front Construction."

The use of well designed shop fronts, now to be found everywhere, has come about as the result of the decision of architects and merchants that something better was needed than the commonplace if not actually ugly store fronts which were the rule a few years ago and which even now are to be found in many places. But the efforts of architects and merchants might easily have come to naught had they not been supplemented by the coöperation of manufacturers of the materials of which shop fronts are built. This folder deals with the bronze for shop fronts supplied by the Davis Extruded Sash Company. "Long has there been the need for a heavy solid bronze sash which would permit the setting of glass without the necessity of embedding it in putty or other glazing com-pounds, so unsightly and objectionable in the better class of work. The Davis patented center fulcrum sash solves of work. this problem without the sacrifice of a single advantage, and at the same time it greatly reduces the danger of breakage and minimizes the amount of labor required in the setting of plate glass. Screw pressure is indirect, but posi-Furnished with or without ventilation, it can be ob-without screws in face." The folder is replete with tive. tained without screws in face." valuable data, one detail being that which deals with the setting of large sheets of glass. Architect, builder, mer-chant and building owner instantly appreciate the everlasting beauty of solid bronze. And all the advantages of this superior metal are wrought into Davis Solid Architectural Bronze Construction,-solid strength, perfect combination of all members, assured glass safety through its patented fulcrum principle, and concealed ventilation and drainage.

DIAMOND MANUFACTURING CO., Wyoming, Pa. "Architectural Grilles of Perforated Metal."

Architects and decorators have long objected to the use of radiators for steam or hot water heating upon the score of their marring the appearance of interiors in which they are placed. The efforts of manufacturers of radiators to render their output architecturally acceptable have been at best only partially satisfactory, and the present tendency among architects is to conceal the radiators, but to conceal them in such a way that their benefits as sources of heat are not impaired. This is done in many instances by setting the radiators in recesses or niches within thick walls and covering the niches with grilles of open work, or, where the walls are not sufficiently thick, by covering the radia-tors,--the tops and three or four sides,--with metal grilles. The success of this treatment depends of course on the grilles themselves being architecturally attractive and upon their being sufficiently open to permit the radiation of heat. This brochure is a study of just this problem. It illustrates and describes an assortment of grilles made of perforated metal,-an assortment sufficiently varied to make possible the selection of a grille for any use, while the percentages of their open areas have been so carefully worked out that the usefulness of the radiators as heating units can be easily "Diamond Grilles present a new range of percalculated. forated metal products in designs of artistic merit that make a definite contribution to the field of architecture and the building trades. The styles shown in this catalog emphasize the true beauty and decorative value now available in ingrille design fully meeting present-day architectural demands. Nation-wide acceptance of the plan of recessing radiators as the best general practice makes the matter of interior grilles of first importance. Carefully worked out detailing is now an essential in planning every heating or ventilating unit. The many fine installations shown in this catalog illustrate the point that the metal grille work in a building may be planned to contribute an element of real decorative value toward the interior scheme as a whole. Diamond designs are being specified generally by architects for office buildings, hotels, apartments, public buildings, churches and residences in all parts of the country. They are made up to specification only, to fit any size or shape of opening. They combine economy with artistic merit and extreme durability. Fully equal in appearance to cast grilles, they have greater strength with less weight and lower cost."

MISSISSIPPI WIRE GLASS CO., 220 Fifth Avenue, New York. "Black Tom Explosion, July 30, 1916."

Many Americans have probably forgotten the "Black explosion which occurred during the summer of 1916 Tom" and which rocked the whole of New York and the surrounddistrict. The explosion damaged a great number of ing buildings and totally wrecked others, while the extent of personal injuries was great beyond belief. The cost of re-pairing damages was likewise great, and the damage to pol-ished plate and window glass alone is said to have amounted to \$1 000000. This because is said to have amounted to \$1,000,000. This brochure is issued in the interest of wire glass, which withstood the concussion with little or no damage. The booklet presents illustrations which show buildings damaged and their wire glass cracked but still intact, protecting the contents of the buildings from exposure to fire or driving rain and dampness which might have ruined valuable machinery. The brochure says: "Work continued as usual. No harm was done to machinery or employes. It was not even necessary to replace the cracked glass, except for appearance, and that could be done at leisure. While on the other hand, in a building perhaps more elaborate in appearance and costing more for artistic design and finish, equipped with the cheapest form of window construction, when exposed to the shock, the glass was blown out and in some instances even the wood frames destroyed. Imagine the condition of tools and machinery in such a building after the explosion, and how much worse it would have been had the explosion occurred at 2 P. M. instead of A. M.! How many workmen would be in the hospitals with bandages over their eyes? How many men would come back to work at all to a trade which required their eyesight?" The explosion proved the value of wire glass.

UNITED STATES GYPSUM CO., 300 West Adams Street, Chicago. "The Gypsumist."

An unusually interesting number of The Gypsumist is the special number, recently issued, devoted to original docu-mentation on the Pyramid of the Sun, the Pyramid of the Moon and the Citadel at San Juan Teotihuacan. Photographs were made Mr. Gordon C. Abbott, and half-tones from others are presented in connection with historical notes and descriptions by H. A. Simons. These illustrations are especially interesting and timely, due to the great interest that is being taken in Mexican motifs by architects in this country, particularly in the California and Florida districts. Excavation is being carried on by Dr. Manuel Gamio, director of archaeology for the Mexican govern-ment. Teotihuacan is 28 miles northeast of Mexico City, and was one of the principal cities of the Toltecs, a people who developed a distinctive civilization between the period of Mayan ascendency and the rise of the Aztecs. The ruins here consist of two great pyramids, the Pyramid of the Sun and the Pyramid of the Moon, and a roadway known as the "Pathway of the Dead," bordered by small pyramids. The Pyramid of the Sun is the largest Indian mound thus far found in America, being 180 feet in height and rising in four sloping terraces to the summit, which was formerly crowned by a temple, no traces of which remain. The richly ornamented terraces on three sides have fallen into decay and the sculptures have been carried away, but fortunately, in ancient times, the Pyramid was enlarged by an addition of masonry to the fourth side, so that the sculptured stonework was buried and thus preserved in its original state. This ornament is in the form of a repeated motif consisting of the protruding head of the "plumed serpent" The tail with the feathered body in low relief. is in the form of a rattle and near it are other huge projecting heads with large circles on the frontals, said to represent the Obsidian butterfly, a divinity of great importance among the Toltecs. Although this motif is repeated over the whole expanse of the Pyramid, it is carved with such freedom and freshness that there is no slackening of expression. The whole is rhythmically arranged and gives an effect of very rich ornamentation. The illustrations have a decided value to designers, and this number of *The Gypsum*ist, like all the issues of this little publication, is filled with data of importance to the specification writers of architects and engineers and should be received and filed in every office.

FRESH AI

for 40,000 people in the world's largest auditorium/

268,000 square feet of floor space—seating capacity for 40,000 people—1,656 tons of fresh outdoor air to be pumped in every hour—2,568 tons of vitiated air to be exhausted!

Now you have a picture of the ventilating problem at the new Atlantic City Convention Hall, Atlantic City, N. J.

For this stupendous ventilating job—as for the great Holland Vehicular Tunnels connecting New York and New Jersey; the George A. Posey Tube connecting Alameda and Oakland, California; and other notable projects—Sturtevant Equipment was the choice of the engineers. 106 Sturtevant Fans—capable of handling 1,879,250 cubic feet of air per minute—comprise the installation!

B. F. STURTEVANT CO., Hyde Park, ECSTON, MASS. Plants at: Berkeley, Cal. — Camden, N. J. — Framingham, Mass. Galt, Ontario — Hyde Park, Mass. — Sturtevant, Wis. Offices in Principal Cities





Atlantic City Convention Hall, Atlantic City, N. J. Architects and Engineers: Lockwood, Greene & Co., Inc., Boston, Mass., General Contractors: M. B. Markland Co. Atlantic City, N. J. Heating and Ventilating Contractors: Riggs-Distler Co., Inc., Baltimore, Md.

BRASCO MANUFACTURING COMPANY, 5025 Wabash Avenue, Chicago. "Brasco Art Bronze Series."

"Many building owners and merchants find the cost of heavy bronze beyond the reach of their store front appropriations, so it remained for the Brasco Manufacturing Company to blaze the trail of an entirely new departure. After many months devoted to careful research and experiment, with pardonable pride, they announce the perfection of a decidedly novel and distinctive construction, two full size illustrations of which are presented, in this folder. Simple and pleasing in its rich tone effects, it at once breaks the bonds of plainness and places the shop window in which it is installed far beyond the pale of the commonplace. Nothing has been found so rich and appealing as bronze, and large sums have been spent in an effort to create something finer and more attractive in shop fronts." This folder says that all the qualities which are desirable in bronze are offered, by the company's service, at a price only slightly above the cost of ordinary copper construction. It also says that samples of its material will be sent for inspection to architects and contractors without obligation.

U. S. SANITARY SPECIALTIES CORP'N, 435 S. Western Ave., Chicago. "Soaperior Liquid Soap Dispensing."

Lavatories and wash basins are of course supplied with water, either hot or cold, by apparatus which brings water from a source of supply by gravity or pressure. The same lavatories may now be supplied with liquid soap by much the same system upon a smaller scale. The "Soaperior System," dealt with in this booklet, consists of an elevated soap tank of any desirable size, which can be installed at any distance above the soap supply line, from which soap is fed through a line of piping to especially designed hexagon, fool-proof valves. The valves are conveniently located, one over each wash basin. An unlimited number of valves can be fed from one soap tank for use in groups of wash basins, or the tank may be used with one valve for a single basin. The more modern and economical method in new building construction is to place a single large soap tank on the top floor or pent house of a building. The soap is piped from the tank to every wash room, thus bringing to each user a fresh, clean supply of liquid soap every time the valve is pushed. There is no leakage, evaporation, or waste where the "Soaperior System" is installed, for a pre-determined supply of 16 drops of soap is discharged into the hand at every push of the button.

RHINELANDER REFRIGERATOR CO., Rhinelander, Wis. "Rhinelander Handbook of Refrigeration."

A generation ago the use of ice was regarded as very much of a luxury. Ice was Nature's product, "cut" each winter from frozen lakes or ponds and packed away in sawdust in "ice houses" for use when the heat of summer made its chill necessary. Then came the era of manufactured or "artificial" ice to supplant Nature's product, and along with it came the development almost to the point of perfection of the household refrigerator to take the place of the long-used "ice chest." It is hardly to be imagined that the use of the extremely well developed refrigerators which use ice will ever give way to use of refrigerators chilled in any other way. Useful as it undoubtedly is, mechanical refrigeration requires the use of considerable apparatus, which while wholly practical in hotels, apartment houses and other large structures is likely to be rather beyond reach of those who live in individual dwellings. This interesting volume contains a carefully written survey of the use of ice and its different uses, analyzing the refrigerator and the materials,—wood, metal, cork, etc.,—of which it is built. The greater part of the volume is given up to an excellent presentation of the superb assortment of refrigerators supplied by the Rhinelander Refrigerator Company. Every detail which could interest an architect or engineer is illustrated and described, the illustrations including blue prints. The volume is of particular value to architects whose practice involves residences or apartments.

RICHARDS-WILES MFG. CO., Aurora, Ill. "Distinctive Garage Door Hardware." A brochure on its selection.

The coming of the automobile brought with it the garage wherein the car is stored, and the garage itself has gone through many stages of development until it has become a highly complex institution. There are, of course, many types of garages, from the most primitive, which houses the family Ford, to the vast city garages, which accommodate daily hundreds if not thousands of cars of all kinds, these garages being equipped with ramps, elevators, and every detail which could promote their smooth functioning. This brochure does not deal with elevators or ramps, but with the hardware of garage doors, a subject which is itself sufficiently complex to fill 160 pages, each $8\frac{1}{2}$ by 10 inches in size. The variety of such hardware is great enough to astonish anyone not familiar with the subject, from the tiniest detail to the automobile turntables, which of course are useful in many places, since they render unnecessary the backward motion of a car, often hazardous.

Grant M. Simon announces his removal to 1500 Walnut Street, Philadelphia.

Home Smith & Company announce the opening of new offices at Lambton Mills, Ont.

Warren, Knight & Davis are occupying new offices in the Protective Life Building, Birmingham, Ala.

A. Abramson, designer and builder, has opened offices at 9316 Oakland Avenue, Detroit. He desires the catalogs and other publications of manufacturers.

Kenneth F. Jones announces the opening of an office for the practice of town planning and landscape architecture at 910 Kahl Building, Davenport, Ia.

Robert W. Dickerson and Emery W. Rhoads announce the formation of a partnership under the name of Dickerson & Rhoads, with offices at 1001 Huron Road, Cleveland.

Fred G. Rounds announces the opening of offices in the Advocate Building, Chehalis, Wash. He desires the samples and publications being distributed by manufacturers.

Samuel E. Hillger, architect, and Wallace P. Beardsley, architect and engineer, announce the formation of a partnership with offices in the Seward Block, Auburn, N. Y.

Swartz & Ryland, of Fresno, announce the opening of a branch office at 301 Pearl Street, Monterey, Cal. They desire the catalogs and other publications of manufacturers.

In an advertisement which appeared in the July issue of THE ARCHITECTURAL FORUM, Mr. Paul M. Hesser, Jr., was referred to as "Chief of the Bureau of Design, Bureau of City Architect, Philadelphia." This was in error, inasmuch as Mr. Hesser was formerly the Chief of the Bureau of Design, but has been practicing architecture independently from his office in Philadelphia, for the past three years.

VAN RENSSELAER P. SAXE, C.E.

Consulting Engineer

STRUCTURAL STEEL CONCRETE CONSTRUCTION

Knickerbocker Building

Baltimore

Through this miracle of engineering—the Holland Tunnel, connecting New York City with New Jersey—15 million motor cars pass annually. Materials used in its construction and preservation have been put to the mostsearchingtests. They must hold up in service.



In the most amazing Tunnel ever built SONNEBORN'S PAINT protects the structural steel

When you think of building protection and preservation, it is well to think of Sonneborn. For Sonneborn, specializing in this field, has brought science to its aid in the creation of scores of leading preservative products—not the cheapest but the best on the market today.

You know Lapidolith, the original concrete floor hardener. This is a Sonneborn product.

Then there is Hydrocide Colorless for waterproofing exposed exterior walls. Unlike others, it will not run in hot weather or crack in cold. Like Lapidolith, it penetrates deeply beneath the surface, giving permanent, deep seated protection.

Lignophol, the penetrating preservative for wood floors, is without an equal for durable protection.

And Sonneborn Paints—the Cemcoat line, Sonnotint and many others are specialized products, each specially designed to excel in its particular protective application.

Specify Sonneborn Products for Lasting Protection.

L. SONNEBORN SONS, INC. 114 Fifth Avenue, New York

Please send information on	the following products:
Lapidolith	Cemcoat Interior Paint
Hydrocide Colorless	Cemcoat Floor Enamel
Cemcoat Exterior Paint	Lignophol
Name	
Concern	

INDEX TO ADVERTISING ANNOUNCEMENTS

PART 1-ARCHITECTURAL DESIGN

rick CompanyThird Co n Flat Glass Company	52	Georgia Marble Company, The Guastavino Company, R	16 7	National Terra Cotta Society New York Galleries, Incorporated	41	
n Face Brick Association n Walnut Manufacturers Asso- on	70 40	Hamlin, Irving Hanley Company	76 1	Orange Screen Company Ornamental Plasterers	74 42	
n Window Glass Company tural Decorating Company	51 42	Hartmann Sanders Co Hauserman Company, The E. F	48 27	Pass & Seymour, Inc.	50	
ng Cork Company al Construction Company, The ed Tile Manufacturers	19 71 3	Heinz Roofing Tile Co Holophane Co., Inc Hope & Sons, Henry	4 78 20	Peaslee-Gaulbert Company, Incorporated Pennsylvania-Dixie Cement Corporation.	· 63 54	Ł
Corporation	32	Improved Office Partition Co. 36, Fourth Co		Pratt & Lambert, Inc Ramp Buildings Corporation	67 11	-
e Chandelier Mfg. Co os. Keene's Cement Co	78 79	Indiana Limestone Company Jackson Company, Wm. HSecond Co	over	Receivador Sales Company Reeves Co., Robert C	72 72	4
gton Limestone Co Floors Company, Inc	14 29	Jacobson & Company	42	Roddis Lumber and Veneer Company Russell & Erwin Manufacturing Com-	49 23	
Company, The	57	Kawneer Co., The	39	sheldon Slate Co., F. C	12	
t Hardware Co., The Products Corporation	83 24 70	Kosmos Portland Cement Company, In- corporated	69	Smith Woodworking Co., Inc., Geo. W. Smyser-Royer Co	45 88	
Metallic Paint Co	70 31	Kraftile Company	44	Stanley Works, The Stone & Webster, Incorporated	22 34	
m-Nairn, Inc P. & F Companies Service Bureau, The.	21 48	Libby-Owens Sheet Glass Company, The Louisville Cement Co., Incorporated Ludowici-Celadon Company	53 13 6	Todhunter, Inc	44 50	
		Lutton Company, Inc., Wm. H	52	Tuttle & Bailey Mfg. Co	44	a.
Furniture Co Decorative Supply Company	42 43 42	Macbeth-Evans Glass Company McKinney Manufacturing Company	87 52	U. S. Gutta Percha Paint Co	61	
Corporation		Mississippi Glass Company Missouri Portland Cement Co Modern Bronze Store Front Company	81 77 15	Valentine & Company Vitrolite Company, The Voigt Company	59 46 42	
cher Lead Company, The	2	Mount & Robertson, Inc Murphy Varnish Company	80 65	Weis Manufacturing Co., Inc., Henry	18	
& Jirough Co., The	42	National Lead Company	76	Western Pine Manufacturers Association "White" Door Bed Company, The Wilson Corporation, The J. G	50 47 80	
Corporation, The	85	National Mortar & Supply Company	17	wison corporation, The J. G	- 50	

PART 2-ARCHITECTURAL ENGINEERING AND BUSINESS

Alberene Stone Company	184		194	Petroleum Heat & Power Company 203
American Blower Corp	196		101	Pick-Barth Companies, The Albert110, 111
American Brass Company, The. Fourth C	over	Home Incinerator Co	173	Pfaudler Company, The112, 113
American Laundry Machinery Company,		Hubbell, Incorporated, Harvey	121	Rail Steel Bar Association 183
The	108			Raymond Concrete Pile Company 91
American Radiator Company	93	Imperial Brass Mfg. Co., The	162	Richards, Wilcox Mfg. Co Second Cover
American Rolling Mill Company, The	141		182	Richards, Wilcox Mirg. Co Second Cover
A. P. W. Paper Company	114	International Nickel Company, The 127,	161	Sarco Co., Inc 170
Armstrong Cork and Insulation Company	155		124	Sedgwick Machine Works 168
Automatic Electric, Inc	163		134	Servel Sales, Inc
			193 190	Sonneborn Sons, Inc., L 201
Baldor Electric Company	146		186	Speakman Company 132
Barrett Company, The	165	Johns-Manville Corporation	100	Spencer Heater Company 195
Bates Expanded Steel Truss Co	174	Kalman Steel Company	181	Spencer Turbine Co., The 192
Bethlehem Steel Company	176	Kerner Incinerator Company	146	Standard Conveyer Company 104
Bird & Son, Inc	168	Kewanee Boiler Corporation	92	Stavnew Filter Corporation 172
Brunswick-Balke-Collender Co., The	159		170	Steel Frame House Company 185
Byers Company, A. M	142	Köhler Co	130	Structural Gypsum Corporation 179
Cabot, Incorporated, Samuel	100			Sturtevant Co., B. F 199
Carter Bloxonend Flooring Company	95	Lupton's Sons Company, David	94	
Central Foundary Company, The138,				Trane Company, The 189
Chromium Corporation of America	128	MacArthur Concrete Pile Corporation	188	Trenton Potteries Company, The 131
Church Manufacturing Co., C. F	140	Maddock's Sons Co., Thos	133	Troy Laundry Machinery Co., Inc 100
Clow & Sons, James B	135	Masonite Corporation	109	Truscon Steel Company 90
Cohoes Rolling Mill Co	137	Master Builders Company, The	97	This I Mart De last Co The 164
	183	McCray Refrigerator Sales Corporation	99	United Metal Products Co., The 164 United States Gypsum Company 122
Concrete Steel Co	175	McQuay Radiator Corporation	197	U. S. Mineral Wool Company 170
Cowing Pressure Relieving Joint Co	172	Milwaukee Valve Co	96	C. S. Mineral Wool Company 170
Cutler Mail Chute Co., The	140	Modine Manufacturing Co	188	Vonnegut Hardware Co 124
		Moulding Floor Co., Thos	148 129	Vortex Manufacturing Co., The 178
Dixon Crucible Company, Joseph	119	Mueller Co	129	forter manufacturing out, institution and
Douglas Co., The John	136	Nash Engineering Co., The98,	151	Warren Webster & Company 105
Dunham Co., C. A	191	National Fireproofing Company	89	Wasmuth-Endicott Company
Duriron Company, The	140	National Lumber Manufacturers' Asso-	05	Weber Costello Company
	004	ciation	117	Weil Pump Company 172
Electrol, Inc., of Missouri	204	National Radiator Corporation		Westinghouse Electric & Manufacturing
Excelso Products Corporation	18/	National Tube Company		Company 169
E. I. C. L. Law Company The	152	Nelson Corporation, The Herman 143,		Wilmot Castle Co
Fulton Sylphon Company, The	133	North Western Expanded Metal Co., 102,		
General Electric Company	167			York Ice Machinery Corporation. Third Cover
Globe Ventilator Co	184	/Otis Elevator Company	168	Youngstown Sheet & Tube Co., The 147

Acme Br Adamsto American ciati American Architect Armstron Art Meta Associate


Bakelite Beardsle Best Br Bloomin Bonded

Carney Casemen Circle A Clay Pr Clinton Columbia Congoleu Corbin, Curtis C

Decorate DeLong Detroit Driwood DuPont

Eagle-Pi

Fischer Frink



Petro Oil Heat for Hospitals

Most of the larger hospitals completed in New York City during the last few years have been equipped with oil heat.

December, 1928

This definite trend is based upon the inherent ability of oil to generate steam more cleanly, more quietly, and more efficiently

Partial List of Petro Installations in Hospitals

BETH ISRAEL HOSPITAL	.New York City
BOSTON CITY HOSPITAL	
BROOKS HOSPITAL	. Brookline
FOREST HILLS HOSPITAL	
HARVARD MEDICAL GROUP— ANGELL MEMORIAL (Animal) PETER BENT BRIGHAM HOSPITAL CANNEGIE LABORATORY CHILDREN'S HOSPITAL HARVARD DENTAL SCHOOL. HOUSE OF THE GOOD SAMARITAN HUNTINGTON MEMORIAL INFANTS HOSPITAL LYING-IN HOSPITAL MEDICAL SCHOOL DORMITORY	Boston
FREE HOSPITAL FOR WOMEN	. Brookline
HOLY GHOST HOSPITAL	. Cambridge
HOMEOPATHIC HOSPITAL	. Providence
ALTA VISTA HOSPITAL	.New York City
MASSACHUSETTS GENERAL HOSPITAL	. Boston
MASSACHUSETTS HOMEOPATHIC HOSPITAL	Boston
RHODE ISLAND HOSPITAL	. Providence
ST. JOSEPH'S HOSPITAL	. Providence
UNITY HOSPITAL	Brooklyn, N. Y.
WESTERLY HOSPITAL	.Westerly, R. I.
WOONSOCKET HOSPITAL	. Woonsocket

than any other fuel. The dirt, dust and disorder incidental to coal delivery and ash removal find no welcome at the modern hospital.

The preference for Petro Oil Heating Equipment is very decided. With industrial burners ranging in capacity from 50 h.p. to 1000 h.p. boilers there is an exact size for every type and style of heating plant. The use of the heaviest grades of oil effect a noteworthy economy.

Petro Oil Burners for residences will handle any radiation up to 17,500 sq. ft. of steam. All are listed by the Underwriters Laboratories, all are automatic, all use the same grade of low cost fuel oil. Write today for technical data pertaining to Petro Oil Heat for any type of structure in which you are interested.



Petroleum Heat and Power Company Makers of Oil Burners since 1903 STAMFORD, CONN.

Fess System Company-(Subsidiary) San Francisco, Cal.

Part Two

Dependable OIL HEAT for Buildings of all Types and Sizes

ELECTROL automatic oil heat is as practical for apartments, churches, schools, librarics, banks and stores, as it is for private homes. Buildings of every type and practically every size are being successfully heated with Electrol Automatic Oil Burners.

Here is modern, automatic oil heat at its best...Quiet... Economical...All-Electric... Entirely Automatic operation. ...Providing the comfort of an unvarying temperature, with convenience and a saving of labor. A flood of warmth for coldest weather ... Mild heat for mild weather — always thermostatically controlled.

The Oil Burner with The Master Control

Every phase of Electrol's operation is under the automatic supervision of *The Master Control* which stands watch day and night like a living sentinel at the furnace door, regulating the flow of oil, timing the ignition, governing combustion.

A complete oil heating service is available wherever Electrol is sold, backed by a sound, large and growing manufacturing organization.

When you specify Electrol automatic oil heat you know that the burner will be correctly installed. The men whodo the work have been thoroughly trained at the factory.

Following rigid operating tests at the factory the burners are received by

Electrol dealers completely assembled, just as they were when tested. An Electrol burner does not have to be assembled be-











KNOW ELECTROL BY THE BUILDINGS IT HEATS

The illustrations shown here indicate the wide variety in typesandsizesofbuildings which are being successfully heated by Electrol, emphasizingits desirability whatever the heating requirements may be. Electrol operates with high efficiency in any type of heating plant.

fore it can be installed, simplifying the installation and doubly assuring dependable operation right from the start.

Purchase of Electrol can be financed along with the financing of the new building.

Send for A. I. A. Folder Write for the Electrol Regulation A. I. A. Folder. Or, if you prefer, consult

the Electrol Sales and Service Representative in your city. Electrol, Inc. of Missouri, 179 Dorcas St., St. Louis, U. S. A.



High praise of Electrol is bestowed by owners everywhere. The fine things which are being said about the Electrol automatic oil burner might imply that it is high in price... Electrol comfort is within reach of all.

This Coupon is for Your Convenience

Electrol, Inc. of Missouri, 179 Dorcas St., St. Louis.
Gentlemen: Please send the Electrol Regula- tion A.I.A. Folder.
Name
Address
City State



The OIL BURNER with The Master Control Listed as Standard by the Underwriters' Laboratories, and bears their label Member of the Oil Heating Institute


ELECTROL

YORK SUCCESS is attributable to the fact that most refrigeration problems are intricate and require the kind of specialized engineering ability which YORK engineers are qualified to offer. Systems designed, recommended and installed by YORK engineers exactly meet the peculiar requirements of each user.




Wherever an unusual refrigeration problem has been solved, you generally will find that YORK engineers have been called upon. The illustrations show the YORK installation in the establishment of G. J. Fuerth & Co., New York, importers and exporters of furs.

YORK Refrigeration is available in many types and capacities to meet the requirements of every business which needs refrigeration. YORK engineers are glad to co-operate with architects on any question involving refrigeration.



Ask us to show you how to get the most efficient refrigeration at lowest cost.



EDM PRONDZINSKI

Anaconda now offers Brass Pipe to meet all conditions

for normally corrosive waters—Anaconda 67* Brass Pipe for highly corrosive waters—Anaconda 85* Red-Brass Pipe

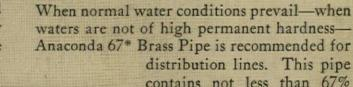
HANGING conditions due to the chemical treatment of water to insure purity and to the rapid growth of population, with the consequent need of going far afield for water supplies have brought about new problems which seriously affect the average life of water pipe.

Sixteen years ago the American Brass Company, anticipating present day corrosion problems, undertook through exhaustive tests to determine the alloys of copper and zinc which most effectively resist various degrees of corrosion.

From 1912 to 1922, pipes made of different metals were subjected to the constant action of extremely corrosive water at a regulated temperature of 70° F. Conditions were carefully controlled to

insure uniform comparative results and at the conclusion of the tests, the specimens were carefully examined and analyzed.

During the succeeding six years these laboratory results were checked by further experiment and actual usage. As a result of this



meet every degree of corrosion.

research, The American Brass Company now

offers two kinds of Anaconda Brass Pipe to

contains not less than 67% copper and is semi-annealed, seamless and guaranteed to be structurally sound and physically perfect.

For conveying filtered waters and surface waters, particularly when drawn from sources of peaty origin, which may be high in carbonic acid content and low in alkalinity, Anaconda 85* Red - Brass Pipe is offered as the best corrosion-resisting pipe commercially obtainable. It contains not less than 85% copper, is

semi-annealed, seamless and guaranteed.

For underground service lines with threaded fittings, and for other pipe lines subjected to corrosion from the outside as well as the inside, Anaconda 85* pipe is recommended regardless of the water conditions.

*The trademarks "67" and "85" are registered in the U. S. Patent Office and in Canada.

The Technical Department of The American Brass Company is prepared to cooperate with Architects and Engineers in determining the character of local water supplies and to recommend the correct alloy of Anaconda Pipe to use under specific conditions.

THE AMERICAN BRASS COMPANY General Offices: Waterbury, Connecticut Offices and Agencies in Principal Cities Canadian Mills: Anaconda American Brass Limited, New Toronto, Ontario

ANACONDA BRASS PIPE



Sixteen years ago the American Brass Company's metallurgists began exhaustive tests to determine the copper alloys which best resist various degrees of corrosion encountered by water pipe.