DLD-HOUSE PERIOD-INSPIRED HOME DESIGN


Furnishings • THE WING CHAIR • COMPANION FABRICS • PICTURE FRAMES

AN ARTIST'S UPDATE Brownstone beauty



UNIQUELY AMERICAN

AT A TIME WHEN LOVE LETTERS WERE COMPOSED ON NEWFANGLED MACHINES, GUSTAV AND LEOPOLD STICKLEY STRUCK DOWN THE STATUS QUO AND WROTE A NEW CHAPTER IN THE HISTORY OF FURNITURE DESIGN AND CRAFTSMANSHIP. THEIR GREAT AMERICAN GENIUS DEFINED A SIGNIFICANTLY ENDURING STYLE - THE MISSION OAK COLLECTION, A LOVE LETTER TO ARTISTIC INNOVATION. COLLECT YOUR OWN ANTHOLOGY OF STICKLEY MASTERWORKS. CALL 315.682.5500 TO ORDER A FULL-COLOR CATALOG OR TO LOCATE THE STICKLEY DESIGN SHOWROOM NEAREST YOU.



L. & J.G. Stickley, Inc. Stickley Drive, P.O. Box 480 Manlius, NY 13104-0480 www.stickley.com

The Circa collection

-a Belle Epoque revival.



Capturing the spirit of a golden era when the traditional gave way to exciting new concepts, the Circa collection features a sconce light with a nightlight feature, tilting beveled mirror, hotel shelf with hooks and a diverse range of bathroom accessories. Finished by hand in the finest solid forged brass.



ine bathroom accessories, lighting and decorative hardware

T. 888.469.6511

F. 803.547.6356

E. info@gingerco.com

Circle no. 209

www.gingerco.com

Do You Dream In Color?

Genuine, forged brass doorsets in a rainbow of luscious finishes. Engineered for new construction and historic renovation. Available through your local hardware dealer. Lifetime mechanical and finish warranties. 1-800-522-7336 • www.nostalgicwarehouse.com



Nostalgic Warehouse.

The Original Vintage Style Hardware Company



A Touch of the Tropics

The Old Havana Fan by Fanimation, inspired by Ernest Hemingway, makes a statement about boundary-free living and the power of an adventuresome spirit. The magic and mystique of Havana is captured in this exotic fan, offering timeless beauty and enduring romance. Choose from wall, pedestal, ceiling and floor/desk units in finishes in polished brass, pewter and antique copper and a choice of two custom carved columns. Grace your home with The Old Havana Fan...and put a little adventure into your life. Q

CEILING UNIT Motor Assembly (FPH21ORS) shown with Ceiling Unit (FPH81RS)

WALL UNIT Motor Assembly (FPH210PW) shown with Wall Unit (FPH61BL)

PEDESTAL UNIT Motor Assembly (FPH2LOAC) shown with Pedestal Unit (FPH2LBL) and Custom Carved Post (FPH7OCP)



945 Monument Drive Lebanon, IN 46052 888.567.2055 www.fanimation.com

U.S. and Foreign patents pending ©2002 Fanimation

FLOOR/DESK UNIT Motor Assembly (FPH210PB) shown with Floor/Desk Unit (FPH41BL)







table of CONTENTS

VOLUME VIII, NUMBER 6

VISITS

54 Renovation, Family Style

An artist is her own interior designer—and the result is a sparkling house, full of warmth and light. BY PATRICIA POORE 2I

60 Manhattan Aesthetic

In an 1894 brownstone, a new palette and fine antique furniture set off period-perfect rooms. BY BRIAN D. COLEMAN

PERIOD INTERIORS

68 Tudor Tutorial

Learning from the finest expression of Tudor in America. BY CATHERINE SEIBERLING POND

HISTORIC HOUSE TOUR

74 House of Tile

An extraordinary vision, it was outfitted by the founders of the short-lived but long-famous Malibu Potteries in 1929. BY MARY ELLEN POLSON

CONTEST WINNERS

78 Adding On: Design + Details

Our three winning additions truly improved the houses they grace, outside and in.

- 79 Good Match A detail-perfect enhancement. PHOTOGRAPHS BY MARK TADE
- 81 Going Up How to add an upstairs. PHOTOGRAPHS BY GREY CRAWFORD
- 84 Get It Right Renovation and new space. PHOTOGRAPHS BY MARK DARLEY/ESTO

200

ON THE COVER: In Vermont,

family-friendly rooms with warmth and color are the result of an artist's eye. Styled by Robyn Whitney Fairclough. Cover photograph by Carolyn Bates.

NOVEMBER

Nature Made It.

Minwax[®] Makes It Beautiful.



Wood adds natural warmth and beauty to your home. Especially when it's finished with Minwax.[®] From warm, rich wood stains to protective, clear finishes, Minwax offers a complete line of easy-to-use, quality wood

finishing products. Trust Minwax to make and keep all your wood beautiful for years to come.





MAKES AND KEEPS WOOD BEAUTIFUL®



Circle no.155

table of CONTENTS





Editor's Welcome Investing in fun.

Letters

- News & Views Wonderful fabrics; Zsolnay pottery; shows and exhibits; a Victorian landmark.
- Furnishings
- 8 Other Voices Ornament banished.
- 5 History Gardens The pocket garden is a livable extension of the house. BY NINA KOZIOL
- 40 Furniture Focus On a wing and a chair: 300 years. BY DAN COOPER

46 Decorator's Know-How How to choose companion fabrics. BY JAMIE GIBBS

- 86 Designer Specs New heating solutions for older houses deliver comfortable, even heat.
- 94 Decorator's How-To All about picture framing. BY REGINA COLE
- 101 Books Arts and Crafts textiles, so popular again today, are the key to finished rooms.
- 108 Ask the Editors Old office aesthetics.
- 113 History Travel A cog railway and cheddar wrapped in newspaper—the White Mountains.
- 126 Resources Find it here—or send away.
- 130 Motifs Cracked ice is everywhere.



he one, the only, the original.

If you're looking to create an inspiring bath or kitchen, choose faucets from Harrington Brass Works[®]. The Harrington products look exceptional and perform reliably time after time. Choose from over 20 finishes including Harrington's own Perma Brass[™] Finish. For fittings and accessories that make a statement and stand apart from the rest, accept no imitation... insist on the original, Harrington Brass Works[®].



7 Pearl Court • Allendale, NJ 07401 201.818.1300 • fax 201.818.0099 www.harringtonbrassworks.com

editor's WELCOME

Investing in fun

NE OF THE THINGS I appreciate about my work is how far away it stays from current events. Sure, the day's news is inescapable everywhere (and so is its impact), but I like this quiet place where I come to look at photos of rooms a century or two old. I know full well that their inhabitants weathered personal and civic booms and busts. But that's beside the point here. • Still, this is a business, money is an issue, and none of us is eager to look at our 401(k) statement. Is there a silver lining? Maybe it's that we have permission once again to believe in real estate. • In the long term, you can't lose with established real estate that you improve. And isn't that exactly what all of us are doing? Our houses are increasing in value, with dips and valleys but almost always up. Meantime we get to live there, enjoying them fully, discovering history made tangible, even adding to them



beautiful things of lasting quality. (Have you really looked at the products advertised in these pages? When I see them at renovation trade shows I want to buy a dozen more houses, so that I might paint them in polychrome, furnish them, and have a place for the tiles, wallpapers, and lamps I see.) At the risk of sounding naïve: There's no contest. Stocks and bonds are pretty maintenance-free but they give no pleasure until you cash them out. • Like everybody, I'm worried—about money set aside and the

fixed incomes of relatives. But, not yet at retirement age and with an income, I'm fortunate to have options. I might just choose, for example, to buy another old house—not a dozen, but maybe one; some battered cottage that needs me, perhaps—because now I can justify it. When the invisible money put away for college, or for a rainy day, was growing (on paper), it was hard to imagine removing it from its economic petrie dish and buying a wreck that I would undoubtedly over-restore. I could just see the eyebrows raised at my risk-taking and time-wasting. So I didn't do it. Now, I just might. It's a good bet after all, and it thrills me. • Your house is a great investment. Treat it well, and find great satisfaction living there.

Strift



VOLUME VIII, NUMBER 6

editor-in-chief Patricia Poore E-MAIL: letters@oldhouseinteriors.com

> art director Inga Soderberg

senior editor Mary Ellen Polson

Sharlene Gomes

contributing editors

Regina Cole BOSTON Brian D. Coleman SEATTLE Elmo Baca SANTA FE

Lynn Elliott visits Vicki Johnson Gardens Susan Mooring Hollis design

Lori Viator E-MAIL: lviator@oldhouseinteriors.com

Joanne Christopher

Becky Bernie E-MAIL: bbernie@oldhouseinteriors.com

Grace V. Giambanco E-MAIL: grace@oldhouseinteriors.com

William J. O'Donnell

SUBSCRIPTIONS: Subscription service (800) 462-0211, back issues available at \$6.50 per copy (978) 281-8803. ADVERTISING: (978) 283-4721. EDITORIAL: (978) 283-3200. 108 E. Main St., Gloucester, MA 01930. WEBSITE: oldhouse interiors.com POSTMASTER: Send address changes to Old-House Interiors, PO Box 56009, Boulder, CO 80328-6009. © Copyright 2002 by Gloucester Publishers. All rights reserved.

Printed at The Lane Press, South Burlington, Vermont.


FARROW&BALL® Manufacturers of Traditional Papers and Paint

 Showroom:
 Suite 1519
 D&D Building
 979
 Third Avenue
 New York
 888
 511
 1121

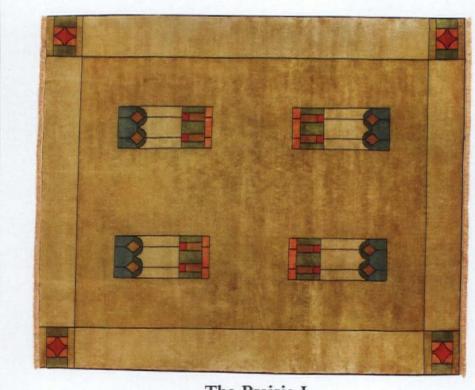
 Atlanta 404 233
 8645
 • Chicago
 312
 467
 6274
 • Dallas
 214
 741
 2338
 • Houston
 713
 623
 4030

 Los Angeles
 310
 659
 1400
 • Philadelphia
 215
 561
 6160
 • Washington
 202
 646
 0260


www.farrow-ball.com St Antoine ref. BP947



Circle no. 23



The Prairie I PC-33A



The most authentic and beautiful carpets in the arts & crafts tradition come from our looms to your floor.

> Call us for a dealer in your area. 800.333.1801

www.artsandcraftscarpets.com



REVIVAL LIGHTING Affordable • Authentic • Restored

Vintage lights, along with classic re-created period lighting

Extraordinary designs – Crafted by hand





SPOKANE (p) 509.747.4552 main store SEATTLE (p) 206.722.4404

> VISIT OUR ONLINE CATALOGS: www.revivallighting.com www.lightstore.net

Arts & Crafts Wallpaper, Fabric and Carpet

"JAPANESE CARP" by Candace Wheeler.

Reproduced as wallpaper (shown), printed fabric and now also as a woven lace curtain, in association with the Mark Twain Memorial, Hartford, CT.


J.R. BURROWS & COMPANY Historical-Design Merchants P. O. Box 522, Rockland, MA 02370 800-347-1795 • www.burrows.com

Circle no. 22



How to keep your Victorian door from wearing Colonial hardware.

How do you get your locks, your lighting, even your bathroom fixtures to work with the style of your house?



LETTERS @oldbouseinteriors.com

EXTRAORDINARY ENGLISH

I HAVE EVERY ISSUE you've published and want to thank you for including articles about "old-house interiors" in countries other than the U.S. The article about Christopher Wood's Gothic schoolhouse was an unexpected pleasure. ["Gothic Enthusiast," page 62, Sept. 2002] England has so many extraordinary residences; it's refreshing to see them in the context of an American publication. I hope you'll give us more.

-LAURIE TAYLOR via e-mail

MORE COZY COTTAGES LOVE YOUR MAGAZINE. I would like to see more on cottages (with wide pineboard floors and real colonial interiors) . . .

gardening to enhance the "cozy" look ... something reachable for the less elite. Thanks so much for all your ideas and ways of improving interiors.

> —NANCY I. ROYER Chesapeake, Virginia

UPHOLSTERY ADVICE

AFTER READING "When to Upholster" [p. 96, January 2002], I have to add my two cents. For the past 30 years, I have been restoring upholstered furniture for museums and collectors. Period pieces pose more problems because of preservation issues and age.

A museum's goal is to preserve as much as possible, right down to fibers under original nails. The object is to restore; and not to do it again for as long as possible. (This could conceivably be as long as hundreds of years, [given] current ability to control environment.) This, however, is not always to be accomplished by using original materials. Acid-free materials, the use of staples, and modern insulating materials are but a few examples of better substitutes. Acid-free materials will preserve all components better. Nails will split frame wood; staples (in limited quantities) are the least intrusive of all fasteners. A wrap or insulating layer of Dacron is far better than any muslin cover. Muslin requires far more

> fasteners than Dacron and stresses the frame and cover fabric more than any other insulator. Dacron does not have to be pulled as tightly to hold its shape.

> Most *family* pieces will eventually require frame repairs or replacement of joints and nail-

ers. Good craftsmanship in making these repairs will add almost indefinite life to furniture. It's possible to safely redecorate upholstered pieces as often as a family might want often two or three times over the course of one lifetime.

> —THOMAS BAKER The Furniture Doctor Bloomfield, N.Y.

GOTHIC AND MORE: We've had several queries about the antique Gothic table shown on page 68 of the September issue. It's an antique from dealer Joan Bogart (Rockville Center, N.Y., and online), who specializes in Empire and Victorian furnishings and antique lighting. Call (516) 764-5712; joanbogart.com



Liberal married a conservative.

Conservative married a liberal.

Agreed on a door that can survive the occasional storm.



Some doors make a statement on their own. Matching elegance with strength, Marvin doors stand up to weather, time and differences of opinion. And since they're built to your exact specifications, you'll know they're always right. Learn more at **www.marvin.com** or call **1-800-268-7644** (in Canada, 1-800-263-6161) for a catalog. ©2002 Marvin Windows and Doors. All rights reserved. ®Registered trademark of Marvin Windows and Doors.



Circle no. 353

news & IEWS

Craftsman Weekend

Pasadena in October means Craftsman Weekend. This year, the largest Arts and Crafts event of its kind on the West Coast will be held Oct. 18-20. There are enough activities to satisfy any Arts and Crafts enthusiast, provided you register early enough. Bus tours will lead to Pasadena, Altadena, and a special tour of the Gamble House with restoration experts, paired with tours of Greene & Greenedesigned structures in Hillcrest and Little Switzerland. More than 65 exhibitors will offer selections of antique and reproduction furnishings and decorative arts; other events include lectures, open-house tours,



A Japanese-influenced writing set made in 1896 by Zsolnay, on loan from the Museum of Applied Arts, Budapest.

receptions, an art exhibit, and a silent auction. To register, contact Pasadena Heritage, (626) 441-6333, pasadenaheritage.org


Zsolnay at the Bard

You may not have heard of Zsolnay pottery, but you'll easily recognize its kinship to the finest decorative arts of the late-19th and early-20th centuries. Zsolnay began as a modest factory for simple dishes and architectural terra cotta in 1852 in southwest Hungary. Together the Zsolnay brothers, Ignac and Vilmos, developed their small family business into the largest ceramics firm in Austria-Hungary, Under Vilmos' direction, the factory produced richly decorated jugs and pots, and became known for its special glazes and ornamentation, including the porcelain-faience method developed during the 1870s. An iridescent eosin glaze developed in [continued on page 18]


PAUL FREEMAN, a self-professed fabric buff, didn't really start out selling textiles; in fact his first job was selling shoes. Twenty years ago Paul borrowed \$500 and two credit cards and hopped a jet to England. The rest was history. Paul was soon importing period textiles from Maltese lace to English velvet, selling mostly to designers and whole-salers. "But there never was enough old material for upholstering," Paul recalls, so he decided to reproduce his own. Three years ago Paul contracted with a mill to begin weaving jacquard fabrics in Art Nouveau and Arts and Crafts

patterns, paying particular attention to authentic colorways, now a hallmark of his lines. Where else can you find a good tapestry weave in period colors of brick

red or pale purple for reupholstering your Morris chair? His fabrics have been made into everything from handbags to pillows, as well as curtains and upholstery material. The most popular is the Celtic Knot design. His client's most common concern is teaching pets to respect fine fabric (it is possible). You can contact Paul at (310) 676-2424, or visit his website: archiveedition.com.—BRIAN D. COLEMAN



6 When we build, let us think that we build forever. Let us not be for present delight, nor for present use alone, let it be for such work as our descendants will thank us for . . . that men will say . . . 'See! this our fathers did for us.' **9** *— John Ruskin*, Seven Lamps of Architecture [1849]



Classic English Tile

Including Victorian Geometric floor tiles and Victorian, Art Nouveau, Edwardian and Art Deco wall tiles. All made in England to the highest standards of quality and authenticity, with showrooms in every state. Contact us now for free catalogs and the name of your nearest distributor.






Original Style Ltd Exeter, England, EX2 7LF.

email: info@originalstyle.com

Or visit our website: www.originalstyle.com A hammered brass cylinder vase (1900) and an ornamental box with snail legs (ca. 1912-13).



The Art of the Needle

English Arts and Crafts enthusiasts saw embroidery as a form of art, an opportunity to draw and paint with stitches. World-class English artisans will pursue this theme in an intensive five-day workshop Oct. 27-Nov. 1 at the Hotel Pattee in Perry, Iowa. Sessions will be led by Elizabeth Elvin and Alex and Julia Caprara of Anglicanum collaborative. Participants will learn how to visualize and draw or paint a design, and practice "painting with a needle" using silk thread and basic stitches like laid work, long and short, satin stitch, and French knot. Package options vary from two to five days, and participants receive a hotel discount. Contact the Hotel Pattee, (888) 424-4268, hotelpattee.com

ite vases, wall plates, lamps, and travs in the Art Nouveau and Art Deco styles became sought-after treasures for well-appointed interiors in this country and in Europe. The first comprehensive exhibition of Zsolnay's ceramics is open through Oct. 13 at the Bard Graduate Center Gallery in New York, 18 West 86th St. For more information, contact (212) 501-3000. bgc.bard.edu. -BRIAN D. COLEMAN

At the Armories

The Gramercy Park Antiques Show returns to New York's 69th Regiment Armory at Lexington Avenue and 26th St., Oct.18-20. Last fall, the always well-attended event was canceled in the aftermath of Sept. 11, when the armory was converted to a gathering place for victims' families, who came to register the missing. This year's show promises to be bigger and better, with half-a-dozen dealers joining

the show from England, making it truly an international event. European and American antiques, fine art, and period textiles, tapestries, and rugs will be on display. The show runs concurrently with the International Fine Art and Antiques Fair at the Park Avenue Armory (66th St.). Admission to the Gramercy Park Show is \$12, and free shuttle service is available between the two sites.




OPEN HOUSE Renamed for Queen Victoria by a well-meaning owner in the 1940s, the Morse-Libby Mansion (1858-1860) in Portland, Maine, may be the greatest surviving Italian villa in the country. The National Historic Landmark was designed by architect Henry Austin of New Haven as a second home for luxury hotel proprietor Ruggles Sylvester Morse, but its real claim to fame is its interior designer: **VICTORIA MANSION** is the earliest known commission by Gustave Herter. (Herter later founded Herter Brothers, the most famous design team of the late 19th century, with half-brother Christian in 1864.) Some 90 percent of the mansion's furnishings are original; consequently, the house

is p Bro rec the amit tou fror 041

is packed with the Aesthetic Movement details the Herter Brothers are famous for. Victoria Mansion Inc. recently received a \$400,000 federal challenge grant to restore the brownstone exterior, which needs at least twice that amount for repair. Victoria Mansion is open for guided tours Tuesday-Sunday from May through October, and from Nov. 29-Dec. 29. 109 Danforth St., Portland, ME 04101 (207) 772-4841, victoriamansion.org.

IT'S HERE AT LAST! the must-have Guide to period-inspired home design



Our DESIGN CENTER Sourcebook is the definitive

guide to period-inspired home products, from tile floors to wing chairs, hooked rugs to brass faucets. It's useful, for sure. Beyond that, it's beautiful! You'll find yourself returning to these pages again and again. You'll find it a useful navigation tool as you surf the Net for the best in home design. You'll also find it to be a great "coffee-table book," subtly hinting at your impeccable taste.

The companion volume to oldhouseinteriors.com

To order your four-color, 250-page copy of the Design Center Sourcebook, fill out and return this form.

I have enclosed a check for \$19.95 (\$14.95 plus \$5.00 shipping and handling) for a copy of the DESIGN CENTER SOURCEBOOK.

NAME


ADDRESS

CITY/STATE/ZIP

MAIL THIS COUPON TO: Old-House Interiors, Design Center Sourcebook 108 E. Main Street, Gloucester, MA 01930

OR CALL: (978) 283-3200 and use your MasterCard or Visa. (Mass. residents add 5% sales tax.)





ASHFIELD STONE LLC Rare and wonderful native stone from the Berkshires Countertops • Fireplace Surrounds Floor Tile • Custom Furniture Garden Pieces · Carved Sinks

Visitors Welcome/Call for information 413-628-4773

Circle no. 258

Circle no. 44

O.Drower 609, Carlisle, PA17013 • Dept.240

-800-367-1884

cumberlandwoodcraft.com

Mantels.

nd \$5.00 for

olor catalo hundreds

AD

DIRECT

FURNISHINGS

by Mary Ellen Polson

Gold and Silver •

Frank Lloyd Wright designed this formal dinner service for the famous (and now lost) Imperial Hotel in Tokyo. Rimmed in 22-karat gold, the porcelain service is newly available in reproduction from the original manufacturer. A five-piece place setting is \$180. Another Wright design, from 1897, has been adapted as two- and three-dimensional silver ornaments. Luxfer and Luxfer Prism retail for \$33 each. Call Uni-Art, (800) 443-4683, wrightstyle.com

Forties Throwback

Can't you imagine Veronica Lake's blond tresses waterfalling over the counterpane? This button-tufted headboard is a throwback to the 1940s. Fully upholstered on a hardwood frame, the queen-size bed frame retails for about \$1,842 as shown. From Thomas Pheasant for Baker, (800) 59-BAKER, bakerfurniture.com


FURNISHINGS

Damask a la Chinoise

Pagodas, butterflies, and blossomy trees float across a ground of subtly woven lampas in this classic Chinoiserie pattern. Mei Ling is available in 10 color combinations, to the trade only from Scalamandré, (800) 932-4361, scalamandre.com

Red and Black !

The Jaguar Gondola Bench is one of several reproductions of 18th-century red-and-black Chinese lacquer designed by Lynn Chase, who was inspired by family originals. The bench is 27" W x 14" D x 26" high. It retails for \$478. Contact Sarreid Ltd. (252) 291-1414, sarreid.com



The Emperor's New Bowl

Ch'ien Lung is an exact reproduction of a bowl made for the Chinese emperor in 1735. The deep-blue 13" bowl features unusual white-on-white decoration. It sells for \$650. For a dealer, contact Mottahedeh, (800) 242-3050, mottahedeh.com

▲ Gilty

A favorite means of embellishment during the Victorian era, ormolu looks like gold, but it's cast from brass or brass alloys. The antique example here is \$35 from Eugenia's Antique Hardware, (800) 337-1677, eugeniaantiquehardware.com

Chinese Fret

Inspired by period documents from the Gilded Age, Palace Fret's subtle, maze-like pattern shows its Asian leanings. Part of the Carriage Trade Collection, the paper is \$38 per single roll (4.5 square yards). Contact Brewster Wallcovering Co., (800) 366-1700, brewsterwallcovering.com

MICHELLE JOYCE (FABRIC; HARDWARE; WALLPAPER)





Designers & Cabinetmakers

PERIOD-INSPIRED CABINETRY

At the Kennebec Company we design and build period cabinetry inspired by the originality and craftsmanship of an earlier time. We welcome your questions and the opportunity to discuss our services. *Portfolio available for \$10.*

THE KENNEBEC COMPANY, ONE FRONT STREET, BATH, MAINE 04530 • TELEPHONE (207) 443-2131 www.kennebeccompany.com

FURNISHINGS

- Gaslight Electric

Should the look be gas or electric? Hedge your bets with this upand-down light fixture in polished brass. The chandelier is 28" wide, and the shades accommodate bulbs of up to 100 watts. It's \$730 from Antique Lighting Company, (800) 224-7880, antiquelighting.com

Gutter Jewelry -

These copper brackets are custom-made to fit your halfround gutters as they meet roof and rafter tail. In a variety of patterns, prices range from about \$28 to \$41 per piece (based on an order of 50 or more). Contact The Bungalow Gutter Bracket Co., (859) 335-1555, bungalowgutterbracket.com



Shining Aurora -

With its hammertone finish, Aurora has the look of beaten brass. One of several basins in the Sculptured Metals collection, the bowl is 15³/₄" in diameter by 7" deep. In polished brass, it retails for \$665. Contact Bates and Bates, (800) 726-7680, batesandbates.com

- Shutter Screens

These sturdy folding screens come with decorative hand-printed muslin inserts in a choice of designs. The Cottage Garden screen shown measures 96" wide by 66" high. It sells for \$1,295; custom work is available. Contact Kestrel Shutters, (800) 494-4321, diyshutters.com

Soapstone Classic -

This wood-burning stove combines classic elegance with the warmth of soapstone. The UL-rated Palladian comfortably heats four to five rooms on a single load of wood. Its Palladian "window" is doubleinsulated glass. The stove retails for \$2,195. To order, contact Woodstock Soapstone, (800) 866-4344, woodstocksoapstone.com







Heirloom Daybed

This square-footed *lit bateau* pulls out to form a luxurious queen-size bed with a special mechanism that pops up without hard edges or dividers. Chartres is made of solid cherry and retails for \$8,825, including latex mattress. Contact Simon Horn Furniture, (205) 871-6222, simonhorn.com







Brothers Blue 6

Aesthetic Blue is an adaptation of a Herter Brothers design. The Passion Flower wall fill is \$75 per 30-squarefoot roll. Borders, friezes, dados, and enrichments are \$29 to \$38 per yard. From Bradbury & Bradbury, (707) 746-1900, bradbury.com

Push Button -


Now you can update those worn out push-button lights in your Colonial Revival or Bungalow. These reproductions feature mother-of-pearl inlay and the characteristic "snap" when pressed. A two-button, three-way switch is \$15.95. Contact Classic Accents, (800) 245-7742, classicaccents.net



Peaceful Colors -

Pull together primary and accent colors quickly and easily with Benjamin Moore's new color combination cards. Created as an aid to the 48-color Serenity Collection, the system also works with any of Benjamin Moore's paint chips, including the Historic Color Collection. Contact (800) 344-0400, benjaminmoore.com

FURNISHINGS



-Art of the Frame

Frame shops that make their own frames are increasingly rare. Holton Studio constructs and hand-finishes its mitered, mortise-and-tenon, and lap-jointed frames on site, at prices that begin at about \$19.50 per linear foot. Contact Holton Studio Frame-Makers, (510) 450-0350, holtonstudio.com

Fretwork Grandeur -

Set the tone for any grand colonial or Federal home with the English fretwork mirror in solid curly maple. The ready-to-hang, beveled mirror measures 40¹/2" x 22". It's about \$530. Contact Virginia Metalcrafters, (800) 368-1002, vametal.com

- Gilded Oval

This carved, gilded mirror is made just outside Florence by Italian craftsmen. The flattering oval shape would complement a hall sideboard or a bathroom vanity. Measuring 36" wide by 33" high, the mirror retails for \$2,950. Contact Delmondo, (978) 449-0091, delmondolp.com

The Fairest of All

• Suspended -

Hang your pictures the traditional way with tasseled Victorian picture rail hooks suspended from mouldings. The 4'-long roped cords come in six colors. Including medallion, hook, and tassel, they're \$17.95 each. A single embossed picture hook is \$6.95. Both from Antique Hardware and Home, (800) 422-9982, antiquehardware.com



urban A R C H A E O L O G Y


THE VICTORIAN WASHSTAND PRODUCED BY URBAN ARCHAEOLOGY IN CARVED AND HONED WHITE CARRARA AND POLISHED NICKEL, OFFERS SPACIOUS SURFACES AND A CENTRAL DRAWER. AVAILABLE IN OTHER STORES, FINISHES, AND SMALLER SIZES.

FRANKLIN STREET, 285 LAFAYETTE STREET, 259 EAST 58TH STREET; NEW YORK CITY 1 Montauk Highway; Bridgehampton www.urbanarchaeology.com

4

1 4 3

otherVOICES



What Happened to Ornament

BY BRENT C. BROLIN

ROM THE BEGINNING, it would seem, ornament has been an integral part of virtually all cultures, gracing buildings, clothing, bodies, utensils, weapons, vehicles-almost every appurtenance of daily life. Ornament has beautified the most utilitarian and the most luxurious of objects, from the screws securing the knight's armor to the jars holding his lady's unguents. Perhaps ornament has been such a consistent part of human history because it has satisfied a need for beauty that all people share. With rare exceptions, when ornament could be used, it was, and, in most cases, in proportion to wealth. If there has been one constant in the history of the arts, it has been the lack of debate about the use of ornamentuntil our time. Barring the occasional sumptuary law, the nearly ornamentless, modern design of the twentieth century is an aberration. For perhaps the first time in the history of humankind, the surroundings of the most sophisticated and elegant classes of society have been characterized by a consciously celebrated poverty of ornament.

Three decades ago, I spent four postgraduate years studying architecture. I never once heard the words "ornament" or "decoration" uttered in the context of contemporary architecture. Nor, for that matter, can I recall having heard any building, traditional or modernist, being described as "beautiful" during that time.

The fact is that both "ornament" and "beauty" have been out of favor for a long time. The aversion to these terms did not begin with the modernism of the 1920s as many might think—but much earlier. From the middle of the nineteenth century, designers made it increasingly difficult to talk about the beauty of a design, or the attractiveness of its decoration, in purely aesthetic terms. Buildings were not beautiful, cozy, foreboding, gracious, stiff, or comfortable. Instead, through the so-called principles of design, they appealed to our intellect, and sense of morality: we were to appreciate their honest expression of structure, function, material, and so on. Succinctly stated, ideology replaced taste as the basis of discussion about the nature of beauty.

In sum, designers found it difficult to impose what they felt was "good taste" on a growing middle class whose "bad taste" was epitomized by an unrestrained love of ornament. The "principles of design" appealed to designers because they put them on a wholly different, intellectual plane. They no longer needed to speak in terms of taste or mere fashion. That was for decorators. Designers were concerned with morality.

Over the decades, the purpose of these principles has remained consistent: to influence the uninitiated to accept styles that they could not be persuaded to accept solely on aesthetic merit. Once that is understood, lay people and professionals alike should find it easier to ignore such self-serving ideologies. If that can be done, it will be possible to be less coy and [continued on page 30]

"Benjamin Moore" calls it Putnam Ivory.

I call it **neW**and improved."

When I want great looking protection for our home, I turn to a name I can trust -Benjamin Moore.[®] Their new premium exterior paints go on smoother, with excellent coverage and superior adhesion for long lasting protection.

LILLLILLILLILLILLILLILLI

I've always had confidence in Benjamin Moore[®] product quality, and my Benjamin Moore dealer's knowledge and expertise helped me get it right the first time. That's my kind of home improvement.



We make it simple to protect your home.™



1-800-6-PAINT-6 www.benjaminmoore.com

© 2002 Benjamin Moore & Co. Benjamin Moore, Triangle M and MoorGard are registered trademarks of Benjamin Moore & Co. We make it simple to protect your home is a trademark of Benjamin Moore & Co. self-conscious in using ornament, and perhaps to recapture the uninhibited pleasure in embellishment that marks the architecture and design of the past.

SINCE THE 1920S, modern designers have claimed that their work represents the "spirit of our times." The general public, on the other hand, who could recognize "our times" as well as anyone, has put up with modern design rather than embrace it. The reasons for the difference in attitude between design professionals and the public are complicated and interwoven, but one fact is quite clear: by rejecting the warmth and familiarity of traditional ornament, modernists ensured the alienation of the majority of the public, whose taste they were allegedly interested in improving.

Ornament, as the most visible manifestation of "bad taste" in the design arts, was the first element attacked. The ease with which design shed its traditionally ornamental skin in the early decades of the twentieth century is some indication of the length of the molting period. Artists had attained a new, loftier status in the late eighteenth and early nineteenth centuries and their new stature played an important role in the eventual rejection of ornament.

From antiquity to the 1800s, artists and artisans had been lumped together and relegated to the lower rungs of the social ladder. Their low social status was due largely to the fact that they practiced manual rather than intellectual arts. By the mid 1700s, an important shift in attitude was apparent throughout Europe: The visual arts of painting and sculpture had been designated "fine" by virtue of their exclusive concern with beauty rather than utility. As the fine arts were fine, the rest of the arts were, by extension, less fine. This effectively separated the artist from the artisan, whose arts-like pottery and metalworkwere also concerned with utility. This separation institutionalized a hierarchy among the design arts-the arts involving drawing (Italian disegno)-where none had been formally recognized before, and made the ornamental arts the sole province of second-rank artist citizens.



Circle no. 341

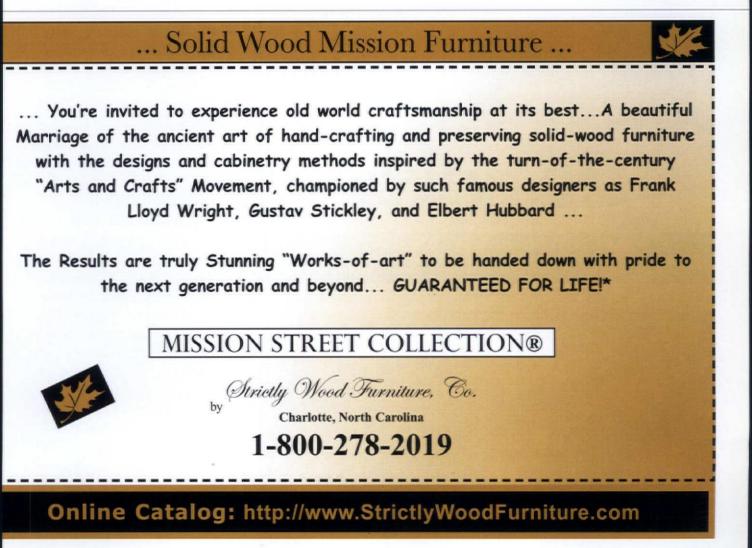
THE EXPONENTIAL GAIN in the prestige of the fine artists had a novel and unexpected impact on later developments in the decorative arts. By mid-nineteenth century, leading figures in the English art world were bemoaning what they saw as a disastrous decline in the quality of that country's decorative arts. In their search for remedies—first by improving the quality of design, and later by teaching "good taste" to the entire English buying public—the reformers adopted an approach similar to that which had enabled fine artists to raise themselves above the demands of popular taste a half-century earlier. English reformers provided artisans with pseudo-moral and pseudo-rational principles of design that permitted architects and designers to free themselves from the taste of the marketplace.

Couched in moral, not visual, terms, these principles raised designers above vulgar discussions of mere taste. Armed with their new principles, those who wanted to reform the decorative arts set out to impose their taste on an obdurate, uninterested, and often hostile public.

In the five decades between the Great Exhibition

of 1851, held in the famous Crystal Palace in London, and the turn of the century, the foremost English artists, designers, and critics fought and lost the battle to become arbiters of good taste. It was a slow-motion defeat, with countless skirmishes in which designers fired bolts of rhetoric and volleys of good design at the impregnable fortress of middle-class bad taste. Their failure to breech its battlements and subdue the excesses of the new middle classes was probably the single most important-and least acknowledged-ingredient in the decision of modern designers to abandon traditional ornament. By the first decades of the twentieth century, ornament had come to symbolize the enemy, the dreaded philistine. Frustration at failing to assert their own taste also played the key role in the unique reversal of the definition of beauty that took place around the turn of the century: what had been beautiful (the historical styles) was declared ugly, and what had been thought ugly (the new, industrial forms) was declared beautiful.

Oddly enough, at the beginning of this reversal



WIDE PLANK FLOORING



For over 35 years the Carlisle family has custom made traditional New England wood floors one at a time.

Call for your FREE brochure. 1-800-595-9663 Colorado 1-866-595-9663 Toll Free



www.wideplankflooring.com The Leading Name in Wide Plank Flooring

Circle no. 91

Curtains Up[™] new Arts & Crafts collection is the perfect complement to Arts & Crafts, Mission and Craftsman style décor. Four designs, in cast metal and resin, come in seven finishes with matching rods, rings, brackets and tiebacks. For the nearest distributor call (800) 461-0060 or visit us at www.steptoewife.com

Circle no. 687

designers did not yet object to ornament per se, only to the ornament favored by the marketplace. At the turn of the century, therefore, while progressive designers rejected the popular, historically placed ornament, they went about creating new ornament of their own, original invention. But by the 1920s, acknowledging their failure to win over the middle class to their version of good taste, the avant-garde renounced all ornament as part of a systematic rejection of middle-class aesthetic values in all the arts, from literature, through the visual arts, to music and dance.

Despite fervent protest, modernists could not resist the infectious urge to embellish. They created their own modern ornament, based on the natural colors and textures of materials, on structural exhibitionism, and on the vague notion of expressing a function. Eschewing the fussier, smallscale details that were always a part of traditional styles, modernists limited the scale at which their ornament operated. They produced buildings whose complicated forms themselves were ornamental, as rich in their own species of geometric convolution as any baroque extravagance.

Today all is well, we are told, for modernism's stranglehold on style is broken, and ornament has been recalled from exile. This is half-true. It is impossible to be completely at ease when breaking a century-old taboo, and the self-conscious awkwardness of much of today's ornament attests to the stillintimidating power of modernism.

FOR THE REST of the author's discussion, see Architectural Ornament: Banishment and Return, by Brent C. Brolin (W.W. Norton, 2000; © Brent C. Brolin). Excerpted by permission of Georges Borchardt, Inc., for the author.



Protection for young and old; hot and cold; neutral and bold.

Whether your concerns are saving on the high costs of heating and cooling, protecting your furnishings and artwork from premature fading, or UV protection for your family, VISTA® UVShield® Window Film is the clear answer.*



*99.9% UV Protection; The Skin Cancer Foundation and Interior Designer recommended.

Circle no. 709

To find out more about the window film interior designers have recommended for years, call: 1-800-345-6088

www.vista-films.com



VISTA® and UVShield® are registered trademarks of CPFilms Inc., Martinsville, VA The nature of certain delicate fabrics and dyes will lead to premature fading regardless of the application of any window film or protective treatment. © 2001 CPFilms Inc.




Circle no. 773



We offer the finest pre-engineered pavilions and garden structures, prefabricated and shipped throughout the United States and internationally. Call for a complete catalog.

DALTON PAVILIONS, INC. Designers of the finest gazebos & garden structures 20 Commerce Dr. Telford, PA 18969 Tel 215-721-1492 Fax 721-1501 www.daltonpavilions.com





European Tapestries Arts and Crafts, medieval, floral, landscapes, fine art, etc. Wall hangings. Also cushion covers/panels, tablecloths/throws, table runners, bellpulls. Colour catalogue US \$10

Past and Present 5460 Old West Saanich Rd., Victoria, BC, V9E 2A7, Canada • (800) 874-3899 www.tapestry-art.com

Circle no. 261



Pure Polymerized Tung Oil (800) 322-1245


Finishing products for antiques, beams, floors, cabinets, furniture.

Polymerized Tung Oil Botanical Tung Oil Wiping Varnish Restoration Stains Murdoch's Resin Line

Outstanding technical support for all your finishing projects!

Free Catalog www.tungoilfinish.com

Circle no. 138



The Pocket Garden BY NINA KOZIOL

LD HOUSES and small gardens often go together. Whether you set spade in the courtyard behind an urban row house, the small rear yard of a suburban bungalow, or in the front yard of a picket-fenced Cape Cod, an enclosed, "pocket" garden offers a welcoming place of escape. Compact gardens come with a sense of scale that is remarkably similar to a room in a house, with a floor, walls of climbing shrubbery or vines, and a ceiling of sky or overhanging foliage. A patio of old bricks or teak boards becomes a rug for the outdoor living room; group your furniture accordingly. Even the smallest garden should have bones, or a "skeleton," that provides a framework for the rest of the design. The bones are the hardscape a combination of elements like walkways, fences or walls, fountains, arbors, trellises, patios, or decks—that are in place year round and supply interest even in the bleak of winter.





LEFT: Mature climbing roses clambering over an ell leave just enough room for a tiny seating area in this Nantucket pocket garden. ABOVE: Move the dining table outdoors and pave the garden floor with a bluestone rug. OPPOSITE: Pocket gardens can appear anywhere. A variety of low flowering shrubs and grasses softens the entry to a porch.

Walled gardens can provide protection to otherwise tender plants, such as lacy-leafed Japanese maples. Tucked next to a wall or fence, such plants are out of harm's way in bad weather.

Since pocket gardens are often cheek by jowl with neighboring homes, they may already have some of these elements in place—the brick wall of the property next door, a stone retaining wall, or the back side of a wood-frame garage on the rear property line. Even if these structures aren't immediately attractive, think of them as opportunities: Plant succulents in the rock wall to create a rock garden, or screen peeling paint with a trellis planted with roses or vines.

Use walkways, planting beds, and terraces to create a circulation pattern and create visual relief. Straight edges, geometric beds, clipped bushes, brick walkways, and ironwork gates or fences create a formal atmosphere. Curving borders, rustic obelisks, picket fences, and meandering paths of pebbles or stepping stones suggest a more casual setting.

Layer plantings to create a threedimension effect of texture and color that evolves throughout the year. Tulips and daffodils offer a jolt of yellow and red to an otherwise dormant garden before the hostas and ferns leaf out. For a tier effect, plant latematuring plants that show color in summer and fall, such as astilbe or sedum, behind the spring bloomers.

Bear in mind that the amount and intensity of light that reaches the garden floor determines what you can successfully grow. Walls, fences and nearby tall buildings often produce full or dense shade while tall, airy trees permit dappled light to reach plants below. Many traditional favorites, such as the fragrant climbing hydrangea or variegated Virginia creeper, tolerate low light.

Courtyards and walled gardens can provide protection to otherwise tender plants, such as lacy-leafed Japanese maples. If space is at a



premium, consider using one or two large shrubs, such as witch hazel or pagoda dogwood, and shape them to resemble a small tree with an arching canopy.

A few well-chosen accessories can set off plantings and provide visual interest. Weathered urns and trelliswork add character when little is in bloom. Mounting a full-length mirror between a trellis and a wall creates the illusion of a much larger space, especially when the view includes a straight or curvilinear path. A small fountain can produce a pleasant trickle or spray, while a birdbath or nesting box will bring winged creatures into the yard.

Containers filled with annuals offer portable color that can be placed anywhere during the growing season and easily moved from place to place. And even if the paint on the neighbor's garage *is* peeling, the space under the lone window may be just the spot for a windowbox, brimming with colorful trailing vines and annuals. +

NINA KOZIOL frequently lectures on garden design.



PLANTS

GARDEN Astilbe Aquilegia (columbine) Begonias Boston Ivy Boxwood Caladium Chasmanthium latifolium (Northern sea oats) Cimicifuga ramose and racemosa Coleus Cornus 'Elegantissima' (Variegated dogwood) Corydalis Epimedium Ferns Ginger Hakonechloa (Hakone grass) Holly Hosta Impatiens Iris Jack-in-the-Pulpit Japanese maples Pachysandra Pulmonaria (lungwort) Sedum Sweet Potato Vine Trillium







Exquisite hand-crafted hand-finished solid bronze hardware.



SUN VALLEY BRONZE nnovators of Fine Solid Bronze Architectural Hardware


> 208.788.3631 tel 208.788.1306 fax www.svbronze.com

> P.O. Box 3475 • Hailey, Idaho 83333

Circle no. 161



Circle no. 173



Circle no. 269

U.L. Approved Hand Forged Iron Lighting

- Outdoor lanterns, wall sconces, and chandeliers
- Over 350 original designs available in 18 special finishes, 5 glass choices, and 4 mounting configurations

Hand Forged Iron Firescreens

 40 styles of custom sized firescreens, fireplace tools, and accessories



ESTABLISHED IN 1973

The Complete Source for Quality Hand Forged Iron Products

Visit our showroom, access our website, or request our catalog and find hundreds of examples of our work, crafted in the traditional styles of the first half of the twentieth century. Our experience in handling jobs of all sizes, throughout the country, insures your satisfaction. We ship anywhere!

> (805) 962-5119 • (805) 966-9529 Fax 716 N. Milpas, Santa Barbara, CA. 93103 stevenhandelmanstudios.com Hours: Monday through Friday, 9-5 & Saturday, 10-3

Circle no. 118



You can see your beautiful new kitchen in your mind. Now. come to blackcove.com and see it on-line!

Black Cove Cabinetry is nationally recognized for faithfully recreating the style and craftsmanship of historic, fine designs. Visit blackcove.com and see designs you can choose for your new kitchen: Victorian, Arts and Crafts, Shaker, Colonial and Country. Every style is faithful to hardware, stains and paints, or can be customized exactly as you wish.

Now is the time to design your new kitchen. We'll supply an estimate at your request, and work with you to create the beautiful kitchen you want in your home. Black Cove Cabinetry ships kitchen cabinetry to fine homes like yours all across the country. So discover how Black Cove Cabinetry can design, construct and deliver your fine new kitchen.



Designers and Suppliers of Custom Period Cabinetry 1-800-262-8979 www.blackcove.com 137 Pleasant Hill Rd. • Scarborough, Maine 04074

FURNITURE focus

A perennial favorite throughout the 20th century, the wing chair went underground for nearly a century before the Colonial Revival brought it back for good.

On a Wing and a Chair

BY DAN COOPER

ONSIDER the wing chair, that icon of Our Colonial Past. Does it make you think of Ben, Tom, and George sitting around the hearth chatting about the Continental Congress? Or is it the La-Z-Boy of the 18th century? Perhaps the sight of a wing chair transports you to the opening sequence of Masterpiece Theater, where some stodgy old codger with a posh accent doles out snippets of the culture of a fading empire to those of us rummaging about The Colonies.

Regardless of your current impressions, the piece of seating that we now call the wing chair finds its origins in 17th-century England, when upholstered invalid chairs were constructed with side headrests so that the occupants might sit upright without overly fatiguing themselves. Eventually, these extensions were expanded to the point where they connected to the arms of the chairs, and the wing chair was born.

Only the wing chair wasn't called a wing chair at first—it was called an easy chair. The easy chair's complex framing and fine upholstery made it much more expensive than the more common side chair, and easy chairs were found in the homes of the wellto-do in the mid-18th century.

There is still some debate about whether the wing chair's original intended destination was the parlor or the bedchamber. While today we think of wing chairs as formal pieces nestled around the fireplace, many scholars feel that the easy chair was designed for private relaxation in the bedroom, not unlike the everpresent recliner in today's dens and family rooms.

Eighteenth-century wing chairs

CLOCKWISE: (from top left) A low, slung-back wing chair from Scalamandré; Hickory Chair's Philadelphia-style Queen Anne chair with cabriole legs; Baker's high-backed Irish wing chair with turned stretchers and Braganza splayed feet.

It's always the smallest things that make the biggest difference.

Our solid brass Egg & Dart Door Knob and Escutcheon are part of a finely crafted suite of matching pieces.





At **Restoration.com**, you will discover many pieces of unique, hard to find restoration and antique hardware, that make one of the biggest differences in turning your house into a home.



Restoration.com is presented by Crown City Hardware. The Crown City Hardware catalog is available at Restoration.com for

\$5 (refundable with

purchase), or write to 1047 N. Allen Ave. Dept. 02112 Pasadena, CA 91104.

CROWN CITY HARDWARE "Get lost in the details." Antique wing chairs are often sold with the upholstery stripped off and the bare frame exposed in order to allow the prospective purchaser the opportunity to examine the construction of the frame.

have a classic profile, and yet these antiques offer nuances much appreciated by connoisseurs. The more typical variations include the type and amount of ornamentation applied to the legs, which can range from a plain cabriole to an ornately carved balland-claw foot with shell-carved "knees." These legs are then connected and stabilized by a decoratively turned stretcher. Crest rails, the upper horizontal member of the seatback, were available in serpentine, flat, peaked, or rounded configurations. Often it is these subtleties that identify the region of origin, such as Newport, Boston, or Philadelphia.

(Interestingly enough, antique 18th-century wing chairs are often sold with the upholstery stripped off and the bare frame exposed—unless the chair possesses original or otherwise historically significant fabric and padding—in order to allow the prospective purchaser the opportunity to examine the construction of the frame and determine whether or not parts have been replaced.)

Wing chairs were popular into the Federal era, but their presence diminished suddenly in the first quar-



ABOVE: The ample wings of the Rundlet Easy Chair are based on a Hepplewhite design. RIGHT: The Queen Anne easy chair copies a Boston example from about 1770. Both from the Southwood Furniture Historic New England collection.

ter of the 19th century. It could be that they were supplanted by the upand-coming Grecian sofa/daybed that permitted one to fully recline. There were certainly other high-backed upholstered armchairs made throughout the early-to-mid-Victorian era, but these were stiff, formal parlor pieces. The next time something approximating a wing chair appeared was during the Aesthetic Movement, when the Turkish sub-style produced

18TH CENTURY

OPPOSITE: A wing chair is the perfect armchair for a colonial or Colonial Revival living room. The versatile design lends itself to all types of upholstery treatments, from checks and chintz to tapestries and leather.



1920s

heavily tufted, fully upholstered pieces that gently cradled the head.

It would seem as though the wing chair was destined to languish inVictorian attics for eternity, but the Colonial Revival inspired its comeback tour. As the American Centennial approached, tastemakers focused on our colonial past, and suddenly all of those spinning wheels and grandfather clocks got dragged out and plunked down in parlors from coast

1930s

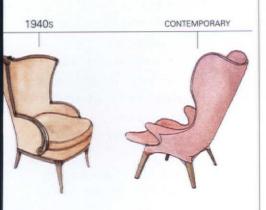
The Wings of IIME While the wing chair's form is instantly recognizable, it has evolved over the centuries from classic 18th-century Chippendale styling through Colonial Revival, Art Deco, Forties Modern, and contemporary interpretations.

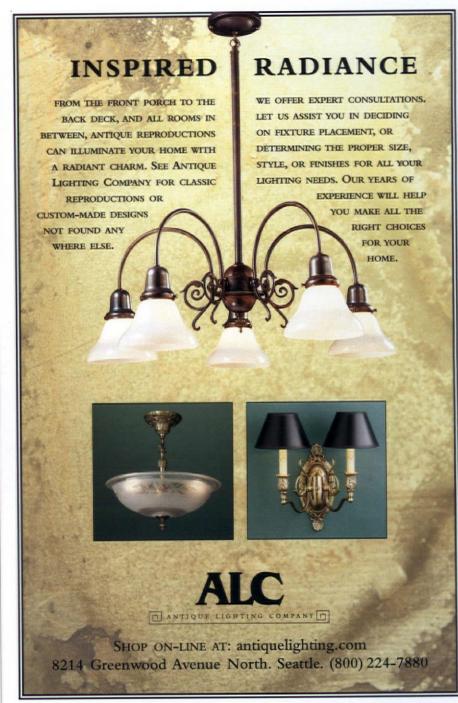


to coast. Wing chairs came out with them and were now quaint parlor and bedroom pieces.

Reproductions made during the Colonial Revival and onward tend to repeat the basic form of 18thcentury chairs, but often with lighter massing. Twentieth-century chairs are less boxy and the stretchers are frequently omitted, although they do occur in some examples.

After World War I and the in-







Family Heir-Loom Weavers

Some of the most famous homes in America and abroad share a common thread. William Morris's Kelmscott Manor in England, Andrew Jackson's Hermitage, and the residence of Abraham Lincoln - just to name a few - are graced by our two-ply reversible ingrain carpets.


We offer 15 documented patterns from the late 18th to the early 20th century. Nowhere else in this country will you find such fine quality historical reproductions.

Send \$4.00 (PA residents add 6% sales tax) for a color brochure to: Family Heir-Loom Weavers

Family Heir-Loom weavers

755 Meadowview Drive, Red Lion, PA 17356 (717) 246-2431 www.familyheirloomweavers.com

Circle no. 920



Circle no. 86



WIDE PINE FLOORING & HAND-HEWN BEAMS BROAD-AXE BEAM Co. 1320 Lee Rd., Guilford, VT 05301 www.broad-axebeam.com 802.257.0064

Circle no. 315

Where to find WINGS

BAKER FURNITURE (800) 59Baker, bakerfurniture.com Period-inspired wing chairs, including wicker • CHESTNUT HILL (717) 259-7502, chestnuthillfurniture.com Museum-quality 18th-century wing chair reproductions • GUY CHADDOCK (661) 395-5960, guychaddock.com Wing chairs inspired by 18th century designs, with and without stretchers • HANCOCK & MOORE (828) 495-8235, hancockandmoore.com Tufted wingback chairs in leather with cabriole legs • HARDEN (315) 245-1000, harden.com Traditional and contemporary wing chairs, including a channel-back design reminiscent of the 1930s • HICKORY CHAIR (828) 328-1801, hickorychair.com Wing chairs in 18th-century-inspired designs • SCALAMANDRÉ (800) 932-4361, scalamandre.com Upholstered furniture, including wing chairs, to the trade • SOUTHWOOD FURNITURE (828) 465-1776, southwoodfurn.com Reproduction 18th-century upholstered furniture, including many authentic wing chair designs

The 1940s and '50s saw some rather wacky variations on the wing chair theme, with wings stretched to points, and legs extruded into slender, curved shafts.

fluence of Modernism, the wing chair did not go quietly into the night. Rather, it adapted to the whims of fashion. This was due partly to the persistent popularity of all things colonial, but also to the chair's functionality. During the Art Deco years of the 1920s and '30s, fan-backed wing chairs appeared (the wings flattened as to be part of an arc). Upholstery was pleated vertically into wide bands. The stretcherless legs, still in a historic cabriole shape, were now sleek and streamlined.

Depression-era chairs could adhere to the historic shapes or morph into a low club chair, with a back slightly recessed into its framing members. The cabriole leg was replaced with a plinth or with bun feet, and such chairs were often part of a suite. Wing chairs were upholstered in contrasting colors or covered in leather, a trend still active today.

The 1940s and '50s saw some rather wacky variations on the wing chair theme, with wings stretched to points, and legs extruded into slender, curved shafts. Instead of being completely upholstered, the crest rails might have exposed, carved wooden frames. Another permutation from this period is the Ye Olde Rocke Maple winged platform rocker, replete with dust ruffle—evidence that the Colonial Revival just wouldn't give up, no matter how it was misinterpreted.

The wing chair has survived through the Jet Age into the present, although it bears little resemblance to its 18th-century ancestors. The entire massing has been distorted, and there are playful hyperextensions of the wings into geometric and contemporary shapes.

On the other hand, you can go into any mid-quality hotel chain, and the old reproduction Chippendale standby is still there, clustered about the lobby in sets of four, upholstered in an innocuous stain-resistant fabric. Make yourself at home.

DAN COOPER says he was never the type to pull the wings off wing chairs.



L'esperance Tile Works Victorian Period Tiles

We specialize in the reproduction and restoration of period tile. Mold carving & glaze matching are the challenges we thrive on!

Conveying the spirit of the Victorian era through a fine line of decorative and field tile.

Send \$20 for brochure and tile sample. L'esperance Tile Works III8 Rock City Road Rock City Falls, New York 12863. (p) 518-884-2814 • (f) 518-885-4859

Circle no. 165



Circle no. 72



Mixing color, pattern, and texture to create a stunning room takes a good eye, but even the experts prefer to follow some basic rules.

HOOSING FABRICS that coordinate in a pleasing yet stimulating way is an art. The sheer range of textiles available can bewilder even those with a good eye for color and texture. As an interior designer with considerable experience in decorating older homes, however, I've discovered some basic rules that work in just about any situation.

The trick is to begin with a **PRIMARY** fabric that sets the decorating theme for the room, then add **SECONDARY** fabrics, finishing with **ACCENT** fabrics. The goal is to create a palette of colors that can be found in every element of the room.

Before we begin, consider the time of day the room will most be in use and the mood you want to create. Bright, sunny "day" rooms require happy, bright colors. In contrast, dining rooms, libraries, or even hallways often lend themselves to dark colors. These *[continued on page 48]*

Choosing COMPANION Fabrics



Luxury fabrics for upholstery, drapery, and accents can be beautiful, yet so overwhelming! The key to successfully decorating a period room is to choose textiles in a hierarchy that allows for a pleasing blend of color and texture.

CRAFTSMAN HOMES CONNECTION

IT TTTT. ITT

www.CRAFTHOME.com

TURN OF THE CENTURY AMBIANCE FOR YOUR HOME

Aundreds of unique, hard to find, exclusive items that enable you to easily connect your home from the present to the past. We try and make character building easy!

ungalow

1

Call for a free color catalog (509)535-5098

Circle no. 39

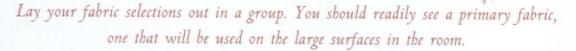
andirons arbors artwork ashtrays benches bookends bookmarks books candle holders clocks clipart & fonts curtain rods "The Craftsman" on CD doorbells & buttons door knockers fireplace tools furniture garden ornaments hardware

heat registers hex tiles historic flags house numbers hammered copper hoods Japanese decor jewelry lamp posts light bulbs light switch plates lighting linens mailboxes mirrors photo frames picture frames pillows plaques, bronze/slate posters

pottery prints pushbutton switches radiator covers rugs screen doors seeds, antique soaps stationery and cards stair rods stencils stepping stones tiles towel bars upholstery material wastepaper baskets welcome mats wrapping paper and much more ...

PRIMARY: A conservative choice as the primary fabric on the sofa, this biscuit-colored matelassé nevertheless sets the theme in swirling paisley.

SECONDARY fabrics include a paisley velvet for a side chair seat (center, to left of sofa) and a figured solid, Privet Sprig, on the armchairs (which could be interlined for added durability).



are rooms often used at night or under shadowy, romantic circumstances.

Start by establishing a primary background color to be used for walls and drapes, large upholstered pieces, and soft treatments. Choose an accent color or two for the mouldings and ceiling. These colors will reappear in the secondary fabrics in the room, such as upholstery and soft accessories like pillows, slipcovers, bedding, and table toppers.

• Choose the **PRIMARY** fabric. This fabric will usually incorporate all the colors of the room, or at least the predominant color(s); it may also set a textural or pattern theme, as with

the paisley matelassé bisque in the room set shown above. As a rule, primary fabrics tend to be substantial, intended for a sofa or other dominant piece of furniture (for tips on choosing fabrics of appropriate weight and texture, see "Ask the Editors," p. 108).

• Select at least two **SECONDARY** fabrics, one of which will serve as a **DRAPERY** fabric. These should be of contrasting pattern to the primary fabric. They can be solid colors or smaller patterns, complementary stripes, miniprints, tapestries, or even a printed scenic design, such as a toile. You'll use these fabrics on easy chairs and side

chairs, as well as drapery.

• For ACCENTS, choose unusual (perhaps antique or very luxurious) fabrics. Use these fabrics for accent pillows, seat covers, table toppers, or even throws. The colors and patterns should highlight the primary fabrics, not detract from them.

Patterns and textures should complement each other, but not necessarily be a perfect blend. Pattern and texture lend importance to the interior. Especially in older homes, you can be bold. Consider solid colors as the bridge fabrics for your decorating scheme. They should not be the primary fabrics, unless they



The DRAPERY fabric is another paisley, this time in cotton, which should be lined to discourage fading.



A striped silk/cotton blend on ACCENT pillows picks up every color theme in the room.

are heavily textured or are a toneon-tone pattern, such as moiré.

Lay your fabric selections out in a group. Place them with your wallpaper or paint chips. You should readily see a primary fabric, one that will be used on the large surfaces in the room. Lesser surfaces will then fall into place with a combination of the smaller patterns, interesting textures, or accent solids.

Need an example? Let's envision the parlor in a mid-Victorian house with existing or period reproduction wallpaper and rich, golden-oak woodwork. The paper is bold, featuring lush earth tones. The design challenge here is to choose drapery, upholstery, and softtreatment fabrics that will enhance the given features of the room while completing a uniform and rhythmic mix of color, texture, and pattern.

Select a bold, striped fabric for the drapes that carry the primary colors in the wallpaper. Trim the drapes with tassel fringe, again incorporating these colors. Use the same striped fabric on at least one important chair in the room and fabricate throw pillows and a table topper of the drapery fabric to create a flow of the pattern across the space.

In order to allow the wallpaper to dominate the room, select a plush, solid-color velvet for the larger upholstered pieces in the room. This fabric may have a texture, such as cut velvet, or be a tone-on-tone weave. Choosing the same fabric for many of the upholstered pieces will make them appear to be a suite, even if they are of different styles.

Finally, add a splash of drama. Use small prints or woven patterns that pick up the colors from the wallpaper and draperies for accent pillows, throws, an ottoman, or a table topper. In order that they not fight with the primary fabrics and the wallpaper, use trim to define their borders and isolate the fabrics.

Here's another decorating challenge. Imagine a center-hall Georgian Revival dining room with symmetrically placed windows. The hardwood floor has an inlay band of dark cherry. While the room is formal and the furniture will be symmetrically arranged, we want to add warmth to the décor.

To play up the beautiful floor, select an Oriental rug that will leave the decorative banding exposed. The colors in the room will be determined by the colors in the rug—rich tones of rose, blue, and celadon green in an "American Beauty" red field. Paint the walls a complementary pale







Circle no. 910



TRADITIONAL HANDCRAFTED STONEWARE BRONZE CASTINGS TEXTILES

UNITERCRAFTS

127 West Putnam Avenue Greenwich Connecticut 06830 T: 203.869.4898 F: 203.869.4470 W: ucrafts.com

Circle no. 774



Once you've set the stage with primary and secondary fabrics—in this case, the diamondpatterned, blue-and-white bouclé and cream-colored petit point, respectively you're free to go wild with accent fabrics, from dressmaker's stripes to luxurious velvets and silks. Where do you want the eye to be drawn? That's where to place the boldest patterns, the strongest color, and the elements that set the theme for the room.

blue and trim them with the celadon green. At the windows, hang draperies in a floral design printed silk that picks up the exact colors of the walls, trim, and rug accents. For the drapes, use tassels and tiebacks that carry all the lightest colors in the fabric.

For the dining room chairs, use a durable, striped cotton sateen. To ensure that the fabrics all work together, use more of the striped fabric to line the cascades and swag valance over the drapes. Finally, use a table topper of the printed silk used in the drapes as a cover for an inexpensive, demi-lune console (with or without an underskirt of solid, rosecolored moiré).

Based on these two examples, I hope you see a pattern forming. The idea is to select a fabric for its


suitability, and in order of importance. Where do you want the eye to be drawn? That's where to place the boldest patterns, the strongest color, and the elements that set the theme for the room. Secondary fabrics support this theme and accent it. Placing solid colors against a pattern will make the same color in the pattern "pop." Adding trim from the same color family will further enhance this element and unify the scheme. Mixing textiles in a room will afford you individuality of design. With care, and sometimes a little daring, you will achieve a decorating scheme that bespeaks your personality and adds warmth and charm to your home. +

JAMIE GIBBS, ASID, IFDA, is an interior designer in New York.

Old World Stoneworks

Distinctive cast stone mantels of the finest quality

Call, write or visit our website for a free catalog: Old World Stoneworks 5400 Miller Dallas, TX 75206 800.600.8336 www.oldworldstoneworks.com E-mail: info@oldworldstoneworks.com



Very special handcrafted hardware for your very special place. Restoration, reproduction, and custom metal products by **CIRECAST** Inc., San Francisco 1790 Yosemite Avenue, San Francisco, California, 94124. Phone 415-822-3030, fax 415-822-3004 e-mail: fmasters@pacbell.net. Visit our web site at www.cirecast.com.




NOVEMBER 2002


FAMILY RENOVATION


Take an old house ca. 1784, add a vernacular wing with country kitchen, and have an artist choose the palette. (page 54)



MANHATTAN AESTHETIC In an 1894 brownstone—just seventeen feet wide but remarkably intact—a new palette and antique furnishings provide the backdrop for a detail-perfect Aesthetic interior. (page 60)







WINNING ADDITIONS


The three winners of our Old-House Additions Contest show that excellent design and period details make the add-on truly an enhancement. One built out, one built up, and one reworked an entire façade. (page 78)

THE HOUSE OF TILE

Malibu Potteries tile of the 1920s is the mouth-watering decoration in this arresting Spanish Revival house. (page 74) •

TUDOR TUTORIAL

Stan Hywet Hall is probably the best example of Tudor style in America—and it's the right place to go for ideas. (page 68) ¶













renovation, family style

IMMEDIATELY STRIKING IS THE PALETTE: AQUA, RED, PERIWINKLE, AND MINT GREEN—AN ARTIST'S COLORS. BY PATRICIA POORE I PHOTOGRAPHS BY CAROLYN BATES

> THE 1784 HOUSE they bought was "not a fixer-upper, exactly," Robyn Fairclough recalls: it was being used as a bed-and-breakfast inn. Trouble was, it had been modernized over time. Unfortunate updates had left rooms bereft of paneled wainscot; doors and closets were tucked in all the wrong places. Calling on finish carpenter Hank Savelberg to replace cornice moulding, chair rails, and paneled wainscots, Robyn and husband Andy Stewart restored the old house. Then together they designed a major new wing. The addition was meant to look as if it had been built a century or so ago—and around a hundred years after the original house. Its gable elevation is very much in the vernacular. Round-top windows and most of the doors are architectural salvage.

> LEFT: The owner's paintings and a vibrant yet soothing custom wall color set the tone in the living room. The old sofa has been covered in an English fabric, and the Queen Anne table is an antique. ABOVE: Robyn with her husband Andy, twins Isabella and Delilah, and son Hudson.



The original house, built in 1784, is at left in the photo; the new wing was designed in the vernacular to look as though it were added in the 19th century. BELOW: The kitchen was patterned after memories of a lake house in Maine. Table and chairs were inspired by a round-footed old cabinet. BOTTOM: The rebuilt barn-office.









Window locks are old, as are doorknobs, sinks, and tubs.

Now the kids are growing up full-time in central Vermont. Their parents' New York-based careers require only infrequent trips back. (Andy is a publisher; Robyn's a former floral designer and photo stylist now devoting time to her painting.) His office has moved to a renovated hay barn on the property. Her studio is in an old shed, rebuilt and extended.

Why *this* house? "You'd know why if you saw it," Andy says; "it's got pasture and woodlands, vistas, and a great big pond. It's just beautiful in this part of Vermont: undeveloped, hilly." The house sits on 106 rural acres sited above the town.

"My favorite room?—whatever it is, I don't use it!" Robyn laughs as she stuffs goody-bags for her son's sixth birthday party. (The twins are five.) "Let's see, where do I like to *stand*? ... I like the hall ... no, it's the old master bedroom, it faces west and has a spectacular view of the pond." Andy says his favorite space must be the porch. "It wraps all the way around; it's twelve feet wide, probably; in linear feet—must be 100 feet of porch. The kids ride their bikes around it, and it looks south, north, west, and



east. I do like the porch."

If the design of the addition fell on Andy's shoulders, the interior is Robyn's vision. Certainly, the most immediately striking thing about the house is the palette. Walls are finished, for the most part, in stock and custom colors from California Paints. Robyn mentions that this room or that was inspired by a book about houses in Ireland—"the combinations of colors are unusual"—but it's clear from looking at her artwork that the color sense is her own.

But "don't say I did it myself!" she insists; "It wouldn't look like this is it weren't for Hank—and I got lots of advice, especially on fabrics, from Gilberte Boghosian," an interior designer in Hanover, N.H. They chose English and French fabrics.

"Robyn was thinking of a lake house her family had in Maine" when they designed the kitchen, Andy reports. A display shelf tops the wainscot of beaded board. On it is displayed her pottery collection of Roseville, McCoy, and other makes dating from the 1920s through the 1950s. "I started collecting, gee, over 20 years ago," Robin realizes. "You could get McCoy for five dollars." The whimsical dropleaf table and chairs in the kitchen were made by Howard Wing of Hartland, Vermont, who was inspired by an



LEFT: From what was the master bedroom, this view across the hall is taken upstairs in the old house. The children's bedrooms are just to the rear of these rooms. BELOW: Shelves in the library hold small paintings, one by Robyn's sister Julia, the other (of Andy and kids) by friend Elizabeth Bisbing. BOTTOM: The west porch at sunset.



OPPOSITE: The children's bathroom is one of those that was rebuilt, with beadboard and salvaged fixtures, in the old house. The wall color is California Paints "Wild Mint."

old, round-footed cabinet.

Once the rooms themselves were restored, there was no mandate to furnish them to one period. "It's an eclectic mix," Robyn agrees. "It's got a quirky layout—we put a playroom off the kitchen," she muses, as if she hadn't spent a lot of time consciously thinking about the architecture. "I love all the color —colors—the rooms have different 'temperatures' that lend their moods." +



ABOVE: (left to right) Antique gaslightera sconces and chandeliers illuminate tall rooms exquisitely dressed in Victorian wall and ceiling papers. Museum-quality furniture like this Hunzinger sofa was purchased for the house. Built in 1894, the narrow, late-Victorian brownstone sits on a quiet block. BELOW: (left) In the dining room, a second sideboard by Daniel Pabst is in the muscular Reformed Gothic style; on it, colorful majolica. (right) A striking encaustictile floor anchors the entry vestibule.

63

M

Contraction



ManhattanAesthetic

In an 1894 brownstone on the Upper West Side, a new palette and antique furnishings provide the backdrop for details perfectly wrought. ву вкіам D.COLEMAN

THE CROWDS, THE PRICES, the daily inconveniences—yes, urban life has its disadvantages. But there are rewards, too, in living in NewYork City, where the best in the world is often at your fingertips. When a Manhattan couple discovered a relatively intact brownstone on the Upper West Side, a rare one that had remained a single-family residence for a full century, they resolved to do right by it in a restoration that spanned years. They took full advantage of the expertise, antiques, and talent in New York.

High-ceilinged and decked out in fine woodwork and trim, the house (on a quiet cul-de-sac block that is a historic district) is nevertheless only 17 feet wide, typical of "spec" houses built by late-19th-century contractors for upper-middle-class families. Structurally sound, it hadn't escaped a few indignities. In 1929 the vestibule wall and the defining wall between stair hall and parlor was removed. In 1969 all of the woodwork was stained dark and ductwork unceremoniously installed in corners everywhere. Still, the floor plan remained essentially intact, and details such as quartersawn oak wainscoting and bordered parquet floors were as original.

A decade ago, restoring the woodwork was the first order of business after these owners purchased the building. Stripped in place, a painstaking process that took eight months, the wood was then finished by a professional furniture refinisher who






ABOVE: Parlors on the first floor display the owners' collection of Aesthetic Movement furniture. The Hunzinger sofa is flanked by a pair of inlaid Herter Brothers parlor tables, and accented with elaborate Herter music and side cabinets. OPPOSITE: The small urban yard becomes a graphic oasis with its terrace paved in flagstones.

French-polished the fruitwood, bird'seye maple, mahogany, oak, and black walnut to a beautiful sheen. Heating and air conditioning were rerouted through closets, sagging plaster ceilings re-secured, baths updated in period style. Plastic windows were replaced with double-hung wooden sashes. The 1960s kitchen was redone in a tasteful remodeling that incorporated Victorian conventions.

In an expensive, labor-intensive process, the brownstone exterior—which had been painted light blue when the whole block got candy colors for a movie some years ago—was chemically stripped and restored. Now the owners were ready to begin furnishing their Victorian.

They availed themselves of all

New York City has to offer: knowledgeable dealers, friendly collectors, auctions every weekend, classes in the decorative arts at New York University. They were introduced to Mimi Findlay, the art historian and antiques dealer, historic preservation activist and former president of the Lockwood–Mathews Mansion Museum. Ms. Findlay, an authority on Aesthetic






ABOVE: The dining room retains its original wainscoting, and is anchored by a massive oak sideboard by the Herter Bros. LEFT: A ca. 1875 double chandelier illuminates Bradbury papers based on designs by Christopher Dresser. OPPOSITE: Behind the burled walnut Renaissance Revival bed, a peacock frieze after Walter Crane.

Movement furniture and design, had retired to write "the book." But the brownstone's owners got her out from behind her laptop to spend several years helping them make appropriate choices for the restored interior.

Mimi Findlay suggested harmonious wallpapers in the main parlor, changing the color palette to a sophisticated blue-green. Embossed Anaglypta wallcovering was gilded and glazed; previously multicolored cornices were faux-grained to match the woodwork. Antique lighting was chosen with care; the crystal and cast brass gasolier by Thackera Manufacturing Co., ca. 1880, which hangs in the parlor, is an Aesthetic Movement treasure. In the stairwell hang Anglo-Japanese wall sconces with Satsuma porcelain. She oversaw the creation of ornate window treatments that duplicated the parlor's 1890s drapery in fringed, green-silk velvet.







ABOVE: A Daniel Pabst writing table and 19th-century American oil paintings furnish the bedroom. Mimi Findlay coordinated the choices of curtains and an antique oriental carpet. OPPOSITE: The master bathroom has a new leaded-glass window; elegant notes include the encaustic-tile floor and William Morris wallpapers. With its Victorian tile and transparent glass enclosure, the modern shower fits seamlessly. BELOW: More Dresser–inspired wallpaper.


But perhaps Ms. Findlay's greatest contribution was to locate and purchase museum-quality Aesthetic Movement and Reformed Gothic furniture. The rare Hunzinger parlor suite was reupholstered in green silk, duplicating original upholstery design from an identical chair in the Brooklyn Museum. For the dining room, she found an extremely unusual Herter Brothers oak sideboard; an imposing walnut sideboard by Daniel Pabst in the Reformed or Modern Gothic style fills the opposite wall.

Now, just as the house has approached completion, the owners have embarked on another restoration this time an East Side town house, bigger than the brownstone—which will save the building from demolition. They've already talked Mimi Findlay into coordinating this next restoration. She admits she's not sure when she'll get that book written. +



TUDOR TUTOR

Over the entry, a carved inscription reads, "Non Nobis Solum" —not for us alone. That spirit of family philanthropy lives on at Stan Hywet Hall, perhaps the finest expression of Tudor style in America. | by Catherine Seiberling Pond



DESPITE ITS ENORMITY and fine trappings, Stan Hywet ("hee-wit") has a comfortable formality. When my greatgrandparents, Goodyear Tire & Rubber founder Franklin Augustus and his wife Gertrude Penfield Seiberling, set about to plan their new home in Akron, Ohio, in 1911, they wrote to eight architects. Along with a long list of specific requirements, they asked for "something of beauty for both the mind and spirit."

They rejected designs in the Colonial Revival and French styles including a Norman castle designed by LeCorbusier!—because these struck them as pompous, imposing, or "country-clubby." Instead, Charles S. Schneider, a little-known Cleveland architect who had studied Tudor architecture as a student in England, was selected for his Tudor Revival plan.

ABOVE: From its west entrance, Stan Hywet reveals Tudor gables, parapets, and massive chimneys. RIGHT: Windows with diamond lights and rambling vines provide picturesque touches. OPPOSITE: The Great Hall soars and welcomes.

ALL PHOTOGRAPHS BY BARNEY TAXEL (EXCEPT AS NOTED) IAN ADAMS (RIGHT); ALEX MCLEAN/FROM GREAT AMERICAN HOUSES, ©ABBEVILLE PRESS (OPPOSITE)



Son Willard P. Seiberling wrote to his mother:"Now for a house that is comfortable and Homey. I am so afraid it will be a mammoth elegant affair-stiff and formal. That's a hard thing to get around, I know, but I'm hoping for the best, or least, I might say. . ." In 1914, after family members had made several research and buying trips to England, "F.A." declared in a letter to the architect: "One thing is certain-I am not going to sacrifice comfort for the sake of being true to the period and acquiring the antique." Indeed, the house was planned with attention not only to period detail, but also with concealed modern amenities to provide every convenience.

Visitors today often comment on how livable the house seems. Most



Details including reproduction wrought-iron hardware add authenticity to the house. OPPOSITE: Ornamental "exposed timbers" give a smaller bedroom style and impressive height.

of the 65 rooms, remarkably, are the size of an average living room. A genuine Englishness is evident in elements such as the 23 inviting fireplaces, linenfold paneling, and overstuffed furniture. Even the Great Hall and the Music Room (where my father practiced the organ as a boy), both vast interior spaces, convey a cozy intimacy that make one want to crawl up on a couch by the fire with a good book or for a long nap.

When I visited the house as a child I had no idea of the wonder or extent of the place. On family tours, I enjoyed hidden doors and tower rooms, winding paths and "secret" gardens. Years later I was an intern at the house, and its curator let me explore several cupboards brimming with papers and uncatalogued family items. I found some childhood drawings that my grandfather, J. Penfield Seiberling, had done. While I knew they no longer belonged to our family, this find was better than any priceless antique treasure. This wonderful house and its perpetual care (it became a foundation in 1957)

STAN HYWET HALL & GARDENS, a National Historic Landmark, is open daily. (330) 836-5533; stanhywet.org



PERIOD INTERIORS



American IUDOR

Compared to the more rigidly classical and traditional Colonial Revival, Tudor is the rumpled and slightly eccentric country squire. It is Victorian "shabby chic," as well worn and comfortable as faded velvet pillows that still have their plump about them. Like the Gothic Revival of the mid-1800s, the Tudor recalled English origins but in its revival was infused with whimsy and decorative borrowings to create, really, a new style for middle-class suburbanites.

The beginning of the Revival was evident by the 1890s, part of the Queen Anne and Old English movements in architecture; the style spread around the time of World War I, when advancements in exterior veneers of stone, brick, and wood—provided abundant variations for even the smallest houses. In the 1920s and 1930s, only the Colonial Revival would rival the popularity of Tudor, which connoted "old money" and had a profound sense of historical layering.

Consider that while Henry VIII and his daughter were expanding the English Empire in the 1500s (and defying the papacy), architecture in Renaissance Italy was experiencing its full expression of classical ideals, form, and proportion. The Tudor style, with its emphasis on asymmetry, the use of many gables, irregular windows, and other traits, had roots firmly planted in the English soil, in an intrinsic Gothic tradition. The original Tudor style was a blatant rejection, however unintentional, of the Classical (whose tenets would later be firmly embraced during the Georgian period). The same can be said for the Tudor Revival ca. 1890-1940.

Owners today appreciate their cozy motifs: uneven plaster walls, dark interiors lit by small-paned windows, extensive woodwork, and flooring of wood or stone. Quite often, the fine detail that went into even the humblest Tudors has survived the 20th century's style changes. —C.S.P.

Tudor imparts a sense of the old world, largely through bold, dark woodwork like the door surrounds, staircase, and beams of this house designed by Wilson Eyre.





HOUSE of TILE

WHEN RHODA Rindge Adamson and Merritt Hundley Adamson decided to build a dream house overlooking Malibu, Rhoda's mother, May K. Rindge, gave the couple the ultimate housewarming present: she founded a tile factory to outfit the new house.

Not just any ceramic works, either. Begun on the Rindge family ranch in 1926 and out of business just six years later, Malibu Potteries nevertheless established itself as the premiere tilemaker of the golden age of California tilemaking. Its vibrant *Cuerda Seca* tiles are still revered (and copied) for their rich, saturated colors and glazes. The Spanish name translates as "dry string" or "dry rope,"

TOP: A spectacular peacock-tile mural and fountain dominates the courtyard wall, with a view of Malibu Lagoon and Surfrider Beach beyond. ABOVE: The U-shaped house frames a courtyard on the beach side. OPPOSITE: A wrought-iron window grill and a tall case clock in the Renaissance style, just outside the dining room. Tile appears everywhere in the house—on stair treads and risers; under window sills and over door jambs; on the living room floor; in distinctive black, yellow, red, and blue baseboards. BY MARY ELLEN POLSON | PHOTOGRAPHS BY TIM STREET-PORTER

13 13 14 19 14

VARIAN



referring to the thin black lines that outline the design in each tile. The lines made it much easier for artisans to keep glaze colors separate and crisp. Since patterns can be drawn on the tiles, the method also lends itself to the creation of much larger works of art, specifically the tile mural.

Adamson House, completed in the Moorish Revival style in 1929, is home to two stunning examples of these murals: the peacock fountain in the exterior courtyard, and the tile Persian rug in the loggia entrance hall. As a backdrop for a simple, chalk-blue oil jar, the peacock fountain is a stunning blend of twoand three-dimensional art on a grand scale. Each tile forms a piece of the overall design, which includes two peacocks against a floral background. The Adamson rug is a tile-by-tile recreation of a floral Tabriz, complete with a series of medallions, a border, and fringe.


Needless to say, tile appears every-

where in the house—on stair treads and risers; under window sills and over door jambs; on the living room floor; in distinctively patterned, black, yellow, red, and blue baseboards. One mural that isn't all tile is that of a conquistador standing proudly on a promontory looking west. Presumably the view is from Malibu; the Rindges were the last owners of the Spanish land grant here, and for years the family fought government attempts to run a highway along the beautiful



coastline. Beginning in 1930, Rhoda and Merritt Adamson summered in the house, then moved in permanently in 1937. Rhoda Rindge Adamson lived here until her death in 1962. The State of California acquired the house in 1968; it's now the home of the Malibu Lagoon Museum.

ADAMSON HOUSE, on the Pacific Coast highway in Malibu, California, is open 11 A.M.-3 P.M. Wednesday–Saturday for tours, (310) 456–8432, parks.ca.gov



ABOVE: More decorative work by Hansen and Nielsen appears in the ceiling over the famous tile rug. BELOW: (left) One of five bathrooms in the house, all decorated in tile, and all different. (right) A spider web woven into the wrought-iron grating of an arched window opening.







adding on Design

OUR THREE WINNING ADDITIONS IMPROVED THE HOMES THEY GRACE



Details

UTSIDE AND IN.



Good Match

This addition—which replaced an earlier attempt—is excellent in all ways: modest in scale, detail-perfect, and an enhancement to the original, intact house.

PHOTOGRAPHS BY MARK TADE

"THE FIRST STAGE in correcting our original mistake was demolition," confesses Laurie Schubert. "I hesitate to admit that, when

we were young and stupid, we allowed a carpenter to use his imagination on our house . . . the first addition looked like a bus had plowed into it." Years later, on the second try, Laurie and her family knew to hire a



TOP: Beautifully proportioned, this addition will always look right because its architectural details were carried over from the original house. It replaced a less successful add-on (inset, opposite). RIGHT: The main façade of the 1914 house is unchanged. TOP: The Schuberts with three of their four children.




sensitive architect and a "meticulous and precise contractor." The result is a beautiful addition to their 1914 Arts and Crafts homes in Cedar Rapids, Iowa.

Two acres remained from the original property, Waveland Farm, so there was plenty of play space outdoors for their four children. The inside of the house—built by a childless widower and owned for 60 subsequent years by a single woman was less friendly. Their modest addition near the kitchen provides an informal eating area and a family-friendly living room. With the extra space, they were also able to reinstate a mud/laundry room off the backyard entry. The addition is nearly invisible from the front façade, and it didn't change the footprint or massing of the original house. Windows in a well-proportioned "bump out" match those in the original living room; details of cedar siding, rafter tails, and soffits were all copied from the house. Inside, new wood trim matches the old in wood species, color, and profiles.

"Certainly, we could have moved and saved the expense of correcting our mistake, but we did not want our legacy to be that we messed up such a wonderful old house. We wanted to do it justice," Laurie says. Great job!

RIGHT: The rear addition houses a family room and eating area off the kitchen, and allowed a mud/laundry room to be put back between yard and kitchen. With oak beams and wood windows designed to match originals, the interior is done in a contemporary Arts and Crafts style; period-style cabinets hide TV (right) and computer. BOTTOM: Light fixtures are from Arroyo Craftsman. BELOW: Planting beds integrate house, addition, and the separate garage.





Going Up

A Los Angeles architect disguises an addition using the design language of the original house. PHOTOGRAPHS BY GREY CRAWFORD

LINDA BRETTLER is a master of creating new period houses out of slightly too-small originals. When the owners of a stucco-and-tile Spanish Ranch approached her about an addition, she modeled her design for the new second storey on 1930s Spanish Revival apartment buildings elsewhere in Los Angeles. "The owners loved their existing Spanish house and didn't want to do anything to alter the exterior façade," Brettler says.

Asked to keep costs down,

One splurge in this cost-conscious addition is the integration of a double-height stairwell in the Spanish Revival style. BELOW: The architect used Spanish Revival motifs from '30s apartment buildings to conceal the shallow roofline.







Brettler incorporated such typical Spanish elements as open balconies, a rectangular tower, and decorative venting to disguise the relatively flat roofline. Inside, the architect amplified the Spanish feel of the house with coved ceilings and corbelled archways. Even the new bathrooms are gleaming counterparts of real Thirties baths: the master is done in shiny, lozenge-shaped turquoise tiles with



ABOVE: The old kitchen was cramped and pierced by redundant doors. Now there's room for a spacious island. TOP RIGHT: Architect Linda Brettler specializes in sensitive additions to houses of the 1920s and '30s. LEFT: An open balcony benefits from turned balusters and period lighting. RIGHT: A corbelled archway softens the entrance to the master bedroom.

black borders and a zigzagging, Spanish Deco arch over the recessed tub.

Moving the bedrooms upstairs allowed existing first-floor rooms to take on new roles: the largest bedroom becomes a den/TV room with a recessed niche for the entertainment center; a small bedroom converts to a music room, complete with a grand piano. By knocking out walls and moving the laundry room upstairs, Brettler created a much more functional kitchen, roomy enough for a large island with a hand-painted base. Lightened by a pass-through from the kitchen, the breakfast room is cheerier, too. Brettler borrowed space from a downstairs bedroom for the addition's *piece de résistance*: a vaulted, wood-paneled ceiling soaring over the new, hand-forged wrought-iron staircase.



Kick off those shoes, baby!


Warm to the touch, allergen-free and totally biodegradable. And did we say comfy? Made from natural ingredients—flax, rosins, wood flour and jute—Marmoleum is good-natured fun.

Design *the* floor for any space, and make it *yours*. More than 150 cool colors.

To see our custom floor show, find your local Marmoleum dealer by calling 1-866-MARMOLEUM (627-6653).

marmoleum seriously fun floors...naturally


www.themarmoleumstore.com





The addition of a truly spectacular chef's kitchen resulted in an uncommonly sensitive reworking out back. PHOTOGRAPHS BY MARK DARLEY

WHEN CHEF and restaurateur Linda-Marie Loeb moved full-time into what had been a weekend retreat in Napa Valley, she realized that the galley kitchen in an ill-designed 1970s addition was, well, intolerable. Designer Lou Ann Bauer gave her a spectacular kitchen-one suitable for cooking classes, flooded with light, professionally equipped yet cozy and full of Victorian detailing. (Designer and owner chose appliances and antiques first, then designed a room around them.) Also in the program: a glass conservatory and a bold facelift for the rear of the house.





This addition involved a new conservatory as well as kitchen and family room; the rear façade (left) is now more in keeping with the 1879 Victorian (above). TOP: The conservatory is a dining room off the new kitchen.

DISTINCTIVE LIGHTING BY THE FINEST ARTISANS











800•400•2776 www.arroyo-craftsman.com

MADE IN THE USA Circle no. 799 or 297




FRAMBURG

800•796•5514 www.framburg.com

designer SPECS

Heating an older home can be a daunting proposition. Installing a boiler or furnace is the least of your worries —it's the delivery of comfortable, even heat that's the real issue.



Heating solutions for Old Houses

S BY MARY ELLEN POLSON

LD HOUSES TEND TO have imperfect heating systems. Radiators are ripped out and replaced with baseboard units; rooms at the end of the heating zone never warm up on cold days. Even if your central heating system is in good condition, there may still be a few cold spots in your house. Or you may simply want the luxury of added warmth in a mud room or bathroom.

Houses with plaster ceilings and beautiful hardwood floors pose real challenges for modern forced-air heating systems, which rely on large heating ducts routed in and under walls and ceilings to deliver and exchange warm air. **UNICO** solved that problem with the mini-duct system, which circulates warm air in winter and cool air in summer by aspiration. The system pumps high-velocity air into the rooms in a house, creating a gentle circulation pattern that produces relatively even heat from floor to ceiling. The flexible, mini-duct tubing is small enough to be routed between studs in walls and in cavities under floors and above ceilings. The small, circular outlets measure about 4" across, and their appearance can be minimized with paint, wallpaper, or trim moulding. Mini-ducts are ideal for houses with inadequate ductwork, or no ductwork at all.

Suppose you had a hot water (hydronic) or steam radiator system (or still do). If the pipes are in good working condition, you can revive or expand the system in a number of ways. **BURNHAM**, a company that has been making boilers for 125 years, offers reproduction radiators that are the spitting image of Victorian high-style units. The cast-iron, reliefembossed radiators are sold through mechanical heating contractors and should be sized to fit the heating (btu) requirements of a given room.

Another option is MYSON'S Column radiator. This sleek, up-to-date version of the classic Victorian sectional radiator lacks embossing, but it's easy to keep clean. Standard sizes measure 12" to 24" high and up to 72" long. As with any conventional radiator system, your heating contractor will need to calculate heating loads. Another steam replacement alternative is the Steamview from STEAM RADIATORS, made for both one- and two-pipe systems in lengths up to 72". [continued on page 88]

THE COMFORT OF Radiant Heat. THE LUXURY OF Warm Towels ...



AS A HEATER ...

The Runtal Omnipanel® offers quiet radiant heat. Alone, our unit provides enough output to heat a room up to 110 square feet. As a supplemental heater, the Runtal Omnipanel will provide heat for any size room. Our four level switch allows you to determine the needed output.



AS A TOWEL WARMER

The sleek flat panel design of the Runtal Omnipanel provides a large heated surface area resulting in the warming of the towels completely. There is nothing like the luxury of the feel of a warm towel after getting out of the shower or bath.

AVAILABLE IN BOTH DIRECT WIRE OR PLUG-IN MODELS.

Discover why Europeans have insisted on the Runtal Omnipanel for over twenty-five years and why we were named the recipient of *Home Magazine's Best of the Best Award for 1999.* Start enjoying the comfort of the Runtal Omnipanel by calling **I-800-526-2621**.

Runtal North America, Inc. • 187 Neck Road • P.O. Box 8278 Ward Hill, MA 01835 • www.runtalnorthamerica.com



The appearance of these cold-rolled steel units is similar to a traditional radiator, but they're only $2\frac{1}{2}$ " to 3" deep and can be wall mounted.

A number of companies, including Myson, offer flat-panel hydronic radiators. RUNTAL'S flat-panel radiators are so cleanly designed that they virtually disappear into any setting. The units consist of flat tubes about 4" high, usually installed in groups vertically along a wall or below a window. (A baseboard unit might have two panels, where an underwindow unit might have four or more.) The easy-to-clean profile is a mere 2" deep. Flat-panel radiators come in just about any configuration, from a columnar wall divider to a curving specialty unit designed for an oval room or bowfront window.

You can always heat up a chilly bathroom with a radiant floor (see "Radiant Spaces," below) or space heater (**RINNAI**, for example, makes vent-free, infrared wall-hung units with outputs from 5,000 to 10,000 btus). On the other hand, you can kill two birds with one stone with a towel warmer or other heated accessory. Products in Runtal's flatpanel accessory line, Omnipanel, range from coat-drying racks to towel warmers (there's even a pull-out drying rack and a warming robe hook).

While most towel warmers put out only [continued on page 90]

RADIATORS and TOWEL WARMERS

BURNHAM CORP. (717) 481-8400, burnham.com The "Classic" reproduction radiator; radiant heating systems = HYDRO-SIL HEAT CO. (800) 627-9276, hydrosil.com Hydronic baseboard panels = MYSON (800) 698-9690, mysoninc.com Columnar radiators, flat-panel radiators, and traditional electric and hot water towel warmers = RINNAI AMERICA (800) 621-9419, rinnaiamerica.com Infrared wall heaters = RUNTAL NORTH AMERICA (800) 526-2621, runtalnorthamerica.com Hydronic and electric flat-panel radiators; Omnipanel towel warmers and accessories = STEAM RADIATORS (800) 966-0587, steamradiators.com Replacement steam radiators for one- and two-pipe steam systems = WARM RAILS (877) 927-6724, warmrails.com Freestanding and wall-mounted towel warmers = WESAUNARD (540) 582-6677, wesaunard.com Period-look towel warmers imported from England = WINDY RIDGE CORP./VEHA (800) 639-2021, veha.com Belgian hot water radiators and towel warmers



ABOVE: Wesaunard's imported towel warmers offer the height of Victorian elegance.

MINI-DUCT Systems

RADIANT Flooring INFLOOR RADIANT HEATING (800) 588-4470, infloor.com Hydronic and electric radiant systems ORBIT MANUFACTURING CO. (800) 522-3986, orbitmfg.com Radiant and convection heating products RADIANT FLOOR CO. (866) 927-6863, radiantcompany.com Radiant floor heating RTI SYSTEMS (800) 784-0234, radiant-tech.com

In-floor radiant systems

UNICO (800) 527-0896, unicosystem.com *Mini-duct heating and air conditioning* systems = **UNIQUE INDOOR COMFORT** (888) 491-9030, uniqueindoorcomfort.com *Conventional heating and mini-duct air conditioning systems*

RADIANT SPACES Another way to take the chill out of a room is with radiant heat. Hydronic radiant systems route flexible plastic (PEX) tubing under floors, or in panels on walls. The tubing—installed by one of several methods—circulates warm water, which radiates heat. Once the heat reaches the floor, the surface is a comfortable 85 to 90 degrees Fahrenheit—perfect for bare feet. The tubing can be installed under new flooring in an addition, or "stapled up" under an accessible subfloor in an existing house. The pipes actually heat an insulated air pocket directly under the floor. The water is circulated by a boiler equipped with manifolds, which route the water to and from the heat source. ■ Electric radiant systems are even simpler. The heating element is a wire that loops through an ultra thin mat made of webbing that rolls out like a carpet. An installer simply lays the mat down on the subfloor and trims it to fit—taking care to avoid the wires, of course. The webbed mat can go directly over any floor, including concrete. The Newest Line of Quality, Hand-Crafted, Radiator Cabinets

 Made of 100% solid oak or cherry wood

 Adds a touch of class to any size room

 Available in Early American, Cherry or White finish

 The optional bookcase allows for additional storage space






3715 N. Elston Ave., **Chicago, IL** 60618 • (773) 539-1700 318 E. Lake St., **Lake Mills, WI** 53551 (800) 733-1713 • (920) 648-5852 jwolf@gdinet.com

www.eradiatorcovers.com

Circle no. 363

WOODEN FLOOR GRATES



From 2"x10" to 20"x32" • 3 Floor Models

- Baseboard Wallmounted
- Unfinished or Prefinished
 - Eggcrate or Louvered

Send \$2.00 for catalog and receive a \$5. coupon to:



<complex-block>

1-800-461-5581 ask@napoleon.on.ca www.napoleonfireplaces.com

Circle no. 28

for years of dependable service.

cast iron surround or free standing gas stove

will be an excellent addition to your home

"Old House" or New Construction



You can put it all together with a Radiant Floor Company underfloor heating system.

We give you all the information and our technicians work WITH you to design a system to suit your needs.

Our installation manual is packed with dozens of labor saving tips.

For use with a domestic water heater or boiler. Call for a free quote.

We take the mystery out of Radiant Heat.

Visit our website and see how simple and affordable it can be.

www.radiantcompany.com Toll Free 1-866-WARM-TOES 1-866-927-6863 - 1-802-525-1132



GAS, PROPANE, SOLAR, OIL, WOOD, ELECTRIC, GEOTHERMAL Toll Free Customer Assistance • Free Design Service • Free Brochure • Low Prices

Circle no. 46




The finest in cast stone mantels.

www.stonemagic.com info@stonemagic.com



Nationwide Delivery Factory Direct Pricing • To The Trade



Circle no. 249

Horton Brasses Inc.

manufacturer of reproduction furniture hardware

from William & Mary ...



as much warmth as a lightbulb (about 40 to 250 watts), the heat output of an Omnipanel can reach 8,000 btus. "The towel warmer can heat the whole bathroom," says Owen Kantor, vice president of marketing and sales for Runtal North America. The Omnipanel is available in six electric and 25 hot-water sizes.

For a real period look, consider a ball-jointedVictorian towel warmer imported from England. WESAUNARD'S Baronial line, for instance, features forged brass components and handmilled flanges. Finishes include chrome, nickel, satin nickel, brass, ingot, and white (including combinations). You don't have to have hydronic piping in place to order one of these beauties. "Ninety-five percent of what I sell in the U.S. is electric," says Wesaunard president John Bernard. Prices range from about \$1,500 for a three-bar unit to more than \$5,000 for an ornate chrome-and-ingot unit with multiple bars.

At the other end of the spectrum, **WARMRAILS** offers a two-shelf towel rack in chrome tubing for less than \$100. Most of its freestanding and wall-mounted electric units retail for less than \$500. While the styling on most is contemporary, the traditional, round-tubed Kensington comes in chrome, polished brass, and satin nickel finishes. Accessories include Featers, foot-shaped low-btu heaters designed to gently dry and warm wet boots or your favorite pair of fuzzy slippers.

For the ultimate warming experience, there's Myson's Bench Series radiator. Perfect for a mud room, a large bathroom, or a home gym, the fixture is a marriage of an oval bench with a low, horizontal Column radiator. Prices begin at about \$3,900 for a 53"-long bench.

Circle no. 264

215 NEWBURY ST., BOSTON, MA 02116 (800) 926-LACE • www.londonlace.com

Art Nouveau and Deco designs. In our

Boston store are antique laces and

furnishings from U.K. catalog \$3.00.





You have a vision. Shaker, Early American, Arts & Crafts, or Victorian. Each cupboard and drawer in exactly the right place. Furniture quality finish. An impossible dream? Not to Crown Point. Give us a call. And dream on...



Period styling. Handcrafted to the finest quality. 800-999-4994 Fax: 800-370-1218 www.crown-point.com

Antique Hardware Restoration

SATIN & POLISHED GOLD · POLISHED & ANTIQUE BRONZE · POLISHED BRASS · SATIN NICKEL

Restoring a home can be a challenge. Finding someone to restore your antique door hardware and fixtures can be close to impossible. Al Bar-Wilmette Platers is your solution.

Our company was founded in 1923 with one goal – the quality restoration and preservation of silver and antique hardware for future generations. We have continued this tradition of excellence for decades.

Today, we continue to improve and create new finishes for metal restoration and preservation through blending historical techniques with today's technology. We even have an extensive collection of salvage door hardware to replace any missing pieces.

We are proud to you offer a 100% guarantee. If you are not completely satisfied with the look of your hardware, we will refund the original restoration cost. We are as committed to customer service as we are our craft.

For a FREE brochure detailing the products and services provided by Al-Bar Wilmette Platers, call 800-300-6762 or visit our website at www.albarwillmette.com.

Al Bar Wilmette


BRIGHT NICKEL · SATIN NICKEL · BUTLER BRASS · PEWTER FINISHES · SATIN BRONZE

127 Green Bay Road · Wilmette Illinois 60091 Ph: 847-251-0187 · Fx: 847-251-0281 · E-mail: info@albarwilmette.com RUSHED

27

POLISH





SHELDON SLATE is a family owned business with four generations of experience. We mine and manufacture our own slate products from our own quarries. The range of our colors will compliment any kitchen or bath. Our slate is heat resistant, non-porous and non-fading. It has a polished/honed finish and is very low maintenance. Let us help you design and build a custom sink, countertop or vanity. Custom inquiries are handled through the Monson, Maine division.



Sinks and countertops can be crafted in a variety of ways. Use your imagination, or we can assist you in your design.

PRODUCERS OF SLATE FLOOR TILE, FLAGGING, STRUCTURAL SLATE AND ROOFING, MONUMENTS AND SLATE SINKS

Monson • Maine 04464 • 207-997-3615 • Middle Granville • New York 12849 • 518-642-1280 • FAX 207-997-2966 Circle no.134







Belgian radiant hot water radiators and towel warmers by VEHA. For color photos and prices, visit our web site at www.veha.com Windy Ridge Corporation, Tamworth, NH 03886 1-800-639-2021





We carry a full range of: Fireplace tiles, cast iron inserts & slate mantels.

In wood, gas, or electric applications. Renovations or new construction.

Fires of Tradition Catalog \$6.00 17 Passmore Cresent Brantford Ontario N3T 5L6 fires@execulink.com (519) 770-0063

Circle no. 148






Traditional Storms, Screens and Sash; Mortise and Tenon—no finger jointing.

Individually handcrafted to your specifications. Quick turnaround. Cost? Less than you think.

Call 1-888-285-8120 to speak with one of our specialists.

0

300 Trails Road, Eldridge, IA 52748 www.adamsarch.com • adamsarc@yahoo.com fax: 563-285-8003 Formerly Midwest Architectural Wood Products LTD.





Designers who get it. We'll work with you to capture your unique vision on paper. Then we'll make it real. With superior craftsmanship and distinctive finishes. The next step? Give us a call. And dream on...



Period styling. Handcrafted to the finest quality. 800-999-4994 Fax: 800-370-1218 www.crown-point.com

Endless Possibilities



Authentic Colonial and Shaker Finish The Original— Nothing else even comes close!



- In Powder Form
- Add Water and Mix
- 16 Deep, Rich Colors
- Environmentally Safe
- All Natural
- Odor Free
- · Easy to Use
- Long Wearing
- Won't Fade

The Old Fashioned Milk Paint Company, Inc Dept. OHI, P.O. Box 222, Groton, MA 01450-0222 Phone (978) 448-6336 • Fax (978) 448-2754 www.milkpaint.com

Circle no. 54

Circle no. 125

Myson offers 320 different combinations of radiators

to fit every heating and design requirement.

Call 1-800-698-9690 for your FREE Designer Catalog

or visit the Myson web site at www.MysonInc.com

RADIATORS

decorator's HOW-TO


Framers Kohar and Michael Allen in their shop. BELOW: Gold-leafing is done on an uncured leather pad. A naturalbristle brush called a gilder's tip is used to pick up and apply the ultra-thin gold leaf; a spatula-like gilder's knife cuts it. Burnishing tools were once tipped with wolves' teeth, now with agate.

Framing a Question BY REGINA COLE

S HOULD A PICTURE be framed to suit the wall on which it will hang? Or is artwork a world unto itself, to be framed and displayed to showcase the artist's work—without regard for its surroundings?

The answer, according to Kohar and Michael Allen of The Frame Gallery, in the Cleveland Circle section of Brookline, Massachusetts, is: "Both!" Pictures being a very personal contribution to a home, there is no one correct treatment, they say. As we spoke about the history of picture framing with these experts, however, a few rules of thumb did emerge. Leave good paintings in their original frames, Michael says. "In truth, very few fine paintings require re-framing. There are many right ways to frame a picture, he says, but the wrong [continued on page 96]









People who pay attention to detail. Our standards? All wood construction, time tested, hand fitted joinery, hand applied finishes, and a rather fanatical attention to detail. Imagine your ideal kitchen. Then give us a call. And dream on....



Period styling. Handcrafted to the finest quality. 800-999-4994 Fax: 800-370-1218 www.crown-point.com











Traditional STYLE

A small, American genre painting of the 19th century, still with its original gilded liner, may be framed traditionally for any interior. In a burled black frame it suits a simple, or Country, décor. The wide, dimensional gilded frame is of the same period as the art, and perhaps was original to this painting.

frame is the one that calls attention to itself. And, he confesses, "Most often, what is right is a period frame."

Michael says that, even in the past, collectors framed for the fashion of their homes, too. "So I always ask clients: period-style frame? Or framed specifically for its surroundings?" Some people pick the second approach, but he tells them to be careful and think ahead. "A frame can and should last the life of the picture. If you change décor, will you need to change the picture frame?" A match that close is to be avoided.

The traditional carved and gilded picture frame, beloved of artists for its ability to throw ever-changing light onto the surface of a painting, is The Frame Gallery's specialty. As they demonstrate their craft, Michael and Kohar choose from dozens of corner samples ranging from miniature to massive. They display paper or fabric-covered paper mats, and explain variously fabric-covered, stained, and gilded wood liners. "A liner's purpose is to enlarge the frame," Michael explains. "They were far more common in the 19th century than during the 20th. In fact, they got really carried away with them during the Victorian era, sometimes getting grandiose with paintings that didn't merit such pompous treatment."

Mats protect by keeping art from touching the glass while creating a surround. A mat can enhance a piece's impact by making it bigger. "My rule of thumb is to choose a neutral mat that will intrude into neither the picture nor the frame," Michael says. "The mat should be neutral with the wall color.

"The bottom of the mat should always be a little wider than the top; otherwise you create the optical illusion of the art falling down."

For a faded photograph of an old house, Michael chooses a mat lighter than the image because it draws the eye in. Each mat he chooses for a tiny painting [continued on page 98]





Approaches THREE

The subject is a view of Naples painted on a small board, a late-19th century forerunner of the postcard. At top, it is framed in wide mahogany for a Victorian interior. The middle approach shows it in a "drawing frame" that enriches but does not overwhelm the tiny picture; this suits any décor. The bottom example is a contemporary approach.

The One Source For All Of Your **Renovation & Building Needs** We have over 20,000 ways to dress up every Quality Reproduction and Victorian-**Style Lighting**



Lavatory Sets and Tub Faucets

Ceiling Medallions, **Cornices and Pediments** part of your home, inside and out, online!





Drawer and Door Hardware



Textured Paper Wallcoverings

Pedestal Sinks and Basins. Crafted of Grade "A" Vitreous China

Free Catalog 1-800-659-020 (Mailed third class • First class \$2) Ask for Dept. 2471, or write

Classically Styled Cast Iron Tubs

> Renovator's Old Mill Dept. 2471 Millers Falls, MA

Over 20,000 Building and **Renovating Essentials Online**

NOW ONLINE!

www.rensup.com



has some sort of embellishment at its inside edge. "The painting is so small, it has to have something to pull eyes into the picture. Put the focal point of the picture at eye level."

Michael and Kohar demonstrate how framing changes a painting's personality with a small, 19th-century Italian oil-on-board. Deeply recessed mahogany bordered with gold evokes the piece's Victorian roots, creating a convincing reproduction of late-19thcentury décor (p. 96, right). Centered in a narrow drawing frame (so-called because drawings traditionally call for narrower frames than do paintings), the piece looks traditional, neutral, and appropriate to any interior. A somber-toned mat with sight-edged decoration (i.e., adjacent to the art) chosen to complement a narrow frame lends a more modern sensibility.

"Each of these choices is equally correct," explains Michael. For such a small piece, each creates a sense of importance, but each in a different way."

Historically, the best frames were often designed by artists for artists. Maurice and Charles Prendergast were frame makers. Picasso commissioned frames designed to go with his paintings, and the splendid frames of architect Stanford White are being reproduced today. The Allens note that old picture frames themselves have become collectible during the past 10 or 15 years, spurred on by the research of Paul Levi, a London scholar Michael quotes as his mentor.

Historic memorabilia composes a large part of any framer's business. Framing documents such as ancient deeds or family letters should be guided by the principles of historic preservation, the Allens say. "Preservation is first and foremost. Use uvresistant glass or Plexiglas, acid-free mats, and a simple period frame."



Consider ANTIQUE FRAMES

"AN ANTIQUE FRAME is a work of art [often] as valuable as the painting," says dealer Richard Boerth. "Nothing can duplicate the presence and patina of a finely made frame that has aged well. Start by turning the painting over," advises conservator and gilder Bill Adair. For clues to age and condition, look for labels, penciled markings, and the number of nail holes in the frame. Then look at the miter corners, Mr. Boerth counsels, as corners are the first area to show damage; as a frame ages, the wood swells and warps. A little bit of separation at the miter is not necessarily bad, even considered by many to add to the charm of an old frame. Take a hard look at the overall ornamentation. Is the gesso in good shape?

(Gesso is the plasterlike underlayer beneath paint or gilt, and may be in bas relief.)

Although they were long undervalued, antique frames have shot up in price in just the past few years. Museums, collectors, art dealers, and antiques buffs have recognized the value of old frames, especially those designed or made by Stanford White, Boston's Charles Prendergast, or Pennsylvania's Frederick Harer—these and others command prices in four or five digits. It is still possible to find a charming old frame for



less, even for under \$50, whether at a flea market or antiques shop. Educate yourself by noting frames at museums; buy books on the subject; attend auctions and pay attention to the frames and framed art. (Framefinders has begun a twice-yearly auction of antique frames; visit their website at framefinders.com.) See Resources on page 126. —BRIAN D. COLEMAN

Antique frames ca.1850–1900 await restoration or final sale in the atelier of Richard Boerth in Seattle (at left above, with Brian Coleman).

BEAUTY AND BRAINS, TOO decorating advice you can really use.

IN THE MIDST of gut-wrenching renovation, I planned my someday kitchen, imagined the period-style bathroom I would add, the leather chairs and wicker porch swing and Morris fabrics I would buy. Period design became my passion, which I share with you in the pages of **OLD-HOUSE INTERIORS**. There's noth-

ing stuffy about decorating history, nothing to limit you. On the contrary, it's artful, quirky, bursting with ideas I couldn't dream up on my most creative day. Armed with knowledge about the period and style of your house, you'll create a personal interior that will stand




the test of time ... an approach superior to the fadconscious advice given in other magazines. Join me. I promise something different!

PATRICIA POORE, EDITOR-IN-CHIEF

TO ORDER: Use the postpaid order cards opposite, or call **800-462-0211** and charge to MC Or VISA. **GIFTS:** Your thoughtfulness remembered all year—fill out the gift card opposite or call the number above; we'll even send a card to announce your gift.



The Only Magazine Devoted to Period-Inspired Home Design.



Hammered Copper Sinks are the perfect compliment for individual Kitchens, Baths or Powder Rooms.

Please visit our website to view our wide selection

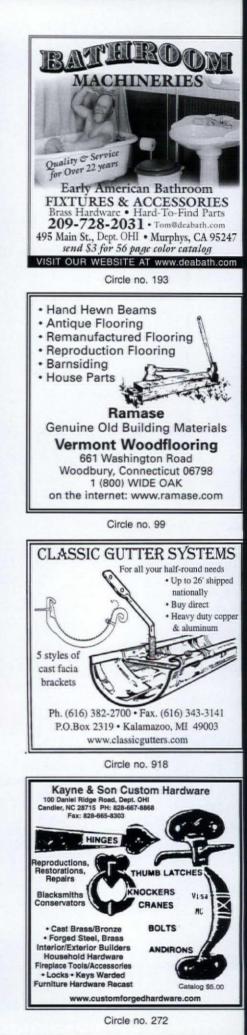
of styles & sizes.



Handmade copper, nickel, mosaic and stone sinks

(866) 395-8377 · www.linkasink.com





Love it or hate it, American Arts and Crafts furniture is an easy study. The textile arts of the period are more diverse and complex.



Embroidered table centerpiece, 24-in. dia., buttonhole-stitch hem, ca. 1909.

A Lovely Key to Style REVIEWED BY PATRICIA POORE

N ITEM FEATURED in the October 1909 issue of *The Ladies' Home Journal* is headlined, "Common Mistakes in Rooms."Two drawings illustrate a "before" and "after" miracle: A middle-class dining room furnished in conventional Arts and Crafts style is shown first with bare walls, plain scrim curtains, and a rug. Then the same room is shown with the rug and scrim accompanied by simple drapery and an embroidered table circle (as well as a narrow paper frieze and Arts and Crafts lamps). From "unfinished and uninviting" to "improved" and "harmonious," textiles made the difference.

There's no question that the Arts and Crafts textiles popularized during the first quarter of the 20th century hold tremendous appeal today. With their natural fibers, rich colors, and simple organic motifs, they are a bridge between lingering modernism and our rediscovered need for ornament. We appreciate their emphasis on utility and handicraft; the fabrics are chosen for inherent traits and the designs are stylized motifs from


Detail from a linen table runner, ca. 1908, of fruit and leaves in appliqué and Spachtel embroidery; this cutwork with ties across the openings creates a field reminiscent of the cracked-ice motif.

inside BOOKS

ABOVE: Table round made from a kit, ca. 1902–15: hand-embroidered on linen, 28 inches. RIGHT: Raw linen scrim curtains with hand hemstitching, and oak and acorn table linens and pillow. BELOW: "Star Design" linen sofa cushion, 1900, by Brainerd & Armstrong Co.

nature. For anyone furnishing an Arts and Crafts house, textiles are an important (yet often overlooked) component of the finished interior.

The same motifs found on the period's metalwork and stained glass, say, are used in the stencils, embroidery designs, appliqué, or printing of its textiles. These include stylized flowers and plants like the rose, the orchid and the lily, the gingko leaf, pinecone, and acorn; dragonflies and beetles are popular as well. All are motifs associated with the Arts and Crafts aesthetic, many with Asian roots.



This is what we hope for in a book—enough love and beauty to draw us in, and the scholarship, insight, and credibility to keep us learning more.




EQUIPPED WITH FORMAL training in textiles and a conservation studies degree from UC–Berkeley, Dianne Ayers founded Arts & Crafts Period Textiles in 1981. Her company and her work are familiar to Arts and Crafts enthusiasts and to readers of this magazine. She and her husband, design writer Timothy Hansen, started collecting textiles (and related printed materials) of the Arts and Crafts period more than twenty years ago: just the couple to have collaborated on a definitive study, the result of which is the book American Arts & Crafts Textiles. Coauthors are Tommy and Beth Ann McPherson, both currently working the Craftsman Farms Foundation, which administers Gustav Stickley's home in New Jersey; Beth Ann was formerly a curator of decorative arts at the Mark Twain House in Hartford. The four authors have a significant, hands-on knowledge of the subject.

Their comprehensive book takes us from the [continued on page 104]



Circle no. 77







Cotton pillow with stylized poppies and circles embroidered in silk thread, ca. 1903.

development of the genre-its design inspiration and its evolution over thirty years-and then to design principles marrying art and utility. (Archival illustrations provide wonderful treats: one is a plate from The Use of the Plant in Decorative Design, 1912, which shows a naturalistic drawing of a lily, and, next to it, conventionalized designs adapted from the drawing.) We see the dissemination of ideas from coast to coast and back. One chapter is akin to a rare scrapbook of textiles in the Arts and Crafts home. Other chapters discuss the craft and construction of these textiles. Arts and Crafts clothing, and the care of antique textiles today.

The book is a ground-breaker, a foray into territory only partially mapped before. It provides historical background but also serves as decorating inspiration. (Besides many individual textiles, two dozen photographs show items in period room settings.) The text is serious and inquiring. Add 200 illustrations (including 150 plates in full color), and it's a quick, reliable education.

American Arts & Crafts Textiles by Dianne Ayres et al.; Harry N. Abrams, 2002. Hardcover, 248 pages, \$60. Through your bookstore.





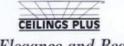
The Finest in Victorian, Turn-of-Century and Arts & Crafts Lighting

Request our free 32-page catalog

ROY ELECTRIC LIGHTING CO. 22 Elm Street, Westfield NJ 07090 (908) 317-4665 FAX (908) 317-4629

Visit our Showroom

Circle no. 11



The Elegance and Beauty of Yesterday for Today!



Exact replicas of the beautiful old tin ceilings are now available in durable, lightweight, high impact polymer plastic. They are easy to install, paintable and washable. Available in fire-rated materials and colors. Several patterns from which to choose. Please write or call:



P.O. Box 210, Blanchard, LA 71009 Office (318) 929-7398 FAX (318) 929-3923 www.ceilings-plus.com

Circle no. 788

ICP CORPORTION CONTRACTOR



Specialists in the supply of ceramic and other materials for the Restoration and Renovation Industry



203 Mill Pond Road Roswell, GA 30076 Phone: 770.993.6602 Fax: 770.993.0124 Email: djmalk@aol.com

Circle no. 55

www.victorianwallpaper.com

The Brillion Collection Authentic Victorian Restoration Wallpaper 1850—1915

Victorian Collectibles Ltd 845 East Glenbrook Road : Milwaukee,WI 53217 1-800-783-3829 E-mail: vcl@victorianwallpaper.com




Visit our website or call for our new brochure illustrating a selection of 19 stencils including Helen's most popular plus several new designs.



Purveyors of the finest in contemporary Arts & Crafts

www.fairoak.com 1.800.341.0597

Circle no. 838



We also Specialize in Luxury Architectural Details such as Mouldings, Ceiling Medallions, Niches & Domes

Call for free catalog 800-872-1608 www.worthingtononline.com email:worthingtonsales@usa.net

Lighting from **Omega** Too

We carry a wide variety of reproduction pendants, sconces, and chandeliers, complementary to styles

> of older homes from 1880 to 1950. To dress them, we have the best selection of lighting glass on the west coast, and fabric and paper lamp shades for chandeliers, sconces, table and floor lamps. In addition, our stock of genuine antique lights is always changing and exciting. Come in and see us to make your old house look old!

Omega Too

2204 San Pablo Ave., Berkeley, CA 94702 • (510) 843-3636 fax (510) 843-0666 • www.omegatoo.com • email: megatoo@pacbell.net

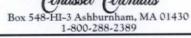
Circle no. 781



our reproductions and original designs. Dept OI, PO Box 667, Eden NC 27289

or crystal@vnet.net On-line catalog: www.chandelier.com





Circle no. 122




HILL BURGER FOR LASSIC FLATERON OF ALLERN ALC ALSSIC FLATERON OF ALLERN ALLEN ALLEN

Circle no. 21

brasslight.com

1-800-243-9595



Circle no. 36

ask the editors


Office Aesthetics

With a laptop, fax, printer, and phone at my disposal, my home office is well equipped, but it hardly fits the décor of my 1910 Prairie-style Foursquare. Do you have any suggestions for creating a period-look office at home?

-BRAD KEMPER KANSAS CITY, MO.

reating a seamless environment is always a challenge when modern technology clashes with an earlier style. If you're limited to a corner for a spare office. you can outfit an armoire as a fold-away office. Several companies make period-sensitive hutches. SLIGH (616-392-7101, sligh.com) offers computer cabinets in a variety of traditional styles, including a Mission version in quartersawn oak. Although it's proportioned like a traditional armoire, the cabinet is fitted with a full-size desk, a pull-out keyboard tray, a CPU shelf, two shallow drawers, a file drawer, a pull-out shelf for a printer or fax, additional shelving, and a recessed overhead light.

If you've got room to spread out, consider putting together an ensemble of traditional office furniture. **LEVENGER** (800-544-0880, levenger.com) stocks stackable wooden file cabinets and drawers (including lateral file cabinets that resemble barrister bookcases when stacked), plus desk furniture to match. Another option is to put together a set of furniture that blends in with your décor, but doesn't necessarily look like office furniture. The Good Student Desk from



Stacking barristers and a cubbyhole desk suit the mood of this 1890 wood-walled office at the Marsh-Billings Farm in Vermont, but where do you hide the fax machine?

MAINE COTTAGE FURNITURE (207-846-1430, mainecottage.com) offers whimsical cottage styling in 40 sunny colors. The desk includes a large (64"-wide) work surface, two file drawers, two shallow drawers, and a center drawer that holds a pull-out keyboard. Top it with a Good Student wall-hung hutch, and you're in business.

The Right Stuff

I'm ready to reupholster several pieces of furniture in my Colonial Revival living room. Can you give me some tips on choosing fabrics that will suit my furniture and wear well?

> ----JULIE BAUMGARTEN CLEVELAND HEIGHTS, OHIO

Begin your search with quality fabrics, says New York interior designer Jamie Gibbs. Expect to pay a minimum of \$20 and up to \$100 or more per yard for good fabrics.

Primary upholstery fabrics for sofas and chairs should be thick, hefty, and should not easily fold in your hand. Concentrate your search on fabrics such as jacquards, damasks, brocades, and matelassé; tapestry, dobby, and twill weaves; ottoman and heavier glazed chintzes.

Fabrics for curtains and accessories like pillows should fold easily and drape gracefully. Natural fabrics with a small amount of synthetic content are usually more stable and easier to maintain—as are synthetics woven to mimic linen or silk. In most cases, you can use anything from light-weight jacquard weaves to unbacked woven fabrics, including glazed and unglazed cotton chintzes; moirés, taffeta, shantung, and dupioni silks. "With Kestrel's authentic pegged mortise and tenon joints, you're guaranteed a shutter's cornerstone of integrity."



Custom Sizing New Standard Sizing Shutter Hardware Interior & Exterior **Custom Applications Historical Reproductions**



KESTREL SHUTTERS

#9 East Race Point, Stowe, PA 19464 • (800) 494-4321 Fax: (610) 326-6779 • E mail: sales@diyshutters.com • www.diyshutters.com

Circle no. 915



Designed by the ages. Crafted by hand.

ischer & Jirouch has been hand-crafting plaster ornaments by the same

methods for nearly 100 years. We use only traditional plaster in replicas of our 1,500 designs from a variety of periods. Architects, tradespeople, and



do-it-vourselfers rely on our pieces to enhance their exterior and interior projects. We also offer

Hand-crafted Fischer & Jirouch ornaments are as easy to work with as wood and authentic throughout. Send for our 144-page catalog (\$10 No credit cards.

We ship UPS only (no P.O. boxes) Canadian orders in U.S. dollars

THE FISCHER & JIROUCH CO. 4821 Superior Ave. • Cleveland, Ohio 44103

Tel. (216) 361-3840 FAX (216) 361-0650

Hand ART WALLPAPER



Birchwood Frieze from our Arts & Crafts Collection



Adelphi Frieze from our Victorian Collection Available by Mail Order Free Arts & Crafts Brochure Complete Catalog: \$12.00 BRADBURY & BRADBURY P.0. Box 155-C3 Benicia, CA 94510 (707) 746-1900 bradbury.com

Circle no. 27



A LOVE OF THE HEART...

America's premier flooring manufactured from antique heart pine timbers

J.L. Powell & Co. Inc. (910) 642-8989 • (800) 227-2007 600 South Madison Street Whiteville, N.C. 28472

www.plankfloors.com

Circle no. 631




Perforated Grilles
 Bar Grilles
 Curved Grilles
 Custom Gratings & Logos with Waterjet
 STOCK SIZES AVAILABLE
Materials: Aluminum, Brass, Bronze, Steel and
Stainless Steel
Finishes : Mirror Polish, Satin, Statuary Bronze, Primed,
Anodized Colors and Baked Enamel Colors

Call for FREE Catalog!!



Division of Giumenta Corporation 77 14th Street, Brooklyn, New York 11215 Tel: 718-832-1200 Fax: 718-832-1390 1-800-387-6267 (outside NY only) Web: www.archgrille.com E-Mail: ag@archgrille.com

110 OCTOBER | NOVEMBER 2002



Eugene, Oregon • Call 1-888-686-3667 • Doors available in various woods, pre-hung, pre-finished at a dealer near you. View complete line of doors, glass & latches on the web at: www.internationaldoor.com

Circle no. 280

Inspiring Style Through Wood




Mission, Asian & Transitional Lighting

Cherry Tree Design Call For Our New 32 Page Color Catalog 800-634-3268 · www.cherrytreedesign.com

Circle no. 168

SCHWERD'S Quality Wood Columns since 1860



THE ORIGINAL TIN CEILINGS &



•35 Designs in 2'x 2' lay-in, 2'x 4' & 2'x 8' nail-up Steel, White, Brass, Copper, and Chrome Stainless steel for kitchen backsplashes

> 15 Cornice styles
> Pre-cut miters Call for Technical Assistance

Buy Direct Send for brochure

Dept. OHL 2149 Litics A affiliates inc. Dept. OHI, 2149 Utica Ave., Bklyn., NY 11234 (718) 258-8333 · Fax: (718) 338-2739 www.abbingdon.com

HKLEM



ARTS & CRAFTS MISSION SHOP OF THE CRAFTERS/ROYCROFT MISSION RECREATIONS DOORS & CARINETS & FURNITURE STICKLEY & LIMBERT & LIFETIME EXPERT RESTORATION AND UPHOLSTERY 812 W. ELEVEN MILE RD. ROYAL OAK, MI 48047 PH: 248-399-0413 B FAX: 248-399-0541 WWW.ARTEW MISSIONSTUDIO. COM




THISTLE-BERRY FRIEZE • \$60 PER YARD HEIGHT: 27" (MAY BE TRIMMED SHORTER) REPEAT: 24" • SAMPLES: \$7

BURT WALL PAPERS P.O. Box 1014, Benicia, CA 94510 (707) 745-4207 - www.burtwallpapers.com

Circle no. 339

GRILLES



Circle no. 45



453 WEST 17TH ST. NEW YORK, NY 10011 TEL 800•843•9237 FAX 212•243•7722 WWW.WAINLANDS.CO Clawfoot Supply


Acrylic Clawfoot Tubs Shower Rings and Rods Cast Iron Tubs Pedestal Sinks Lav Sets and Faucets Add-A-Shower Kits



www.clawfootsupply.com Circle no. 326


Fax: 859.431.4012

112 OCTOBER | NOVEMBER 2002



MERICAN TOURISM was jumpstarted on August 28, 1826, when the Willey family ran out of their Crawford Notch, New Hampshire, house to escape an approaching avalanche. The house survived while all nine members of the household were killed. A greater irony, even, than the family's abandonment of safe shelter was the fact that Samuel Willey had been a prosperous farmer before moving his family into the wilderness to run an


The White Mountains BY REGINA COLE



CLOCKWISE: (from top left): The Old Man of the Mountains; sublime views from a Mt. Washington trail; the site of the Willey House; and shopping at its best in Sugar Hill.

inn. In 1819 Ethan Allen Crawford had cut a trail up Mount Washington to accommodate Bostonians coming to scale New England's highest peak. Willey and his wife believed that the trickle of wealthy visitors would soon swell to a steady stream of tourists—a vision made real by their deaths.

The tragedy grabbed the nation's imagination; travelers, writers, artists, philosophers, and preachers speculated on the last moments of family



. . . Sugar Hill in Franconia Notch offers genteel lodging at the 1880 Sunset Hill House; the general store nicely wraps its local cheddar in newspaper. RIGHT: The Mount Washington Hotel is ideally situated among four-season recreational opportunities; its generous verandahs (center) promote more restful pursuits. BELOW: The Mount Washington Cog Railway is an engineering triumph that's been chugging up New England's highest peak for over 130 years.

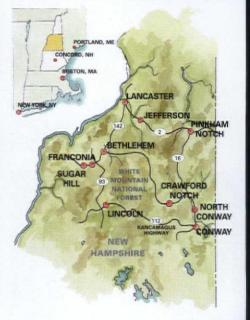


members. They came to stare at the two-storey WILLEY HOUSE, built in 1793 (added to after the Willeys died, and run as an inn until it burned early in the 20th century). The Hudson River School of painting made the White Mountains (especially Crawford Notch) a favorite subject, promoting a view of landscape as inspiring and edifying, a concept previously unknown to an agrarian culture where land's only value lay in its productivity. Art and sensationalism fueled land speculation, and by the time the first train reached Gorham in 1851, tourism was well established as a thriving industry.

Over 150 years later, visitors still come in huge numbers, and much of what they see and do is unchanged. Hikers on the **APPALACHIAN TRAIL** make their way over the **PRESIDENTIAL RANGE** through some of the East's most inspiring scenery. The Appalachian







Mountain Club maintains a number of historic huts along the trail, as well as a big shelter at **PINKHAM NOTCH**. Scaling **MOUNT WASHINGTON** is still a favorite activity, but now there are several options to Ethan Crawford's trail: an auto road and the 1869 **COG RAILWAY**, ridden by train buffs from all over the world. The White Mountains became a winter tourist destination when Americans started skiing here early in the 20th century; the **NEW ENGLAND SKI MUSEUM** in Franconia shows the sport's development, including its role in World War II.

THE OLD MAN OF THE MOUNTAINS, a natural rock formation discovered in 1805, guards FRANCONIA NOTCH. BETHLEHEM is a picturesque town whose convenient location between Mt. Washington and Franconia Notch helped it to evolve into a booming tourist destination in the 1870s; Main Street still provides a lovely drive among 19th-century hotels in various states of repair. From the day it opened in 1902, the **MOUNT WASHINGTON HOTEL** has defined the term grand resort. The **KANCAMAGUS HIGHWAY**, a dramatic connection between the busy towns of **LINCOLN** and **CONWAY**, is favored by "leaf-peepers" (fall foliage viewers.) The scenic road is also a short cut between ski areas, but winter weather often renders it impassible.

While most White Mountain attractions involve outdoor sports, scenic drives, or shopping for souvenirs, there are still towns whose historic houses [continued on page 116]




- - TASSEL KITS
 - & MORE

For Catalog Send \$2.00 to:


Classic Accents P.O. Box 1181 Dept. OHI02 Southgate, MI 48195 (734) 284-7661 CLASSICACCENTS.NET

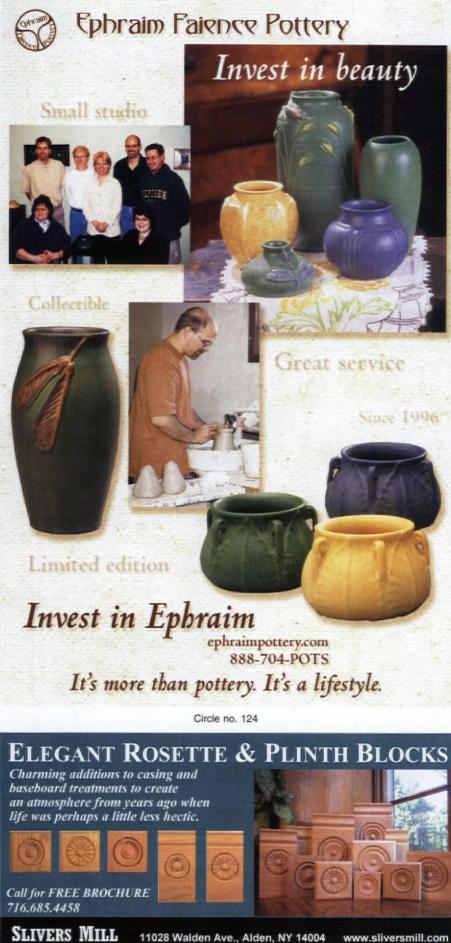
Circle no. 26




SINKS COUNTERTOPS FLOORING 680 East Hubbardton Road, P.O. Box 807, Castleton, VT 05735 phone 802-468-5636 fax 802-468-8968 www.greenmountainsoapstone.com free literature

Circle no. 254






Circle no. 89



In Franconia, a quiet attraction: the summer home of poet Robert Frost.

and sublime views are tucked away in relative obscurity. SUGAR HILL is worth a visit if only for its location in Franconia Notch, but it also offers genteel lodging at the 1880 SUNSET HILL HOUSE, and the general store nicely wraps its locally made cheddar cheese in newspaper. Driving to JEFFERSON brings the traveler to a different kind of town. More working-class than Sugar Hill, its scenery is equally breathtaking, and an exhibit featuring the Waumbek Hotel at the JEFFERSON HISTORICAL MUSEUM gives a superb overview of the story of summer-cottage architecture in the White Mountains.

Even remote LANCASTER, close by the Vermont border, offers historical information at the JOHN WINGATE WEEKS HISTORIC SITE, reached via a heartstopping drive to the top of MT. PROSPECT. Weeks, a U.S. Congressman and Secretary of War, built his turnof-the-20th-century house to take advantage of scenic splendor. In this regard he was no different from those early-19th-century tourists who paid the hard-drinking Ethan Crawford to guide them up the mountain. Technology has made achieving the view easier, but visitors to the White Mountains continue to seek thrills and inspiration in equal measure, whether gazing into TUCKERMAN'S RAVINE or the site of the Willey House.







COMING UP January 2003

SILVERWARE

Flatware and **table settings** are another key to period style. Find out what to buy, new and **reproduction**, Greek to Anglo–Japanese, fish forks to berry spoons.

SOUTHWES

Warm winter rooms dressed for the holidays offer ideas on **paint color**, bold furnishings, and regional spirit.

ALSO: A Philadelphia house, its Colonial Revival interior dating to 1906; a superb example of Victorian decorating; a stylist's guide to hardware sources.





It was the great wallpaper divide—classical patterns vs. the designs of the art movements. Here's advice on what to pick for your period home, 1890–1940.

Subscribe: call 800-462-0211

Old-House Interiors brings you period decorating advice, historic homes, interpretive rooms, kitchens and baths, the best products and furnishings, six times a year. Just \$23.

Advertise: call 800-356-9313


Reach this audience of intelligent designers and owners, actively seeking products and services for their historic or fine-traditional homes. Call for a media kit and rates.

there's more: Best bath bets; old Los Angeles; focus on clocks.

December/January 2003 issue on sale November 12th


118 OCTOBER | NOVEMBER 2002

LINDA SVENDSEN (TOP) STEVE GROSS & SUSAN DALEY (MIDDLE) PHILIP CLAYTON-THOMPSON



of hardware. \$2.00 brochure

Shutter Depot RT.2 Bex 157 GREENVILLE, GA 30222 706 · 672 · 1214



Circle no. 93







Circle no. 132



SANDWICH LANTERN WORKS 1.888.741.0714 www.sandwichlantern.com

Colonial Brass and Copper Fixtures **Custom Work Done**

> 17 Jan Sebastian Way #1 Sandwich, MA 02563

Circle no. 252



Circle no. 62

www.vintageplumbing.com



120 OCTOBER | NOVEMBER 2002

Circle no. 195



Consult these valuable catalogs. Circle the numbers on the attached card to request information from our advertisers. Put card and check in envelope and mail. Or, log on to their websites!

A

W

189

339

708

258

262

132

18

201

193

338

27

21

AA ABBINGDON AFFILIATES pg. 111

Tin Ceilings-Victorian and Art Deco patterns in brass and/or copper. \$1.25 brochure (718) 258-8333 www.abbingdon.com

S

E

N

20

16

19

71

36

164

824

15

ADAMS ARCHITECTURAL WOOD pg. 92

Wood Sash, Screens & Storms-Custom made, divided light, round top, curved, double hung, fixed, casement or storm sash. Free literature. (888) 285-8120 www.adamsarch.com

AFFORDABLE ANTIQUE BATH & MORE pg. 103 111 Antique & Reproduction Plumbing Fixtures-Clawfoot tubs, pull chain toilets, pedestal sinks, faucets. Free literature. (888) 303-2284 www.bathandmore.com

AK EXTERIORS pg. 121 275 Traditional Lighting-Why have ordinary lighting when what you really want is extraordinary lighting? \$4.25 literature (800) 253-9837 www.akexteriors.com

AL BAR-WILMETTE PLATERS pg. 91

Restorer of Metal Items-Door and window hardware, plumbing hardware, lighting fixtures and fine silverware. Metal polishing and plating. Free literature. (800) 300-6762 www.albarwilmette.com

ALAMEDA SHADE SHOP pg. 121

Roller Shades-Specialists in old-fashioned roller shades, with and without scallops. Samples can be seen on web site. Free literature. (510) 522-0633 www.shadeshop.com

AMAZON DRYGOODS pg. 107

Period Window Treatment Patterns-Over 50 full size, a total of 120 styles. Printed on durable paper with fabric suggestions and complete instructions. \$4.25 catalog. (563) 322-6800 www.amazondrygoods.com

AMERICANA/DEVENCO LOUVER pg. 100

Authentic Colonial Wooden Blinds-Custom made to the size and color of your choice. Old-fashioned basswood porch-shade interior shutters in four designs. Exterior shutters in three designs. Free literature. (800) 888-4597 www.shutterblinds.com

ANN WALLACE & FRIENDS pg. 120

Curtains for Arts & Crafts Homes-Plain, appliqued or stencilled in linen, velvet or cotton. Handembroidered. Also hardware. \$10.25 catalog. (213) 617-3310 www.annwallace.com

ANTIQUE HARDWARE & HOME inside back cover 49

Renovation Hardware-Hard-to-find supplies, brass cabinet hardware, pedestal sinks, old-fashioned bathtub showers and fixtures. Free catalog. (800) 422-9982 www.antiquehardware.com

ARCHITECTURAL GRILLE pg. 110

Bar and Perforated Grilles-Custom made in any material or finish for heating and ventilating. Free literature. (800) 387-6267 www.archgrille.com

ARCHITECTURAL TIMBER & MILLWORK pg. 126 652 Architectural Millwork-From doors to columns. Heart pine, chestnut, and wide plank flooring. Free literature. (800) 430-5473 www.atimber.com

ARCHIVE EDITION TEXTILES pg. 117 186 Reproduction Upholstery Fabrics-Inspired by authentic Arts and Crafts designs in period colors. Bedspreads, pillows, runners, placemats. \$13.45 catalog with fabric swatches. (310) 676-2424 www.archiveedition.com

ARROYO CRAFTSMAN LIGHTING, INC. pg. 85 Arts & Crafts Inspired Lighting-Interior, exterior and landscape lighting. Multiple sizes, finishes and artglass choices. Free color catalog. (800) 400-2776 www.arroyo-craftsman.com

ARSCO MANUFACTURING pg. 121

D

Radiator Covers & Enclosures -For steam and hot water heating systems. Custom made. Free catalog. (800) 543-7040 www.arscomfg.com

ARTEW MISSION STUDIO pg. 112

Original And Expert Re-Creations-Arts and Crafts and Mission period home furnishings. Free literature. (248) 399-0413 www.artewmissionstudio.com

ARTS & CRAFTS PERIOD TEXTILES pg.103

Decorative Accessories-Curtains, pillows, table scarves and bedspreads. \$10.25 catalog with fabric swatches. (510) 654-1645 www.textilestudio.com

ASHFIELD STONE, LLC pg. 20

Rare and Wonderful-Native stone of the Berkshires. Countertops, fireplace surrounds, vanities, floor tile, custom furniture, garden pieces and hewn sinks. \$5.25 sample pack. (413) 628-4773

AUTHENTIC DESIGNS pg. 120

Reproduction Lighting Fixtures—Hand-crafted Early American and Colonial, in brass, copper and Vermont maple; for both interior and exterior. Custom sizes. \$3.25 for 64 page catalog. (802) 394-7713 www.authentic-designs.com

AUTHENTIC PINE FLOORS pg. 119

Flooring-Southern yellow or heart pine. Floors, walls, ceilings, stairs and moldings. Free brochure. (800) 283-6038 www.authenticpinefloors.com

BALDWIN HARDWARE pg. 14

They'll Answer Your Questions-Have a Victorian house and contemporary fixtures? Colonial and country? Let Baldwin's architectural experts help you find lighting, bath and door accessories that make sense of it all. Visit them online at www.baldwinstyleguide.com (212) 246-0581

BALL & BALL pg. 126

Victorian Hardware-18th and 19th century reproduction for doors, windows, shutters, cabinets and furniture. \$7.25 108-page catalog. (800) 257-3711 www.ballandball-us.com

BALTICA pg. 20

Hand-Crafted Custom Hardware-European-made architectural fittings: door, cabinet and window hardware, hinge finials and more. Patented designs. \$5.25 catalog. (508) 763-9224 www.baltica.com

BATHROOM MACHINERIES pg. 100

Bathroom Fixtures-Turn-of-the-century and country bath decor. Brass, porcelain and oak furnishings, both reproduction and antique. Complete catalog, \$3.25. (209) 728-2031 www.deabath.com

BENJAMIN MOORE PAINTS pg. 29

For The Best Paint-And the best results, look no further than your local Benjamin Moore dealer. (800) 6PAINT6 www.benjaminmoore.com

BRADBURY & BRADBURY pg. 110

Victorian Roomset Wallpaper-Victorian wallpapers that you can combine in infinite variations. Neo-Grec, Anglo-Japanese, Aesthetic Movement. \$12.25 superb catalog. (707) 746-1900 www.bradbury.com

BRASS LIGHT GALLERY pg. 107

Direct Mail Manufacturer-Better quality light fixtures for your home and garden in many architectural styles. Free product sampler. (800) 243-9595 www.brasslight.com

BROAD-AXE BEAM COMPANY pg. 44

A

Eastern White Pine Wide Board Flooring-8", 10" and 12" wide with shiplap edge. Authentic hand-hewn beams, both structural and decorative. \$3.25 literature. (802) 257-0064 www.broad-axebeam.com

315

561

168

135

Y

CARLISLE RESTORATION LUMBER, INC. pg. 3 91

Traditional Wide Plank Flooring-Up to 20" wide. Beautiful plank flooring nationwide for over 30 years. Free literature. (800) 595-9663 www.wideplankflooring.com

CENTRAL RADIATOR CABINET COMPANY pg. 89 363

Custom Radiator Cabinets-Manufacturing quality enclosures for bare cast iron radiators since 1930. From metal cabinets with baked enamel finish and humidifying pans to wood cabinets in solid cherry or oak. Custom orders welcome. Free literature. (800) 733-1713 www.eradiatorcovers.com

CHARLES RUPERT DESIGNS pg. 129

William Morris Wallpapers and Fabrics By Mail-Arts and Crafts, Edwardian and English Country House wallpapers, fabrics, accessories and more. Free literature. (250) 592-4916 www.charlesrupert.com

CHELSEA DECORATIVE METAL pg. 119 47

Tin Ceilings-Art Deco-Victorian Styles on easy to install 2' x 4' sheets. 6", 12" or 24" repeat patterns. Residential or commercial use. Free literature. (713) 721-9200 www.thetinman.com

CHERRY TREE DESIGN, INC. pg. 111

Quality, Hardwood Lighting-Wood trimmed shade with a variety of inserts, including mica. Free literature. (800) 634-3268 www.cherrytreedesign.com

CIRECAST pg. 52

Handmade Hardware Beautiful hardware made using the lost-wax casting process, which imparts suberb detailing. Will also design and manufacture custom decorative items to your specifications. (415) 822-3030 www.cirecast.com

CLASSIC ACCENTS pg. 115

Push-Button Switch Plates-Quality reproductions. Available in ornamented or plain brass. \$2.25 brochure. (734) 284-7661 www.classicaccents.net

CLASSIC CERAMIC TILE pg. 115

Classic Tiles-Minton Hollins ceramic wall and fireplace tiles. Hand decorated tiles, embossed mouldings and a wide palette of colors across 10 sizes. \$1.25 literature. (732) 390-7700 www.classicceramictile.com

CLASSIC GUTTER SYSTEMS pg. 100 918

Gutters-Authentic 6" and over-sized 5" half-rounds gutters. Free literature. (616) 382-2700 www.classicgutters.com

CLAWFOOT SUPPLY pg. 112

Victorian Baths & More-Supplier of Victorian and early American fixtures for kitchen and bath. Original antiques, handmade sinks, consoles, pedestals and more.

COHASSET COLONIALS pg. 107

Make Your Own Antiques-Bring warmth and vitality to your home with early American furniture. Featuring accurately handcrafted kits and high quality custom built furniture. Free catalog is filled with authentic reproductions and accessories. (800) 288-2389 www.cohassetcolonials.com

\$10.25 for 100 page catalog-refundable with purchase.

(877) 682-4192 www.clawfootsupply.com

26

217

326

122

E N D A W A

COPPA WOODWORKING, INC. pg. 38

Wood Screen Doors—120 styles, made from sugar pine, doug-fir, red oak, or Honduras mahogany in any size. Arch tops, window screens and storm glass. Free literature. (310) 548-5332 www.coppawoodworking.com

CRAFTSMAN HOMES CONNECTION pg. 47

Hundreds of Items—Lighting, mailboxes, house numbers, copperware, rugs, pottery, plaques, telephones, mats, tiles, pillows, stationery, fonts, switch plates, doorbells, hardware, clocks, stencils and borders. Free fullcolor catalog. (509) 535-5098 www.crafthome.com

CRAFTSMAN LUMBER COMPANY pg. 117 212

Extra-Wide Boards—Pine boards for flooring or paneling. Custom mouldings and millwork. \$2.25 literature. (978) 448-5621 www.craftsmanlumber.com

CROWN CITY HARDWARE pg. 41 397 Hard-To-Find Hardware—From the 16th century through the 1930's using brass, iron, pewter and crystal. \$6.75 complete catalog. (800) 950-1047 www.crowncityhardware.com

CUMBERLAND WOODCRAFT pg. 20 44 Victorian Millwork—19th-century designs in solid oak and poplar. Fretwork, brackets, corbels, grilles, turnings and gingerbread. \$5.25 color catalog. (800) 367-1884 www.cumberlandwoodcraft.com

DALTON PAVILIONS, INC. pg. 34 76 Gazebos— Several styles and sizes. \$3,400. and up. Accessories, screening, benches. Free literature. (215) 721-1492 www.daltonpavilions.com

DECORATOR'S SUPPLY pg. 115 245 Plaster Ornaments—19th and 20th century periods. Ceiling medallions, brackets, grilles, cornices, and more. Set of 5 illustrated catalogs, \$30.25. (773) 847-6300 www.decoratorssupply.com

DOOR COUNTY HANDWORKS STUDIO pg. 127 102 Beautiful Hand Thrown Pottery—Creating some of the finest handmade Arts and Crafts-style pottery using the artist's own glazes. Custom work is welcomed. \$3.25 literature. (608) 240-1626 www.doorpottery.com

EPHRAIM FAIENCE POTTERY pg. 116

High Quality—Arts and Crafts pottery, tile and collectible limited editions. Crafted by hand to painstaking standards. \$10.25 literature. (888) 704-7687 www.ephraimpottery.com

FAIR OAK WORKSHOPS pg. 106

Arts & Crafts Reproductions—Lighting, metalware, pottery, textiles, prints, stencils and accessories. Free literature. (800) 341-0597 www.fairoak.com

FAMILY HEIRLOOM WEAVERS pg. 43

Carpets—12 designs of hand-woven ingrain carpets. Stair and hall runners, jacquard coverlets and table runners. \$4.25 catalog. (717) 246-2431

www.familyheirloomweavers.com

FANIMATION pg. 5

Fans—Over 30 blade options. Select from real palm leaves, hand-woven wicker, bamboo, plastic oar and canvas style blades. Free literature. (888) 567-2055 www.famination.com

FARROW & BALL pg. 11

English Paints & Wallpapers—British National Trust line of paints and wallcoverings. Free brochure. (888) 511-1121 www.farrow-ball.com

FAUCETS, SINKS & MORE BY S.N. DELIA pg. 121 337 Everything In Period Fixtures & Hardware—Source for fashionable kitchen and bathroom faucets, vanities, architectural and decorative hardware and mantels. Free literature. (866) 765-5015 www.faucetssinksandmore.com

FAUX EFFECTS, INC. pg. 129

269

39

124

838

920

282

273

Waterbase Finishing Materials—Over 200 products for walls, ceiling, floors, furniture, trim, concrete, tile and accessories. Free literature. (800) 270-8871 www.aquafinishing.com

FIRES OF TRADITION pg. 92

Fireplaces and More—Period English fireplaces, cast inserts, ceramic tiles and coal effect gas grates. For wood, gas or electric applications. \$4.25 literature. (519) 770-0063 www.firesoftradition.com

FISCHER & JIROUCH pg. 109

Plaster Ornament—Restoration and reproduction with fiber-reinforced plaster. \$10.25 catalog of 1500 items. (216) 361-3840 www.fischerandjirouch.com

FORBO LINOLEUM-MARMOLEUM pg. 83

Seriously Fun Floors, Naturally—Marmoleum, made from natural ingredients, is about good natured fun. Warm to the touch, available in more than 150 colors, it's comfy and cool. Free literature. 1 866 MARMOLEUM www.themarmoleumstore.com

GINGER pg. 3 209 Hand-Finished—Solid forged brass lighting, mirrors, bathroom accessories and decorative hardware. Extensive collections, including Belle /poque, Victorian, Georgian and Art Deco in many finishes. \$2.25 catalog. (888) 469-6511 www.gingerco.com

GOOD TIME STOVE COMPANY pg. 126

Antique Heating & Cooking Stoves—1830s-early 1930s. Designed to heat one room or your entire home. Free literature. (888) 282-7506 www.goodtimestove.com

GRATE VENTS pg. 89

Wooden Floor & Wall Mounted Grates—Egg crate or louver styles. From 2" x 10" to 20" x 32". Special orders welcome. Brochure \$2.25. (815) 459-4306 www.gratevents.com

GREEN MOUNTAIN SOAPSTONE pg. 115

Sinks, Slabs, Cut to Size—Available in "original" and "Ice Flower" types. From the smallest to largest slabs and sizes possible. Free literature. (802) 468-5636 www.greenmountainsoapstone.com

H. A. FRAMBURG & COMPANY pg. 85

Decorative Lighting Since 1905—Over 400 styles including Gothic, Empire, Victorian, Georgian, Early American, Art Deco and Soft Contemporary. \$15.25 catalog. (800) 796-5514 www.framburg.com

HARRINGTON BRASS WORKS pg. 9

A Lasting Vision of Luxury and Style—Classic and contemporary styles of elegant kitchen and bath accessories. Finishes available to match every decor. Free brochure. (201) 818–1300

www.harringtonbrassworks.com

HARVEST HOUSE FINE FURNITURE pg. 103

Started By Nature, Finished By Hand—Family business that specializes in the finest hand-crafted solid wood furniture available. Carefully delivering Arts and Crafts furniture all over North America. Free catalog. (877) 939-8606 www.harvesthouse.on.ca

HERWIG LIGHTING pg. 119

Hand Crafted Lighting Since 1908—Cast aluminum exterior, residential, commercial, municipal lighting. Wall brackets, pendants, pier or post lanterns, street clocks, benches, and posts. Free literature. (800) 643-9523 www.herwig.com

HISTORIC LIGHTING pg. 44

Mission Style Furnishings—Quality Arts and Crafts reproductions. Indoor and outdoor lighting, furniture, paintings and accessories. Free literature. (888) 757-9770 www.historiclighting.com

HORTON BRASSES INC. pg. 90

680

148

294

121

806

254

297

154

77

50

86

Brass Reproduction Furniture & Cabinet Hardware— For antiques built from 1650-1925. Hand-forged iron hardware in stock and reproduced to order. 64-page color catalog with over 1,000 products, \$4.25. (800) 754-9127 www.horton-brasses.com

HOUSE OF ANTIQUE HARDWARE pg. 117

Antique & Restoration Hardware—The largest selections available for sale online. (888) 223-2545 www.houseofantiquehardware.com

INCLINATOR COMPANY OF AMERICA pg. 129 654

Elevators—Residence elevators, stair lifts and dumbwaiters. Free brochure. (800) 456-1329 www.inclinator.com

INTERNATIONAL DOOR & LATCH pg. 111 280

Entry Systems—Handcrafted solid wood and leaded glass. Arts and Crafts-style entry doors, interior doors. All available in various woods. \$2.25 literature. (888) 686-3667 www.internationaldoor.com

IRON SHOP, THE pg. 127

Spiral Stair Kits—Offering the very best in selection, quality and prices since 1931. Available in metal, oak, Victorian cast aluminum kits, and all-welded custom units. Free catalog. (800) 523-7427 www.theironshop.com/OHI

J.L. POWELL & COMPANY, INC. pg. 110 631

Heart Pine Flooring—Flooring, doors, mantels, mouldings, stair parts, cabinets and lumber. Standard run/custom milled. \$25.25 literature and samples. (800) 227-2007 www.plankfloors.com

J.R. BURROWS & COMPANY pg. 13 22

Nottingham Lace Curtains—RealVictorian lace, woven on 19th-century machinery and using original designs. \$2.25 catalog. (800) 347-1795 www.burrows.com

JAX ARTS & CRAFTS RUGS pg. 49 846

Unique Arts & Crafts Carpets—An inventory of the finest hand-selected Donegal and Voysey design carpets. Unique Dard Hunter designs. Free literature. (859) 986-5410 www.jaxrugs.com

JOAN BOGART ANTIQUES pg. 125

High Style 19th Century American Furniture— Classical and Victorian. Also Victorian gas chandeliers and lighting, and accessories of the Victorian period. No reproductions. (516) 764-5712 See these websites for info: www.joanbogart.com and www.antiqueslighting.com

KAYNE & SON CUSTOM HARDWARE pg. 100 272

Custom Hand Forged Hardware—Custom castings from your originals. Reproductions, restorations, repairs. \$5.25 catalog. (828) 667-8868 www.customforgedhardware.com

KENNEBEC COMPANY pg. 23

492

915

545

Cabinetry—The finest in custom design services and period inspired cabinetry. \$10.25 portfolio. (207) 443-2131 www.kennebeccompany.com

KESTREL SHUTTERS pg. 109

Interior & Exterior Shutters—Custom sized, featuring authentic pegged mortise and tenon joints. Fully assembled. Folding screens and French doors. \$3.25 catalog. (800) 494-4321 www.diyshutters.com

KING'S CHANDELIER COMPANY pg. 106 334

Chandeliers & Sconces—Original designs of traditional all-crystal fixtures and Victorian reproductions. \$5.25 full color catalog. (336) 623-6188 www.chandelier.com

L'ESPERANCE TILE pg. 45

Historic & Contemporary Tile—For bathroom, fireplace, kitchen and vestibule. Expert in all forms of historic designs. Stock designs available through national distributor. Custom services available in house. \$20.25 tile plus brochure. (518) 884–2814

E N D A W A

LINKASINK pg. 100

Unique Kitchen & Bath Sinks—Large selection of hammered copper and nickel sinks, as well as mosaic sinks. Free literature. (866) 395-8377 www.linkasink.com

S

335

264

216

883

110

30

353

410

327

28

302

LONDON LACE pg. 90

London Lace Window Solutions—Offering the definitive and largest selection of lace window coverings, including original Victorian, Arts and Crafts, Art Deco, and several contemporary designs. Color catalog \$3.25 (800) 926-5223 www.londonlace.com

LUMINARIA LIGHTING INC. pg. 104

Vintage Lighting—Authentic antique light fixtures, inspired reproductions and custom designs. \$3.25 color catalog. (800) 638-5619 www.luminarialighting.com

M. T. MAXWELL FURNITURE CO.

Qualtiy, Integrity And Craftsmanship—At an affordable price. Bench-made with solid American cherry wood, coupled with a simplistic Mission-style design, Michael T. Maxwell's furniture line creates a look that transcends the trends of time. Literature, \$5.25. (800) 686-1844 www.maxwellfurniture.com

MAC THE ANTIQUE PLUMBER pg. 117

Bathroom Fixtures—Antique and reproduction plumbing, tubs, porcelain faucets and handles, pedestal sinks, high-tank toilets and shower enclosures. \$6.25 96-page color catalog. (800) 916-2284 www.antiqueplumber.com

MAPLE GROVE RESTORATIONS pg. 120

Custom Interior Woodwork—Raised panel shutters, raised panel walls, wainscoting, fireplace surrounds and all the associated molding, custom made in a variety of woods and styles. Literature, \$2.25. (860) 742-5432 www.maple-grove.com

MARVIN WINDOWS AND DOORS pg. 15

Think of the Possibilities—Wood and clad windows and doors. Beautiful color photographs and information. Free catalog. (888) 537-8268 www.marvin.com

MAURER & SHEPHERD JOYNERS pg. 117

Colonial Woodwork—Hand-crafted, custom-made interior and exterior 18th-century architectural trim. Colonial doors, windows, shutters, wainscot and wall paneling. \$4.25 catalog. (800) 633-2383

MINWAX pg. 7 155 Easy Weekend Projects Booklet—This attractive 12 page guide contains easy wood finishing and home decoration projects you can do in a weekend. Also featured are helpful tips and techniques on wood maintenance and repair. Free booklet. www.minwax.com

MONARCH PRODUCTS pg. 120

Radiator Enclosures—Manufacturer of custom radiator covers, custom-made to your specifications. Also stock size covers 22 models available. \$1.25 literature. (201) 507-5551 www.monarchcovers.com

MYSON pg. 93 125

Heating Products—Towel warmers, radiators, fan convertors, water heaters and accessories. Free literature. (800) 698-9690 **www.mysoninc.com**

NAPOLEON FIREPLACES pg. 89

Distinctive Fireplace Products—A complete line on energy efficient fireplaces, freestanding stoves, inserts and multi-side fireplaces in gas, wood and oil. Hundreds of designer finishes and options. Free literature. (705) 721-1212 www.napoleonfireplaces.com

NOSTALGIC WAREHOUSE pg. 4

Vintage Style Door Hardware—Re-engineered for new construction or historic renovation. Dealers across the USA and Canada. Free literature. (800) 522-7336 www.nostalgicwarehouse.com

NOTTINGHILL DECORATIVE HARDWARE pg. 50 910

Unique Designs—Knobs, handles and hinges in a variety of finishes. Motifs from Victorian to Arts and Crafts to Art Nouveau. Solid fine pewter or bronze. \$1.25 literature. (262) 248-8890 www.nottinghill-usa.com

OLD FASHIONED MILK PAINT COMPANY pg. 93 54

Genuine, Powdered, All Natural Milk Paint— 16 deep, rich colors. In powder form-add water and mix. Free literature. (978) 448-6336 www.milkpaint.com

OLD WORLD STONEWORKS pg. 51

Cast Stone Mantels—Fine line created by a leading designer. Adaptable to all masonry and metal insert fireboxes. \$1100.—\$5200. Free installation video. Free literature. (800) 600-8336

www.oldworldstoneworks.com

OLD-HOUSE INTERIORS

DESIGN CENTER SOURCEBOOK pg. 19 38 The definitive guide to period-inspired home products. \$14.95 plus \$5.00 shipping and handling. (978) 283-3200 www.oldhouseinteriors.com

OMEGA TOO pg. 106

Home & Garden—Antique and reproduction lighting, plumbing, stained glass, old/new doors and wrought iron curtain rods and garden ornaments. \$1.25 door brochure. (510) 843-3636 www.omegatoo.com

ORIGINAL STYLE LIMITED pg. 17

Decorated Tile—Extensive choice of inspirational Victorian and Art Nouveau. Precise detail with coordinating field tile and trim pieces in 14 colors. Produced with exceptionally translucent reflective glazes. Free literature. (011) 44 1392 474011 www.originalstyle.com

PAST & PRESENT TAPESTRIES pg. 34

European Tapestry Wallhangings—Vast selection of French, Belgian, Italian tapestries. Medieval, Arts and Crafts, fine art, floral, landscapes. 200 panels, cushion covers. Website includes table runners, bellpulls, tablecloths, throws. 50 page catalog \$10.25, refundable. (800) 874–3899 www.tapestry-art.com

PERIOD LIGHTING FIXTURES pg. 127

18th & 19th Century Lighting—Handmade collection of original lighting designs from famous museums: Historic Deerfield, Old Sturbridge Village, Colonial Williamsburg. \$5.25 catalog. (800) 828-6990 www.periodlighting.com

PRIMROSE DISTRIBUTING pg. 120

Reproduction Colors—Authentic reproductions of 18th and 19th century architecture. Furniture and decorative painting. \$5.25 Literature. (800) 222-3092 www.oldcenturycolors.com

RADIANT FLOOR COMPANY pg. 89

"Do-It-Yourself" Radiant Heating—The most affordable system on the market. Free literature. (866) 927-6863 www.radiantcompany.com

RAMASE pg. 100

Antique and Reproduction Wide Plank Flooring— Antique pine, oak and chestnut. Hand hewn beams up to 30 feet long. Antique mantels and doors. Free literature. (800) WIDE-OAK. www.ramase.com

REGGIO REGISTER COMPANY pg. 121

Grilles & Registers—Complete line of elegant cast-brass and traditional cast-iron. Free color catalog. (978) 772-3493 www.reggioregister.com

REJUVENATION LAMP & FIXTURE back cover

Authentic Lighting Reproductions—Over 260 chandeliers, wall brackets, porch lights and lamps. Free 88-page catalog. (888) 343-8548 www.rejuvenation.com

RENOVATOR'S SUPPLY pg. 97

Y

Bathroom Fixtures & Accessories—Door, window and cabinet hardware. Lighting. Free catalog. (800) 659-2211 www.rensup.com

REVIVAL LIGHTING pg.13

304

781

14

261

329

728

306

99

659

10

Vintage Lighting—An extensive collection of authentic restored vintage lights and unique re-created reproductions. Visit online catalogs. (509) 747-4552 www.revivallighting.com

ROCHEFORD HANDMADE TILE pg. 117 340

Tile House Numbers & Welcome Signs—Architectural styles include Arts and Crafts, Victorian, Traditional and Shoreline. Handmade by artisans in a selection of designs and colors. Free literature. (612) 824-6216 www.housenumbertiles.com

ROY ELECTRIC LIGHTING COMPANY pg. 105

Victorian & Turn-of-the-Century Lighting—Recreating fine period lighting of the 19th and 20th century. Free 32-page catalog. (800) 366-3347 www.RoyElectricLighting.com

RUNTAL NORTH AMERICA, INC. pg. 87

Radiators & Towel Warmers—Swiss design, sleek flat panel radiators. Towel warmers in both electric and hot water models. Hundreds of sizes and colors. Free literature. (978) 373–1666 www.runtalnorthamerica.com

SANDWICH LANTERN WORKS pg. 119 252

Colonial Lighting—Handmade fixtures made of copper or brass. Free catalog. (888) 741-0714 www.sandwichlantern.com

SCHWERD MANUFACTURING pg. 111

Wood Columns—4" to 50" diameters in traditional or custom styles. Pilasters, composition capitals and optional aluminum bases. Free literature. (412) 766-6322 www.schwerdcolumns.com

SHAKER WORKSHOPS pg. 121

Shaker Reproducitons—Founded in 1970 with the purpose of reproducing original Shaker furniture as faithfully and as economically as possible. Dining chairs, tables, clocks, rockers, and other furniture available in kits or custom-finished. Also baskets, oval boxes, pegs, pegboards, and dolls. (800) 840–9121 www.shakerworkshops.com

SHELDON SLATE PRODUCTS COMPANY pg. 92 134

Custom Slate—Sinks, countertops, and custom slate structural work. Free literature. (207) 997-3615 www.sheldonslate.com

SHORTRIDGE COMPANY LTD. pg. 49

Quality Children's Furniture—Arts and Crafts children's furniture carefully crafted from American hardwoods and leather. Available as precision-cut kits, assembled (unfinished), or fully finished. Free brochure. (888) 335-3393 www.shortridgeltd.com

SHUTTER DEPOT pg. 119

Custom Shutter—Movcable louver, raised panel, fixed louver, exterior plantation, traditional, raised panel interiors. Hinges and holdbacks. \$1.25 brochure. (706) 672-1214 www.shutterdepot.com

SHUTTERCRAFT, INC. pg. 107

Interior/Exterior Wood Shutters—Fixed or moveable louvers, raised panels, cut outs, hinges and holdbacks. Free brochure, quotes. (203) 245-2608 www.shuttercraft.com

SLIVERS MILL pg. 116

Elegant Rosette & Plinth Blocks—Complement your casing and baseboard treatments with charming rosette and plinth blocks that come in many styles, sizes, and species. Free literature. (716) 685–4458 www.sliversmill.com

1

123

444

93

283

89

11

538

A E N D A **X**/

SNELLING'S THERMO-VAC, INC. pg. 105

Decorative Ceiling Tiles-Resemble tin ceilings. Made for nail-up or suspended grid systems. Free literature. (318) 929-7398 www.ceilings-plus.com

S

SOUTHWEST DOOR COMPANY INC. pg. 107 213

Handforged Iron & Bronze Hardware-Extensive collection of quality, hand-crafted door, cabinet and bath hardware in a variety of finishes and styles. Free literature. (520) 574-7374 www.southwestdoors.com

STEPTOE & WIFE pg. 32

Victorian Style Spiral and Straight Staircases-Kits, commercial/residential, interior/exterior, combining superb styling with ease of installation. \$3.25 catalog. (800) 461-0060 www.steptoewife.com

STEVEN HANDELMAN STUDIOS pg. 39

Hand-Crafted Lighting-Inspired by the classic styles of European and American architecture. Free catalog. (805) 962-5119

Www.stevenhandelmanstudios.com

STICKLEY inside front cover

Mission Oak & Cherry Furniture-Brand new, full color 128 page catalog, \$10.25 (315) 682-5500 www.stickley.com

STONE MAGIC pg. 90

Cast Stone Mantels-Classically styled mantels. Available for immediate shipment. Free literature. (800) 597-3606 www.stonemagic.com

STRICTLY WOOD FURNITURE CO. pg. 30, 31 341 Mission Street Collection-Exquisite solid wood furniture. Hand-crafted limited editions for the entire home. Customer's own wood, fabric, and design changes accommodated, (800) 278-2019 www.strictlywoodfurniture.com

SUN VALLEY BRONZE, INC. pg. 37

Decorative Hardware Door, window, cabinet and bath hardware. Hand applied and hand rubbed patinas. Free catalog. (208) 788-3631 www.svbronze.com

SUNFLOWER SHOWERHEAD pg. 117 57

Antique Styled Showerheads-Solid brass showerheads available in 8", 10" and 12" diameters, a 71/2" stone and brass unit, and a two-headed needle shower system. Free brochure. (206) 722-1232

www.deweyusa.com/deweyusa

SURE FIT, INC. pg. 120

Slipcovers By Mail-Fall in love with your furniture again. Three sizes (chair, loveseat, sofa) fit most upholstered furniture. Stylish, machine washable fabrics. Free literature. (888) SUREFIT www.surefit.com

SUTHERLAND WELLES LTD. pg. 34

Wood Finishing Products-This company's unique focus is to provide the highest quality wood finish with the lowest toxicity. Also offer outstanding technical support in choosing the right product for any project. (800) 322-1245 www.tungoilfinish.com

THOS. MOSER CABINETMAKERS pg. 45

A New Genre Furniture- Shaker, Arts and Crafts and other 19th century forms have been given new relevance through their efforts. Catalog \$5.25. (877) 708-1973 www.thosmoser.com

TILE SHOWCASE pg. 34

Tile-Ceramic tile, terra cotta and natural stone products. The line ranges from handpainted wall tiles to rustic stone pavers. Free catalog. (617) 926-1100 www.tileshowcase.com

TILE SOURCE pg. 105

788

687

118

777

249

161

195

138

72

773

Victorian Floor & Wall Tiles-Genuine encaustic floor tiles supplied for the restoration of 19th century floors. A full range of Victorian wall tile designs also available. Free literature. (770) 993-6602

TIMBERLANE WOODCRAFTERS INC. pg. 110 891

Shutters-Western red cedar, includes raised panel, louver, and recessed panel designs. Free color catalog. (800) 250-2221 www.timberlanewoodcrafters.com

TOUCHSTONE WOODWORKS pg. 117 97 Mahogany Screen-Storm Doors-Interchangeable screens, tempered glass storms, and a wide selection of hardware. \$3.25 catalog. (330) 297-1313

TURNCRAFT ARCHITECTURAL pg. 129

Full Line Column Manufacturer-Columns in hard and softwood. Free literature. (800) 423-3311

UNITED CRAFTS pg. 50

Handmade Linens-Placemats, napkins, pillows and table scarves from the American Arts and Crafts period. Portfolio, \$10.25. (203) 869-4898 www.ucrafts.com

URBAN ARCHAEOLOGY pg. 27

Salvage & Restore Antique Treasures-Repair and polish iron grille work, marble columns, stained glass windows and plumbing fixtures. Lighting fixtures and bath accessories. Free literature. (212) 431-4646 www.urbanarchaeology.com

VERMONT SOAPSTONE pg. 104

Soapstone-Sinks, countertops, vanity tops, fireplaces and other architectural fixtures. Free brochure. (800) 284-5404 www.vermontsoapstone.com

4

VICTORIAN COLLECTIBLES pg. 105

Restoration Wallpaper From the "Brillion Collection" of American Heritage Wallpapers,

1850-1915. \$5.25 catalog. (800) 783-3829 www. victorianwallpaper.com

LIGHTING WORKS

Reproduction Victorian and turn-of-the-century, in electric and gas. Free catalog. (800) 822-1898 www.vlworks.com

pg. 119 Wood & Storm Doors-Custom made in a choice of finishes and hardware. Free catalog. (856) 546-1882

www.victorianaeast.com

BATHROOM ANTIQUES 62

Authentic Bath

Bathtubs kitchen sinks pedestal and marble sinks, toilets, showers, footbaths, accessories, rare parts sold and repaired. \$2.25 brochure. (818) 772-1721 www.vintageplumbing.com

VISTA WINDOW FILM pg. 33

55

48

774

776

Reduce Fading & Glare-Window film rejects up to 65% of the sun's heat and 99% of damaging ultraviolet rays. Free literature (800) 345-6088 www.vista-films.com

709

45

WAINLAND'S INC. pg. 112

Custom Metal Home Furnishings-Experienced craftsmen will provide fabrication, reproduction or restoration created precisely to architect's designs, in any metal and finish. Choose grilles, doorknobs, curtain hardware, finials, staircases, and furniture styled to taste. Freeliterature. (212) 243-7717 www.wainlands.com

WHITE RIVER HARDWOODS pg. 38 173

Decorative Hardwood Mouldings-Several lines of hardwood moulding, in-stock in poplar. Smooth traditional, decorative embossed, sculptured high-relief MonReale and value priced embossed MDF. Freeliterature. (800) 558-0119 www.mouldings.com

WINDY RIDGE CORPORATION pg. 92

VEHA Radiators and Towel Warmers-Operate on forced hot water, not steam. We sell direct. Free literature. (800) 639-2021 www.veha.com


WORTHINGTON GROUP, LTD pg. 106 286

Architectural Products-Permacast columns, mouldings, medallions, arches and domes. Free catalog. (800) 872-1608 www.worthingtononline.com

YESTERYEAR'S

VINTAGE DOORS & MILLWORK pg. 119 73

Victorian Screen-Storm Doors-Interior and exterior solid wood doors. Custom made "Just like the olden days..." Factory direct. Free literature. (800) 787-2001 www.vintagedoors.com



Corner of the Shop Filled with Nineteenth-Century Furniture and Lighting

576

VICTORIAN

pg. 95


Lighting Fixtures-

VICTORIANA EAST

274

VINTAGE PLUMBING pg. 119

& Kitchen Antiques-



Fine Quality Reproduction Lighting Fixtures, and Hardware

Since 1932, BALL AND BALL has been manufacturing the finest quality antique reproduction door hardware including iron strap hinges, brass butt hinges, rim locks, mortise locks, and door knockers, as well as furniture hardware, builders' hardware, lighting fixtures, and fireplace accessories available. Call for our 108-page catalog, available for \$7.00 (catalog cost refunded on first order).

Ball and Ball



463 W. Lincoln Highway Exton, PA 19341 Phone: 610-363-7330 Fax: 610-363-7639 Orders: 1-800-257-3711 www.ballandball-us.com



Eastern White Pine **Red Pine** Chestnut Oak

rchitectural

& Millwork

Ash, Maple, Oak, Cherry, Eastern White Pine

Antique & Reproduction **Beams & Timber Frames** Hand-hewn, Rough-sawn & Planed Surfaces Mortise & Tenon, Dovetail Joinery

> 49 Mt. Warner Road P.O. Box 719, Hadley, MA 01035 FAX 413.586.3046 800.430.5473

Find it here

The editors have compiled this section to give you more information about products and services in this issue. Objects not listed are generally available. or are family pieces or antiques.

Choosing Companion Fabrics pp. 46-50

pp. 48-49 (clockwise from left): Privet Sprig. Chinoiserie Paisley, Paisley Matelassé Bisque, Paisley Chinoisierie, and Lammermoor Plaid (all from Schumacher: 212/415-3900; fschumacher.com). p. 50 (clockwise from top right): Losange Bouclé, Morganti Stripe, Grimaldi Stripe, Grospoint, Tai Ping Damask, and Chinoiserie Paisley. Grimaldi Stripe is from Old World Weavers: 212/752-9000; old-worldweavers.com; all others from Schumacher (above).

Renovation, Family Style pp. 54-59

Robyn W. Fairclough through Prince Street Gallery, NYC: 646/230-0246; in Vermont, 802/436-2100 • Windows, fixtures from Vermont Salvage Exch., White River Jct., VT: 802/295-7616 · Fine int. carpentry Hank Savelberg, Inc.: 802/457-1579 p. 54 Design consultation, fabrics through Gilberte Interior Design, Hanover, NH: 603/643-3727 p. 57 Furniture by Howard Wing, Hartland, VT: 802/436-2673 p. 58 Curtain: 800/543-1039; anthropologie.com p. 59 Runner: 800/870-3513; garnethill.com

Manhattan Aesthetic p. 60-67

Mimi Findlay Antiques/Design, NYC: 212/249-2019 • American Aesthetic and Gothic antiques from Joan Bogart Antiques: 516/764-5712, joanbogart.com p. 60 Tile Source, GA: 770/993-6602 p. 61 Lace panels from J.R. Burrows, MA, 800/347-1795; burrows.com; also stair carpet (not shown), "Ivy Leaves." p. 63 Parlor frieze is Scalamandre's "1890 Grant-Kohrs Ranchhouse," to the trade: scalamandre.com . Ceiling papers from Bradbury; see below. . Silk damask "Padua" on chairs from Old World Weavers: old-world-weavers.com p. 64 Ceiling paper "Mary Daily" from Victorian Collectibles: 800/783-3829, victorianwallpaper.com • Wallpaper from Victorian Collection, Bradbury, CA: 707/746-1900; bradbury.com · Entry (vestibule) papers: Bradbury and Bradbury's Dresser Tradition "Victory Frieze" with "Random Star" Ceiling. p. 65 Peacock frieze from Bradbury; see above. p. 66 Tiles from L'Esperance Tile Works: 518/884-2814; and Classic Ceramic Tile: 800/394-7770,

classicceramictile.com • Hardware throughout is "Columbia," an 1893 reproduction pattern by Cirecast (CA): 415/822-3030, cirecast.com **p. 67** (bottom) "Lily" wallpaper from Dresser Tradition by Bradbury (see above).

Adding On pp. 78-84

p. 79 Architect Greg Sundberg: 319/286-1710 p. 80 Several furniture pieces from Bob Timberlake through Lexington Home Brands: 800/LEXINFO; lexington.com . Dining table and chairs from Stickley, NY: 315/682-5500, stickley.com . Lighting fixtures from Arroyo Craftsman, CA: 888/227-7696; arrovo-craftsman.com · Hardware from Rejuvenation, OR: 888/343-8548; rejuvenation.com • Push-button light switches from Classic Accents: 734/284-7661: classicaccents.net . Tile from Pratt & Larson, OR: 503/231-9464; prattandlarson.com · Oak door and windows from The Craftsman Collection by Kolbe of Oregon, avail. at all Kolbe & Kolbe suppliers: 541/389-5205; kolbe-kolbe.com/ oregon p. 81-82 Linda Brettler, Architect (Los Angeles): 323/935-3999 • Emtek hardware (through dist.) . Plumbing fixtures by Kohler, Grohe, Porcher (through dist.) p. 84 Designer Lou Ann Bauer, asid, San Francisco: 415/282-2788 · Architect Charles Carlson, Bauer Interior Design (above)

Framing a Question pp. 94-98

The Allens own The Frame Gallery, 2 Summit Ave. (corner of Beacon St.) at Cleveland Circle, Brookline, MA 02446; 617/232-2070 **p. 98** Specializing in sales and conservation of antique frames: Atelier Richard Boerth, Seattle: 206/441-4062; Eli Wilner & Co., eliwilner.com, New York: 212/744-6521; Gill and Lagodich Gallery, New York: 212/619-0631 gill-lagodich.com • Fabrication of traditional frames, conservation and gilding: Bill Adair, Gold Leaf Studios, Washington, DC: 202/833-2440, goldleafstudios.com • Brian Coleman recommends the book *Antique American Frames: Identification and Price Guide*, Avon, 1995; \$15

Arts and Crafts Textiles p. 102

Dianne Ayers, Arts & Crafts Period Textiles, Oakland, CA: 510/654-1645; textilestudio.com Curtains, pillows, table scarves, bedspreads in hand embroidery, applique, stenciling. Reproduction and custom designs. Yardage, kits, and curtain hardware. Catalog with swatches, \$10.

Cracked Ice p. 130 Revival paper "Persis" from J.R. Burrows (MA): 800/347-1795; burrows.com



The best selection, quality, and prices!

Since 1931, The Iron Shop has enjoyed a reputation for outstanding design and fabrication of spiral stairs. Today, we utilize computer-aided technology throughout our production process successfully mixing state-of-the-art manufacturing with Old World quality. Offering the largest selection, highest quality, and lowest prices in spiral stairs—we make sure that you get the right spiral to meet your needs, available in any height and BOCA/UBC code models. And our spirals are still made with pride in the U.S.A.



Circle no. 545

BEAUTY. ELEGANCE. SIMPLICITY.

Grace your home with the timeless sophistication of 18th and Early 19th C. lighting. Select from the largest collection of original designs from famous museums such as *Historic Deerfield, Old Sturbridge Village,* and *Colonial Williamsburg.* All are handmade to the last detail. Call for catalog (\$5).

Artisans Since 1974 PERIOD LIGHTING FIXTURES INC. 800 828-6990 167 River Road Dept 42032 Clarksburg, MA 01247 Periodlighting.com

Circle no. 329

The glaze is the soul of the pot."

Hand thrown art pottery featuring the masterful glazes of Scott Draves.

D O Call or fax 608-240-1626 O R PO Box 14557, Madison, WI 53714-0557

OLD-HOUSE INTERIORS

OUR FAVORITE WEBSITES Interact with these companies whose products and services are advertised in Old-House Interiors.

AA Abbingdon Affiliates www.abbingdon.com Adams Architectural Wood Products www.adamsarch.com Affordable Antique Bath & More www.bathandmore.com AK Exteriors www.akexteriors.com Al Bar-Wilmette Platers www.albarwilmette.com Alameda Shade Shop www.shadeshop.com Amazon Drygoods www.amazondrygoods.com Americana / Devenco Louver Products www.shutterblinds.com

Ann Wallace & Friends www.annwallace.com Antique Hardware & Home www.antiquehardware.com Antique Lighting Company www.antiquelighting.com Antique Room www.antiqueroom.com Architectural Grille www.archgrille.com Architectural Timber & Millwork www.atimber.com Archive Edition Textiles www.archiveedition.com Arroyo Craftsman Lighting, Inc. www.arroyo-craftsman.com ARSCO Manufacturing www.arscomfg.com Artew Mission Studio www.artewmissionstudio.com Arts & Crafts Industries www.artsandcraftsind.com Arts & Crafts Period Textiles www.textilestudio.com Authentic Designs www.authentic-designs.com Authentic Pine Floors www.authenticpinefloors.com Baldwin Hardware www.baldwinstyleguide.com Ball & Ball www.ballandball-us.com Baltica www.baltica.com Bathroom Machineries www.deabath.com Benjamin Moore Paints www.benjaminmoore.com Black Cove Cabinetry www.blackcove.com Bradbury & Bradbury www.bradbury.com

Brass Light Gallery www.brasslight.com Broad-Axe Beam Company www.broad-axebeam.com Burt Wall Papers www.burtwallpapers.com Carlisle Restoration Lumber, Inc. www.wideplankflooring.com

Central Radiator Cabinet Company www.eradiatorcovers.com

Charles Rupert Designs www.charlesrupert.com Chelsea Decorative Metal www.thetinman.com Cherry Tree Design, Inc. www.cherrytreedesign.com Cirecast www.cirecast.com Classic Accents www.classicaccents.net

Classic Ceramic Tile www.classicceramictile.com Classic Gutter Systems www.classicgutters.com Clawfoot Supply www.clawfootsupply.com Cohasset Colonials www.cohassetcolonials.com Coppa Woodworking, Inc. www.coppawoodworking.com Craftsman Homes Connection www.crafthome.com Craftsman Lumber Company www.crafthome.com Craftsman Lumber Company www.craftsmanlumber.com Crown City Hardware www.crowncityhardware.com Crown Point Cabinetry www.crown-point.com Cumberland Woodcraft www.cumberlandwoodcraft.com Dalton Pavilions, Inc. www.daltonpavilions.com Decorator's Supply www.decoratorssupply.com Door County Handworks Studio www.doorpottery.com

Eugenia's Antique Hardware www.eugeniaantiquehardware.com Fair Oak Workshops www.fairoak.com Family Heirloom Weavers www.familyheirloomweavers.com Fanimation www.famination.com Farrow & Ball www.farrow-ball.com Faucets, Sinks & More by S.N. Delia www.faucetssinksandmore.com Faux Effects, Inc. www.aquafinishing.com Fires of Tradition www.firesoftradition.com Fischer & Jirouch www.fischerandjirouch.com Forbo Linoleum www.themarmoleumstore.com Ginger www.gingerco.com Good Time Stove Company www.goodtimestove.com Grate Vents www.gratevents.com Green Mountain Soapstone www.greenmountainsoapstone.com H. A. Framburg & Company www.framburg.com Harrington Brass Works www.harringtonbrassworks.com Harvest House Fine Furniture www.harvesthouse.on.ca Herwig Lighting www.herwig.com Historic Lighting www.historiclighting.com Horton Brasses Inc. www.horton-brasses.com House of Antique Hardware

www.houseofantiquehardware.com Inclinator Company of America www.inclinator.com International Door & Latch www.internationaldoor.com Iron Shop, The www.theironshop.com/OHI J.L. Powell & Company, Inc. www.plankfloors.com J.R. Burrows & Company www.burrows.com Jax Arts & Crafts Rugs www.jaxrugs.com Joan Bogart Antiques www.joanbogart.com,www.antiqueslighting.com

Kayne & Son Custom Hardware Inc. www.customforgedhardware.com Kennebec Company www.kennebeccompany.com Kestrel Shutters www.diyshutters.com King's Chandelier Company www.chandelier.com Linkasink www.linkasink.com London Lace www.londonlace.com Luminaria Lighting Inc. www.luminarialighting.com M. T. Maxwell Furniture Co. www.maxwellfurniture.com Mac The Antique Plumber www.antiqueplumber.com Maple Grove Restorations www.maple-grove.com Marvin Windows and Doors www.marvin.com Minwax www.minwax.com Monarch Products www.monarchcovers.com Myson www.mysoninc.com Napoleon Fireplaces www.napoleonfireplaces.com Nostalgic Warehouse www.nostalgicwarehouse.com Nottinghill Decorative Hardware www.nottinghill-usa.com Old Fashioned Milk Paint Company www.milkpaint.com Old World Stoneworks www.oldworldstoneworks.com **Old-House Interiors Design Center Sourcebook** www.oldhouseinteriors.com

Omega Too www.omegatoo.com

Original Style Limited www.originalstyle.com Past & Present Tapestries www.tapestry-art.com Period Lighting Fixtures www.periodlighting.com Persian Carpet Company www.artsandcraftscarpets.com Primrose Distributing www.oldcenturvcolors.com Radiant Floor Company www.radiantcompany.com Ramase Genuine Old Building Materials www.ramase.com Reggio Register Company www.reggioregister.com Rejuvenation Lamp & Fixture www.rejuvenation.com Renovator's Supply www.rensup.com Revival Lighting www.revivallighting.com Rocheford Handmade Tile www.housenumbertiles.com Roy Electric Lighting www.RoyElectricLighting.com Runtal North America, Inc. www.runtalnorthamerica.com Sandwich Lantern Works www.sandwichlantern.com Schwerd Manufacturing www.schwerdcolumns.com Shaker Workshops www.shakerworkshops.com Sheldon Slate Products Company, Inc. www.sheldonslate.com

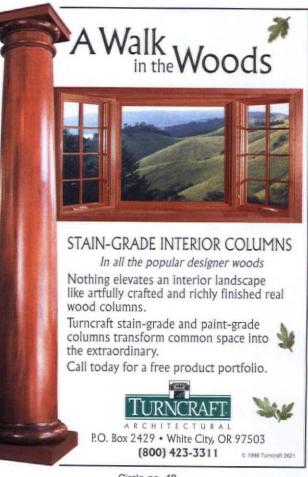
Shortridge Company Ltd. www.shortridgeltd.com Shutter Depot www.shutterdepot.com Shuttercraft, Inc. www.shuttercraft.com Slivers Mill www.sliversmill.com Snelling's Thermo-Vac, Inc. www.ceilings-plus.com Southwest Door Company Inc. www.southwestdoors.com Steptoe & Wife www.steptoewife.com Steven Handelman Studios www.stevenhandelmanstudios.com Stickley www.stickley.com Stone Magic www.stonemagic.com Strictly Wood Furniture Co. www.strictlywoodfurniture.com Sun Valley Bronze, Inc. www.svbronze.com Sunflower Showerhead www.deweyusa.com/deweyusa Sure Fit. Inc. www.surefit.com Sutherland Welles Ltd. www.tungoilfinish.com Thos. Moser Cabinetmakers www.thosmoser.com Tile Showcase www.tileshowcase.com Timberlane Woodcrafters Inc. www.timberlanewoodcrafters.com United Crafts www.ucrafts.com Urban Archaeology www.urbanarchaeology.com Vermont Soapstone www.vermontsoapstone.com Victorian Collectibles www.victorianwallpaper.com Victorian Lighting Works www.vlworks.com Victoriana East www.victorianaeast.com Vintage Plumbing Bathroom Antiques www.vintageplumbing.com Vista Window Film www.vista-films.com Wainland's Inc. www.wainlands.com White River Hardwoods www.mouldings.com Windy Ridge Corporation www.veha.com Wolff House Art Papers wolffhouseartpapers.com Worthington Group, Ltd www.worthingtononline.com YesterYear's Vintage Doors & Millwork

www.vintagedoors.com









Circle no. 48 OLD-HOUSE INTERIORS 129 MOTIFS

Cracked Ice

R ANDOM SCRAPS boldly sewn together to form a crazy quilt; a fire-screen of stained-glass fragments; the background pattern in some blue and white porcelain. What do they have in common? They are all examples of a popular Asian motif known as "cracked ice,"

often used as a fill pattern between larger decorative motifs. Although its asymmetrical polygons resemble a sort of cellular structure, the cracked-ice motif is an oriental symbol of winters thaw heralding the approaching spring. In fact, plum blossoms are often interspersed with the design, reinforcing the nod to spring. **+** When the passion for things Japanese swept the Western world in the latter part of the 19th century, many previously exotic themes began to appear in furniture, the decorative arts, and paintings. Chrysanthemums, dogwood blossoms, and carp are a few of the ubiquitous Asian design elements that suddenly adorned English and American decorative objects. This cultural collision became known as the Anglo–Japanese style. **+** Once you're famil-

iar with the irregular lines of the cracked-ice motif, you'll begin to notice it frequently. Look for it on 1880s goods of almost any type: it appears on transferware, china, metalwork, wallpaper, lighting, and textiles. —DAN COOPER







TOP: The centers of two panels in this 1880s glass fire-screen suggest "cracked ice." ABOVE: A Victorian crazy quilt, dated 1885, from Nova Scotia. LEFT: Chinese hawthorn ginger jar, ca. 1668–1722. BACKGROUND: A revival ceiling paper from J. R. Burrows.


"ILD

OLD-HOUSE INTERIORS (155N 1079-3941) VOL. VIII, NUMBER 6 is published six times per year for \$26 by Gloucester Publishers, 108 East Main Street, Gloucester, MA 01930. Telephone (978) 283-3200. Subscriptions in Canada are \$29 per year, payable in U.S. funds. Periodicals postage paid at Gloucester, MA 01930 and additional mailing offices. Postmaster: send address changes to Old-House Interiors, P.O. Box 56009, Boulder, CO 80328-6009.

130 OCTOBER | NOVEMBER 200


COURTESY THE METROPOLITAN MUSEUM OF ART, EDGAR J. KAUFMANN CHARITABLE FOUNDATION FUND, 69.127 (TOP); COUNTESY NOVA SCOTIA MUSEUM (MIDDLE) COURTESY WWW.CHINESE-PORCELAIN-ART.COM (BOTTOM)





NOTHING A LITTLE GOOD LIGHTING COULDN'T FIX.

Over 500 exceptional lighting fixtures and house parts are available through our free catalogue at 888-343-8548 or by visiting rejuvenation.com.



Since 1977