July 1910 Making Over Old Farmhouses — Perennials 25c That Should Be Better Known—Water a Copy Gardens—Five Homes of Distinction—Vines

3161 5 6 1400 ASPARAGE GARDAN



The "Music Trades" recently printed an interesting interview with a prominent piano dealer of Montreal, Canada.

Among other things, this gentleman said :

"The Knabe piano is probably as well known in Canada as is any instrument there """ It is found in many Convents, in Quebec especially. For instance, one of the nuns of the congregation of Notre Dame, Sister L'Assompcion, has a Knabe piano that has been in use for sixty-seven years. Now this is in use today, and its owners prefer it to a new piano. In another convent there is a Knabe piano that is sixty-five years old, etc., etc."

Truly, what a longevity has the

WORLD'S BEST PIANO

This Canadian Gentleman only voices the experiences of Knabe owners the world over.

Aside from its great artistic merit—aside from its being the personal preference of many of the great musical masters during the past three generations the Knabe piano has an intrinsic value in its physical self that carries it through long years of usefulness, thus making it an economical and desirable piano to buy.

> Knabe pianos may be purchased of any Knabe representative at New York prices with added cost of freight and delivery.

Wm. KNABE & CO.

437 Fifth Avenue, Corner 39th Street NEW YORK

London

Baltimore

JULY, 1910

LOCKS and HARDWARE

"HE Locks and Hardware of a house are apt to remain undisturbed longer than any other furnishings.

Therefore it pays to have them right when first put on, have them easy working, durable and artistic.

These are the essential qualities of



Descriptive Literature on Request.

Plan the right heating

If you are newly building, don't discredit your property at the start by putting in old-fashioned forms of heating. Whether planning a new house or intending to move, don't overlook the great importance of a modern heating equip-



ment. There isn't any other feature of the home which will

save you so much or give you equal comfort as [

RADIATORS

These outfits for Low - Pressure Steam or Hot Water will soon repay their cost

CHICAGO

T

in coal savings, lessened labor, absence of repairs, and low insurance. All ashdust, smoke, soot, and coal-gases are kept out of the living-rooms-reducing



house-cleaning one-half and saving the wear on carpets, decorations, and furniture.

If property is sold you get back their full value, or they attract and hold best tenants at 10% to 15% higher rental. The saving of but one ton of coal in a year will meet the interest upon \$100, and this sum will nearly cover the difference in the cost of IDEAL Boilers and AMERICAN Radiators as compared with a hot-air furnace for a good-size cottage.

IDEAL Boilers and AMERICAN Radiators are annually replacing thousands of hot-air furnaces and stoves that have been found wasteful and wanting in OLD cottages, houses, stores, churches, schools, etc. Ever heard of any one going back to other forms of heating once they have tried our way? Any argument in that to you?

Please let us tell you the full why, how, and present attractive price. No tearing-up necessary-and in these less hurried months you get the services of the most skillful, quickest fitters ! Ask for free valuable booklet. Inquiries cordially welcomed.

This small, plain, perfectly smooth Radiator is one of several thousand patterns and sizes of AMERICAN Padiation media to for any and sizes of AMERICAN Radiation made to fit any architectural needs. It is so clean and cleanable—suited to narrow halls, bathrooms, nursery, etc. AMERICAN RADIATOR COMPANY

DEPT. 10



TRADE MARK Give easy gliding movement to all kinds of chairs and fur-niture-won't tear carpet or mar hardwood floors-slip easily over the edge of a rug. Nickel Steel-guaranteed unbreakable. A few hammer taps adjust-no nails or screws needed. Fit over old castor holes on any furniture. ISc a Set of 4 Also with felt centre at 25c. set of 4. Sold by Hardware, Furniture, Housefurnishing and De-partment Stores. If not at your dealer's order direct. HENRY W. PEABODY & CO., 17 State St., New York CAUTION, Specify "DOMES OF SILENCE"

In writing to advertisers please mention House and GARDEN.

OPEN FIREPLACE FIXTURES

Andirons, Fenders, Firetools, Fire Screens and Smokeless Gas Logs

We display a large selection of Period Andirons; also an assortment of reproductions in Old Colonial Andirons, Hob Grates and English Settee Fenders in Brass, Bronze and Wrought Iron.

Frank H. Graf Mfg.Co. Factory and 323 Seventh Ave., Cor. 28th St., New York



The Real Estate Department of House & Garden will be glad to advise its readers in regard This service is given without charge. Address Real Estate

Brookridge Park Greenwich Conn.

This distinctive home, beautifully appointed, with all modern improvements is offered for sale, price \$20,000.

The house is attractively placed in a plot comprising two acres of land. It contains 12 rooms, 7 bedrooms and 3 baths, is equipped with hot water heating system and is electric lighted.

For further particulars you will please communicate with

LAURENCE TIMMONS

37 Railroad Ave. Telephone 456 Greenwich, Conn.




PRINCETON

Princeton air is untainted by manufacturing. Splendid old shade trees, wide streets, beautiful country surroundings, Rentals \$300 to \$6000 a year. Completely

furnished homes also for rent. Fast trains to New York and Philadelphia Other desirable Summer properties-fur-

nished-for sale or rent.

WALTER B. HOWE, Princeton, N. J. New York Office, 56 Codar Street



COMPANY

SCARSDALE, N. Y. Beautiful and complete new Home, with gar-age and 1½ acres land; vegetable garden; artesian well; electric pump with 1,000 gallon pneumatic tank supply, hot water heat, etc., 12 rooms, three baths, including five bedrooms and two servants' bedrooms, large living room; open fireplaces; a rare opportunity to get a most attractive country place; price \$23,000.— Also have 1¼ acres adjoining in large hard-wood trees—will sell separate or together.

P. OWEN



In writing to advertisers please mention House AND GARDEN.

Most Magnificent View

A

between Philadelphia and New York, overlooking the Delaware River Valley and surrounding country for miles. Unobstructable. Excellent train service to Phila-delphia or N. Y. on Reading-Jersey Central. Stone dwelling, 17 rooms, all conveniences, 33 acres of land. Price, \$20,000, cost \$30,000.—Country Home and Farms. Booklet.

ARTHUR P. TOWNSEND, Langhorne, Pa.

For Sale at East Hampton, Long Island 5 acres at \$1600 per acre 5 acres at \$1200 per acre Near Ocean E. S. TILLINGHAST, Hibling, Minn.

GREENWICH, CONN.

The Choicest Residence Section along the Sound

I am offering for Rent for the Season Several exceptionally desirable houses of the best class on shore and inland now at attractive prices.

I am offering for sale DWELLINGS, ACREAGE, FARMS, BUILDING LOCATIONS, SMALL COTTAGES, ETC.

Patronage solicited and personal attention given in showing all properties

FURNISHED DWELLINGS FOR THE SEASON

WM. R. FERGUSON Smith Building Tel. 981 GREENWICH, CONN.



to the purchase, sale or rental of country and suburban real estate in all parts of the country. Department, House & Garden, 449 Fourth Avenue, New York City.

A

1133 Broadway,

J. FRANK TURNER

BUNGALOW and Villa Sites "in the Pines at the Ocean" Finest location on the coast. 1's hours from New York, 1% from Philadelphia. 2 miles water trontage, celebrated bathing beach, 20 ments. Finest model park, sewers and all improve-ments. Finest modelet D. Send for Booklet D. : 1

GREENWICH, CONN.

New England **Country Estates**

IN RINDGE, N. H., the town of many lakes and hills with elevation of 1.000 ft., in the Mt. Monadnock District, only 60 or 70 miles from Boston, several desirable estates for sale, having grand views and picturesque surroundings. Form of 60 acres 2 miles from station, on main road; 6-room house, barn, fruit, neighbors near. Price, \$1,250. Also small village place, 5 minutes' walk to depot-\$1,250. Also mew house of 12 rooms in village, 1 acre, shade and fruit trees-\$2,500.

fruit trees-\$2,500. IN PETERBORO, another beautiful town in the Monadanock District, one of the finest old estates to be found any-where, is offered for sale. Old Colonial house of best type, 12 large rooms, hall from front to rear,10 acres land, fine views, elevation 1200 ft. Price, \$2,500. Also 120 acres on hilltop, finest possible location; adjoins estate owned by Harvard professor. House in good order. Price, \$3,000.

Also new bungalow in choice location and neighborhood. Price, \$2,000.

I'rice, \$2,000.
IN SHARON, in the Monadnock District of New Hampshire, farm of 65 acres, very elevated; price, \$2,600. Also farm of 150 acres, over 1,000 ft. elevation-\$3,000.
IN DUBLIN, another lovely Monadnock town, farm of 50 acres, \$2,000.

acres, \$2,000. IN TAMWORTH, N. H., in the White Mountain District, hill farm of 200 acres with renovated farmhouse having 12 rooms and bath, fully furnished, large barn, etc. Price, \$12,000. Also farm of 140 acres, 5-room house, barn, etc., insured \$3,500. Price, \$5,000. IN SUGAR HILL, N. H. 2,000 ft, elevation, farm of 240 acres, large new house, still incomplete. Price, \$7,500. CAMP AT MOOSEHERAD, LARS

acres, large new house, still incomplete. Frice, \$,300. CAMP AT MOOSEHEAD LAKE, ME. Frame house and log cabin fully furnished. Beautifully situated. Send tor phctos and full details. Price, \$1,500. For Sale by

W. B. BLAKEMORE BOSTON, MASS. 141 Milk St.,







ALFRED BUSSELLE, Architect



In writing to advertisers please mention House and GARDEN.

YOU are one of many who will read this advertisement. I Thousands consult this department monthly looking for desirable property

If you desire to dispose of your

Manager Real Estate Department HOUSE & GARDEN 449 Fourth Ave., New York City, N.Y.

9 Special rates upon application.

for sale and rent.

property advertise here.


KENNEL DEPARTMENT urpose of this department is to give advice to those inter-in dogs. All inquiries will receive careful attention. Ad "Kennel Department" and enclose a self-addressed en Walescott Kennels Welsh Terriers Scottish Terriers Have at present the best collection to be found in any kennel in the world. Fuppies from \$35 for females to \$256 for Males Puppies from \$35 for females to \$256 for Males BERNARDSVILLE, N. J. Ruddington Kennels **CHOW CHOWS** For Sale and Stud Address ΟΠΟΙΡ JOHN A. MCVICKAR CHANG FONG Mamaroneck, New York SPECIALLY FOR DOGS death to the Mange parasit as. Stimulatesthe Skin Make at silky. The Dog's best frien CHINESE CHOWS USED IN THE LARGEST KENNELS. Send for Circular. Puppies and grown stock for sale. By Celebrated Champion Chinese Chum, and other well-known sires J. W. BARWELL, Blatchford's Animal Food Works, Waukegan, Ill. Established at Leicester, England in 1800. Blue Dragon Kennels, - Great Neck, Long Island 14 miles from New York City ADDRESS MANAGER Have A Picture Of Your DOG, CAT OR HORSE Ang Kittens for sale. MRS, HARRIET V. FURNESS 152 W. 121st St., NEW YORK CITY POMERANIAN DOGS and PERSIAN CATS The Argent Kennels have for disposal, exquisite toy pomeranians. All ages and colors; bred from noted winners, also prize winning, longhaired cats and kittens. Silvers and Whites.

CHOW CHOW Registered males and females, also puppies for sale. Apply O. J. TOREN Mgr. Green Acre Kennels, Fairfield, Conn.

TOY WHITE FRENCH POODLES, young and grown stock. Pedigreed. Prices reasonable. Also Toy Spitz Pomeranian pups. Write your wants. MRS. G. C. ROHDE, Ann Arbor, Mich.

4





In writing to advertisers please mention House and GARDEN.

Toy and Other Small Dogs

BY FRANK T. CARLTON

IN thousands of refined homes throughout the country are to be found one or more specimens of the various breeds of Toy Dogs—such as Pomeranians, English Toy Spaniels, Pekingese, Japanese Spaniels, Maltese and Yorkshire Terriers, Schipperkes, Pugs, Toy Poodles, Italian Greyhounds, Griffons, Bruxellois and Chihuahuas. To these may be added Toy Bull Terriers, and Boston Terriers (please don't call these "Boston Bulls," though they trace their origin to the bulldog). Other dogs, often to be made up in small packages, too, are the Black and Tan Terrier, and even the French and English bulldog—though these last are not technically referred to as "Toy Dogs." They are just "miniatures."



A Pekingese that has won his blue ribbon at Mineola

In anything like numbers, and claiming wide popularity, only Pomeranians, English Toy Spaniels and Pekingese (or the aristocratic toy "spaniel" of China) obtain in this country—as yet. That is when the word "Toy" is used in its strict, commonly accepted sense.

Other varieties of small dogs are "coming" all the time, such as the trim, perky, spunky little Schipperke (pronounced "Skipperkey"), whose ancestral home is the Netherlands, and the longcoated Yorkshire, and Maltese Terrier. Alas, the poor Pug, I fear he must be reckoned, for the present at all events, a member of the "Down and Out Club" though he is by no means threatened with extinction. He is just one other victim of that fickle dame, Fashion.

Gaze into the windows of Fifth Avenue's palaces to-day, or my lady's barouche, or Limousine car, and reclining at ease either on silken cushion or his fair owner's lap, your glance will almost invariably be returned by the black diamond sparkling eye of the Pom, or the lustrous melting orbs of a Peke, or one or other of the "royal" spaniels—King Charles, Prince Charles, Blenheim or Ruby.

But don't run away with the idea that in the Pom, the Peke and the Toy Spaniel you have inert, soulless, useless creatures —fit companions only for human featherbrains. Such a description applies to no living dog—and least of all to any one of

[ULY. 1910



We can sell you Airedale or Setter pup-pies of the world's greatest breeding at \$25 and up, according to quality. We breed but a few and those the best. No catalogue. Please state your wants and we will guarantee to please you. ELMHURST FARM KENNELS, Kansas City, Missouri, Fifty-ninth & Jackson Ave.

MALTA PURA Mattene TERRIERS are the purest blood in the world. Only a few dollars more gives you a thoroughberd. Proble Stans. Champion of Champions Searcy for sale - \$1500 MALTA PURA 61% East 125th Street, New York. Tel. 2419 Harien

"DOGS IN AMERICA" Two Dollars Yearly

The most High-Class organ in The Most High-Class organ in The American Dog Fancy. Every article is written with the Ama-teur as well as the Fancier in view. Publication office, Port Chester, N. Y. Editorial Office, 406 World Building, New York City

Two Dollars Yearly "DOGS IN AMERICA"

If You Have a Dog

You Should Read

FIELD and FANCY

the only weekly in America devoted exclusively to the dog. Sample and Special Trial Subscription Offer on Application.

FIELD AND FANCY, 14 Church St., New York City

HOUSE AND GARDEN

the toy breeds I have named so far. Be sure of it, they would not enjoy the vogue they do-despite the fickleness of fashion -if mere beauty of form were all they had to recommend them. Remember, too, that while in the nature of things, they are most affected by women, the most successful breeders of them are of the masculine persuasion, and are amongst their most ardent champions. As a "watch," the Pomeranian has no superior. The Peke is veritably rugged in his vivacity. The Toy Spaniel is a fount of love-and should you demand more of him, like another Charles II, shoulder your gun, and take him out to the covert with you. You would blush for ever having suspected his potential utility.

The head and face of the Pom are foxlike-he has small, erect ears, tapering muzzle, dark sparkling eyes, not too wide apart, very short body, with his tail or "plume" carried flat over the back. He has two coats under and over: the one soft and fuffy, the other long, straight and lustrous. He should have a profuse mane and frill. In color he may be white, black, blue or gray, brown, sable, shadedsable, red, orange, fawn and parti-colored. Very small specimens, between three and five pounds, when otherwise typical, are most popular.



Champion Senn Senn Reliance, a cup-winning King Charles-one of the most affectionate of breeds

In color the English Toy Spaniels run thus: King Charles, black and tan; Prince Charles, tri-color, white, black and tan; Blenheim, orange and white; Ruby, a rich chestnut red, whole-colored. The basic points of perfection apply equally to all four varieties, but space will not admit of further detail in this article.

Pekes run in all colors-red, fawn, black, black and tan, sable, white and parti-colored. They have profuse coats, especially the mane, the body is heavy in tail, most generously feathered, should be curled well over the loins. The eyes are large, lustrous and prominent, and the ears heart-shaped, and not carried erect. Black masks and "spectacles" round the eyes, are additional marks of perfection. Pekes are often bred small enough to be stowed away in a lady's muff-but most people are content to get them anywhere under a dozen pounds. They are perhaps the hardiest of the Toy, or Lap dogs.

In writing to advertisers please mention House and Garden.





6

o red stamps to cover postage on 100 page catalog and circulars. **T. F. POTTER & CO., Box 77. Downers Grove, Illinois**

In writing to advertisers please mention House and GARDEN.

Poultry Enemies

BY M. ROBERTS CONOVER

WHILE vermin are the natural result of unsanitary conditions, quarters which receive the most fastidious care may become infested by the introduction of afflicted fowls. Whatever their origin, they must not be tolerated, since they are a direct menace to the health and profit of the fowls. Strange birds should be examined and, if necessary, treated before their admission to clean quarters.

Lice, mites and the gape worm are the most common forms of poultry vermin, and since they may appear ere the owner is aware and breed rapidly in the warm weather, it is well to make a midsummer cleaning of the house and pens. The presence of lice is a constant source of irritation to fowls, and the bird usually shows a ruffled, untidy condition of plumage and a drooping, despondent air. By lifting the wings, or examining beneath the soft feathers, the lice may be seen moving about upon the skin. Flour of sulphur should be dusted through the feathers three or four times a week. Lice are frequently fatal to young chicks, as their tender bodies cannot stand the irritation.

The mites are not so dangerous as the lice, since they do not live continually upon the bodies of the fowls, but remain upon the perches and walls of the building during the day. The perch mite is a tiny red spider and directs its attacks along the legs



Local applications of kerosene and melted lard ointment should cure "scaly leg"

of the fowls producing an unsightly roughness called "scaly leg." An effectual local treatment is the application of an ointment made by adding equal parts of kerosene and melted lard. This should be brushed over the legs and feet with a small brush, at least once a week until the parks regain their natural appearance.

All local applications are of no lasting value, however, unless the surroundings are overhauled.

Remove all nests and perches and burn flour of sulphur or sulphur candles in the building. Wash the perches with strong soap suds containing one-half pint of kerosene to every pail of suds. Burn all nesting straw.

Prepare a solution as follows :--

Slake five pounds of lime in a sufficient quantity of water-about one pailful. Use a deep firkin and stir the bubbling liquid with a long stick during the process. Dissolve three pounds of flour of sulphur in water, adding enough afterward to make ten gallons in all. Pour into a boiler, add the slaked lime and boil for four hours, stirring from time to time. Apply hot to the walls of the hennery, to the nestingboxes and the floor, using a small spraying pump. It may be applied with a whitewash brush, but in that case, a double quantity should be used. The quantity suggested should be sufficient to cover two hundred square feet of surface. The solution is an amber color when applied and dries almost white. When dry the perches are replaced, and the nests are filled with fresh straw, among which a few leaves of tobacco should be scattered.

The dust baths should contain fine, clean sand, and a little powdered tobacco or sulphur may be mixed into it as a preventive.

A species of vermin known as the gape worm often affects young chicks, causing them to make a peculiar gaping movement in the effort to dislodge the worm from the throat. If not removed, the trouble will lower the vitality of the chicks. Moisten a feather in oil of turpentine or kerosene and insert it into the throat, twisting it slightly to loosen the worms.


The gape worm originates in damp filthy ground and is picked up by the chicks that run thereon. To eradicate it, the soil should be sweetened by broadcasting it with lime. It should be turned with a plow and limed again. Sprinkling with a five per cent. solution of carbolic acid is also very useful.

Having obtained a sanitary condition, the next aim is to maintain it. Daily remove the droppings from the floor and put them into a covered box outside. Sprinkle over the floor, clean, fine ashes or sand. Examine the poultry frequently, and if vermin are found, repeat the local treatment and fumigate the building.

The hiding places which crevices and rough surfaces afford are very favorable to poultry vermin. Perch poles unstripped of bark should not be tolerated. If possible, have the inside woodwork smooth.

Admit as much sunlight as possible by means of large windows and see that the floor of the hennery is free from dampness. An earth floor should be five or six inches higher than the outside ground and should be underlaid with crushed stone or cinders. A board floor must be tight and should incline slightly from beneath the roosts toward the sunlit front. The roof of the building should be a watershed never flat. A dry, sunny, airy poultry house will help greatly to prevent the question of vermin from presenting itself.

In the construction of nests, coarse wire such as is used for coal sieves, makes a strong light support \hat{x}_{ℓ} : the bottom. The passage of air through this wire bottom keeps the nesting mat rial dry.



7

In writing to advertisers please mention House and GARDEN.

COMING UP

HAMBURG.

PA.

JULY, 1910



8



Contents, July, 1910


De

D ...

	Cover Design: "The Garth," Stafford, Pa. Wilson Eyre, architect	
	CONTENTS DESIGN: THE DAISY FIELD Photograph by Thomas W. Sears, landscape ar- chitect	
	FRONTISPIECE: THE REMODELED FARMHOUSE HOME OF MR. CHARLES EBERT NEAR GREENWICH, CONN. Photograph by H. H. S.	
	THE FARMHOUSE RECLAIMED, PART II By Alfred Morton Githens	II
	A SHRUBBERY GROUP OF WILD THINGS By E. P. Cahoon	15
	THE SORREL HORSE INN REBORN By Jared Stuyvesant	17
	SUGGESTIONS FOR WALL FOUNTAINS. Photographs by Nathan R. Graves and others	21
	BLENDING ARCHITECTURE AND NATURE BY PLANTING By Grace Tabor	22
	Making a Water-Garden By Mary H. Northend	25
	LANDSCAPE GARDENING WITH BUSH-HOOK AND PICK By H. W. Hillyer	28
	Toy and Other Small Do Book Notes Shingled Roofs	gs
Copyr	right, 1910, by McBride, Winston & Co.	

	By Louise Shrimpton	29	
	ROAD MAKING ON THE COUNTRY PLACE By T. E. Whittlesey	30	
	AN EXAMPLE OF THE AMERICAN FARMHOUSE TYPE OF COUN- TRY HOME, WOODMERE, L. I	32	
	PERENNIALS THAT SHOULD BE BETTER KNOWN By H. S. Adams	34	
	LICH GATES AS A PRACTICAL SUGGESTION By Russell Fisher	36	
	INGENIOUS DEVICES IN HOUSE AND GARDEN	37	
	THE HOME OF MR. W. W. HEARNE, WAYNE, PA David Knickerbacker Boyd, architect	38	
	THE HOME OF MR. JEROME C. BULL, TUCKAHOE, N. Y Aymar Embury, II., architect	39	
	Inside the House	40	
	GARDEN SUGGESTIONS AND QUERIES Edited by Gardner Teall	42	
	THE BEGINNER'S GARDEN: THE PROCESS OF LAYERING	44	
9	Poultry Enemies Southern Garden Operation for July Intique Collecting for Vacation Time		
	HENRY H. SAYLOF	t, EDI	T

McBRIDE, WINSTON & CO. 449 FOURTH AVENUE, NEW YORK CITY Robert M. McBride, President; Robert F. MacClelland, Secretary; Henry H. Saylor, Treasurer. Published Monthly. 25 cents per Copy. \$3.00 per Year. For Foreign Entered as Second-class matter at the Post-office, New York, N. Y.



ASIGNAD Savoli

VOLUME XVIII

July, 1910

NUMBER I



By the edge of the Mianus River. The approach is at the extreme left where the highroad crosses the water

The Farmhouse Reclaimed

• SOME OF THE PROBLEMS MET IN REMODELING THE OLD LANDMARKS THAT ARE TO BE FOUND NEAR MOST OF THE LARGER EASTERN CITIES

BY ALFRED MORTON GITHENS

Photographs by the author and H. H. S.

[This is the second of two articles by Mr. Githens. The first revealed the wonderful material for country or summer homes lying ready to our hands in the well built farmhouses of a century ago.—EDITOR.]

THERE is a fascination about an old house, but in just what consists the charm it is hard to tell. Not in the architecture only; houses in the same style and just as well designed are built every day. Is it in the setting, the choice of location, the suggestion of former gardens, an occasional box-tree or a white lilac of monstrous size? Perhaps in part; or is it rather in a sentimental appreciation of the old for the sake of its age—almost a reverence which leads us to see all that is good and gloss over the bad? Do we unconsciously feel that new work in an old style is an anachronism, an affectation, and therefore prefer the old itself, lest such a criticism be raised in our subconscious minds?

A restoration cleverly done we welcome as a proper revitaliz-

ing of what should be perpetuated. Back of the golf club in Greenwich is one of the larger farmhouses (see frontispiece), restored so that all the old one can detect is the kitchen wing. Most subtile and difficult is the restoration or adding to an old house, but so alluring that one welcomes an opportunity, even if it is only in acceding to an editor's request and experimenting with a photograph. This square house, for instance, in a later style, built in the age of beaver hats and nankeen trousers; uninteresting in outline and nothing but a box, it needs something to change the rigid silhouette and lengthen it; wings, perhaps, with bedrooms on the second floor and each a single room below; north, a library toward the orchard, and south, a dining-room



A house now square and uninteresting, but with possibilities of development, as suggested on the page opposite

opening on new imaginary gardens; a wider entrance gateway; hedges, shrubs and straight flower beds; a terrace at the floor level along the front, with formal bay-trees or *Catalpa Bungei* to break the even white. One is curious to see what the future owners will do with it, for the place happens to be for sale, with its forty acres in one of the better sections of Greenwich overlooking a broad stretch of country.

Just what an old place of this sort would need in repairs is difficult to say; sometimes an old house is habitable just as one finds it; generally there is no plumbing and one or more bathrooms must be arranged, and if the city supply is not near, a ram or windmill provided to pump water to a storage tank from one of the old wells. This means a range with a water-back and boiler for hot water, at a cost of perhaps three hundred dollars for each bathroom and somewhat more than that for the water supply.

A heating system will probably be necessary—if it is a small house and ducts can be ar-



One of the solutions of a common problem. In old houses the second-story windows are near the floor, under the cornice, and must be enlarged to make the bedrooms livable



On an eastern hillside overlooking the valley and stream. Below a garden and lawn might be developed as shown opposite

must be carefully inspected, for mortar is apt to have fallen out in places. The chimney used for the heater flue must be re-lined for at least half the height, past the second-floor beams. If a new wing were added, the heater chimney could be placed in it; in general it is more economical to place the bathroom, pantry and any rooms that require especial fitting there.

The other altered photograph—the lower one on page 13 presents a typical local farmhouse in one of the excellent sites they seem invariably to have chosen; this one on an eastern hillside at a turn in the road. A west wing might be added; the old terraced farmyard converted into a formal garden, with pergola or arbor at the edge overlooking the valley and stream below. One is eager to attack the briar patch along the road and rebuild the ragged stone wall or plant a hedge in place of it. Pruning here and there, sawing off dead limbs, clearing weedpatches and a fresh coat of paint on the house—these count out of all proportion to their cost.

12

JULY, 1910

ranged, probably hot air; if larger, hot water, at somewhere near an average cost of seventy-five dollars a room. It is not always necessary prominently to expose the vertical pipes called the "risers" and "returns:" they can be arranged in closets, or in corners behind a projecting angle where they are seldom seen. In an old house they cannot be placed in partitions, for the old system of house framing placed a solid beam in each of the floor levels, and pipes cannot pass. Electric wiring would cost seventy-five dollars or more, depending on the number of outlets and whether a "knob and tube" or a hollow pipe or "conduit" system is desired-

the former the usual type, but the latter far better and safer. As to general repairs, no average can be made, for various houses cover all ranges of good or bad condition. New leaders

and gutters they generally need; flooring sometimes laid over the old floors. Chimneys


JULY, 1910

HOUSE AND GARDEN

13



The square house on the opposite page as it would appear if new wings were added and the approach developed



The old terraced farmyard, planted as a garden, with a pergola along the edge of the hill

JULY, 1910



14

The long sloping roof on the Mianus house has something of the quality familiar in the Dutch Colonial work

There is one difficulty often met; the second-story windows under the eaves or cornice are too small. Sometimes, as in the house just mentioned, they are high and their sills may be cut down; sometimes they are near the floor and must be raised; a section of the cornice might be lifted and the roof up from it given a flatter pitch, or the cornice boldly broken and a gable built over each window as in the house illustrated in the middle of page 12. It is perhaps the most satisfactory of the several solutions, but the house must be long and low to stand it and too many gables must not be introduced. In the case cited the center window has been left as it was.



A farmhouse developed along bungalow lines. The porch posts are rough tree-trunks

The House with the Pine Tree at the edge of the Mianus Valley is of this type (see top of page 15), singularly beautiful in its architecture and well worth adding to. Another is opposite a reach of the Mianus where the river road crosses the stream. Like many of these old places, it is not near a station, but with a motor car one or two miles is hardly regarded, and the best of the old houses are gradually being taken up and converted with more or less success. This house is small and plain, but one must look far to find a site with such possibilities; sheltered from the northwest wind by gently sloping farm land, its lawn extends to the river edge, an invitation for someone to try his



A nearer view of the house shown in the heading on page 11. The house is quite small but there is always the opportunity to add new wings in conformity with the old work

hand at planning a garden on varied levels, at developing the approach or adding to the house.

JULY, 1910

Another of the type has been curiously altered. An old farmhouse turned into a bungalow sounds absurd, yet it has been attempted (top of page 14); rough tree-trunks are used as columns and a veranda built almost around. It is rather attractive in certain ways. with its curious crushed - mulberry color that tones



"The House with the Pine Tree" calls for a solution of the problem presented in the small second-story front windows

perhaps always an attraction. That is the quality of the old Dutch houses with their long curved roofs, a type non-existent

in with the pink apple blossoms. It is low, with sloping roofs, date," for they are distinctly "practical" in that vicinity. One of them bought twenty bed-springs "dirt cheap" in Long Island and shipped them across the sound to mend gaps in his stone walls!

A Shrubbery Group of Wild Things

HOV/ THE PROBLEM OF HARMONIZING A NEW HOUSE WITH ITS SITE WAS SOLV: D BY NATIVE SHRUBS DUG UP FROM THE WOODS AND ROADSIDES

BY E. P. CAHOON

Photographs by N. R. Graves and others

WHEN the new house in the suburbs was fairly finished and they had moved in, not a dollar was left over; in fact, the man who came to do some extra tinkering on the cistern had to be paid, for the time being, with a promise. Under these circumstances, there was nothing of course for shrubs.

And perhaps it was just as well that it was so, for otherwise they never would have found what glories were all around them. It was summer, so of course, nothing could be planted until fall. Even then the expenditure of every cent of the family income had been planned for months to come.

That is how She came to say, "We'll dig up that Thornapple tree we used to see when we came out to watch the house grow." It was on a stretch of wild woodland on their way to the city, and had attracted their attention in the spring by its wealth of snowy, fragrant bloom.

And that set them thinking of other lovely things they had seen, and set them marking these same shrubs that they might distinguish the right ones in the fall when the bloom foliage would be lacking, and they should come to transplant them.

In their Sunday afternoon walks they soon found a fine pink



An Elderberry bush was one of the shrubs marked for transplanting —one of loveliest though least appreciated native shrubs

Meadow Sweet, which is really a beautiful native Spirea (S. salicifolia). They marked it, and, at the same time, a high-bush Cranberry (Viburnum Opulus), with a little strip of red cloth, and two months later found the birds had fancied and had carried the strip away to add a bright note to their nestdwellings! So next time the two marked the shrubs with a bit of shingle tied on with a wire

"We'll plant all this end of the lot with wild things," said She, "and when we can afford it we'll plant the west end of the place with nursery stock," said He; and so it was

15

in this part of

Fairfield County,

unless the Mianus house (top of page 14) is anexample of it; a beautiful old house and pathetic withal, for Mianus village has engulfed it with wretched houses and it has fallen into an ignoble old age. Immense wistarias that covered the entire gable end were cut down last year, dear knows why! - when they think it worth while they will "make it up to



The wild Aster can be dug up from the road-side and will thrive under cultivation

prepared the soil by working it into shape as if they were expecting a carload of things from a nursery. In the summer evenings

He spaded the ground and broke up all lumps. They outlined the plantation in a sort of irregular border such as they had seen in the landscape work of neighboring places.

"Our shrubs grew in the woods; we'd better get some old decaying leaves, and some leaf-mould." So they hired a boy to scrape up and draw to the garden a load of leafmould, and the mistress went with him to the woods as official overseer to be sure the boy scraped and collected only the fine, soft black substance from the top of the woodland earth-the true leaf-mould.

A little sand, which the plasterer had left, was mixed with this soil for the sake of drainage, and this load of leaf-mould with a small load of fertilizer from a barnyard nearby was well mixed into it by turning with a fork and spade. The ground then had to be left to warm and soften in the summer sun, with only a digging over each two or three weeks to turn the weeds under. In the fall it was in excellent condition.

At the edge of a swamp down the road, not far away, they found a Black Haw (Viburnum prunifolium), and near it, among the Hazel



The Black-eyed Susan is another flower that we would import if it did not grow plentifully in the fields

settled. In the meantime the west end of the lot was plain lawn of indifferent appearance

They now began in earnest, and

brush, a yellow Honevsuckle vine and these they likewise marked for taking up in the fall

An Elderberry bush (Sambucus



JULY, 1910

A white Clematis may occasionally be found on an old tree stump or fence

Canadensis) was trailing its black berries from a fence corner as they passed on one of their long tramps, and that, too, was

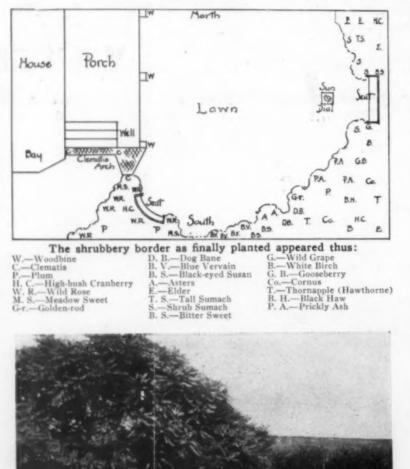
promptly marked for transplanting. Coming home they saw at a little distance a thicket of wild Plums, so they went nearer to see if there were small trees among them. In addition to the plums there were three or four Cornel (Cornus Mas) bushes that bear such beautiful blue-black berries, each on a small crimson stem

Sumach (Rhus Canadensis and Rhus cotinoides) was easy to get, and very desirable for its vivid color in the autumn; and finally some Prickly Ash (Xanthoxylum Americanum) showed its scarlet seeds from the bushes along a country road, and was tagged carefully for transplanting,

Bitter Sweet (Celastrus scandens) and Woodbine (Ampelopsis quinquefolia) were not hard to find, for the mistress knew the limestone ledge was the kind of place the first would likely have for a home, and Woodbine (or Virginia Creeper) is likely to be found wherever a bit of woods has for a few years been left undisturbed.

A Gooseberry bush was the find of another tramp one day, and marked for transplanting. And truly, when it was in place and sent out its clear-cut

(Continued on page 56)



The tall Sumach has not only the merit of rich fern-like summer verdure but crimson fruits in fall and winter

16



A stone wall along the highway changed the old inn into a country home. A driveway entrance leads around to the end of a wide porch overlooking the rear lawn

The Sorrel Horse Inn Reborn

THE MAKING OF A DISTINCTIVE COUNTRY HOME NEAR RADNOR, PENNSYLVANIA, FROM AN INN THAT WAS USED BY OFFICERS OF THE CONTINENTAL ARMY DURING THE REVOLUTIONARY WAR

BY JARED STUYVESANT

Photographs by H. H. S.

I N England a man about to build for himself a home will, as a rule, look eagerly over the property on which it is to stand, to see whether there is not some old building upon it that might serve as the basis of the new work. If it is possible for him to

tary, more conveniently planned, but with a remodeled old house there is an atmosphere about it that is absolutely foreign to new stone walls or unseasoned woodwork. It is a difficult thing to define, but it is no less certainly present about any place that has,

serve as the basis of the new remodel and add to an existing structure, no matter how dilapidated its condition, he counts himself a fortunate man. The matter of economy does not enter into the question at all; the remodeled country seat may cost more in the end than a new house would, but the former will be far more likely to meet his ideas of what a home should be. With an entirely new house, the place may be brighter, cleaner, more sani-



Barclay Farm's herd of Ayrshire cattle is known the country over

in part at least, become softened by time and weather and made a more intimate part of the land itself. Anything that has been in existence for a considerable time is sacred to the Englishman — buildings, laws, customs. He has in him something akin to the Japanese ancestor worship, but the former is a feeling that we of the Western world can more readily understand and sympathize with.

And we in America are



A glimpse of the driveway entrance porch from the semi-formal garden. The photograph was taken too early in the spring to show the garden at its best

just beginning to develop this same feeling of reverence for that which has been honored by time. It begins to show itself in a new attitude towards old trees; a few years ago we would have cut down the century-old monarchs in order that our puny little dwelling might occupy the exact center of its plot, whereas now we would move the house rather than the trees. It shows itself in a rever-

18

ence for old furniture, old books, old landmarks. All this is evidence that a very young people is gaining in wisdom and in years. The first mad rush is spent and we are slowing down to a speed that permits us to enjoy something of the landscape as we pass by.

The country home that is illustrated herewith is that of a man who was one of the first to reach this stage of our national development. A number of years ago, when most of us had our axes out chopping down the big trees that we might put up our brand-new clapboard cottages, Mr. George H. Mc-Fadden's eyes were opened to the fact that a very old and very dilapidated inn along the post road between Philadelphia and Lancaster had in it the possibilities of a charming country home. The fact that the old stone building stood directly alongside the public road dismayed him not at all. Of greater moment was the fact that the thick walls of weather-worn stone had acquired a quality that modern building ingenuity could not hope to match, the white-



At the lower side of the great rear lawn stands the old spring house

painted woodwork of the interior had a distinction in its simple dignity that architects despair of attaining, and the place stood serene under the shelter of trees that only a century could grow.

Then there was the atmosphere of historical associations about the old landmark. As far back as the time of the Revolutionary War the inn was well established and known the country around. When the Continental Army moved from Valley Forge to Chester, during the occupancy of Philadelphia by Lord Howe, the patriot officers had spent their evenings in the tap room of the Sorrel Horse Inn planning their movements for the coming days, and the upper bedrooms were filled to overflowing.

Very little had to be done, after all, to make the old inn conform to modern needs for a country home. The remodeling, which was done under the super-

> vision of Messrs. G. W. and W. D. Hewitt, architects, consisted largely in the restoration of damaged woodwork and the installation of modern plumbing, heating and drainage systems.

> A stone wall along the road side secured the desired privacy, while the rear, with a large porch, was given a more rational connection with the broad stretch of lawn under the old trees at the rear and



Most of the bedrooms have the outlook over the clover lawn opposite the post road front. The rear door to the hall appears at the right



19



One end of the living-room with its window overlooking the garden. The mantel ornaments carry out the consistent scheme of Dutch Colonial furnishing



The old tap room with its smoke-blackened beams and dark oak wainscot has been made the dining-room



A view from the central hall looking down into the tiled diningroom. The conservatory lies beyond



An arched opening separates the reception room from the stairway end of the hall

west or living-room end.

20

The old tap room, several steps lower than the main floor of the house was very consistently made the diningroom. Its worn wooden floor was replaced with one of small dull red hand-made tiles, some of which bear a raised pattern. On the ceiling the heavy smoke-blackened beams of oak remain, standing out in bold relief against the white ceiling. From one end of this room a conservatory opens, its glass roof sweeping up in a graceful curve from over the low outer benches to the stone wall of the service wing.

Up the steps from the dining-room, and across the central hall that runs from front to rear, lies the livingroom, and back of it a reception room that is almost as large. The main approach to the estate being by way of the drive, one enters the house from the rear porch and finds the reception room nearest the door.

Throughout the house the furniture, wall coverings, hangings, framed prints and many quaint ornaments are so thoroughly consistent and harmonious as to make the whole interior one of the most



In the bedrooms, as on the main floor, the furniture and hangings are Dutch Colonial



From the wide porch on the rear, one looks out over a great expanse of lawn shaded by the century-old trees about the house

distinctive in America. It is well known that the eastern end of Pennsylvania was settled largely by the Dutch and the Germans. The furnishing of Barclav Farm, as Mr. McFadden's place is called, shows the most interesting blending of Colonial pieces with those of Dutch flavor. And this is carried out even to the quaint little china figures on table and mantel-shelf, the curious blue plates over the dining-room wainscot, and the old lanterns hanging from the tap room beams.

Mr. McFadden's estate is primarily a farm,

that is known the country over for its herd of Ayrshire cattle. The house is considered merely as an adjunct to the farm, not the farm to it, and is occupied not merely as a summer home but more or less during the entire year.

Isn't there something more than an interesting home here? To me it presents a striking object lesson upon our opportunities in seeking out and using some of the picturesque old stone mills, or even barns, that lie ready to hand — that we may weave into our new home something of the atmosphere that time alone brings.

JULY, 1910.

HOUSE AND GARDEN



The spring and pillar box interrupting an old stone wall in a small English village



A wall fountain as the central panel in a fore-court wall



We have far too few public drinking fountains such as give an atmosphere to older countries



An effectively located wall fountain and pool. F. C. Brown, architect



This distinctive fountain and pool in Rochester was designed primarily for birds. Claude Bragdon, architect



Few features are so well adapted for axial terminals in a formal garden



A terra-cota drinking fountain at the end of a rustic pergola on the Hutchinson estate, Lake Geneva, Wis.



The pool and its wall fountain source in the garden of Montalto near Florence, Italy

SUGGESTIONS FOR WALL FOUNTAINS

21

Blending Architecture and Nature by Planting

THE IMPORTANCE OF CLIMBING VINES IN LANDSCAPE WORK, WHETHER FOR THE GREAT ESTATE OR THE TINIEST COTTAGE—THE RIGHT AND WRONG USE OF VINES

BY GRACE TABOR

Photographs by Nathan R. Graves and others

[The ninth of a series of articles by Miss Tabor on the subject of landscape gardening as applied to the American home of moderate size. Preceding articles in the series have appeared under the titles: "Utilizing Natural Features in Garden Making" (Oct., 1909); "Getting Into a Place" (Nov.); "Formal or Informal Gardens" (Dec.); "Screening, Revealing and Emphasizing Objects or Views" (Jan., 1910); "Boundary Lines and Boundary Plantings" (Feb.); "Planting Trees for Air, Light and Shade" (Mar.); "Planting Shrubs for Mass Effects" (Apr.); "The Part Flowers Play in Garden and Landscape" (May). Questions relating to further details and planting information will be gladly answered.—EDITOR]

T would scarcely appear at first glance that vines need occupy the attention of the landscape gardener for very long, or that they hold a place very peculiarly their own in landscape work. Yet they are possibly the one class of plants upon which we are dependent more than any other, in every circumstance, and whether the work to be done is very great and pretentious or very humble and modest. For vines-or to speak more accurately, climbers -are a paramount necessity at the very beginning.

Nature, sober, staid and dignified, objects, I take it, to being surprised. Witness how aloof she holds herself from any newly finished work of man, until even the most unimaginative feel her absence and are chilled. And of course the work of man *must* be a surprise! Perhaps it is even a presumption—certainly it is artificial and unnatural—and possibly her averted face is no more indeed, than a very justly deserved rebuke.



It is only when we appeal to Nature through planting that she takes away from the work of man's hands the crude lines of artificiality

But, however that may be, if man, with understanding of Nature's peculiarities and acknowledgment of his own crudeness, will offer her the apology which is implied in an appeal to her for aid, she is graciousness itself. All her resources are immediately at his disposal and the exquisite fabrics of her looms are flung with careless grace here or hung with rich splendor there, according to the need. Airy draperies and heavy there are —enough kinds to suit the demands of every place and occasion; encourage her to spread them—that is all she needs.

In common parlance and dropping lofty metaphor — plant vines—that is appealing to her for aid. Plant them first of all and plant them plentifully around new buildings. And plant them as soon as the builders have gone, quite independent of whatever other work may be intended and quite independent of the garden design. Whether a place is large or small, formal or informal, matters not at all so far as this detail is concerned; the vital thing is that every building must have vines upon it to impart that sense of oneness with the earth which is the first essential. Until this is acquired the eye will not rest upon it

lift themselves are the determining factor as to their use, and these means are three in number. Some twine bodily around their support, some catch it with tendrils or twining leaf stalks, and some cling to it with aerial rootlets, or with numerous tiny sucker-like disks provided for the purpose.

The latter of course are the vines which furnish the dense, compact and beautiful wall coverings—the most formal growth that there is; the Ivies ascend in this way, also the "clarionflowered" Trumpet Creeper. Morning-glories and Wistaria are twiners — note that they are more airy and careless in their growth—while the Grape in both its ornamental and its purely utilitarian forms, is an example of those still more careless growers which draw themselves to their support with coiling tendrils.

The so-called climbing Roses do not climb at all, but must be helped up and tied to their support; the Matrimony Vine, so often found in old gardens, is at a similar disadvantage, but this is usually planted where it may fall over a wall and in such a position needs only to be let alone. A variety of the familiar

with any sense of real satisfaction.

But vines themselves are formal and informal in their habits, quite the same as other plants; and they must therefore be chosen to suit the place which they are to occupy and the material which is to be their support. Then, too, they are quite different one from another in other ways, and the qualities which distinguish them in these other ways must guide very considsiderably in their planting.

In the first place, though we speak generally of "vines" and though all vines are climbing plants, all climbing plants are not by any means vines; and in the second place, all do not "climb" unassisted. Climbers are defined as weakstemmed, tall-growing plants which are incapable of rising from the earth without support. Of this very general class the true vines lift themselves; the others are simply prostrate unless lifted.

The means by which vines

JULY, 1910

Forsythia, which has slender, pendulous branches, is practically as much of a climber as either of these, though it is all too seldom used as such; this is suited to a similar location against a wall. And there are numerous hardy plants listed as prostrate shrubs which send out long runners quite the equal of many reputed climbers.

Of course, only the class of climbers which actually hold fast to a surface by disks or rootlets, are entirely independent of a trellis or support of some sort; but on the other hand, this very quality of close surface clinging makes its possessors unsuitable for use in many places. The grip of the tiny disks or rootlets carries the plant over and around an object until it is practically lost to view-and that is going a little too far. A shapely white column, for instance, is lovely when ornamented by a green tracery that shows against itbut clumsy when obscured by a thick, verdant blanket that destroys its outline. For, after all, though Nature is to be

placated as far as possible, we cannot allow her to obliterate our abodes.

Generally speaking, all porch vines should be provided with a trellis to climb on—and right here let me say that the ornamental possibilities of various forms of trellis are rarely taken hanging over them from above.

Primarily a vine is a drapery and should be treated as such. Where it is wanted for shade it should be trained over an awning-like framework or extension to a porch roof, rather than in a dense, vertical wall that closes the porch in from light and

advantage of as I should like to see them, and as they very easily might be. There is a permanent beauty in a well designed and well constructed permanent support, that frankly takes its place and makes no attempt to hide when the plant which it supports does not conceal it, that deserves more consideration than it usually receives. Strings and chicken wire are not to be despised in their place, but the dignity of heavy-growing and profuse-blooming hardy climbers requires something worthier than these to support it-and this something should always be built. The architecture of a building will usually suggest the form and the design to be adopted, and some architects, indeed, include such suggestions in their elevation drawings for a house.

Vines over a porch, however, whether suported on a trellis or climbing directly on the uprights which sustain the roof, should always follow the lines of construction and should never cross the open spaces between columns or uprights, nor should they be allowed to fill these by

The right and the wrong way to plant vines around a porch. In their rightful place vines should embellish and not conceal architecture, nor should they be so dense upon any part of the porch as to cut off the air





23

HOUSE AND GARDEN

24



If you plant English Ivy on a stone wall or brick wall keep it trimmed back from the window openings and do not let it obscure the entire surface

against a house is never a source of any particular pleasure to the dwellers therein, for the blossoms are borne where they cannot be seen excepting from without. It is well to bear this in mind in selecting and planting-not that it is a reason for not

planting flowering climbers, but rather that it is a reason for planting two of them-one against the house, if you will, and one against a trellis or arbor or outbuilding, where it can be seen from the house.

It is a good rule to keep the green and leafy vines for the dwelling, however, because of their freedom from insects and the absence of litter in the shape of falling petals and flowers. Roses require spraying invariably, and other flower-bearing climbers are apt to-and it is a great nuisance to accomplish this where they are trained against a surface which may be stained by the spray.

Climbers are the one means whereby Nature's green may creep up and cover foundation walls where they rise from the ground-and that is the particular place where they need covering. The work of garden construction on any place is well begun when plants to furnish this cover are once established. The planting of shrubs later, at points along a foundation, is a matter to be decided by the plan of


HOUSE AND GARDEN

air and view. Vines clothing walls should likewise be trimmed sharply away around casements and other openings; indeed the effect is better if they are not allowed to cover an entire wall surface but are restrained at suitable points so that the wall itself is visible for perhaps a third of its area. The contrast between wall and foliage is usually more pleasing than the unbroken expanse of greenand cornice lines, corners and angles here and there should always be left uncovered to reveal unmistakably the definite form and strong, sharp outline of a building.

The use of flowering climbers

the place as a whole - and must wait for such plan to be matured.

As a first step, then, it is safe to say that Boston Ivy (ampelopsis tricuspidata), or one of its varieties. may always take its place on a building's sunny side, while English Ivy (Hedera Helix) may be used where no sun will reach, if one wishes. The English Ivy is more formal in growth of the two and is therefore especially suited to buildings of a very formal nature or style, but its hardiness in this climate depends on its being protected from the warmth of the sun during cold weather-the sun kills it. not the cold-and



There is a wonderful opportunity in specially designed lattice work as a support for vines in place of the chicken wire or string that is too often seen

this of course renders its general use on all sides of a structure out of the question.

On buildings other than dwellings several vines may sometimes be mingled with good effect, if the right kinds are chosen.

With those which, like the Honeysuckle, are inclined to be bare of foliage near the ground this combination planting is indeed quite essential to a pleasing result. Clematis also needs the leafiness of some companion to make up for its own lack of foliage, especially low on the stems.

Combinations to insure all-summer bloom are easily worked out, while striking hedges made up of a tangle of two or three like Honeysuckle and Wistaria, supported by and mingling with the common wild rose of the fields and roadsides (Rosa lucida) or the even lovelier Michigan Rose (Rosa setigera) that form a practically impenetrable barrier, will grow almost for the planting. They require more ground, to be sure, than an ordinary fence, but they are a garden in themselves, and the only care they need is the cutting away of enough of all three annually to prevent them from choking each other. The Honeysuckle will require the severest pruning usually, being a rampant grower.

(Continued on page 54)



Wyck," a famous old home in Germantown, where a trellis for vines covers the whole wall



If the lily-pond must be an artificial one, try to preserve the semblance of nature by concealing the cement edge with rushes and the many available ornamental grasses

Making a Water-Garden

HOW EVERYONE MAY HAVE A LILY-POND IN HIS OWN YARD—WHAT TO GROW IN IT—SOLVING THE WATER SUPPLY AND MOSQUITO PROBLEMS

BY MARY H. NORTHEND

Photographs by the author, J. H. McFarland Co. and others

A LL mankind loves a garden, but comparatively few of us realize the charm of water-gardens, because they are so rare. Their beauty needs only to be seen in order to be appreciated. Then why are they not more commonly seen? Three reasons have been given me by three different persons:—First, ignorance of their construction; second, an exaggerated idea of their cost; third, fear that the more or less stagnant water would breed mosquitoes!

As to the last objection, its futility causes one to smile. Put a few goldfish into your pool, and they will take care of the mosquitoes. Moreover, freeing the pool of mosquitoes will be to them a joy and not a duty, for the young larvæ are their favorite food. Sunfish will perform this office just as well as goldfish can, and, if less beautiful, they are also less expensive and more hardy. Do not, however, make the mistake of putting both kinds in at the same time, or your dainty little goldfish will fall an immediate prey to their stronger and more voracious neighbors.

Now as to the construction of a water-garden, the scheme is really very simple. Fortunate is the person who has a small stream running through the premises, part of which can be diverted from its original channel, and coaxed to form a thing of beauty in some pleasant nook of the garden or lawn. With

a natural brook, however small, to furnish the theme, we can produce numberless aquatic variations. There can be miniature cascades and moss-grown rocks, carefully shaded banks draped in Stonecrop and Maidenhair fern, a mossy log spanning the stream at one spot and a vine-clad rustic bridge at another. Between the bridges the water may widen out into shallow pools, carefully planned in their details, but so very natural in their cumulative effect! Around the edges of these pools we set our roots for a bog garden. In the pools we have only to start roots of our native white Pond Lily or the pink Pond Lily that comes from Cape Cod. Both are perfectly hardy. Planted in a natural basin, such as I have described, they will take care of themselves in winter as in summer, and can need no possible attention from us, unless it be to thin the plants if they increase and fill the pool.

Goldfish, sunfish or minnows will improve such a stream. You can even keep young trout, if you choose. But in any event, whatever your fish may be, to guard against loss you must screen with fine wire netting the passageway by which the water enters your land, and also that by which it leaves it.

Now you may say that you have no natural stream that can be persuaded to cross your grounds; that if you had, you would at least give this experiment a fair trial. Are you sure that



A natural water supply is not necessary; rains and a hose will keep a small pool fresh, and the occasional overflow will benefit the lawn or the edging of bog plants

there is no unfailing spring or pond, situated on ground a little higher than your house-lot, from which a pipe can be laid to your place at small expense?

26

One of my pleasant memories is of such a case. The pipe runs from a pond in the hills to the north of the premises, and enters the grounds through a retaining wall of roughly-shaped boulders laid in cement. The iron head of an ugly gnome is fitted into this wall, and the outlet of the pipe is at the gnome's hideous mouth. The water falls into a shallow basin of perfectly clear water, in which may be seen stones of varied and beauti-



The ideal water-garden is formed by a brook and a chain of pools in the rocks

himself, at odd times, and looked upon it as a recreation. He first dug a shallow basin, elliptical in shape and with gently sloping sides. Its depth at the edge was two feet, but the middle was fully six inches deeper than the edge. This basin he lined with a coating of cement, fully an inch thick, using the good old formula of two parts of sand to one of cement, and made it watertight. Then he bought a few butter firkins, sawed off the staves about the topmost hoops, and wired them, to make them stronger. In the tubs thus formed he placed a very rich compost of scrapings from a cow-yard, mixed with garden loam. In one tub he planted roots of Water Hyacinths; in two others, roots of white Water Lilies; and in one, pink Water Lilies of the variety mentioned before. He then filled up his artificial pond by means of his garden hose, and put in two dozen goldfish.

Not content with this success, he then dug all about his newly made pond a trench six inches deep and fully two

feet wide. He cemented this in just the same manner described, and filled it with very rich loam mixed with black meadow muck, until it was level with the surface of the lawn. The overflow from his mimic pond keeps this bog garden saturated, and in it all manner of semi-aquatic plants are thriving finely. He enjoys this bog garden best for the reason that it is never so full of beauty as to hold no more. From every fishing excursion he brings back new specimens to add to the collection already flourishing there. So he has Jack-in-the-Pulpit, Arethusa, Calopogon, Sundew, Buckbean, Painted Cup. Marshmary, Watercress, Blood-

ful colors, kept clean by frequent scrubbings with a handbrush. Goldfish sport about, but there is no vegetation in this pool. The limpid clearness of the water, with the beauty of the fish and the ornamental stones, furnish sufficient attraction.

Vines are trained against the rock wall, and about the basin just described, lies a bog garden, filled with trailing cranberries, starry white Arrowhead, quaint Pitcher Plant and Sundew.

The overflow from this basin directly under the spout is guided, by means of a visible channel paved with cement in which cobblestones lie imbedded, to a second basin at a somewhat lower level. Here we find a real water-garden, comprising three kinds of lilies and the curious Floating Heart, with decorative rushes. A second bog garden forms a finish for the edge, and the waste water leaves the grounds by means of a covered tile drain connecting with the sewer.

A friend of mine who can control no water supply except his garden hose, has for two years past cultivated a satisfactory and very inexpensive water-garden. He was able to do the work



A cement pool must be drained in winter or have sloping sides that will not resist the ice

JULY, 1910


HOUSE AND GARDEN

root, Hepatica, Swamp Violets, Crowfoot and the Cardinal Flower, besides Arrowhead, Pitcher-plants and Cranberry vines.

You will notice that no outlet is provided save by overflow and evaporation. For a small pond on a lawn these are sufficient, if one gives his basin good attention. The goldfish take care of any troublesome larvæ from the insect world, and the hotter the sun shines, the better the vegetation thrives. Every hard rain causes the basin to overflow and thus freshens the water, and in time of drouth and great evaporation the same effect may be brought about twice a day by means of the garden hose morning and evening. Of course he winters his tubs of lily roots in the cellar, and patches up his cement lining for the main basin every spring, to be sure that it is watertight for the season.

The house owner who desires a more permanent tank must construct one that is also more expensive. The two conditions which he has to meet are that the basin shall be absolutely water-

tight, and that it shall be proof against frost. Concrete, combined with brick or stone, is undoubtedly the most satisfactory material to withstand the ravages of time and weather. A basin constructed with a solid concrete bottom and walls of brick, finished with cement, and flaring outward sufficiently to allow the expansion of the water within when it freezes, is to be strongly recommended. If the work is carefully done, such a pool will last for years, and it is sure to prove in the end no less economical than a cheaper ones which necessarily needs repairs more frequently.




If the size of your property permits the establishment of a large pool its borders offer a splendid opportunity for growing the many bog plants that are denied dry gardens



The central feature of a formal garden, depending on rains for its water supply. The drain pipe carries off the surplus

The regulation depth for a lily-pool is two feet. Of this space, one-half is occupied by a layer of marsh earth, well enriched, and covered with a light top dressing of clean, sharp white sand. A few submerged plants such as the *Anacharis Canadensis gigantea*, serve a useful purpose in purifying the water.

Judging from its beauty and the facility with which it adapts itself to varying climates and conditions, the most satisfactory plant for setting out in the pool is the Nymphæa, or floating Pond Lily. Especially hardy and well adapted for water-gar-



In the garden at Chelten, near Philadelphia, where the simple beauty of a placid pool is not allowed to be spoiled by too much plant life

dening is the Nymphæa odorata, or common sweet-scented white Water Lily, which is native to ponds, shallow borders of lakes and the edges of placid streams all through the eastern half of the United States. Once well established, it will thrive almost anywhere, and its fragrant blossoms and glossy pads are a constant delight to the eye from June to September.

Included among the hardy Nymphaas are several varieties of colored Lilies which afford a charming contrast when planted in combination with the white species. One of the very earliest kinds is the Marliacea rosea, a lovely rose-colored Water Lily, which often makes its appearance long before the Nymphaa odorata has begun to put forth buds. The Marliacea chromatella is among the most satisfactory of all yellow Water Lilies and is also an early and persistent bloomer. Both are strong growers and so hardy as to require very little protection even during the cold winter months. Except in climates where there is danger of a pond freezing to the bottom, any of the Nymphaas named may be safely left uncovered. North of New Jersey it is usually a wise precaution to drain the water from the lily-pool in the

27

autumn and cover the plants with a thick mulch of dry leaves or straw. Over all should be arranged a watershed of boards to keep the basin dry and thus prevent the roots of the plants from freezing. If such a protection is afforded them until the frost is well out of the ground in the spring, Nymphaas may be grown in any part of the country with little danger of loss

28

Another Lily, which has been found admirably adapted for planting in America, is the Lotus, or Nelumbium.



For the indoor water-garden a sheet-iron tank, well protected from rusting by paint, is best

From China and Japan this sacred flower, which is so inseparably Water Chinquapin. intertwined with the art and mythology of the ancient Egyptians, bears magnificent pale yellow blossoms, closely resembling the is imported to this country to ornament pool and water-garden.

Throughout July and August this plant (Continued on page 53.)

Landscape Gardening With Bush-Hook and Pick

BY H. W. HILLYER



YEAR ago last autumn I came into possession of a piece of land of about fourteen acres, which is situated largely on a bluff overlooking a broad portion of the Connecticut valley. At the foot of the bluff is a bit of marshy land through which trickles a brooklet fed by springs. From this marshy spot the land sweeps up through the garden to the house site on a high knoll

and back into the wooded dell from which the brooklet flows.

The public road, which gives access to the bluff, and borders one side of the land, leads up through a glen and by the side of a brook under a dark hemlock grove. From this road a zigzag

cart-path leads up by a steep grade to a place not far from the edge of the bluff and near to its highest point.

In time past, the top of the bluff and the steep slopes below have been covered with a growth of good timber, but a few years ago everything useful for lumber. ties or fence-posts was cleared away, and it is now covered with bushes and coppice growth from the old stumps, and a few old trees too gnarled to be worth cutting. Its varied soils, contours and elevations, and its aspects south, west and north, also give conditions suitable for the growth of a great variety of lesser plants. These blooming in succession from the time of the skunk-cabbage near the brooklet to the time of the golden-rod and asters in the meadow, rival in interest its shrubs and trees, its rocks and distant views. There are on this tract at least thirty varieties of trees, mostly common native trees, but no less suitable and beautiful on that account. Largely they are sprout growths in clumps and groves, with a few old trees too full of limbs and knots to please the woodman, but for that reason all the more full of character and beauty.

Most of my time and labor have been spent in caring for a neighboring piece of land on which are growing a young orchard and the crops planted between the trees. But from time to time I have walked over this woodland tract, noting its present beauties and thinking of the means for revealing them and making them more accessible to myself and others. I also believe in the commercial value of beauty, and feel that to develop this place will increase its value by many times the value of the labor expended. As it is within reach by trolley and automobile of several good-size and prosperous towns, it will be desirable as

> a site for summer residences or bungalows.

A part of this tract also is planted with a young orchard, but a part of it is too steep and rough and stony for planting, and in fact, too valuable for its beauty to be used for planting. I had learned to use the bush-hook in clearing out the fence corners in the orchard and the pick in cutting a practical roadway to the barn. In my Sunday walks I saw how these tools might be used to good effect in this woodland. At odd moments and at times when the crops did not need my personal attention, I have done a little sketching with bush-hook and pick, expecting that nature will complete the picture.

My predecessor and present assistant in landscape gardening, an old white horse, has maintained several obscure paths along the easiest grades to the places of most interest to him-the old apple tree, the clearing where sweet grasses grow near the edge of the bluff, and round about through the bushes to

(Continued on page 46.)



Improve your land and secure beautiful vistas by judicious cutting out of the younger growth at odd moments

Its beautiful blossoms of soft rose color are held well above the water and continue from July till October, adding much to the charm of any garden. Hardy and vigorous, the Lotus thrives amid almost any surroundings, once it is thoroughly established. It can, however, be raised only from imported seeds, since for some unknown reason those produced by American - grown plants lack fertility.

In addition to the rosecolored exotic, there is the native American Lotus, which is sometimes known as the



Select conventionalized flower patterns rather than naturalistic ones

like an ordinary room; a brilliant outdoor light is a very different proposition, when considering color schemes, from the shaded effects obtained indoors; the adjoining lawn or garden, with its flower beds and shrubs, is seen in connection with the porch, and the two should be planned together. Everyone has seen the porch where this precaution has not been taken, where not only porch railings but sofa pillows and cushions are of a magenta

hue, while close by are growing scarlet geraniums. This is an extreme case, but the porch is frequently fitted up in style and color to harmonize with the hall or living-room of the house, and no consideration is given the subtle relationship that might exist between porch and garden. A careful study of harmony and contrast in flower beds is thought a necessity by successful planners of modern gardens. To go a step further, and to include in the garden color scheme the furnishings of the porch, usually built to overlook the garden, is the logical conclusion of an artistic scheme.

In choosing colors it is found that a luminous outdoor atmosphere softens certain colors that would be glaring indoors, while others become much more prominent on a porch than in an indoor room. The best method of selection is to test goodsize color samples for pillows and cushions, as well as for wood finishes, on the porch where they are to be used, keeping in mind the colors of flower groups planned for the garden, and subordinating the porch scheme, making it a background effect rather than a color climax. In selecting shades of green, espe-



The old-fashioned rag carpet weaving adapted for a porch pillow

Porch Pillows

THE NEED FOR DURABLE MATERIALS, STRONG DESIGN AND BRIGHT COLORS IN PILLOWS FOR THE OUTDOOR LIVING-ROOM

BY LOUISE SHRIMPTON

THE outdoor livingroom, into which the American porch has developed during the past few years, requires especial care in its furnishings. It cannot be treated

color in architectural detail and in house furnishings. However much some people may protest against this idea, clinging to as much luxury as they can

tan austerity of line and




Stenciling, with an embroidered outline, is used on this linen cover

afford in their houses, everyone admits that luxurious furnishings are out of place on a porch, where a free and easy out-ofdoor life is enjoyed during the warmer months. Comfort is demanded in porch furnishings, and especially in chairs and settles. Either woven furniture is used, with thin pad-like seat and back cushions; or Mission furniture, with its straight lines and sombre coloring relieved by a summer outfit of removable

cushions; or if the house under consideration is Colonial in style, quaint Colonial chairs and highbacked settles, of the type once used in old farmhouses and cottages, are employed, either genuine antiques or modern reproductions, fitted out with cushions to soften any angularities of shape.

Pillows and cushions may readily be made at home, and the time and thought devoted to them are amply repaid by the increased comfort of the porch. In choosing material for covers, stuffs are selected that will stand sunlight or a few drops of rain without fading or spotting, and linens,



Pillows and cushion of rough canvas decorated with colored tapes go well with the dark oak swing-seat

(29)

cottons, or woollens that have a homespun appearance are usually employed. The covers are of uniform material and color, with perhaps one or two of contrasting tone to give needed accents. If of washable material, two sets of removable covers are made, for greater convenience in laundering. White linens or cottons are especially delightful in tone when flecked by sunlight or in cool shadow, and English linens, that are printed by hand in all-over patterns of delicate coloring, are charming in effect. Importers' samples of these linens can sometimes be

cial care must be used, as it is easy to pick out in a shop a green that is agreeable enough indoors, but glaringly inharmonious when seen outdoors, near the modified greens of grass and shrubs.

While occasionally deficient in color values, modern porch furnishings are almost always simple in type. The word simplicity has been exploited of late years until it is connected in some minds with a Sparbought at reduced prices at linen sales. Hesper cloth, a material that imitates a coarse linen weave, makes good pillow covers, and other dress goods are often used. Plain materials are sometimes decorated at home with hand - printed designs, by using the wood blocks now sold in Japanese shops. English cottons, with quaint patterns woven in the goods, are attractive as covers, though (Continued on page 48.)



Appliqué decoration gives opportunity for strong color accents



A private driveway on an estate in Glencoe, Ill. Jens Jensen, landscape architect. In flat, dry locations careful "crowning." without gutters, is all that is necessary

Road Making on the Country Place

THE HOW AND THE WHY OF ROAD MAKING AND ROAD MAINTENANCE-NEW METHODS MADE NECESSARY WITH THE COMING OF THE AUTOMOBILE

BY T. E. WHITTLESEY

Photographs by Henry Fuerman and others

WO generations ago a Scotch engineer, MacAdam by name, taught the British to build their roads with a "dry cellar and a tight roof," and his name in consequence has ever since been a part of the nomenclature of the science he founded. For sixty years MacAdam's roads represented practically the last ideal of highway builders, and even now most of our roads are built to his specifications, with a foundation of broken stone surfaced with fine stone chips and cemented together to a firm and smooth surface by the bonding power of sifting dust, wet down and rolled in.

essential to be provided, yet it is far too frequently left out of the amateur road maker's calculations. If the road is to be built upon a level dry footing, shallow side gutters will, if kept clear of sand and leaves, usually suffice to drain the crowned driveway. If the location is a damp one or on a side hill, these gutters should be dug four or five feet deep and filled with coarse stone, a layer of hay or brush and a top dressing of dirt. The fibrous layer is to keep the earth from settling in among the stones and stopping the drain. If it becomes necessary to carry

For the private driveway a less width and a thinner wearing surface will be required than for the public highway. Eight feet is sufficient width if the driveway is short, or twelve feet where it is necessary to provide for the passing of ordinary vehicles. As to the depth of the macadam, six inches is usually considered a minimum for a highway, but four inches would suffice for a private driveway.

Drainage is always the first



Oak Avenue, River Forest, Ill., an example of modern tarviated macadam

a drain across the road, do it by means of a concrete or sewer-pipe culvert, never with a surface gutter.

Everyone knows that a well made road should be "crowned," with its cross-section having a flat curve that drops about three-quarters of an inch to the foot from center to gutters. This crown is maintained by the use of a road scraper or a "King drag"-consisting of a pair of heavy planks that are drawn by chains fastened to

a wagon tree. One pair of the ends of these parallel planks lag behind the opposite ones, giving the scraper an angle of some forty degrees with the wagon tree. The drag is drawn along the side of the road with the lagging end towards the center, tending to throw the loose dirt towards the crown.

JULY, 1910

Sandy roads are improved by a top dressing of earth, and in some Western localities straw is also thrown down on it to make a more compact surface. With roads built largely of loam or clay, on the other hand, the addition of sand is an improvement.



A reclaimed swamp on the estate of W. J. Chalmers, Lake Geneva, Wis., where the top dressing is gravel. Jens Jensen, landscape architect

With macadam roads, which are always more desirable, a well graded and substantial foundation of an earth road, such as described, is essential. Trap rock is a universal favorite for the macadam surfacing, with granites and limestones next approaching it in value. For a four-inch depth of macadam, the lower layer may be of stones ranging from three-quarters of an inch to two inches in diameter, rolled down preferably by a very heavy roller to a depth of two inches. For the second layer, stone from an inch to an inch and a half in diameter is used, rolled to a depth of one inch, the roller working along the sides first and the middle last. A top layer of half-inch stone and dust is then put on dry, being rolled and well wet down successively until it completes the total four-inch depth. In a twelvefoot driveway this macadamizing will cost from \$10 to \$15 per rod, which, of course, must be added to the cost of the earth foundation.

ones do. The rear tires, despite their broad clinging contact and the heavy weight they carry, are constantly slipping. An emery wheel could hardly be more effective in grinding and pulverizing the brittle macadam surface. The old Scotchman himself would be quick to confess that his surfaces were not designed to resist such strains.

So progressive highway builders of to-day have thrown away much of MacAdam's teaching and have rewritten the whole science of road construction into conformity with modern demands. No longer does the builder of long driveways or public roads cement his surfaces with wet stone dust—the dust would be gone in a month. Neither does he make his surfaces hard, for a hard surface opposes just the dry brittle resistance to the abrasive wheel that it needs in order to produce powder. Coal Tar, that wonderful mother of so many commercial articles, rang-(Continued on page 52.)



A private driveway in Illinois where the drainage problem is solved by blind drains with occasional grating-covered openings



A tar-treated macadam road in Massachusetts where the automobile dust had previously been a serious nuisance


One of the great road problems of modern times has been brought with the automobile. MacAdam was building for a traffic of vehicles weighing a ton or less and moving no faster than ten miles an hour. Let a 3000pound motor car whirl over his carefully built driveway at thirty miles an hour, and a great cloud of his precious bonding dust goes swirling into the air and over the neighboring shrubbery.

Investigating more closely into the problem, he would learn that the drivingwheels of the car register a greater mileage on the odometer than the front

31



A HOUSE AT WOODMERE, LONG ISLAN It has frequently been said that every bit of architecture in America is patterned after the work of another lar



G ISLAND: Charles Barton Keen, architect another land; there is absolutely nothing in this American farmhouse type that is not distinctly our own



The broad-leaved Megasea Saxifrage will supply a bold, low foliage for the edge of the border or for the rockery, with spring-blooming flower clusters



Do you know the Geum, with its small scarlet and orange flowers, blooming throughout the summer, and its almost evergreen hairy leaves?

Perennials That Should Be Better Known

FLOWERS FOR THE HARDY GARDEN THAT FOR SOME STRANGE REASON OR ANOTHER HAVE TOO LONG BEEN OVERLOOKED - LEOPARD'S BANE, GEUM, BLUE SALVIA AND OTHERS

BY H. S. ADAMS

Photographs by the author and F. A. Walter

G ROWERS of flowers for the sheer pleasure of the thing are, as a rule, singularly unresponsive to not a few of the most alluring offers of the enterprising makers of catalogues. They are forever prating about wanting "new things," but they are not game when it comes to trying to pick winners of themselves. Half the time, when they see something new—that is new to them, though it may nave been catalogued for a generation, or more—they take it out in seeing and don't even ask the name for further reference. This is one of the greatest of mistakes, for it may be that only the measly sum of fifteen cents stands between them and the acquisition of that very plant for their own gardens. The result of all this lack of gardening gumption is that a very considerable number of really admirable hardy perennials are by no means so well known as they should be.

For example, there is the Leopard's Bane—Doronicum, if you like the Latin name better. How many persons who grow flowers in gardens can hold up their hands and say they know that plant? Not many, I wager. I rarely come across it anywhere and I can name a town that never saw it at all until last year. Yet it is one of the most charming of the spring perennials—the more so as it provides a good, clear yellow note just when it is particularly welcome. Doronicum Caucasicum is the type; but there are named varieties, ranging from lemon to orange. The Leopard's Bane is particularly desirable for massing in the border or the larger pockets of a rockery, in either case in a naturalistic effect. The showy, rayed blossoms, sometimes more than three inches in diameter, rise gracefully from a bed of handsome, heart-shaped leaves to a height of two feet or so. May is its month, but some varieties run over into June.

Hands up again. Who knows the blue, or false, Indigo-Baptisia australis? Just about the same few. Early last summer, when the Leopard's Bane had about gone by, I saw a large, symmetrical, well established plant of this showy native. It was

more than three feet high and above the bluish-green compound leaves were quantities of the racemes of blue flowers, resembling somewhat the lupine, though larger. And all that beauty, of genuine distinctiveness, represented an investment of just fifteen cents not many years before. Somebody, instead of crying, "Oh, dear, I never could hope to grow anything like that!" had seen a similar plant somewhere and had immediately set about taking time by the forelock.

Quite as neglected is the Globe Flower, or *Trollius*, which gives the early hardy garden an even finer yellow note than the Leopard's Bane. Like that, the Globe Flower is admirable in a small massing of clumps. Personally I prefer the deep orange Asiatic type, but the light yellow of Europe is perhaps quite as fine in its way. Globe Flowers will stand partial shade, and, whether there or in the sunshine, few garden flowers are more striking. It should be remembered when planting them that the foliage becomes unsightly after the first blooming; there is sometimes a lighter crop of blossoms in autumn.

Then who knows the Geum? There's a little plant that ought to be more welcome in the home garden. I think I would use it in the border, if only for the tufts of hairy leaves that in my garden are virtually evergreen. Scarlet and orange, and shades wavering between the two, are characteristic colors of Geum, so the plant is worth considering where a touch of such tones is needed. The note can never be strong, as the blossoms, on stalks a foot or more long, are scarcely larger than buttercups and not over-numerous. There are two types, one with rounded leaves and the other with long ones, forming a complete rosette. Scattered along or near the edge of the border, they are quite effective the season through. I have known one of the orange varieties to bloom as early as April and as late as November, but the summer months are their flowering season.

And who knows much about the lovely Saxifrages from

HOUSE AND GARDEN

across the water? There are the broad-leaved ones (Megasea type) that provide a bold, though very low, foliage effect for the edge of the border, or for the rockery, not to mention larger clusters of spring flowers. The purplish, pink-flower S. cordifolia, var. purpurea, is as good as any of the half dozen varieties in the market. A white variety, S. squarrosa, blooms in June,later than the others. The Megasea Saxifrages will do well anywhere, but the alpine kinds prefer partial shade and good drainage and are well adapted to the rockery. Of the latter, the genuine London Pride variety (S. umbrosa) will prove a charming acquaintance.

Another neglected early border flower, and among the most beautiful of all, is the Primula in some of its rarer forms. The Cashmere Primrose (*Primula Cachemiriana*) is unique in contrasting lilac flowers and whitish green leaves, the combination being particularly agreeable. The later Japanese Primrose (*P*.

Sieboldii) has white, pink and lilac flowers with light green foliage, and in its way is quite as beautiful. Then there is the remarkable blue Primrose (*P. acaulis cærulea*). All three are perfectly hardy, and there need be no difficulty in wintering a fourth type of Primrose (*P. auricula*). The last-named blossoms freely the second year from seed and the range of coloring is nothing short of astonishing to anyone who is familiar with the Auriculas of England.

Then there is a Larkspur that ought to be in more gardens. This is the Chinese type. Its comparatively low growth, unconventional branching habit, finely cut foliage and loose, graceful panicles of flowers make it particularly desirable for the front part of a border, where the tall larkspurs are out of the question. Two of its blue shades are unsurpassed by its more pretentious relatives, and there is a pure white that goes exceedingly well with the yellow flowers.

Now that the Bleeding Heart, beloved of old gardens, is coming back to its own. why not have the plumey kind (Diecentra formosa) also? On a small scale - it is only about a foot high -it has all the merits of the other, with the additional advantage that it



Do you know the blue Pentstemon, or Beardtongue, that forms splendid upright clumps

others. Seed planted out of doors in the spring will furnish a few autumn flowers, but it is, of course, not until the second year, and after that, that the plant takes on its real glory. The Zalil Larkspur (Delphinium sulphureum) has similar foliage, but is taller of habit, and is worth a better acquaintance because of its clear, light

 The Leonard's Bane is one of the most charm

The Leopard's Bane is one of the most charming, though least known, of the yellow spring perennials

blooms from spring to the end of summer and does not lose its foliage, which is handsome enough in itself to warrant a place in the garden for this plant.

And, all things considered, where is there a yellow perennial of more intrinsic beauty than the low, drooping St. John's Wort (*Hypericum Moserianum*)? A well established plant in the border will give a wealth of golden flowers, like little single roses, in the summer. As it is of shrubby habit, it lends itself well to the edge of a shrubbery border.

Salvia, to most who grow flowers, means the best material for painting the home grounds, or garden, red. But there are three good blue salvias that are hardy; also a white one, the *S. argentca*, of the beautiful silvery foliage. Of the blues, *S. pratensis* should be far better known. It is not always blue, however. Some-

times the lower lip is white and the upper one purple, and occasionally there will be a distinct lilac tone.

The False Dragon-head (*Physostegia Virginiana*) I as rarely see in the home garden. Yet for a tall perennial of midsummer it is uncommonly meritorious. Sometimes it is called obedient plant. Between the delicate pink and the white there is little choice and few perennials spread so fast.

The Pentstemons or Beard-tongue, too, are seen less frequently than would be the case if more knew of them. The blue Pentstemon (*P. ovatus*) forms splendid upright clumps and, in this respect, is a refreshing contrast to the coral (*P. barbatus Torreyii*), which is admirable of color but very sprawly.

For my closing plea I add one of the bluest of blue flowers, that came to me nameless but has since been identified as Leadwort (*Plumbago larpentae* or, more properly *Ceratostigina plumbaginoides*). Its small flowers open, in little clusters, in the summer and early autumn, making the matted reddish foliage bright with bloom. The plant excels for a carpeting effect.



The Chinese Larkspur has a loose branching habit that serves well the front of the border

SE.





A quaint roof shelter of large flat tiles protects the sturdy, centuries-old oak timbering in posts and brackets

The lich stone appears here; on it the bier was rested in entering

Lich Gates as a Practical Suggestion

BY RUSSELL FISHER

I N this day of the increasing popularity of entrance gateways, to garden and grounds, there is a very practical and helpful suggestion in the old Lich gates of England. This form of entrance to a churchyard originated thirteen hundred years ago, fell out of use for a time, but seems again to be coming into its own. In England, previous to the Revolution, it was the custom for the friends of the deceased to carry the body to the churchyard, waiting at the entrance until the arrival of the offi-

ciating clergyman. For this reason the entrance gate came to be roofed over, and it nearly always sheltered a lich stone on which the bier was laid while the funeral procession halted.

Lich gates were usually built of wood, on a stone base, so there are few, if any, in existence that date back four centuries. There is much in the picturesque mass and sturdy dignified construction of these passing monuments that should serve as an inspiration for garden entrances of to-day.



Without the cross and with somewhat lighter construction this would make a modern gateway



All the sturdy, time-mellowed oak framework is put together with heavy projecting dowel pins and mortises

Window-seats for the Summer

MANY houses are built these days with windows of such a size that low hot-water or steam radiators are placed under them. Plan to have boxes made to cover them which can be set up in the summer time, and which then make effective and inexpensive window-seats. They can simply be lifted from over the radiators before the furnace fire is lighted in the fall. These are especially desirable to use in bay windows, halls, etc., and if not wanted for seats they make excellent shelf space for plants. C. K. F.

Stimulating Dahlias

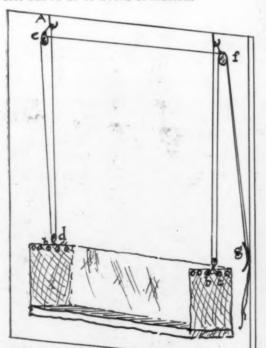
IF your Dahlias do not thrive, punch a hole in the side of pound coffee cans, near the bottom; fill with fertilizer from barn or chicken-house and sink one in the earth beside each plant. Fill the cans with water every day, which will both feed and water the roots of the plants, and you will find yourself richly rewarded with blossoms

MAUDE E. S. HYMERS.

To Protect Porch Swings From Rain

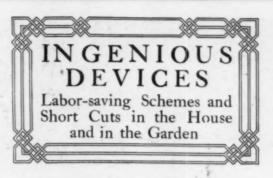
AS most of the swings, or bed-hammocks, used upon open porches are made of material which is greatly damaged by rain, and as they are usually too heavy to be taken indoors upon the approach of every storm, the simple device of "block and tackle" may be employed to great advantage for their protection.

The rough drawing given below shows how the tackle should be rigged. In this drawing the supporting chains have been left out so as to avoid confusion.



Use a block-and-tackle for hoisting your porch swing to the ceiling during rain-storms. The supporting chains have been omitted to show more clearly the hoisting device

HOUSE AND GARDEN



To the supporting hook (A) in the ceiling of the porch tie one end of a 1/4-inch clothes-line or sash-cord. Then with a short piece of the same cord passed through the eyelets, (b and c) in the supporting end of the swing a small awning pulley, or block, may be closely lashed to the outside of the swing. The free end of the line should then be passed through this block, a second pulley of the same size (e) lashed to the supporting hook (A), and the free end of the cord passed through this second pulley.

The same arrangement of pulleys and cord should be made on the other end of the swing, except that the ceiling pulley (f) should be double, having two wheels in it instead of one, so that the cord from the pulley at the other end of the swing may pass through it, thus bringing both cords down at the same end.

A cleat (g) fastened to the wall completes the job.

W. A. P.

A Transplanting Screen

HEN necessary to transplant flowers late in the season or when the sun is very hot, take the largest old umbrella obtainable, open and suspend it over the middle of the bed. Adjust the hose so that a fine spray keeps the umbrella moist, and your plants will not even wilt.

M. E. S. H.

Ventilating the Cellar

TRY to ventilate our cellar frequently, L knowing how necessary this is to the health of the family. I did not think, however, that sufficient air came through the windows. Our door was of the customary folding type outside, with another door at the foot. This of course pre-vented my putting a swinging net door at the bottom. I made, however, a screen out of 7/8 inch by 17/8 inch pine which just fitted in the opening when the door was wide open. Two turn-buttons secured it, one on either side. The cost was small for wire and wood, and the result-a much better aired cellar. C. K. F.

How to Soften Putty

OCCASIONALLY it is necessary to take out a window-pane or the unbroken parts of a large pane of glass that has been damaged. If putty is used to hold the glass in place it may be soft-

ened by mixing caustic alkali or carbonate of potash with an equal part of freshlyburnt lime which has been previously sprinkled with water, causing it to break up. Mix the two with water until a paste is formed which may be spread on the putty. If one application fails repeat it. To prevent the paste from drying too quickly mix it with less water and add instead some soft-soap. T. E. W.

A Home-made High-chair

FOUR rubber-tipped door bumpers, screwed to the legs of an ordinary chair increased its height, to the greater comfort of our little guest, and with the lightest expense to ourselves.


M. E. S. H.

Renovating Rag Rugs

MY cottage rugs, woven of white carpet rags with a twisted border of pink, had faded to an ugly dullness. I mixed stencil colors to the original shade of pink, and went over the border, brushing it in well, and the rugs look as well as before. M. E. S. H.

Training Frames

PERHAPS some of House & Garden's readers would be interested in a little bamboo arrangement I devised for training roses and vines and other plants cylindrically on the lawn and in the flower garden. I took pieces of bamboo fish-poles and pushed them equidistant from a triangle center into the sod and earth and brought the tops together, fastening them securely with copper wire. Then I trained climbing roses and other plants of similar growth around this frame, as indicated in the accompanying sketch. The result was most pleasing. D. R. M.



Old bamboo fish-pole sections were used up-on which to train a climbing rose in a cerner of the lawn

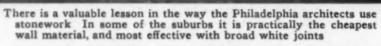
JULY, 1910





38

The floor plan is of the central hall type, with service wing back of the dining-room





An outdoor stone fireplace is one of the features of Mr. Hearne's house. This part of the porch is enclosed for winter use



Thirteen closets and three baths on the second floor is an equipment to be envied



At the rear of the central hall a few steps lead down to a coat room and lavatory



A built-in sideboard flanked by a door and a china-closet makes an attractive end of the dining-room

THE HOME OF MR. W. W. HEARNE, WAYNE, PA. David Knickerbacker Boyd, architect

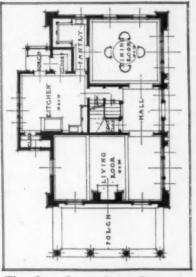
HOUSE AND GARDEN



Mr. Bull's house is a free adaptation of Dutch Colonial motives. One of the most charming details is the narrow trellis running around the face of the dormer win-dows, to support vines growing in the window-boxes



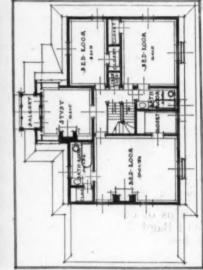
A wide porch adjoins the living-room end, its roof carrying across the end the line of the "Germantown hood"



The first floor plan. Space is gained by having but the one staircase



A fine broad vista is secured across the whole front of the house by keeping the openings wide into the hall with a window at either end of this axis



The second floor plan. A surpris-ingly small hall is needed with a central stair-well



The living-room finish is extremely simple, of dark stained cypress in mantel, ceiling beams and bookcases



A curtain wall of brick and frame, between the heavy stone piers, gives the house a feature that is distinctively unique THE HOME OF MR. JEROME C. BULL, TUCKAHOE, N.Y. Aymar Embury, II, architect



The Editor will gladly answer queries pertaining to individual problems of interior decoration and furnishing. When an immediate reply is desired, please enclose a self-addressed stamped envelope

Blue and White Bedroom Curtains and Spreads

TAPANESE toweling, which comes in strips (ten towels to the strip), costing from eighty cents to a dollar and a half per strip, makes an attractive material for curtains and spreads in a blue-and-white bedroom. This toweling may be had in white ground with blue patterns, or blue ground with white patterns. Some of the prettiest material is that with grasslike pattern in deep blue against a white ground, or the sort with blue butterflies on white ground edged with a light blue border in a key-pattern. This toweling may be mounted on dark blue denim, linen or cheese-cloth to give it proper hanging thickness for curtains. I made a lovely spread for my bed by fastening a number of strips of denim together (in the fashion of Bagdads), with strips of these towels down each side and across the bottom.



An attractive boudoir paper printed in soft pinks and greens on a rough basket-weave background

For my closet I made a towel laundry-bag of the same material, and also used these towels for making a dressing-table cover. E. CAMERON

Enameled Silver Toast-Racks

O^{NE} of the latest things in table ware is the silver toast-rack enameled in ivory color. These are being shown in one of the Fifth Avenue shops.

Table-Glass for the Country

THIS season's glassware offers many alluring patterns to the housewife seeking distinctive table-glass for her country home. There are shown Colonial shapes, reproducing the glass of Colonial times in every quality from pressed to cut. A very lovely set of sixty pieces is being shown by a New York dealer for \$5.60, and is just the thing for the table of the Colonial cottage. The newest things in iridescent table-glass are quite proper for country cottage use, and many new patterns are now on the market at very low prices. Lemonade pitchers and tumblers in iridescent glass are especially attractive, and also the individual carafe-and-glass sets for chamber use.

Chinese Embroideries for Decorations

NOW that Chinese embroideries have been imported almost everywhere, and are beginning to rival Japanese work in popularity, many uses for them in household decoration are presenting them-The lovely embroidered skirts selves. worn by Chinese women are so designed and cut as to allow their being used as lambrequins above Chinese silk curtains selected to match the dominant body color of the material. A very lovely pair of windows in a small parlor were decorated in this way. Two yellow silk Chinese skirts, embroidered in black and in blue, were selected of the same shades, and under the window, lambrequins were formed by taking the sides of each skirt and connecting them with a deep valance of yellow Chinese silk bordered with a three-fourths inch strip of blue above a three-fourths inch strip of black. The yellow Chinese silk curtains hung below these lambrequins were likewise finished with a strip of black and a strip of blue along the edges of the curtains and along the bottom, which came just below the sill of the windows.

Round and square pieces of Chinese embroideries are sold in the shops for mats. The square and oblong shapes in the large sizes make very attractive coverings when put appliqué on sofa pillows. They are also very appropriate when made up into small cushions for the backs of chairs. It is interesting and useful to know that the strips of Chinese embroidery offered for sale may be bleached by your cleaner and dyed any other color. Thus by bleaching and re-dying the blue embroidery of the mats mentioned can be transformed into yellow pieces or those of any other color.



A modern reproduction of the old Colonial block papers in grays, white and cream, for hall use

JULY, 1910

Decalcomania Transfers

THE old-fashioned process of transfer pictures (decalcomania) has survived to an excellent present day use, as evolved by certain ingenious designers of artistic furniture. White enamel bedroom sets, and painted furniture of almost every sort, can often be made more beautiful by the ap-



A decalcomania pattern measuring 8 x 8 in. showing blue flowers with green leaves. The patterns cost \$3 a dozen

plication of small Dresden flower-pattern decalcomania transfers to the chair-backs, and other furniture parts. Care should be taken in decoration of this sort not to overdo it in any way. For country homes there are many other uses to which carefully chosen decalcomania patterns can be put, decorating white enameled trays, wooden candlesticks, cupboard doors, and especially in playroom decorations. These transfers are easily procured and are very inexpensive.

The materials needed are the decalcomanias, a transfer cement and a rubber roller such as is used for rolling down photographs. The varnish-like transfer



This pattern in violets would make an attractive one for white enameled furniture in a bedroom. \$1.50 a dozen

cement is applied thinly to the tranfer pattern, being allowed to dry for ten or fifteen minutes, or until it becomes tacky. Then the transfer is placed in the position desired on a smoothly finished surface and rolled down. After rolling, wet the paper and roll again. After removing the paper the surplus varnish around the

transferred pattern and the gum deposits from the paper should be cleaned away with a sponge saturated with benzine. Then go over the transfer again with a soft dry cloth to take off any surplus benzine from the pattern. Allow the piece to stand for at least two or three hours before coating finally with varnish.

T. S.

The Pantry Draining Board

IF possible specify your butler's pantry sink board to be made in one piece. I know it is difficult to get material wide enough, but where two boards are joined in places where water is sure to wet them they are almost certain to spread apart, and then dirt, etc., gets into the crack, and is very difficult to get out. The ordinary maid simply will not take the trouble to do so, so an eye-sore is the result. It is an excellent plan not to finish this board with varnish, but simply to leave it bare, so that it can be carefully washed at frequent intervals. Where the sink fits underneath it there should be plenty of putty along the joints to prevent the water from slopping out between board and sink when the dishes are being washed. C. K. F.



A design of poppies in natural colors measures $3\frac{1}{4} \times 12\frac{1}{4}$ in. and costs \$1.50 a dozen

To Save Radiator Space

E VERY inch of floor space is required as a rule in halls, and especially in bathrooms, and a great help towards making this possible is to be found in the "wall radiators," which can be purchased these days and which are suspended from the wall instead of on the floor as is usual with one of the ordinary kind. Of course they are of a different shape, but they are symmetrical and should have an extensive use in places where floor space is at a premium. C. K. F.

For Hanging Burlap

A^N excellent paste for hanging burlap, which of course has enough weight to need a strong adhesive, should consist of 1 lb. of good glue dissolved in 2 gals. of water, into which put enough paste powder to make it stiff. Then add to the still warm paste 2 tablespoonfuls of turpentine or Canada balsam, and stir well. The paste powder consists of 84 parts of wheat flour or starch, 8 parts of caustic soda and 8 parts of sulphate of ammonia. All parts must be weighed. P. T. B.

German Plant Baskets

THE flower and fruit baskets, shown in the illustrations, are the latest things of the sort from Europe, and may now be procured in this country. They are of




41

These white enameled metal flower-holders are the latest thing from Munich

light metal, enameled in white and come in many sizes and patterns. They are very lovely for holding potted plants, for fruit, as jardiniere covers, etc., and lend a crisp note to a room's decoration. The square forms (about the size of a strawberrybox), are especially attractive when several are placed on a window-sill and filled with English Daisies, ferns or other plants. K. G. C.

Cleaning Japanese Doilies

THE delicate white painted Japanese fibre table doilies, which have become one of the novelties of the year, confront the housewife with the problem of cleaning them, as they cannot be washed and ironed. However, they may be dry cleaned, as the pigment used in their decoration permits this process.



There are many shapes, among which is this ten-sided one to hold potted plants



The Editor will be glad to answer subscribers' queries pertaining to individual problems connected with the garden and grounds. When a direct personal reply is desired, please enclose a self-addressed stamped envelope.

July In the Garden

THIS is a good time to study up the subject of varieties of Dahlias and of Peonies, although planting them will be a later operation. It is always well to have a little foreknowledge of a subject handy against the time of having to use it. Indeed every lover of plants should go about the garden with note-book in hand for jotting down memoranda for next season's planting use. There will be many lovely varieties new, perhaps, to him in his neighbors' gardens, which he will forget all about if he does not have recourse to some such method of a permanent reminder of what he would like to have in his own garden another season.

A S soon as some of the very early crops —lettuce, radishes and the like are out of the way, clear off and fork up the soil that bedded them, and lighten it, if the earth has become heavy, with leafmold and sand, covering the new bed with



Petunias may now be lifted and transplanted to fill borders along informal paths

a two-inch layer of sifted soil. Seeds of hardy Poppies and other perennials, and biennials may then be sown. As soon as the plants reach the early budding stage they must be thinned out to give each remaining seedling plenty of room for growth. Then when frost-time approaches the plants may be covered with a mulch of coarse stable litter.

J APANESE Hop, Morning Glory, Poppy, Portulaca, Calendula and Nicotiana are annuals that will resow themselves, a fact that should be borne in mind when beginning to plan for fall garden operations.

One way of keeping moist the soil around growing plants during times of drought is to spread freshly cut lawn grass around the base of each plant.

As fast as you find suckers forming on fruit trees remove them at once.

If you cut all the faded blossoms from your Pansy bed and give the plants liquid manure every week they will continue to produce lovely flowers all summer.

Be on the watch for ripening wildflower seeds. They may be planted in light, rich loamy earth later.

Keep Sweet Peas, Marigolds and other flowering annuals picked, for their plants will soon cease to bloom if allowed to go to seed.

You may have dwarf Asters for late bloom in window boxes for the autumn if seed of these are sown now.

Harvest early vegetables and rework and replant soil for late crops.

Plant Artichokes during the middle of the month.

Keep your flowering plants such as Chrysanthemums, Cosmos and Dahlias to a compact bushy growth by "pinching." Evergreen Porte Cochère Screen W^E have an oval grass bed extending directly from the wall of our portecochère into the driveway. We should like some suggestion for shrubbery there.

Try grouping plants of *Thuya occiden*talis, var. globosa around a specimen of *Retinispora squarrosa* in the center. It will make an effective permanent setting against the outer side of the portecochère.

Porch Vines for North Exposure

IT is sometimes difficult to find vines that thrive when planted in a northern exposure to cover porch pillars. Therefore the following species are recommended as solving the problem of a suitable porch plant in such positions: English Ivy (Hedera Helix), Hop (Humulus Lupulus), Thorn (Crataegus Lelondi), Honeysuckle (Lonicera Japonica var. Halliana, and also (Adlumia cirrhosa), and Clematis, (Clematis Virginiana).



A brick stable yard enclosure has been made attractive as here shown by wall-gardening



This shows what planting will do. It is the only garden spot for miles around near Maricopa in the Arizona desert

Wall-Planting

MANY gardens, especially those in the country, are often near, or bounded on at least one side by stone walls. Attractive wall-planting has, therefore, become an important consideration in gardening, especially with amateurs. There are many devices by which wall-gardening is facilitated, such as the fastening of "pockets," pots, etc., against the side of walls, in-setting alcove-like boxes, and again planting in crevices. SUNNY WALLS may be made beautiful with Lobelia, Ivyleaved Pelargonium, Petunias, Heliotrope and Tropæolum Lobii, to mention a few sun-loving plants. In watering any plants especially exposed to the sun, use lukewarm water instead of chilling them with cold douches. SHADED WALLS will be the place for ferns, Begonias, Saxifrage (S. sarmentosa), trailing Campanula (fragilis garganica), Lysimachia Nummularia, etc., while at least two roses, the lovely "Gloire de Dijon" and the "William Allen Richardson" will thrive on the shaded wall, east or west, if not exposed to high and cold winds. It is worth while turning your attention to the matter of plants for your wall-gardens, for the subject is more than a passing fad, and wall-gardening ought everywhere to be encouraged.

Plant-Leaves Turning Brown

L AST season we had more or less trouble in our garden with Phlox and certain other plants, the leaves of which turned brown and began dying from the base of the plants up, although the blossoms looked fairly well. I could not seem to find out what was the trouble and this year I would like to know what to do in time to prevent a recurrence of this sort.

Undoubtedly there is something wrong with the soil in which the plants you describe are grown. Try sprinkling a little lime around the roots, pricking it into the soil slightly. Should this fail plants may be watered now and then with a solution of one ounce of sulphate of iron to a gallon of water.

Garden Labels

A NEAT home garden is made much more interesting when the various plants, especially those that may be un-

HOUSE AND GARDEN

common, or new in variety, are labelled with the common name, the botanical name and the variety. Labels for this purpose may be obtained from any dealer in garden supplies. They are to be had in a variety of forms, both wood and metal, for stakedriving, or for attaching loose. One of the most satisfactory forms of labels is that of the stake-label, a label attached to a thin wooden or metal rod, permitting the plant-name to be read without having to stoop over to see it.

A ^S Dahlias produce their best blossoms in August it is well, if buds appear in July, to pinch them off when starting. This will enable the Dahlia plants to perfect their blossoms later.

Border Plants for a Lake Shore

W HAT plants do you suggest for beautifying the border of a little lake on which our country home ground touches? I have planted Iris, the blue variety, and would like to experiment further this season and next. M. L. R.


Sweet Flag (Acorus Calamus), and the variegated form (A. gramineus var. variegatus) will be good additions for foliage. Then the rose-colored Milkweed (Asclepias incarnata), Purple Loosestrife (Lythrum Salicaria), Yellow Flag (Iris Pseudacorus), Swamp Pink (Helonias bullata), Swamp Mallow (Hibiscus Moscheutos), Swamp Aster (A. prenanthorides), are suggested for color, and also the low-growing Marsh Marigold (Caltha palustris). These plants may be obtained from nurseries that make a specialty of aquatic stock for all situations.



Beds of Portulaca withstand sun and drought and may be of indifferent soil

Portulaca for Dry Gardens

THE gem-like brilliancy of the little flowers of the Portulaca is not surpassed by any other annual of low growth. Unfortunately, popular as it was in the gardens of our great-grandmothers, we seldom see Portulaca in the gardens of to-day. And yet there is scarcely a better dry-weather plant for flat bedding, carpeting, and to fill out gaps in walls and for rockwork in general. Its foliage is succulent and a soft green, while the red, white, yellow, and pink flowers, like miniature Wild Roses, produce a wealth of gorgeous bloom. It is a good plant to sow in July, for its seed does not germinate until hot weather. Indeed, ignorance of this fact has often led garden beginners to believe it was not coming up at all. It can be transplanted in full flower.



This is the way an up-to-date vegetable garden should look, no matter how small a plot is given to it. The kitchen-garden should always be as neat as the flower-garden

44



The Process of Layering

THE beginner quite naturally looks upon seed as the origin of plant life -and it of course is. But Nature does not limit herself to seed alone for plant propagation; indeed she behaves with some things as if she expected almost their every effort in the struggle for existence to be thwarted. These are the things which we commonly speak of as spreading from the roots or from suckers and stolons; and it is this determination in every bit of branch or root to live and grow which makes the process known as layering possible. This is the simplest means other than sowing seed at the gardener's disposal for increasing the numbers of any given specimen; and being a perfectly natural method of reproduction the most inexperienced are practically certain of success with it.

PROPAGATING TRUE TO TYPE

It shares in two advantages, too, along with propagation by cuttings and by grafting, over seedage. The first is the certainty of its always preserving the identity of a species or a variety; seedlings do not always "run true," but play curious pranks sometimes, strongly suggestive of those unruly human offspring in whom litle resemblance to either parent or any known ancestor can be traced—those profligates or geniuses, as the case may be, who startle their relations and sometimes stir the world.

This does not happen commonly, to be sure, with the plants ordinarily dwelling in a garden, but there are innumerable things with which it does happen occasionally—usually highly bred varieties and some with which it invariably occurs and which therefore positively cannot be actually reproduced from seed.

The second advantage which plants produced by layering have is a curious anomaly of youth and maturity combined —for a plant produced by layering is as old as the parent plant in one sense, yet as young as its own newly formed roots and independent life in another. And in this combination there seems to dwell all the lusty vigor of youthful growth and the luxuriant productiveness of maturity.

An absurd snowball (Viburnum opulus, sterilis), not more than eight inches high, which I once saw growing in a botanic nursery and proudly bearing two enormous trusses of the familiar, closely packed tiny blossoms, brought this fact home as nothing before it ever had, for ordinarily a plant that size would be only

a seedling of a year's growth, at least two

or three years removed from even the most

HOUSE AND GARDEN

precocious attempt at producing blossoms. FAMILIAR EXAMPLES

Nature makes use of the process of layering in many species. The sweet trailing arbutus of the woods is one example, the noxious poison ivy is another; the strawberry of garden and field, the tomato and the grape or berry canes lying along the ground are more familiar ones perhaps, the former indeed being regular walking plants, journeying along from season to season by means of their "runners," which creep out and root to form new plants. The grape or berry canes root at the nodes of the stems without any especial appendage from which roots descend.

The operation depends of course on the tendency of plants to produce roots from what is called the "cambium zone," or layer, of their stems—that is, the layer of tender tissue between their bark and the wood, along which the nutritive juices flow. And as all roots are produced by stems ordinarily—not stems by roots this tendency is not in the least remarkable, though it may seem so from our habit of putting the cart before the horse and thinking of the roots as giving rise to stems. Given half a chance most stems will strike root—layering is the "half a chance."

Anywhere along a stem a root may appear, but the most favorable place to invite such appearance is at the nodes, just as at this point growth of a branch above ground may be most confidently expected.

TWO BLADES WHERE ONE GREW

Young branches are chosen usually because they are more pliable and easily bent down and they may be removed from the parent plant when they have rooted, without affecting it. The season of greatest activity is most favorable to the speedy rooting of layered stems, so of course spring or early summer is to be chosen for the work.

There are, generally speaking, four methods or forms of layering, though some differences in detail bring the number to double this—but they are all modifications of or developments of the one idea, which is to cover a node in a stem with earth.

Roots tend eternally away from the light and towards moisture, hence they must have earth to bury themselves, where the one is excluded and the other conserved. The little pile of earth over a stem is all the encouragement they need and the activity commences usually at once.

To "layer" a vine or more or less pros-

trate growing shrub, lay a branch or cane of the previous season's growth-unless otherwise specified-down along a shallow trench and cover it at intervals of four or five inches, over a node, leaving a node or two between each covered space so that shoots may rise as well as roots descend. When these shoots have made a good start fill in the uncovered spaces up to and around them, until they have the appearance of separate little plants growing from the ground, but do not sever them from the parent plant until late fall or in the spring. The time of course depends on when the branch is laid down and also upon the plant's ability to root quickly. Some things must be left undisturbed much longer than others.

Serpentine layering is advocated by many, as it is supposed to induce a more even flow of sap and therefore a correspondingly even distribution of roots along the layered stem. It is the same as the simple layering just described except that the stem is bent above the ground at the uncovered spaces, while the portions to be covered are curved down beneath it, the "serpentine" form being repeated to the end of the branch where the tip finally is turned down into the earth. As the tendency of sap is to flow to the end of branches and make there the strongest growth, it is not unlikely that there is an advantage in thus intercepting it by curves, though some do not think it worth while. Quick growing vines seem to respond to it very satisfactorily, however; and it is worth trying on the season's growth of a Clematis or Wistaria.

A single plant of Honeysuckle, or almost any hardv vine, may be carried the length of a wall or fence by simply burying each season's longest branches either in the serpentine layer or the simple form, and going on each season from where the last left off. In such a situation the plants springing from the layered sections do not need to be severed and transplanted for they are already in the situation where they are wanted.

LAYERING SHRUBS AND TREES

With shrubs or trees branches must of course be bent down to reach the earth. Usually they are held in place by a forked stick driven firmly over them; then the end of the branch is turned up abruptly so that the tip stands erect out of the ground where it is held by tying it to a stake. The bark will be ruptured by the sharp bend underground, and this is usually enough of an obstruction in the flow of nutriment to induce roots to put forth in search of more; but lest it should not be, a cleft may be made in the branch, near a node. from below up and not through more than a third of the total thickness. Sometimes a ring of bark is removed entirely around the stem, but this is not necessary ordinarily. It is well to do it, however, with plants having exceptionally hard, thick bark.

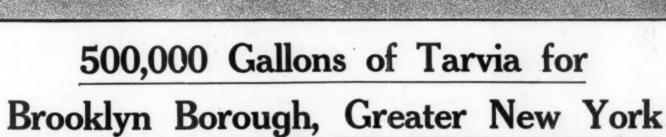
(Continued on page 51.)

JULY, 1910

JULY, 1910.

HOUSE AND GARDEN

Preserves Roads Prevents Dust~



The above photograph shows Cropsey Avenue, Brooklyn, where the first experimental tarvia work in Greater New York was done several years ago.

The results were so satisfactory that the authorities have been using more and more Tarvia each year, culminating in the huge 1910 order for 500,000 gallons.

Tarvia solves the vexing problems of road maintenance on suburb, state and county roads where the development of property does not justify brick, sheet asphalt or wood block pavement, yet where the traffic is too heavy for ordinary macadam.

Formerly there has been no middle ground, and the

macadam was either maintained at great expense or allowed to rapidly disintegrate.

Tarviating solves the problem.

It gives to macadam a slight plasticity so that it does not break up even under automobile traffic.

The surface is clean, smooth, durable and dustless. Tarvia greatly extends the life of the macadam and reduces maintenance costs so materially that frequently the entire expense of the treatment is saved.

Our illustrated booklet just issued, entitled "Good Roads—How to Build, Preserve and Make Them Dustless," will be mailed free on request to nearest office.

BARRETT MANUFACTURING COMPANY

Chicago Philadelphia Boston Cleveland Cincinnati St. Louis Pittsburg Kansas City New Orleans Minneapolis London, Eng. 45

In writing to advertisers please mention House and Garden.

JULY, 1910

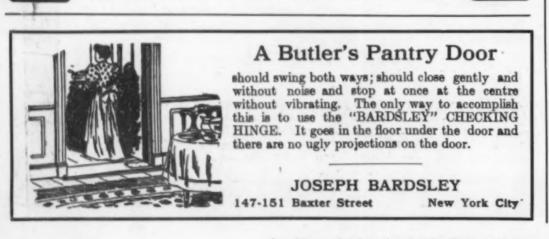
MOTT'S PLUMBING

MONG the well-informed, the use of shower and needle baths is no longer considered a matter of mere Summer comfort. The tonic effect of this form of bathing is now recognized as necessary to all-year-round healthfulness. We make every necessary fixture from the simplest hand-spray to complete combinations for special shower rooms. We are also prepared to furnish complete hydrotherapeutic equipments for residences or hospitals.

MODERN PLUMBING

When planning bathroom equipment, send for our booklet, "Modern Plumbing," which shows the most advanced fixtures in Imperial and Vitreous Porcelain and Porcelain Enameled Iron Ware. There are 24 illustrations of model bathrooms ranging in cost from \$85 to \$3,000. Full description of each fixture is given, with general information regarding decoration and tiling. Sent on receipt of four cents to cover postage.

> BRANCHES Boston, Chicago, Philadelphia, Pittsburgh, Detroit, Minneapolis, Washington, St. Louis, New Orleans, San Francisco, San Antonio, Atlanta, Scattle and Indianapolis. CANADA: 83 Bleury St., Montreal



19:0

TO MAKE SURE THAT YOU ARE GETTING GENUINE MOTT

WARE, LOOK FOR THE MOTT LABEL ON EACH PIECE

In writing to advertisers please mention House and GARDEN.

Landscape Gardening with Bush-Hook and Pick

(Continued from page 28.)

the larger pasture and spring below. He now aids in keeping the paths open and the bushes near them within modest bounds and gives a spot of light to many of our landscape pictures. Some of his paths have now been widened by removing intruding bushes and the less worthy young trees. At the end of the cart-path, a turn-around for teams was made by cutting through a mass of Golden-rod and Sumach, leaving, however, an effective border of gold and crimson. From here a path was made meandering to follow lines of least resistance out to the edge of the bluff, from which a broad view of village and valley can be seen. At a turn in the path a small White Birch log was thrown down. Anyone using the path must here pay attention to his footing and for a moment forgets to look ahead. When the obstruction is passed, he looks up and has a pleasant surprise in the picture of the valley church-spire and valley, now seen under the old Hemlocks at the edge of the bluff and framed in by the bushes at the sides of the pathway.

In picking flowers, one way of making an effective bouquet is to gather into the hand, picking one color by itself and then another. In this way one gets effective masses, but the different colors are not sharply separated and blend more or less, giving the bouquet unity in spite of the variety of color it contains. On the same principle, this piece of woodland is being developed. In one place, there was a grove of Pines, some old and full of character, some young and developing a soft beauty of their own out in full sunshine, and others spindling and crowded, while all were obscured by growths of Cedars and other saplings of no especial value. Enough of these last were removed to reveal the Pines as a unit and enough of the Pine saplings cut out to give the others a better chance for growth. The outlying Pines prevent any suggestion of a solid block of trees and lead off to blend the Pine grove with the Cedars and Junipers, which are characteristic trees of a neighboring region.

In another place, Oaks in a family group showed their glittering foliage, dark green in summer, and red-brown in autumn. They were obscured by clumps of small Birches. The bush - hook soon made poles and brush of these, and now the Oaks can in part develop branches clear to the ground and will show as a warm spot in the autumn landscape and make a background from certain points of view for the white stems of the larger Birches, which form a grove near-by.

Stakes were needed to aid in the planting of the fruit trees in the orchard, and the smooth round stems of the Birches were very attractive for the purpose. Instead, however, of making a clean sweep of whole clumps, the smaller sprouts were

46

Shower with Receptor

Needle Bath in Recess With Glass Doot

OVER EIGHTY YEARS OF SUPREMACY

THE

117

E

J. L. MOTT IRON WORKS

AVENUE AND SEVENTEENTH STREET W Y O R K C I T Y

taken from each clump, and from the rest the dead twigs were quickly removed with the bush-hook as high as it would reach. The stems, which were before nearly concealed by the twigs and small sprouts, were in that way brought out in full whiteness to contrast sharply with the Oaks and Hemlocks not far away.


At one place there is near the cliff a fairly level bench of land, which was covered with bushes and Cedars mixed with a few larger trees. Above the bench is the steep slope on which the Pines are growing. The lower level bench has now been cleared of nearly all of its tree growth, giving a place for picnics or later, perhaps, for tennis-court and garden. In this way the Pines on the slope are revealed and a comfortable and spacious resting place provided for those roaming over the tract.

On the upper terraces are two old Hemlocks whose branches drooping to the ground made an arbor, shady at all times, but with no outlook and somewhat breathless. Cutting out a hanging branch and a few small trees let in the air and gave a narrow outlook upon the level bench below and out to the distant valley and white farmhouse still farther down.

The point on the edge of the bluff, which juts out farthest into the valley and from which now the broadest view can be obtained, was entirely covered with a growth of small Poplars of very little value. A few hours' work with the bushhook reduced them to brush and sticks for the fireplace and revealed a panorama extending from north through west to south, and commanding village, valley, distant hills and a mountain in a neighboring state. A few hours more of work with bush-hook and pick developed an easy descent from this clearing to the terrace below and opened a vista framing in a picture of a near-by mountain showing itself over the Hemlocks by the brook.

In the lower part of the tract and nearer home, some things have been done in the way of improvement. The woodland paths leading from the pasture to the spring are pleasant places but not easy to reach from the house. To reach them it was necessary to leap the brooklet and then go somewhat roundabout. In the edge of the woods in the dell there was an old stone wall of round boulders. By moving a cartload or two of these and hauling a little clay, a curved dam, or causeway, was built across the stream. The ferns have already taken possession of parts of this and blended it with the wodland. One can now cross with dry feet and in a dignified manner to reach the paths beyond. The dam is bordered on one side by the little pool above it, and one may have the unusual pleasure of seeing wild Cinnamon Fern, Red Osiers, Golden Willows, Arrowhead and other bog plants close at hand while keeping his shoes dry. One may also hope sometime to see wild Azalia and Cardinal-Flower growing here in congenial soil and looking at home, although transplanted from

HOUSE AND GARDEN



47

As an accompaniment to chocolate or tea, or an adjunct to the dessert of a formal dinner, NABISCO Sugar Wafers are equally appropriate. Keep a few tins of these most delightful confections on hand —then you are prepared for any dessert emergency.

> In ten cent tins Also in twenty-five cent tins

NATIONAL BISCUIT COMPANY



In writing to advertisers please mention House and Garden.

a neighbor's meadow. Cutting out a few intruding bushes in the old paths improved them greatly, and newly made paths now lead from the pool through the region where the great masses of Maidenhair and interrupted fern luxuriate under the rocks on the north side of the hill, to the spring and the great grape-vine near the fence. The Spice-bush is so beautiful a shrub

that it should be more largely used. In early spring its gray twigs and branches cover themselves with a yellow haze of blossoms, followed by glossy dark green leaves and berries which turn to bright scarlet. The whole bush, bark, leaves and berries is pungent with a spicy odor. A long path bordered with them is very attractive, and it would seem as if they might serve a useful purpose in planting, especially as they grow well under the edge of a tree plantation.

One of the great pleasures in taking possession of a place like this is the continual succession of discoveries which may be made; the Laurel on the hillside, a Fir or Larch, which has seeded in from a neighboring "place," or the fact that the Columbines on the cliff are connected with those we know down near the bars by a straggling ragged ribbon of others all down the rugged hillside, where we never go except when our sluggish Sunday blood needs a little stirring.

The little Beech tree discovered down near the path may be our pride some day if we will give it room and sun, and the little White Pine, which looks so well in spring, that we call it a treasure as it shows fresh and green against the gray of the edge of the woods, must be attended to, if we do not wish it smothered by the brush that makes its location a question in summer.

Working in these ways, we hope to make the labor of a few spare hours or leisure days with these humble tools, develop into greater unity and effectiveness the beauties which nature has so freely given and add to the financial value more than enough to offset the little time taken from the labors of the farm and orchard.

Porch Pillows

(Continued from page 29.)

so thin as to require lining. Oriental cotton stuffs, with Batik decoration, are interesting and inexpensive, but difficult to procure, as Turkish or Armenian dealers prefer to import embroidered shirt waists rather than the more artistic products of their countrymen. Russian crash is suitable for outdoor use, and decorations in stencil are appropriate, applied with a home-made or Japanese stencil. Crash toweling in blue or red and white squares, is sometimes used for covers, with blue or red embroidery covering some of the squares, and used to tack the narrow strips together. Another material borrowed from the culinary department of the house is the German dish-cloth. Of heavy hand-woven cotton, creamy in color,

In writing to advertisers please mention House and GARDEN.

THE CRATTSMAN HOUSE". The show are both beautifully printed, and will be send and our Special Offer in particular. The show are done special Offer in particular. The show are both beautifully printed, and will be send the special our special Offer in particular. The show are been and or special offer in particular. The show are been and or special offer in particular. The show are been and or special offer in particular. The show are been and or special offer in particular. The show are been and or special offer in particular. The show are been and or special offer in particular. The craftsman for a Year S2.00 All FOR Any one of over 90 House Plans S2.00 All FO

SPEAR'S New Cooking Range New Warm Air Distributors Open Grates and Stoves for Wood and Coal Special Stoves for Laundry, Stable, Greenhouse, Etc. Steam and Hot Water Heating Systems

have only Spear's Heating and Cooking Appliances—the most modern, efficient, and economical

IN YOUR COUNTRY HOME.

Write to-day for further information and estimates. Hotels and Institutions receive special attention.

James Spear Stove and Heating Co. 1014-16 Market Street - Philadelphia, Pa.



48

Mercer Boller for Steam and Hot Water Heating

Our Heating Boilers and Radiators

are made for the home where the Architect and Owner demand uniform heat in all weather.

The efficiency of our apparatus makes this always possible.

MILLS SAFETY BOILERS

THE H. B. SMITH CO.

Factory, Westfield, Mass. 1225 Arch St., Philadelphia

Stanley's Ball-Bearing Hinges Nothing equals them for hanging doors either in Big Public Buildings or Private Dwellings Two will frequently take the place of three erdinary hinges, and their action is noisetess and perfect. *Made in Wrought Bronze and Steel.

THE STANLEY WORKS Myrtle Street, New Britain, Conn. New York Office: 79 Chambers Street JULY, 1910





Giving exteriors and floor plans of 24 Craftsman Houses costing to build from \$200 to \$9,000; we will also send free an interesting 32-page booklet. "THE CRAFTSMAN HOUSE"

the dish-cloths are decorated with peasant embroidery and their real vocation is unsuspected. Arras cloth is harmonious and agreeable in coloring but must be kept out of the sun if used for pillows, as it fades in a bright light. Appliqué decoration is suitable for this material, sometimes called Craftsman or Handcraft canvas. Monk's cloth, with its loose weave and heavy texture, is effective, and is decorated by weaving brightly colored tapes in and out through its meshes to form a primitive Indian-like design.

For seat cushions, to be used on porch steps, woven raffia is a dust proof cover-ing. The ends of the grass are left to form a fringe at the edges.

The old-fashioned rag carpet method of making old goods into new is often adopted for pillow covers, but new goods are usually employed. While the weaving is done by a professional worker, the cutting and sewing of strips is done at home.

Simple decorations, easily executed, are most satisfactory for porch use. If flower designs are used, they should be of extremely conventional character, as realistic forms may come into close competition with nature, to their disadvantage. The materials used are inexpensive. Mercerized cotton is employed for embroideries. Appliqué is done with scraps of material, and the use of Japanese stencils or wood blocks means only a triffing outlay.

As helps to the comfort of the modern porch, and adjuncts to a garden scheme, cushions and pillows play a small but important part in the outdoor life of the American family.

Bcok Reviews

[The Publishers of House and Garden will be glad to furnish any books desired by subscribers on receipt of publisher's price. Inquiries accompanied by stamp for reply will be answered immediately.]

Gardens Old and New. Edited by W. Avray Tipping, M. A. Sumptuously illustrated. Cloth, gilt top, Crown folio. New York: Charles Scribner's Sons, Importers. \$12 net.

The object of this magnificently illustrated volume is to depict the many-sided character of old and modern gardenage, and to indicate the possibilities that lie before possessors and planners of gardens.

Soil Fertility and Permanent Agriculture. By Cyril G. Hopkins, Ph.D. Illustrated. Cloth, 8vo, 653 pp. Boston and New York: Ginn and Company. \$2.75.

Professor Hopkins's book is written primarily for American landowners, who must either think and plan for the preservation of the land or allow its more extended ruin, and secondarily for other students of agriculture and economics, whether in the lecture-room and science laboratory.

HOUSE AND GARDEN

REECO WATER SYSTEM

(Water supplies installed complete and ready for use)

We do the work, you turn the faucet, Our system relieves a customer of every detail. We install any kind of water-supply complete and ready for use. No matter where you live, if it be near a well, a spring, or running brook, and you feel that you could enjoy some of those comforts and conveniences which a bath and running water give in a home, but are in



doubt as to the expense involved, write us and we will tell you exactly the cost, and in case you purchase, we will take complete charge of the work, relieving you of every detail of installation, thus giving you a water-supply all ready for the turning of the faucet. Our business life covers an experience of seventy years. During this period we have been able to adopt the best of such inventions and improvements as have from time to time become available, until our system of water-supply is the very best obtainable, being indorsed and in use by various departments of the U.S. Government and, to the number of over 40,000, is working in all countries throughout the world to-day. Our pumps are operated by electricity or hot air, as may best suit the location or convenience of the purchaser.

Write to our nearest office for catalogue K and let us tell you the cost of a water-supply all ready for use. **RIDER-ERICSSON ENGINE CO.**

35 Warren Street, New York 239 Franklin Street, Boston

40 Dearborn Street, Chicago 40 North 7th Street, Philadelphia 22 Pitt Street, Sydney, N. S. W.



The Owner of this Attractive House **Enjoys His Windows**

They're all casements hinged to swing out-tight in winter and catching all the breezes in summer.

breezes in summer. They're equipped with our famous Hold-fast Adjusters to operate and lock easily with one hand without disturbing screens, storm sash, curtains or Venetian blinds. Our free hand-book tells you all about up-to-date casements and our remarkable casement devices. Write **to-day** to the

CASEMENT HARDWARE COMPANY 154 Washington Street Chicago



In writing to advertisers please mention House and Garden.

JULY, 1910


This great book

of plans, elevations, specifications and estimates of Ideal Homes should be in the hands of every prospective home builder or home owner. The homes shown in this book are actual examples of homes already built, and the estimates of cost are taken from the exact figures and show just what you can do today with whatever appropriation you have allowed, from a \$1,600 bungalow to a \$10,000 house. This book besides offering many valuable suggestions and giving you a tangible basis from which to make your plans and arrange your appropriation, will be the means of saving you a good many dollars.

This great magazine

- "Ideal Homes" — the most beautifully printed magazine of its kind in America, for the home owner and home maker, brings to you every month fully illustrated articles for improving and beautifying the home — by the ablest editorial and contributing staff in America, covering every branch of home making from architecture, interior decoration and landscape gardening to definite instructions for doing much of the simpler work yourself. Every home owner and prospective home owner should take advantage of this offer. Send us your name, address and \$1.00 today.

> Smith Publishing Company 526 Atlantic Ave., Boston, Mass.





DEALHOMES

In writing to advertisers please mention House and GARDEN.

tory or in the business and social world. Who, for instance, is not vitally interested in the fact that the United States is now exporting, every year, for the comparatively paltry sum of five million dollars, a quantity of our most limited plant-food material which, if retained and used upon our own soils, would be worth a thousand million dollars to our children in the next generation of Americans?

The Ideal Garden. By H. H. Thomas. Illustrated with 16 colored plates and 96 halftones. Cloth, 16mo, gilt tops. Stamped in colors. 276 pp. London and New York: Cassell and Company, Ltd. \$2 net.

This book aims to show how a fabric may be raised that shall be worthy of the gardener's conception. Six months' work in the outdoor garden is passed in review, and an explanation is given of those practical details that seem chiefly to mystif/ the amateur. American garden lovers will find the pages of this handsome book containing much helpful suggestion.

Dogs and All About Them. By Robert Leighton. Illustrated. Color frontispiece. Cloth, 16mo, 344 pp. London and New York: Cassell and Company, Ltd.

A concise and practical hand-book on matters canine by a recognized English authority on the subject, and author of a previous work, "New Book of the Dog," whose expense has put it beyond the reach of those who will welcome this less costly volume.

Swimming. By Edwin Tenney Brewster. Illustrated. Cloth, 8vo, 95 pp. Boston and New York: Houghton Mifflin Co. \$1 net.

A helpful little hand-book of the whole art of swimming, treating adequately of speed-strokes and other matters not alone addressed to ambitious and muscular youth which has no fear of the water.

Seekers in Sicily. By Elizabeth Bisland and Anne Hoyt. Illustrated. Cloth, 12mo, 282 pp. New York: John Lane Company. \$1.50 net.

This is one of the most entertaining books that has ever been written about Sicily. Wit enlivens almost every page, and no humorous incident escapes the authors. Few books convey information with so bright a spirit. It is an ideal "steamer book."

Fungous Diseases of Plants. By Benjamin Minge Duggart. Illustrated. Cloth, 8vo, 508 pp. Boston and New York: Ginn & Co. \$2.00.

Professor Duggar's book is a substantial work of reference, presenting scientific information in an available form for those broadly interested in plant production or country-life.

Country Neighbors. By Alice Brown. Cloth, 12mo, 361 pp. Boston and New York: Houghton Mifflin Co. \$1.20 net.

Lovers of Miss Brown's other stories of New England life will find this new collection written in the same delightful vein.

HOUSE AND GARDEN

A Holiday With the Birds. By Jeanette Marks and Julia Moody. Illustrations by Chester A. Reed. Frontispiece in Color. Cloth, 16mo, 211 pp. New York: Harper & Brothers. 75 cents net.

This is the story of three children who go swimming, picknicking, berrying, sail-ing, motor-boating, breakfasting out-ofdoors, and on all such jolly romps, on which occasions they see the birds and learn their habits with the help their elders give them. It is a good way to present nature-study to a child.

Greek Lands and Letters. By F. G. and A. C. E. Allinson. Illustrated. Cloth, 8vo, pp. Boston: Moughton Mifflin Co. \$2.50

With this book in hand there would scarcely be a spot in all Greece where the traveler would not know just how he ought to feel and why, for the entertaining writers have presented in this volume matter of the greatest interest to the stayat-homes as well as to the have-beentheres.

Mr. Carteret and Others. By David Gray. Illustrated. Cloth, 16mo, 218 pp. New York: The Century Co. \$1 net.

Here is a new book of "Gallops" stories by David Gray, and like the author's previous book, they touch on sport of various kinds. Mr. Gray's characters are delightful creations.


The Process of Layering

(Continued from page 44)

Stool or mound layers requires a little longer time, as they must have due preparation. The shrub from which new plants are to be produced is pruned back severely in the spring-"headed in" to nothing but low, short stubs, to induce a free growth of sprouts. When these strong young shoots are well grown-usually by the middle of summer-a mound of earth is piled entirely over the old plant and brought up some distance on the stems of the young shoots. This induces them to root freely, and by another spring they are ready to be dug up, separated and planted as individuals.

Air layering is simply an adaptation of the process to branches which, for one reason or another, cannot be bent down to the ground. It consists in applying earth to a stem that has been cleft as already described, or girdled, by means of a divided pot holding earth clasped around it and held in place by binding. Sphagnum moss is wrapped around the whole to retain moisture, and the pot is supported in its unnatural position by a stand of stakes, if the work is being done out-ofdoors. Inside in a conservatory or greenhouse, where the air is constantly moist, a paper pot enclosing the sphagnum alone may be used.

Tip lavering is exactly what the name implies-the laying down of a tip alone which, bent to the earth, is buried for a



Suds-Maker

51

Just send your name and address together with the name and address of your local plumber and we will forward by express prepaid one **RICHMOND** Suds-Maker. Use it ten days—then if you think you can spare it, return it at our expense. This is your chance to learn about the greatest convenience, money and time saver you can install in your kitchen. Write today. THE MCCRUM-HOWELL CO. New York, N. Y. 265 Terminal Building

OWCRA is up-to date in every particular and far excels reed or rattan fur-

niture in its beauty, fine workmanship and durability. Send direct to our factory for catalog of 150 designs and prices.

We are the only manufacturers of Willow Furniture whose advertisement appears in this magazine.

THE WILLOWCRAFT SHOPS North Cambridge, Mass



Strokum Stops Caterpillars

DIND it around your D trees. Stop the third crop of caterpillars from crawling up. It is the most destructive crop of all.

Box C

Caterpillars or tussock moths cannot crawl under, and won't crawl over Strokum. The only banding substance that does the work and lasts



an entire season. It is not unsightly. Guaranteed not to harm the trees. Anyone can put it on.

Send \$3.00 at once for a sample package of fifteen pounds, which is enough to band fifteen trees, three feet around. Express paid east cf the Mississippi; 50c. extra west of it.

> Send for our illustrated booklet.

George Stratford Oakum Co. 166 Cornelison Avenue, Jersey City, N. J.

In writing to advertisers please mention House and Garden.

Try This RICHMOND

You simply turn the faucet and The RICHMOND Suds-Maker delivers thick, hot suds. It does not in any way interfere with the hot water faucet and can be easily attached to it. It gives you instead, two faucets— one for clean, hot water—the other for thick, hot suds.

52

First impressions are most important. As you enter the door a Wood Mantel

in the hall, with a cheerful fire to bid you welcome, creates at once a favorable impression of the house and its owner. Here is one of many WOOD MANTELS appropriate for a hall. No room is complete without a mantel—and Wood Mantels are made that harmonize with every room. Many suggestions and illustrations will be found in the booklet

Why Wood Mantels?

which we will gladly send to any one thinking of building, remodeling or decorating. Address

Wood Mantel Manufacturers' Association H. T. Bennett, Secretary Room 1225, State Life Bidg., INDIANAPOLIS, IND.



HOUSE AND GARDEN

few inches. Branches which will not bend enough to be forked down and turned back up, may sometimes be rooted by tip layering, and thus save a resort to the more troublesome air layering.

Now is the time to do this work, and a few of those common shrubs which respond most readily to this process and are therefore the best for the beginner to work with, are listed below. The method to be followed with each is practically the same; three to four inches is deep enough to cover the stems in all cases:

Calycanthus — Carolina all-spice or sweet shrub: Simple layering; put down in summer, sever in late autumn.

Daphne-Garland flower: Simple layering; put down in summer, do not sever 'till following spring.

Forsythia: Simple, serpentine or tip; put down in summer, sever late autumn; tips will root where they strike the ground.

Philadelphus—Syringa: Simple layering; put down in summer, sever in late autumn.

Ribes—Flowering currant: Mound lavering according to directions; sever in following spring.

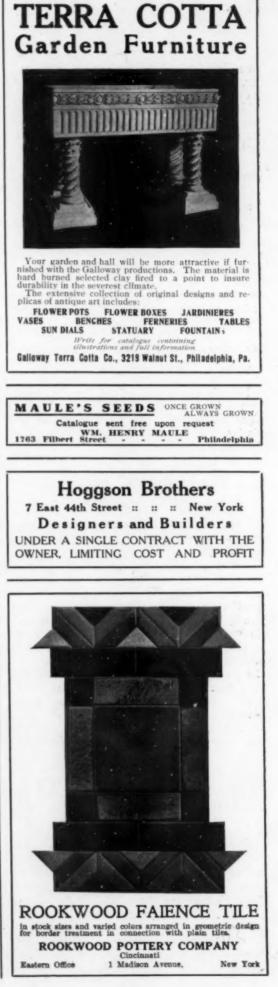
Road Making on the Country Place

(Continued from page 31)

ing from pitch and creosote to disinfectants, paints and beautiful dyes, furnishes a dense black bitumen which is weatherproof, adhesive and cheap. When the engineer has spread down his broken stone and rolled it into true contour, he heats the viscid tar till it becomes a fluid and flushes a heavy coat of it over the stone. Before it cools and hardens the top layer of fine stone chips is spread and rolled into the pitchy bed. The tar cools and the stone is thus gripped firmly in a viscid matrix. The plasticity of this ma-trix permits this surface to yield slightly instead of pulverizing. It loks like sheet asphalt and is dustless in the same sense that asphalt is. Its plastic softness is revealed by the difference in sound when a horse is driven over it. The sharp metallic ring of the hoofs on ordinary macadam is deadened to a velvety thud on the tarimpregnated surface.

Simple as it is, this process of making automobile-proof roads was learned only by long and costly experiment dating from work that began at Nice ten years ago. The French engineers worked it out to a point where they had abandoned all other forms of dust prevention and developed a new industry with special machinery for tar spreading before the American engineers took it up in 1904. To Montclair, New Jersey, falls the honor of having first developed the process thoroughly in this country. Other towns and cities followed suit, and there are now many localities, especially suburbs of large cities, where the dust problem is especially vexing, that have adopted the policy of build-

In writing to advertisers please mention House and Garden.



JULY, 1910.

HOUSE AND GARDEN

ing nothing but tar-treated roads; plain macadam being considered uneconomical.

The coming of the new type of road means much to residents along the great automobile highways. Many a pretty suburban cottage has depreciated in value on account of the increasing dust nuisance. Many a lawn that was once the pride of its owner has been neglected because it was no longer possible to get satisfaction from it. Far from being a benefit, the presence of an old-fashioned macadam thoroughfare has been in the past few years a costly nuisance to many a property owner. The new type of road will go far to restore original values and at the same time it will dispose of much of the present prejudice against the automobile.

Making a Water-Garden

(Continued from page 28)

common white Pond Lily in form and varying from five to ten inches in diameter. Like the Egyptian Lotus this variety is a rapid grower and throws out stocky horizontal rhizomes which have a tendency to circle around the edge of a pool, crowding the Nymphæas and other floating Lilies into the center and effectually concealing them from view by means of their tall foliage. For this reason it is always advisable to plant Lotus in a pool by itself, or at least to take the precaution of walling off a portion of the pond where it may grow without interfering with other aquatic plants.

Among the more tender species of Lily, nothing is lovelier than the Zanzibars. These are surprisingly easy of culture and their beauty amply compensates one for the winter care which they require. Since they cannot be allowed to remain out-ofdoors after the frost comes, it is best to plant them in tubs, allowing three or four plants to one tub for the first season and later dividing them as they mature. If arranged in this way the Lilies can be readily lifted from the water in the autumn and removed to a warm cellar to be stored until spring. Zanzibariensis rosea is a pink Lily of delicate coloring and delightful fragrance, while Zanzibariensis azure produces magnificent sky-blue blossoms. Although usually small the first season, these Lilies frequently measure from six to ten inches in diameter when the plants have reached maturity.

The queen of all Water Lilies is undoubtedly the magnificent Victoria regia, which is a native of the rivers and streams of Brazil. This wonderful plant produces gigantic blossoms of unsurpassed splendor when left unmolested in its South American haunts, but it does not take kindly to our colder northern climate. It is a hopeless task to undertake growing this tropical beauty in an outdoor pool, for without artificial heat beneath the tank it will seldom thrive. Furthermore, even under favorable circumstances, it is a costly experiment which the amateur will do well



53

This is the Cover of a Book

intended for the owner of a home already built or now building, to prove that the use of tile in a bathroom is not only attractive but also necessary. Tile is the sanitary and inexpensive covering for the walls and floor of the bathroom. This book "Tile for the Bathroom," will be sent free.

Also these other books if you are interested: "Tiles on the Porch Floor," "Tiles for Fireplaces," "Tiles for the Kitchen and Laundry."

THE ASSOCIATED TILE MANUFACTURERS, Room 2, Reeves Bldg., BEAVER FALLS, PA.



In writing to advertisers please mention House and Garden.

GARDEN FURNITURE Copied from Italian Models and adapted to American Gardens IN MARBLE,

STONE AND ITALIAN STONE For a short time only our best designs in

> VASES SUN DIALS FLOWER BOXES, BENCHES AND STATUARY

at 50 % discount

Send for Illustrated Catalogue of 600 designs of Garden and Hall Furniture, and make selections for your ecial needs.

THE ERKINS STUDIOS 312 MADISON AVENUE, NEW YORK CARRARA, ITALY



Furniture For the Summer Home Nothing more durable, inexpensive or comfortable. Every

piece absolutely guaranteed. Adaptable for Yachta and Launches

WICKER-CRAFT CO. NEWBURGH, N.Y.



to leave to a more experienced florist, while he devotes his own time and energies to the more hardy varieties of Water Lilies.

HOUSE AND GARDEN

Blending Architecture and Nature by Planting

(Continued from page 24)

Finally, it is worthy of note that, while vines are indispensable to the great place no matter how much other planting it may boast, they are also the one thing which the tiniest scrap of land will support-they are the material par excellence which will furnish the greatest possible results in the least possible space. Roothold is practi-cally all the ground that they require, consequently the most restricted area may accommodate one or two. No wall or fence, even in the heart of the largest city, need ever be bare of some sort of restful green. They are the one thing adapted to every place with positively no restrictions.

Southern Garden Notes for July

ву А. В. МсКач

Professor of Horticulture, Agricultural College, Mississippi

AS February is the Southern season for starting quite a list of vegetables for spring and early summer harvest, so July may be regarded as the "turn of the year," or the time when the Southern gardener must busy himself with preparing the soil and planting for fall and early winter gathering. Before the advent of July early plant-

ings of such vegetables as onions, turnips, English peas, cabbage, Irish potatoes and, perhaps, bush beans and sweet corn, have been harvested, and the soil occupied by these crops has been prepared for other plantings


With weather conditions during midsummer differing widely from those prevailing during February and March, methods of planting and treating garden crops started in July must, in many cases, differ materially from those practiced with these same crops planted in early spring. The warmest, dryest soil was selected for the spring crop of potatoes; and, to facilitate prompt drainage and a higher soil temperature, planting was done in slightly ele-vated rows. A cool, well-drained, moist soil, such as is found in alluvial valleys, is best for the fall crop. To properly pre-pare even the best soil for this second crop it is necessary to plow, harrow, replow and re-harrow several times before planting in order to get the best mechanical condition for the conservation of moisture. So important is this matter of thorough preparation of soil for the fall crop of potatoes, and most other vegetables planted during midsummer, that it is better, when necessary, to defer planting several weeks. Should it become necessary to plant potatoes as late as August

In writing to advertisers please mention House and Garden.



JULY, 1910

AMERICAN" PRESSED METAL SASH PULLEYS



The only electrically welded line of its kind : strong and dependable. Wide variety of mcdels and finishes, plain axle, roller and ball bearings. Rust proof and every pulley guaranteed. Combination groove, suits either sash cord or

Send for descriptive catalog and price list and samples

THE AMERICAN PULLEY CO. MAIN OFFICE & WORKS PHILADELPHIA, U.S.A. Chicago Branch, 124 S.Clinton St.

54

HOUSE AND GARDEN

1st to the 1oth (the best crop of potatoes the writer ever grew was planted August 15th and harvested November 15th), it is well to sprout the seed potatoes, if the eyes have not started well, before planting. This is done by spreading the pota-toes in a cool, shady place and keeping covered with moist earth or other like material for two or three weeks. Plant on a level or, if in well drained land, in furrows, firming the soil well over the seed potatoes. The soil thus prepared and planted, little remains to be done until harvest.

Cabbage seed drilled in rows where crop is to be grown in the latter part of July should begin to head early in Octo-No better time than the latter half ber. of July to plant melons, cucumbers, squash, table corn, okra, and practically the whole list of short-lived vegetables such as beans and turnips.

With fertile soil properly prepared and plenty of water judiciously applied, our fall and early winter garden, in point of variety, quality and yield, often equals and, sometimes excels, that of spring and summer. During the rainy period, which usually comes in July and lasts from ten days to two weeks, no oportunity should be lost to put garden soil in ideal condition for the crops which are to occupy it for the balance of the season. Lose this opportunity and it may be best to abandon the garden until the time to begin operations for the succeeding spring.

Shingle Roofs

N laying shingles there are a few points to be observed. Use galvanized iron nails and always use two nails to a shingle-three in cases of wide shingles. Break joints by at least one inch-more if possible, and do not make a joint over a nailhead. Lay no whole shingles wider than eight inches. If wider, split or mark deeply with the hatchet so as to break joints and also to eliminate the danger of chance breakage; then nail as two shingles. It is better to bend the shingle first to see if it develops a weak place-such is the natural place to sever When it is advisable to keep one edge it. of a shingle at a fixed point, nail that edge only-shingles shrink and expand as long as there is any life left in the wood. If shingles are damp when aid they should be laid fairly close; if dry, the joints should be slightly open to allow for swelling when wet. A dry shingle laid tight will swell and buckle when wet, and such things are not good for a roof. C. E. H.

Palatable Poison

F powdered sugar is added to borax the roaches you wish to destroy will more readily feed on it. Do not add too much of the sugar. A small amount is all that is necessary. C. K. F.



Hicks Trees for August Planting There are also 800 Red Cedars from 10 to 28 feet high, that are ideal for landscape effects or as all year round

Every one of the evergreen family can transplanted with success during last of July through August. In doing such planting r your other trees are in full foliage so you can tell exactly where the Spruce, Pines, Hemlocks, Firs, Cedars, or Arbor Vitae can be placed to best ad-vantage, either for effects or as screens. We here an unsuelly fame lot of all

We have an unusually fine lot of all these trees in our Nursery now-quite the finest of any year yet. In the small-er ones, there are, for example: 40,000 White Spruce that are five years old and one to three feet high. You can buy these in goodly numbers for a surprisingly low sum for their kind.

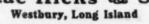


The special advantage you have in curing your trees of all kinds from us, that you can buy them small if you ant to, or the fine big specimens that ive you an immediate result with all be discouragingly long, "grow up wait" of out ft out.

55

To further convince you of the su-periority of our tree growing and hand-ling methods, send for our new catalog, "Hicks Trees." It is an untechnical, readable, likable sort of catalog filled with illustrations that are out of the

Isaac Hicks @ Son





In writing to advertisers please mention House and Garden.



JULY, 1910



Lined with Cabot's Sheathing Quilt and Stained with Cabot's Shingle Stains. Robert C. Spencer, Jr., Architect, Chicago.

Cabot's Shingle Stains

HOUSES

BARNS

SHEDS

FENCES

STABLES

and all exterior wood-work, especially shingles. They are softer and richer in color, easier and quicker to apply, wear better, look better, and are fifty per cent. cheaper than paint. Creosote, the chief ingredient, is the best wood preservative known.

Samples of Stained Wood, with Chart of Color Combinations, sent on application

"Quilt"-The Warmest Sheathing

350 Dearborn Ave., Chicago

NOT a mere felt or paper, but a matted lining that keeps out the cold as a bird's feathers do. Incomparably warmer than building papers, and warmer and cheaper than back-plaster. Costs less than 1c. a foot. Keeps warm rooms warm and cool rooms cool. "It is cheaper to build warm houses than to heat cold ones."

SAMUEL CABOT, Inc., Boston, Mass.

Agents at all Central Points



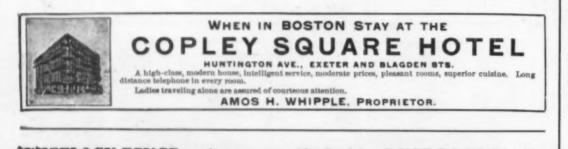
Send for a sample and catalogue (free) of Cabot's Sheathing Quilt

"If a man can write a better book, preach a better sermon, or make a better rat-trap than his neighbor; though hebuild his house in the woods, the world will make a beaten path to his door"_EMERSON

Established 1844

1133 Broadway, N. Y.

FRENCH'S CROWN PAINT "Quality and Economy" SAMUEL H. FRENCH @ CO. Paint and Varaish Manufacturers PHILADELPHIA, U. S. A.





WHEELOCK "RUST PROOF" FENCE CO., Office, Slater Bldg., WORCESTER, MASS. Factory, Clinton, Mass.

In writing to advertisers please mention House and Garden.

A Shrubbery Group of Wild Things

(Continued from page 16)

glossy leaves the next spring, it was beautiful.

The beautiful wild white Clematis (Clematis Virginiana) grew rampant along a pasture fence, and a Wild Grape was traced by the scent of its blossoms to the side of a spring, where a White Birch (Betula populifolia) proved irresistible, and in the fall almost undigable, because its roots were given to twisting themselves around the roots of everything else within reach. But its beauty, when the planting was finally made, compensated for the work.

Wild Roses, you may be sure, had their place—half a dozen of them, and marked stakes were driven where clumps of especially good perennial herbaceous plants were to be found—dainty pink, spreading Dogbane, gorgeous Black-eyed Susans and Golden-rod of several different varieties, and seeds were gathered and planted as soon as gathered, for most of the wild flowers need parts of two seasons to get started.

When the autumn came, all these shrubs were transplanted. There is always the danger that someone else has been prompted by the tags and stakes to appropriate your discoveries, and unless you have kept some sort of a memorandum you are apt to forget some of them yourself. The consolation is that there are always more shrubs to be had at the same price. In planting, the earth around the roots of the shrubs was kept loose and damp, each plant as it was taken up had been cut back just one-half, and, in a couple of years, the east end was decked in luxurious foliage worthy of a stately park, and each shrub brought forth, not alone its natural blossoms, but a bouquet of reminiscences that, to those concerned, were fully as delightful as the flowers themselves

Hiding Gaunt Rose Stems.

WHEN the amateur gardener strolls among his Roses he will, perhaps, wonder that Nature should order so many gaunt bare stems under the blessing of luxuriant blossoming. As a matter of fact (and of course anyone who knows anything about Roses at all knows that), Nature has ordered nothing of the sort. It is man's doing, with his propensity for grafting Roses on other plant-stems, a necessity it is true, but one which his ingenuity, in turn, will require to be meet to cover up the bareness that one may feel called upon to complain of. Now the Honeysuckle solves the problem in certain gardens. It is often safe as a vine to clamber upon the base stems of such lovely Roses as the "Frau Karl Druschki." For such purpose Lonicera fuchsoides is one of the best Honeysuckles. It should be kept in bounds by pruning, and an

. 56

JULY, 1910



-A Building Manual-

If homebuilding has any appeal to you—if you have in prospect building operations of any description - you simply must not be without the


Great January 1910 Building Number of House and Garden

50 Pages of Distinctive Homes—Colonial Half Timber— Cement — Remodeled Farmhouses—Bungalows—Summer Camps.

A limited number of this superb issue are on hand. Write for a copy and see if it doesn't crystalize your ideas.

Sent by return mail on receipt of 25 cents.

McBRIDE, WINSTON & CO. 449 Fourth Avenue, New York



HOUSE AND GARDEN

abundant blossoming and proper low growth may be assured if the tops are stopped and lateral growths well spurred. The tall tree-stemmed Roses will seem less bare in the garden if the lovely Wichuraiana Roses, "*Elsie Robichon*," "*Alberic Barbier*" and others are used as a covering, and the Petunia also lends itself excellently to this end.

Fertilizer for Ferns.

ONE of the best fertilizers for the Maidenhair Fern and for other ferns is nitrate of soda dissolved in the water that is fed to them. If your ferns are small or weak do not make the proportion of nitrate more than one-quarter of ounce to the gallon, but large plants and those of vigorous growth should be watered with a solution in proportion of one-half an ounce of nitrate to the gallon. Apply this fertilizer not oftener than once every ten days. Soot and salt are also useful. Some gardeners declare that the soot water fertilizer imparts a rich dark green hue to the fronds.

Plants for Wire Baskets.

THE hanging baskets of wire, made for porch use, may be lined with moss and filled with an earth composed of a mixture of loam, leaf-mould, a little well rotted stable manure and sand, the whole being made fairly firm. In this soil one may plant small Begonias, Fuchsias, trailing Lobelias, Ferns, Ivy-leaved Geraniums and Tradescantia, besides other vinelike plants.

Pepper Plants for Use and Ornament

BY GEORGIA TORREY DRENNAN

URIOUS, but true it is, that while a certain genus of plants will scatter its growth in all lands, there will be some species that will grow nowhere but in some one locality. For instance, there is a member of the *Capsicum* family that grows nowhere in the world but on a strip of land beginning somewhat north of New Orleans, extending through the Rio Grande section of Texas and beyond the City of Mexico. It is closely allied to the Cayenne or Capsicum minimum. It is called "chili patin" by the Mexicans. Unlike the Cayenne pepper, which the French call "*piment*," and the Americans, "Bird's-eye pepper," the *chili patin* is so fiery that no one can eat it but Mexicans. They feed on pepper from childhood to old age. The healthful properties are such that its use is considered to prolong life. It gives powerful aid to digestion. No plant produces a seed-berry that burns like the chili patin. The pods are round, about the size of a pea, and dazzling scarlet, with blossoms as white as snow. The green pods, the red pods and the white blossoms, at certain times of the year, are all on the

In writing to advertisers please mention House and GARDEN.

Turning Big Country Properties into Communities of Small Farms

Thousands of city people every year grow discontented with their restricted way of living. They yearn to get back to nature—to lead the ideal life, in a community of small farms, with other congenial people. And yet be within reasonable distance of a metropolitan center.

q If you own a large country estate or wish to make a profitable investment by developing such a tract into a high-class farm community—we can show you how to do it.

q Being experts on all agricultural matters and having upon our staff leading engineers, architects and landscape artists, we are especially qualified and equipped to draw plans and advise you on every step of the development.

9 But this is only one of our specialties.

q We advise on all agricultural matters whether they be in relation to farming, orchard growing, cattle and poultry raising, landscape gardening, land buying or building erection. And our fees are moderate.

q Send for full information on community farm living, also for our regular booklet, if you are interested in the general work we are doing.

The AGRICULTURAL EXPERTS Ass'n "We Solve Your Country Problems" GEO. T. POWELL, President CHARLES H. PLUMP, Treasurer and Manager

5 East Forty-second Street NEW YORK



Design No. 2, Built in California and Iowa-Cost \$2800 Our Handsome 112 page, \$211 book of Bungalows, Mission, Colonial, English timbered and Concrete houses for 1910 shows interiors, exteriors, and floor plans and actual cost to build, ranging from \$1,000 to \$10,000. These designs are photos of structures we have built throughout the country-not theoretical pen pictures. Special specifications and details of construction made to suitany climate. Price of book \$1.00 prepaid. Sample leaves free. EROWN BROS., Architects, \$17 Security Bank Bidg., Cedar Rapids, lows



In writing to advertisers please mention House and GARDEN.

bush at one time. All other Cayenne Peppers are borne in clusters, but this kind puts out just one flower stem in a place and the pod has one to itself. Another peculiarity is that there is always a leaf just over each little pod, to shield it from the sun, which in the section where *chili patin* grows is fierce. The cap over each pepper is like a little parasol, protecting the green pod, which is four months turning red.

When red and ripe, the pods hang on the bushes until the flowers come again. When in this dry mature state, they give off an impalpable powder that gets into the air and protects the plants from all kinds of insects. The plants are perennial and gregarious on this strip of land. They are about five feet high, and of neat, symmetrical tree form. The foliage is small, luxuriant, dark rich green and glistening as if it were varnished. The plantations are beautiful to gaze upon; the picture of luxuriance.

On the Rio Grande wild turkeys feed upon the ripe Peppers, and it is said the pungency penetrates to the flesh and imparts delicious flavor. Partridges and wild turkeys frequent the Pepper plantations so that hunters know where to find them.

The Piment of the French and the Cayenne or Bird'sEye of Americans is less fiery than the foregoing and more ornamental. It bears starry white blossoms, in clusters, which are succeeded by pods an inch long in one variety and round pods the size of a Sweet Pea in the Bird's-Eye. The plants are useful and In New Orleans they are ornamental. more frequently seen in the flower garden than among herbs and vegetables. They are grown in pots and windows, and piazzas are decorated with them. Being deciduous, the outdoor plants drop their foliage and stand for two or three months in Louisiana, denuded, except of the bright red pods. These persist all winter unless the English sparrow takes a notion to feed upon them. Other birds too are fond of the Bird's-Eye Pepper.

Indoors few plants are more satisfactory. They make perfect little trees, full of delicate, rich green, shining leaves, sprinkled with numerous pure white blossoms, green peppers and dazzling red pods in clusters. The temperature needs to be just above freezing point. They are not sensitive to cold, except it be below the freezing point.

The Tabasco sauce of commerce is made of *chili patin* and Cayenne Pepper or *piment*. Domestic sauce is made by filling a bottle one-third full of the little red pepper pods and the balance with vinegar. Both red and green pods are used thus to make pepper sauce at home.

The potted plants are entirely free from insects. Branches are cut, full of flowers and red peppers and used as bouquets for the table. The red pods are placed on the table and eaten with meats. One is able to make much of little with the Bird's-Eye Pepper—in the flower bor-

JULY, 1910





Now when you are spending so much time out of doors about your grounds, you should have a representative of our landscape department visit you and advise regarding any new plantings or alterations of your grounds. A postal will have prompt response.

BROWN BROTHERS COMPANY Rochester, N. Y. (The Flower City)



¶ Can you realize the beautiful effect a Rustic Umbrella, a Newport Rustic Log Cedar Settee, or a Rustic Pergola would create in the grounds surrounding your home? Nothing is more artistic, ornamental or comfortable.



furniture, and it will last for years. We will gladly furnish estimates and send new catalogue upon request. RUSTIC CONSTRUCTION WORKS

33 Fulton Street, New York City

HOUSE AND GARDEN

der of summer, and in the windows in winter. The Peppers can be gathered any day for a variety of purposes, both for utility and ornament.

Another very ornamental and also. useful Pepper is the Celestial or Strawberry. It differs from every other pep-per. The pods are shouldered and shaped like a large strawberry, and when first formed are creamy white. As they increase in size the color changes to buff, then orange, and lastly to a strawberryred. It is common to see one or two of these plants in flower gardens in New Orleans. They are as showy at a little distance as the Hibiscus. Strawberry Pepper grows about four feet, and bears pro-The properties are more mild fusely. than Cayenne, nevertheless it is a true pepper and burns.

Concrete Pits for Manure Storage.

THE problem of soil fertility conservation is one of the most important considerations of the time. Not alone is it a matter for the farmer's attention, but quite as much a subject in which every country dweller, whether he owns or rents his acreage, should be intensely interested. In this connection extensive experiments have shown that the strength of various manures (stable and barnyard), is directly dependent upon the manner of their storage. Manure that has been piled on the bare ground or in wooden pens loses fully a quarter of its fertilizing properties by reason of the leaching, as it is called, caused by heavy rains, tramping of the stock, and also, later, by reason of fer-mentation as "firing," brought about by the lack of sufficient moisture. The modern method of constructing concrete pits for the storage of manure has much to commend it. A load of manure thus properly preserved is often worth fully two loads of manure carted from old storage heaps.

Antique Collecting in Vacation Time

BY MARVIN COLE

THE collector of antiques who finds himself in a new country place for his vacation, is like a traveler in a new land abroad-once the beaten paths are left behind all sorts of delightful vistas are apt to be opened to him. The old notion that every inch of the country has been ransacked by city dealers who have left nothing but desolation behind is dissipated by the facts in the case. No matter how often the professional collector pounces down upon the community there is always a crop of new old things springing up, and real ones, too. Of course an elephant on a prairie is a difficult thing to overlook if you should happen to find things turned upside down and come across one. Just so with vast mahogany cupboards, sofas twelve feet long, four-posters large

In writing to advertisers please mention House and Garden.





ing beautiful but low cost homes anywhere. 62 pages, beautifully illustrated and printed on coated paper with art paper cover. Price 25 cents, postpaid.

McBride, Winston & Co., 449 Fourth Ave., New York

enough to hold a good-sized family, and the like. These things may have disappeared long ago, for the professional collector has been pretty sure to stumble across them. However, one should remember that circumstances, and not always absolute ignorance of values, make the pleasant pursuit of collecting a perennial pleasure. People who will not sell things to-day may to-morrow, and where the most tempting offers met a cold reception yesterday, even less attractive ones may be welcome to-day. Of course one does not expect to hitch up a horse-andbuggy and go into the neighborhood wilds on a house to house canvass, demanding admittance at every doorway that promises to lead to furnishings other than those that have been acquired on the instalment plan. Indeed, collecting antiques in the country sections is a pastime fraught with industrious diplomacy. I suppose, if one were to begin recipes for getting at things of the sort they would begin with smiling requests for permission to drink from the dipper. In fact, the back door to a farmhouse is always the nearest road to the front one, and unless you have conquered the kitchen it is little use besieging the parlor. As a matter of fact, antiques, in country places, have a way of deserting the best rooms, and rare bits of blue and white Colonial china, chests, knife-cases, clocks and the like, have a way of finding themselves in the pantry and kitchen that always sets the heart of the searcher for treasures of the sort jumping wildly. Of course one of the most provoking obstacles the collector runs across is the discovery that the "simple" farm-folk he has been cultivating, by conversations for days past, as a measure leading up to the ultimate, are, after all, warily impressed with an unexpected sense of what you are up to and you awake to find that they have "sot great store" by what you didn't think they would be "sot" by at all! The antique collector enjoys even the disappointments to some extent, for it is worth while to be learning the ins-and-outs of human nature which cannot be better discovered than by browsing around the countryside in search of ancestral possessions not "sot store by" by their descendant-owners. Moreover, after a while little "human nature" may lead to the hiding

place of old furniture. It is well to remind the amateur that the experienced collector has learned how an ingenious turn will enable him to utilize portions of otherwise damaged pieces of old furniture, etc., to excellent advantage, wherefore it is worth while stopping twice to consider what otherwise one might regard merely as junk. Modern cabinet-makers can do wonders with patience and polish, and I have seen a rosewood consol that once ignominously but usefully served as a hen-coop, restored to the aristocratic claim of being worthy a place in a Colonial dining-room where it always seemed to look on with a sense of satisfaction, even if tinged with regret. when fowls were brought upon the table.

JULY, 1910

HOUSE AND GARDEN

BOUND VOLUME XVII OF HOUSE & GARDEN FOR YOUR WORKING LIBRARY



■ Many of our friends tell us that there is such a wealth of timely suggestions for interior decoration and home gardening in HOUSE & GARDEN that they cannot at the time of publication carry them all into effect. Now these suggestions and this mass of practical information will be just as valuable to you next season—*if you have it still available*. If you trust to keeping the loose copies, the chances are that when Spring planting time comes around those invaluable Spring planting issues will have disappeared, and with them a lot of information that would be exceedingly valuable to you just then. 61

Bind Your Copies, and have them ready for reference, when next season, and the next, brings its problems

Send in the six numbers (January to June inclusive) which compose volume XVII, with \$1.25 and we will return them (express prepaid) bound in the stunning new cover designed by George Hood—a binding of brown linen decorated in brown, purple and gold. Copies returned for binding must be sent by express prepaid and missing numbers will be supplied at 25 cents each.

Bound Volumes Complete, \$2.50. Express Charges, 25 cents

MCBRIDE, WINSTON & CO.

449 Fourth Avenue, New York





Scores of houses just as distinctive as this appear among the illustration

Distinctive Homes of Moderate Cost

EDITED BY HENRY H. SAYLOR

A Book for House-Builders and Home-Makers

We publish this book in response to an ever-increasing demand for a volume of pictures, plans and descriptions of the most charming homes in this country-not the great estates and show places, but the sort of places that most of us can look forward to building, ranging in cost from \$3,000 to \$20,000.

I The illustrations, of which there are more than three hundred, both of the exteriors of houses and their garden settings, and of the principal rooms inside, are all from photographs of houses already built, reproduced in superb half-tone engravings, with line draw-ings of the floor plans.

G. The carefully selected contents includes country homes, seashore cottages, alluring bungalows, inexpensively re-modeled farmhouses, etc. All the desirable architectural styles are represented: Colonial, English Half-timber, Stucco, Cement, Dutch Colonial (the gambrel roof type), Swiss Chalet, etc. Chapters written by authorities cover all sides of the fascinating problem of house-building, interior decoration and furnishing. The relations between the home-builder and his architect, the matter of plans, specifications, contracts, the puzzling problem of extras and how to avoid them—all these subjects are clarified in a most comprehensive and interesting way. Throughout the text are many pages of pictures illustrating constructive, decorative and furnishing details—entrance doorways, bay windows, outside shutters, chimneys, stairways, dormer windows, built-in china-cupboards, consistently furnished interiors, porches—all grouped so that the reader may, at a glance, compare all the best types.

Important Subjects Covered

C. The chapter headings indicate the general scope of the text matter in Part I of the book, which is followed in the same volume by the finest collection of moderate-sized homes in good taste that has ever been brought together.

- Chapter
- I. The Home-builder and the Architect
 Chapter VII. Lighting Systems and Lighting Fixtures

 II. Built-in Conveniences, Wainscotts
 Win-dows

 IV. The Forch, the Terrace, Enclosed Porches V. The Fireplare
 Enclosed Porches V. The Fireplare
 Chapter VII. Lighting Systems and Lighting Fixtures Win-dows

 V. The Fireplare
 Water Supply
 Chapter VII. Lighting Systems and Lighting Fixtures VII. Built-in Conveniences, Wainscotts and Book-cases

 VIII. Suider and the Architect
 Win-dows
 Vin-tows

 IV. The Fireplare
 V. The Fireplare
 VIII. Fireplare

 VII. Keating System and Water Supply
 XIV. The Garage
- VIII. Duit-in Conveniences, Wainsconing and Booke
 IX. Floors and Floor Coverings
 IX. Furnishing and Decorating the Bedroom
 XIII. Furnishing and Decorating the Bedroom
 XIII. Furniture
 XIII. Future Hanging and Ornaments
 XIV. The Garage


C "Distinctive Homes of Moderate Cost" is the most complete and authoritative volume on the subject yet published. It is a sumptuous book, size 10 x 12[‡] inches, superbly printed on plate paper, taste-fully bound. Price \$2.00 net. By mail, postage 25c.

MCBRIDE, WINSTON & CO., Publishers, 449 Fourth Avenue, New York	McBride, Winston & Co. <u>Publishers</u> 449 Fourth Avenue, New York	1981
Please send me DISTINCTIVE HOMES OF MODERATE COST, postpaid, for which I enclose \$2.25		DISTINCTIVE HOMES OF MODERATE
Name		COST
Address		

In writing to advertisers please mention House and GARDEN.

JULY, 1910

HOUSE AND GARDEN



The Garden Primer will tell you the whole art of starting flowers and vegetables in the hotbed and coldframe



Have you any desire to go out into the garden before breakfast and gather dew-wet vegetables such as money cannot buy?

Now Ready



63

With the aid of the Garden Primer you simply cannot fail to have a garden like this

The Garden Primer

By Grace Tabor and Gardner Teall

An Indispensable Book for every Garden-Maker

The Garden Primer, as its title indicates, is a hand-book of practical gardening information for the beginner, covering every branch of the subject from preparing the soil to the gathering of the fruit and flowers. In it is set forth, without any confusing technicalities, just the information that will enable the amateur to grasp quickly the essentials of garden-making. The authors, in preparing this book, have drawn from their long experience, and in writing it assume on the part of the reader no knowledge of the subject, in order that it may be of the greatest value to the beginner. There has been great need of a book of this kind, yet, so far as we know, no volume has ever been published that treats the subject in this charmingly simple way. While dealing with first principles this volume has an equal interest for the advanced gardener, who will find much of value in the experiences of the authors, and in a fresh presentation of a subject which always abounds in new methods and discoveries.

Every branch of gardening is treated in a delightfully practical way—the growing of vegetables and flowers, the use of fertilizers, pruning, cultivating, spraying and the thousand-and-one things that every successful garden-maker needs to know. A profusion of illustrations, many of them of the most practical sort in explaining the various garden operations, make the text especially clear.

The matter is supplemented by carefully prepared planting tables, an invaluable guide to the beginner in gardening. The whole contents is carefully indexed, greatly simplifying it for reference; thus information on any subject contained in the book is instantly accessible.

The Whole Subject of Gardening Covered A glance at the seventeen chapter headings will indicate the field covered. McBRIDE, WINSTON & CO., Publishers I. Introductory IV. Nomenclature 449 Fourth Ave., New York II. Sorts of Plants V. Seeds and Sowing III. The Soil VI. Seedlings and Transplanting Please send me postpaid THE GARDEN PRIMER, for which I VII. Plants and Cultivation VIII. Fertilizers enclose \$1.06. IX. Hotbeds and Coldframes HE GARDEN X. Pruning XI. Garden Pests and Spraying RIMER XII. Garden Tools Name,.... XIII. The Flower Garden XIV. Flower Planting Tables XV. The Vegetable Garden XVI. Vegetable Planting Tables Address, XVII. Calendar of Garden Operations The Garden Primer is a beautiful 16mo volume with many half-tone illustrations. Bound in dark H. & G.-May. green cloth, tastefully decorated, with an inlaid illustration of an exquisite garden scene done in full color. J

In writing to advertisers please mention House and Garden.

JULY, 1910

64

Nero Fiddled While Rome Was Burning

"Criminal indifference" you say. And you are right. But how much worse is it than what you are doing every day? You have read these advertisements of the HARTFORD FIRE INSURANCE COMPANY for a year or more, telling you that you ought to know all about the company that carries your fire insurance, but have you done anything about it? Many have, but the majority of policy holders have done nothing about the selection of a company. They are still "fiddling."

In the history of fire insurance in America, a large majority of the fire insurance companies organized have failed or retired from business. To be insured in a company like the HARTFORD, that has been in business a hundred years and will be in business a hundred years from now, costs no more than to be insured in one that may go out of business next week.

It's your property which is to be insured. It's your money that pays the premium. You are to get the indemnity in case of fire. In short, it's your business and this matter is up to you. Why, then, don't you DO something? And here's what to do. At the bottom of this advertisement is a coupon. Cut it out, write in the name of your insurance agent or broker, sign your name and mail it to him.

Any agent or broker can get you a policy in the HARTFORD if you tell him to do so. Don't be a "fiddler" in the face of fire. Cut out, fill in and mail the coupon. DO IT NOW.

SWY	, 1910.
	[Name of Agent or Broker]
	(Address)
CA CENTLAY OF SERVICE O	When my fire insurance expires, please see that I get a policy in the HARTFORD.
STATEMENT JANUARY 1, 1910 Capital. \$2,000,000,00 Liabilities. 14,321,953,11 Assets. 23,035,700,61 Burplus for Palicy Holders. 8,713,747,80	Name
	In writing to advertisers please mention House and Garden. CAREY PRESS, N. Y.