PERIOD-INSPIRED HOME DESIGN

01

countertops high-traffic floors shingles & siding laundry rooms

)-

STYLISH & SENSIBLE a 1940s makeover the art of personal interiors A symbolic dining Room DIFFERENT MOODS IN A MANOR



iseinteriors.com

Huddauddalalalalaalaalaalaalaalaalaalaada #BXNDBWN ******AUTO***SCH 3-DIGIT 752 #75228HRN277BE001# P011 S266 B002 G R HORNE 2776 BEECHMONT DR DALLAS TX 75228-4317



THE SPINDLE MORRIS CHAIR AND FOOTSTOOL SHOWN WITH THE HARVEY ELLIS ORGANIZER.

STICKLEY.

For the location of the Stickley Dealer nearest you or to order the Mission Collection catalog, call 315.682.5500. L. & J.G. Stickley, Inc., Stickley Drive, Manlius, New York 13104 • www.stickley.com



Handcrafted. Period.

Hand selected woods. Hand fitted joinery. Hand applied finishes. Handcrafted custom cabinetry. The perfect fit for your period home.



Period styling. Handcrafted to the finest quality.

800-999-4994 • www.crownpointcabinetry.com



UNCOMPROMISING Design & Craftsmanship



800.755.0310 www.handcraftedmetal.com



Zinc and Pewter

range hoods + sinks + countertops

OLD-HOUSE established 1995 INTERIORS

VOLUME XIV, NUMBER 2

VISITS

54

54 In a Shingled Manor

Each comfortable room has its own mood in this beautifully restored 1910 house. BY BRIAN D. COLEMAN

64 The Stylish Rescue of a Sensible House

Behind that plain Forties facade is an exuberant interior deftly wrought by the sensitive owner. PHOTOGRAPHS BY WILLIAM WRIGHT 21

34

HISTORIC HOUSES

70 Capturing an Era

Two evocative houses associated with poet Emily Dickinson so far offer an unfiltered experience. BY CATHERINE LUNDIE

HISTORY GARDENS

74 A Spring Garden Re-Imagined

The grounds at Hill-Stead in Connecticut have been brought back, sunken garden and all. TEXT AND PHOTOGRAPHS BY KEN DRUSE

PERIOD ACCENTS

80 The Forest Evergreen

Trusting collaboration between client and artist allows a room to be conceived as a unique work of art, as personal as it is arresting. BY PATRICIA POORE

ON THE COVER: Portland, Oregon: Over a Douglas fir wainscot in this bungalow dining room, the deep frieze was artfully designed and painted by CJ Hurley. Cover photograph by Bill Lusk.

APRIL 2008 oldhouseinteriors.com

PRESERVE THE BEAUTY WHATEVER THE WEATHER.

Give wood strong, long-lasting protection with Helmsman® Spar Urethane.

From snow to rain to hot sun, the elements can take their toll on beautiful wood. That's why you need the superior, long-lasting protection of Helmsman[®] Spar Urethane. It contains special ultraviolet absorbers to help protect wood from the fading effects of the sun. And as temperatures change with the seasons, its flexible finish expands and contracts to resist cracking. Harsh weather comes and goes. But with the protection of Helmsman[®] Spar Urethane, the beauty remains.







Makes And Keeps Wood Beautiful™ Learn more at minwax.com



Circle no. 155

table of CONTENTS

oldhouseinteriors.com





- 12 Editor's Welcome What's beautiful?
- 14 News & Views Preservation in the South; midcentury cool; lots of shows.
- 21 Furnishings
- 28 Kitchens & Baths The lowdown on today's pretty and practical laundry rooms.
- 34 Old-House Systems The siding decision: a comeback for high-quality shingle, clapboard, and masonry skins.
- 41 Other Voices How to fall in love with your old house again: 25 tips. BY CHARITY VOGEL
- 46 Decorator's Know-How A guide to countertop care, be it granite or butcherblock.
- 86 Designer Specs Flooring for hard knocks: what stands up best to abuse? The answer isn't always obvious.
- 93 Inside Books Outside and inside the charming homes of Charleston, S.C.
- 96 Resources Find it here—or send away.
- 102 Dialog Back & Forth Reader comment, Q&A, and letters to and fro.
- 106 Inspired By The lowly clothespin as an icon inspiring designers.



find a fresh perspective.


a fresh new look

designed to be the ultimate **resource** for reproduction hardware, our newest **catalog** encompasses over 10,000 pieces of finely crafted hardware from Colonial to Craftsman.

find a fresh perspective on hardware.

The Crown City Collection, Volume 7, available at Restoration.com. or call 1.800.950.1047

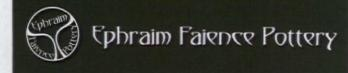
CROWN CITY HARDWARE "Get lost in the details"



IT'S MORE THAN POTTERY. IT'S A LIFESTYLE.

THROWING, SCULPTING AND GLAZING BEAUTIFUL LIMITED-EDITION ART POTTERY IN OUR RURAL WISCONSIN STUDIO SINCE 1996

> CATALOG AVAILABLE ON WWW.EPHRAIMPOTTERY.COM OR CALL 888-704-POTS



NTERIORS

EDITOR-IN-CHIEF DESIGN DIRECTOR SENIOR EDITOR

EDITORIAL INQUIRIES

EDITOR-AT-LARGE GARDEN EDITOR CONTRIBUTING EDITORS

DESIGN/PRODUCTION ASSOCIATE

PREPRESS SERVICE

PUBLISHER ADVERTISING DIRECTOR

ACCOUNT EXECUTIVE

ACCOUNT EXECUTIVE

NEW YORK SALES ASSOCIATE

ADVERTISING PRODUCTION ASSOCIATE

MAGAZINE INTERN

BUSINESS MANAGER

ADMINISTRATIVE ASSISTANT

NEWSSTAND MARKETING

INFORMATION TECHNOLOGIST ARCHIVIST AND LIBRARIAN FINANCIAL CONSULTANT Patricia Poore letters@oldhouseinteriors.com Inga Soderberg art@oldhouseinteriors.com Mary Ellen Polson mepolson@oldhouseinteriors.com Lori Viator lviator@oldhouseinteriors.com Brian D. Coleman

Vicki Johnson Dan Cooper Regina Cole Jessica Egmont jegmont@oldhouseinteriors.com Bruce Trundy Sue Scalet

William J. O'Donnell Becky Bernie bbernie@oldhouseinteriors.com Carol Murray cmurray@oldhouseinteriors.com Sarah Schultz sschultz@oldhouseinteriors.com George Penz gfpic@mindspring.com Cheryl Briscoe cbriscoe@oldhouseinteriors.com Brvan Iwanicki Stephanie Starrett Ioanne Christopher jchristopher@oldhouseinteriors.com Linda Wheelock

linda@oldhouseinteriors.com Ralph Perricelli MCC, Eastchester, N.Y. DISTRIBUTED BY CURTIS James Pope

Ellen Nelson Thomas L. Davis

NEED TO CONTACT US? Old-House Interiors

GLOUCESTER PUBLISHERS, 108 EAST MAIN ST., GLOUCESTER, MA 01930 (978) 283-3200 • info@oldhouseinteriors.com Oldhouseinteriors.com

EDITORIAL S

Please use the address/ phone above, or email to info@oldhouseinteriors.com or art@oldhouseinteriors.com

ADVERTISING

Call: (978) 283-4721 EMAIL: bbernie@oldhouseinteriors.com

RETAILING If you would like to sell the magazine or Sourcebook in your store or office, call (978) 283-3200

• To order a new subscription,


inquire about your account status, renew, give a gift subscription, or change your address, log onto our website, or call (800) 462-0211

SOURCEBOOKS/BACK ISSUES

• To order the Design Center Sourcebook for \$19.95 ppd. or back issues at \$6.95 each ppd., call (978) 283-3200, MC, VISA, AMEX accepted.


© Copyright 2008 by Gloucester Publishers. All rights reserved. PRINTED AT THE LANE PRESS, SOUTH BURLINGTON, VERMONT.

WWW.PERSIANCARPET.COM



The Arts & Crafts Carpet Collection

The most authentic and beautiful carpets in the Arts & Crafts tradition come from our looms to your floor. Call for a dealer in your area 1-800-333-1801



What's beautiful

APE ANN is a very old place, never mainstream, at the end of the line. Its buildings and real-estate lots reflect all of that; many are eccentric, no matter the assessed value. We do have restored colonials and handsome estates—but also densely built, mixed-use vestiges of old villages, a widespread R phenomenon (i.e., 5R Jones St. being the house tucked to the Rear of 5 Jones St.), dwellings cabled to granite ledge hanging over the harbor.

Other towns on the North Shore, whose careful zoning made them residential enclaves during the 20th century, have more recently designed homes. Their siting is usually more sensible than on Cape Ann; it is clear, for example, where to put the car. Their kitchens are achievements, though I often wonder why they feel like they are waiting—for a home-cooked meal, perhaps, or for three or four more children to be born.

Yesterday I visited the start-over apartment of a friend who has made his way back to the surface. It's one unit in a rambling assemblage of additions to a much-evolved 1753 house. Yet history seeps from the place, which is well off the road, surrounded by sunken brick paths from which the constellations are bright on moonless nights. An old path leads to a granite quarry, a favorite swimming hole.

My friend's apartment has serious seventies damage—so full of clichés, we could outright laugh at it. The gold-Formica kitchen, a nonsensical step up from the living room, has a nautical theme: dark-stained balusters and rail arranged in a curve, like the bow of a ship.

But he has plans for this place, which through his eyes I saw as full of promise as a grad's first apartment or a newlywed's starter house. Vigorous now, he plans to steam-clean the orange and brown loop carpeting, then spackle and paint. Soon I'll recognize him in this space, which will be ascetic, masculine and neat, yet homey, even nostalgic. On the walls will hang photographs he's taken of the twin lighthouses, boats, and foam over rocks. Beside coffee mugs on the deep windowsill will stand old jars filled with pastel beach glass collected over decades of solitary walks. His work space, characteristically well organized on an artful table he made in his shop, will be the corner from which he'll keep in touch.



Strif In



FOUNDED BY WILLIAM MORRIS IN 1861 ®

Pimpernel & Embroideries Collections

ZOFFANY • SANDERSON • MORRIS & CO. • HARLEQUIN 800.894.6185 www.william-morris.uk.com

Circle no. 169

news&/IEW/S


Home Grown

With just 75 homes, the 100-year-old Mission Hills neighborhood in San Diego has the distinction of becoming one of the nation's first homeowner-initiated historic districts. The first bungalows went up in this enclave of Arts and Crafts, Mission, Spanish Revival, Prairie style and Tudor Revival homes in 1908–09.

The groundswell began when a two-story Arts and Crafts house in Mission Hills was lost in 2002. "Traditionally, San Diego has done a poor job of saving historically significant homes and buildings," says Allen Hazard, who lives in the neighborhood. "Mission Hills' grassroots effort, supported unanimously by the [San Diego] City Council, represents one of the most important things we can do as a society to preserve and protect our heritage. I am extremely proud of our neighborhood team."

-THOMAS SHESS

The SOHOw San Diego Historic Home Tour will be held March 14–16 (sohosandiego.org)





Griffin House, ca. 1790, demolished for its fabric by an antique picker.



LEFT: A Federal-era mantel at Rose Hill. BELOW: An arched doorway in a 1760s Virginia house.



PROFILE



Callum shooting in Georgia in the summer of 2006.

Judging from the evocative photographs of GASTON CALLUM II, an astonishing number of early, architecturally significant houses across the rural South are endangered. In the 12 years since he founded Southland Historic Preservation, Callum has photographed some 800 of them—mostly in North Carolina and Virginia, but in other Southern states, too. • Some are restored and on the National Register. Others are literally falling down through neglect. Still more are being dismantled and sold for flooring and architectural salvage. While Callum reports some success stories, his photographs tellingly

reflect what has been lost. "I do think the South is lagging behind the rest of the country in appreciating these older houses," says Callum, who notes that national and many state preservation organizations are primarily focused on saving buildings in urban areas. • His shoe-string operation survives on donations, \$35-a-year memberships, and the occasional grant. Callum has been trying to publish his photographs for years—he has enough images of lost and threatened houses in North Carolina and Virginia to fill two books—but has yet to find a publisher. • In addition to documenting historically significant houses, Southland occasionally buys threatened properties and makes them available for restoration, usually at rock bottom cost (see the Blalock–Huff House on p. 16). Despite his fancy-sounding name, Callum says he is not a trust fund baby. "Most of the financial sacrifices come out of my pocket," he says. "I'm proud of what I've been able to do." Southland Historic Preservation, (919) 616-5832, southlandhp.org —MEP

'House' is being 'cleaned'. I prefer pestilence. 🄊 🤊 — Emily Dickinson, letter to Mrs. J.G. Holland, May 1866

GO <u>INSIDE</u> AND GET SOME FRESH AIR.

MEET THE WORLD'S FIRST HIGH PERFORMANCE, NON-TOXIC PAINT.



Finally, you can breathe easy knowing there's a paint that takes your family's health and wellness into consideration. Introducing Mythic[™] Paint. The world's first durable, high-performance paint with zero Volatile Organic Compounds, zero harmful toxins and zero carcinogens. Think about it, do you really want to bring a paint into your home that requires a toxic warning label? Simply put, it's the strongest, safest and smartest choice for you and the people you care most about.



Mythic, the Mythic logo, "0% Toxic. 100% Smart." "Stronger, safer, smarter paint." and the "Safe for people, safe for pets, safe for the earth." marks and logos are trademarks and/or registered trademarks in the U.S. Patent and TM Office and in other countries, owned by Southern Diversified Products, LLC

ZERO VOC

ZERO CARCINOGENS



Doings in Seattle

It will be a busy spring for Historic Seattle. The non-profit preservation group just hired a new executive director, and will host events focused on Postwar architecture on two weekends in April.

Kathleen Brooker comes to Seattle with 15 years of experience as executive director and president for Historic Denver, where she was awarded the 2007 Award for Preservation Leadership from Colorado Preservation.

Saving mid-century Modern housing is the topic of a lecture and panel discussion, "Mid-century Modern: Preserving Resources from the Recent Past," April 5. On April 6, a lucky few will tour a private Paul Hayden Kirk-designed residence in nearby Medina. The 1961 house is furnished with Japanese



antiques and retains many original custom furnishings. Its baths and kitchen have been sensitively restored based on cues from the home's original design vocabulary.

On April 12, Rejuvenation designer and lighting historian Bo Sullivan will give a virtual tour of Atomic Age lighting history at Rejuvenation's Seattle store (2910 First Avenue South). He'll use period catalogs to illustrate what real people were buying for Ranch houses, ramblers, and split levels. Register for all events online (including the Seattle Bungalow Fair in September) at historicseattle.org



OPEN HOUSE

At \$35,000, it would be hard to find a less expensive fixer-upper than the Huff-Blalock House. Just 23 miles north of Durham, North Carolina, the hall-andparlor style farmhouse dates to 1815. The interior is sheathed in original wideplank wall and ceiling paneling. Other original details include three mantels, heart-pine floors, and batten doors. A half-dovetailed log room was added to the 1,450-square-foot house in the mid-19th century. The house, which sits



on a 1-acre site with a working well, will require all new wiring and plumbing, new mechanicals, masonry repair to the stone chimneys and footings, kitchen and bath fittings, and cosmetic finishing. Depending on the amount of sweat equity the new owner is willing to contribute, the restoration is estimated to cost between \$50,000 and \$90,000. For more information, contact Gaston Callum II, Southland Historic Preservation, (919) 616-5832, southlandhp.org

ABOVE: The stabilized Huff–Blalock House, which dates to 1815, has 12" to 15" wide planking on walls and ceilings. LEFT: A moulding detail on a door casement.

ENDURING IMPRESSIONS BROUGHT TO LIGHT



DESIGNERS AND MANUFACTURERS OF ARCHITECTURAL LIGHTING SINCE 1974

BRASS LIGHT GALLERY

COMMERCIAL • RESIDENTIAL • VINTAGE

www.brasslight.com

Milwaukee | 800.243.9595


FINALLY, A SUPER GLUE TOUGH ENOUGH TO BE CALLED GORILLA

Introducing our new impact-tough technology. The bond is Gorilla strong in just 30 seconds with no clamping. So go ahead, drop it.



FOR THE TOUGHEST JOBS ON PLANET EARTH. 1-800-966-3458 • WWW.GORILLATOUGH.COM **Postwar Pasadena**

After World War II, southern California architects perfected the Pasadena style, a local variation on Modernism that blended the area's bungalow traditions with innovations in postwar architecture. You can tour examples of their best work on Pasadena Heritage's Spring Homes Tour on March 30. Highlights on the drive-yourself tour include Rapor, a historic landmark designed by architect Conrad Buff for himself and his wife in 1977. The teak, redwood, stucco, and quarry tile home is considered to be the ultimate expression of



The King house, on a dramatic site near the Colorado Street bridge.

the Pasadena style. Also on tour is the Dakin House from 1954 by Harry Sims Bent, an intriguing synthesis of traditional Japanese architectural elements and modern southern California design. Edward Durell Stone's Modern masterpiece, the Stuart Pharmaceutical Building (1958), will also be open for visits throughout the day. For tickets, contact Pasadena Heritage, (626) 441-6333, pasadenaheritage.org

A NEW ORBIT

Freshening up your postwar pad? Got a thing for Streamline Modern? Head on over to satellitemodern.com, the new website for mid-century lighting and hardware from Rejuvenation. You'll find all your favorite space-age lighting fixtures (the company has been offering them since 1993), hardware to match, with Ranch House to come. Like, far out, man!




Rare works by Tiffany, on display in Boca Raton.

Don't miss

TRADITIONAL BUILDING
 EXHIBITION AND CONFERENCE
 March 12–15, Hynes Convention Center,
 Boston National restoration show for
 homeowners, architects, designers,
 and craftsmen. (781) 779-1560,
 traditionalbuildingshow.com

PHILADELPHIA INVITATIONAL
 FURNITURE SHOW March 15-16,
 Cruise Ship Terminal, Philadelphia (215)
 832-0060, pffshow.com

PHILADELPHIA OLD HOUSE FAIR March 22, Historic Germantown (215) 546-1146, preservationalliance.com PHILADELPHIA ANTIQUES SHOW April 12-15, Navy Yard, Philadelphia (610) 902-2109, philaantiques.com HISTORIC HOME SHOW April 18-20, Sturbridge, MA More than 80 exhibits related to period home restoration. (717) 796-2380, goodrichpromotions.com/ne_historic/ "TIFFANY STUDIOS: THE HOLTZ-MAN COLLECTION" through April 27, Boca Raton Museum of Art, Boca Raton, FL (561) 392-2500, bocamuseum.org MARYLAND HOUSE AND GARDEN **PILGRIMAGE** April 26-May 18 Tours of more than 60 historic properties throughout the state. (410) 821-7620, mhgp.org





TIME-TESTED DESIGN, NOT FADS

AND DECORATING ADVICE YOU CAN REALLY USE

IN THE MIDST of gut-wrenching renovation, I planned my someday kitchen, imagined the period-style bathroom I would add, the leather chairs and wicker porch swing and Morris fabrics I would buy. Period design became my passion, which I share with you in the pages of **OLD-HOUSE INTERIORS**. There's noth-

ing stuffy about decorating history, nothing to limit you. On the contrary, it's artful, quirky, bursting with ideas I couldn't dream up on my most creative day. Armed with knowledge about the period and style of your house, you'll create a personal interior that will stand



the test of time...an approach far superior to the fadconscious advice given in other magazines. Join me. I promise you something different!

PATRICIA POORE, EDITOR-IN-CHIEF

TO ORDER: Use the postpaid order cards opposite, or call **800-462-0211** and charge to MC or VISA. GIFTS: Your thoughtfulness remembered all year fill out the gift card opposite or call the number above; we'll even send a card to announce your gift.



Manhattan Interior Designs



STONE FARMHOUSE SINKS STARTING AT \$799.99 COPPER SINGLE FARMHOUSE \$1100.00, DOUBLE \$1200.00

www.ManhattanInteriorDesigns.com

CUSTOMER SERVICE 24/7 866-563-0372

FURNISHINGS



A Swinging Time

Made of stout canvas, the York Harbor porch swing features high ends and wind protection at the back. A swing measuring 64" long x 24" wide retails for \$700. Sizes up to 74" x 30" are also available. From Penobscot Bay Porch Swings, (207) 729-1616, penobscotbayporchswings.com

Lots more in the Design Center at designcentersourcebook.com


Art of Glass

Known for custom art glass creations like the bevel cluster design shown here (\$725), Joe Pompei recently introduced 15 new designs inspired by Frank Lloyd Wright windows. Prices begin at about \$695. Contact Pompei & Co., (888) 395-8867, pompeiglass.com



- Leaping Lizard

This lost-wax casting in high relief makes a startling robe hook. Of cold-cast alloy in either a copper or bronze patina, the lizard is 12" long. It's priced at \$175. From Artifaqt, (610) 935-0920, artifaqt.com





1890s Style 1

The 1890s Monobloc lav combines the best of period British styling with the convenience of a mixed tap. Finishes range from unlacquered brass, chrome, and antique gold to nickel and weathered bronze. It's priced from \$710 to \$974, depending on finish. From Barber Wilsons, (800) 727-6317, barwil.co.uk

Hardware, Everywhere

Lavish Lav Basin

The tulip vessel sink has an undulating rim and is set on its own custom counter. The copper sink measures 18" wide by $7\frac{3}{4}$ " deep. It retails for \$1,996.50. (The sink is also available in stainless steel.) From Diamond Spas, (800) 951-7727, diamondspas.com

A Burst of Deco

Ablaze with a sunray motif, this Art Deco mortise set in polished nickel is sure to glam up a Thirties or Forties abode. Designed expressly for vintage doors, the set is \$219. From House of Antique Hardware, (888) 223-2545, houseofantiquehardware.com

Craftsman Suite

The Arts and Crafts-inspired Kingston entry set is one of eight new suites in the Designer Collection family. The forged brass set is available in antique black copper or espresso finishes. It retails for \$596. From Hickory Hardware, (877) 556-2918, hickoryhardware.com



- Roses in the Square

In a motif reminiscent of the Mackintosh Rose, these ceramic knobs and pulls are available in large and small sizes. The large ceramic pull (\$24.99) measures 3 ½" on center. The large knob (\$14.99) is 1 ¼" in diameter. For a dealer, contact Acorn Manufacturing, (800) 835-0121, acornmfg.com

Lots more in the Design Center at designcentersourcebook.com

Antique Hardware

after


his amazing make-over was achieved by replacing the counter top, refinishing the window trim, adding a handhammered copper sink, bronze faucet, outlet plate and beautiful accessories. Antique Hardware & Home can supply you with all of your plumbing, hardware and accessory needs. Please call or go online to order the hand-hammered copper sink (70012289), matching drain basket (70013017), bronze faucet (02028482), arts and crafts outlet plate (02020309), star candy dish (70016257) and ivory canisters (70016553).

before



Call for a Free Catalog! Ask for dept. OHI2

www.antiquehardware.com • 1.800.237.8833






Hollywood Tudor

Mica and black iron were staples in Tudor Revival and Storybook interiors of the 1920s. The centerpiece of the Euro Mica chandelier is one-piece mica bowl surrounded by smaller shades. It measures 34" wide. The chandelier is \$990 from Mica Lamp Co., (818) 241-7227, micalamps.com

From the Tudor Storybook

A New Flowering

Intertwining tulip leaves and flowers create the figure-eight pattern of Pimpernel, one of six fabrics in a new collection of the same name. A blend of viscose, linen, cotton, and polyester, the textile is sold to the trade. From Morris & Co. by Sanderson, (800) 894-6185, william-morris.co.uk



The distinctive profile of the bridge lamp was all the rage in 1920s Tudor Revivals. The Parisienne floor lamp is 64" tall. Including a cream-colored fabric shade trimmed with brown satin, it retails for \$149.99. From Van Dyke's Restorers, (800) 558-1234, vandykes.com

- Blossom Time

Soften the half-timbered, black-iron effect of a traditional Tudor with period-friendly wallpapers. Patterns from Barbara Barry for kravetcollections include apple blossoms on a soft blue or ivory ground and interlocking hexagons on off-white. Prices range from \$170 to \$199 per roll. From Kravet, (800) 645-9068, kravet.com





Gothic Revival

Turn your house into an English castle with the Canterbury entry set. Measuring 13" x 3³/₈", the Gothic-detailed set includes a pair of interior and exterior escutcheons and matching knobs or levers. The suite retails for about \$1,700. From Crown City Hardware, (800) 950-1047, restoration.com

Lots more in the Design Center at designcentersourcebook.com





Voysey Roses

Rose of Haras is one of C.F.A. Voysey's latest designs, dating to about 1929. Available as a wallpaper or fabric, the rose motif perfectly suits homes with English provenance. The paper is sold in 30-square-foot rolls for \$210. From Trustworth Studios, (508) 746-1847, trustworth.com

Leonine Frieze

Regal beasts and briary roses are classic Tudor symbols. The Lion & Dove frieze has a 46" repeat and comes in either a soft blue or special edition metallic gold background. Both are \$74 per yard. From Bradbury & Bradbury, (707) 746–1900, bradbury.com



Deep Velvet -

New upholstery from the Domaine collection includes this sofa in bottlegreen velvet with a kick-pleat skirt and green and gold bullion fringe. Constructed with a ten-way hand-tied frame, the sofa retails for \$4,245. From Harden, (315) 245-1000, harden.com

Light the Torches

Play up your home's Tudor heritage with the Thurston, a storybook wall bracket from the Old English/Tudor collection. Shown in antique copper with ivory glass, the fixture is rated for damp locations. It sells for \$385 from Rejuvenation, (888) 401-1900, rejuvenation.com







Barber Wilsons & Co. Ltd.

Because true luxury is never a commodity

We make faucets that don't come back for people who do

For more information contact us at:

1.800.727.6317 www.barwil.co.uk sjenkinson@barwil.co.uk





Circle no. 840

A TASTE FOR THE EXTRAORDINARY

Looking for the unconventional? You've found it. What color does it come in? You tell us.

Adorned with chrome, each custom built Elmira Stove Works appliance is true to its era, while offering the performance and features found in the most modern kitchen appliances.

Elmira Stove Works sets the standard for superior quality, design, and customization.

Let us build one for you. www.ElmiraStoveWorks.com 1-800-295-8498

RANGES • WALL OVENS REFRIGERATORS MICROWAVES • DISHWASHERS switchplates / lighting / decorative hardware

Artifaqt

610-935-0920

Elmira

For true originals.

26

Works

Apple Betty

one of our new Post-War Era designs, included in our growing Modernism collection!

View our entire catalog of fine wallpapers and order samples online at

www.bradbury.com

707.746.1900





Circle no. 27



Laundry room Lowdown

WHETHER TUCKED INTO THE BACK HALL OR A RETRO-MODERN ROOM ADDITION, THE LAUNDRY CAN BE OUTFITTED FOR PRACTICAL COMFORT. BY BRIAN D. COLEMAN



MY FONDEST MEMORY of the suburban ranch where I grew up is of the laundry room. It was the first room we entered from the garage, nice and warm, a place to hide and read curled up against the dryer, comforted by the smells of soap and clean clothes.

Architects and builders began to take notice of the laundry room during the 1950s. Still, it's only recently that laundries have come into their own.

Relegated, since the 19th century, to an outbuilding, a porch, or the basement, laundry rooms were no-frills workspaces not meant for visitors' eyes. There was no decoration, just a plain cast-iron sink, a machine or two, a wooden rack and a clothesline. Today that's changed. The location of the laundry is carefully considered. Built-ins, cupboards, a sink, and

RIGHT: An Arts and Crafts collector tiled his laundry room in an uplifting patchwork of vintage Grueby tiles. An Arts and Crafts-era stained-glass window adds another special touch. ABOVE: A 1940 Horton washer from Lee Maxwell's Washing Machine Museum.

a folding shelf are standard, with heated drying closets and hanging space optional. Old-fashioned amenities like pullout racks and wicker baskets are welcomed into the mix.

Earlier, many housewives ironed in the kitchen, a room warmer and brighter than back hall or basement.



EDWARD ADDEO (RIGHT) COURTESY CROWN POINT CABINETRY (OPP., TOP) PHILIP CLAYTON-THOMPSON (OPP., BOTTOM)





ABOVE: A farmhouse sink is the center of the work area in this laundry designed with the help of Crown Point Cabinetry. Small drawers on either side and a broom/vacuum closet on the right provide storage. Hardware is satin nickel. BELOW: Houseplants and garage-sale paintings warm this back-hall laundry in an Oregon bungalow.




V INTAGE-LOOK SINKS, FARMHOUSE-STYLE OR MADE OF SOAPSTONE OR SLATE, ADD AN INSPIRING NOTE.

New in Nashville: beadboard is a standard; clothespin drawer pulls are from Expo Design Center. Collectibles include the 1910 expandable Pease Clothes Tree. Front-loaders stack to free up space. TOP RIGHT: A vintage gun rack holds supplies above an American Standard farmhouse sink.



0



Built-in ironing boards were a popular feature in bungalow kitchens and throughout the first half of the 20th century. Today's space planners recommend keeping laundry out of the cook's way. Laundering is not a particularly sanitary process; it produces humidity, dirt, lint, and cleaning solution vapors, all best separated from food preparation. A room used only for laundry is safer and quieter. A new, more efficient location for washer and dryer today is by the master bedroom, or near upstairs bedrooms in two-storey houses—near where bed linens are changed and hampers emptied.

But it's important to plan for consequences—like drainage in the event of a leak. Even the best washers can overflow or break a hose. A central floor drain is the best way to prevent floods and ensuing damage. Protecting the subflooring with a waterproof membrane is also a good idea. Sometimes a straightforward shower pan and drain under the washer may be all that you need (check codes; you'll have to flush its trap to contain odor buildup). Broken hoses are usually due to crimp-



Open shelves make this an affordable, neat and tidy laundry room. Wicker baskets sort clothes and supplies; hangers slide on a wooden pole overhead; colorful laundry collectibles make the room fun

ront- vs. top-loading The Romans

whitened clothing by stomping on it in a bucket full of fermented urine. Those days are over. The debate now is simply whether to buy a top-loader or a frontloader. Front-loading designs are more popular in Europe; they use less water and soap as they tumble clothing rather than suspend the load in water, as do top-loading machines. Front-loading models continue to have higher maintenance needs and are at risk for flooding if the door is opened midcycle or the seal is broken. They have a lower profile, meaning that a shelf placed over the washer and dryer will be a good height for folding. And they can be stacked vertically to free up floor space. . Top-loaders complete the washing cycle faster, are less prone to floods and mechanical problems, and are cheaper. They are less efficient, though, and you can't put a shelf over them. . Consumer Reports' favorite frontloading machine is the L.G. Tromm Steamwasher. Their favorite top-loader is the Kenmore Elite Oasis.

ing, so allow at least four inches of clearance, and install a shut-off valve at the machine. (For more specifics on preventing hose breaks, go to laundry-alternative.com/ washing_machine_hoses.htm)

Dryer fires are on the rise as dryers are placed further away from walls and outside openings; the longer the hose to the outside, the more bends and chance of lint buildup and fires (see laundry-alternative.com/clothes_ dryer_fire.htm). If you have a septic system, a lint filter is



MANUFACTURERS OF PERIOD LIGHTING FIXTURES & GLASS SHADES

Retail Showrooms in Portland, OR & Tribeca, NYC or go to schoolhouseelectric.com

Circle no. 380



RESOURCE GUIDE

- Equipment, old laundry standards: LEHMANS, lehmans.com
- Period laundry cabinets: CROWN POINT CABINETRY, crown-point.com
- Built-in ironing cupboards: IRON-A-WAY, ironaway.com
- Utility sinks and laundry tubs: FIXTURE UNIVERSE, fixtureuniverse.com
- Old-style soapstone laundry sink on turned legs: BUCKS COUNTY SOAPSTONE, buckscountysoapstone.com
- Slate sinks and countertops: SHELDON SLATE PRODUCTS, sheldonslate.com
- Soapstone sinks and countertops: GREEN MOUNTAIN SOAPSTONE, greenmountainsoapstone.com = M. TEIXEIRA SOAPSTONE, soapstones.com = VERMONT SOAPSTONE, vermontsoapstone.com.
- True linoleum: FORBO FLOORING, themarmoleumstore.com
- Traditional floor tiles: AMERICAN RESTORATION TILE, restorationtile.com
- Mid-century knobs: BAUERWARE, bauerware.com
- Color and glass knobs, hardware: CROWN CITY HARDWARE, restoration.com
- Glass pulls, etc.: HOUSE OF ANTIQUE HARDWARE, houseofantiquehardware.com
- Period knobs in metal: NOTTING HILL DECORATIVE HARDWARE, nottinghill-usa.com
- Hardware, accessories: VAN DYKE'S RESTORERS, vandykes.com
- Laundry room equipment: SIGNATURE HARDWARE,

signaturehardware.com [key search words: laundry+sink]

See designcentersourcebook.com for more listings.

RIGHT: A farmhouse-style slate sink by Sheldon Slate is inset into handsome paneled cabinetry. Such period-style charm is practical, too, as slate is durable and non-staining.





HELP online General info: saybuild.com/ basement/laundry.html Antique washer info:

Lee Maxwell's Washing Machine Museum, oldewash.com Vintage laundry accessories: (online collectibles mall) TIAS.com

finished in a pale pearl stain to give the cabinets whitewashed appeal in a cheerful laundry room designed by Crown Point Cabinetry. The crown moulding ties wall cabinets to the room and lends a substantial look. LEFT: Built-in ironing boards are back. Iron-A-Way models save space and provide organization. **BELOW: The traditional soapstone** laundry sink, here on a turned-leg base, is from Buck's County Soapstone. BOTTOM LEFT: Lehman's continues to make old-fashioned goods for kitchen and laundry, including wooden clothespins and wicker baskets

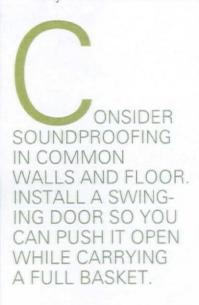
TOP: Maple woodwork is





crucial as lint buildup is a leading cause of septic-system failures (laundry-alternative.com/septic-systems.htm).

FOR THOSE WHO WOULD KEEP the laundry room downstairs, an old idea that's coming back is the laundry chute: dirty clothes and linens are dropped through a wall to



fall to the mudroom or basement. Comply with codes to avoid fire spread and accidents involving children. Some tips regarding the laundry room itself: consider extra insulation or soundproofing in common walls and floor. Install a swinging door so you can push it open while carrying a full basket.

Once you've chosen your appliances, plan the size and location of a

sink—which may be the focal point of the room. Vintage-style sinks, farmhouse-style or made of soapstone or slate, add an inspiring note to a utilitarian room.

Cabinets tidy and hide equipment, from detergent and clothespins to soaking pans, steam irons, and even the vacuum cleaner. Make them fit your house, whether that means beadboard or Deco pulls. It sounds obvious, but be sure to plan for clearance for the lid of a toploading machine to open beneath overhead cabinets. An open shelf with wicker baskets for sorting clothing is practical and looks old-fashioned. Granite, soapstone, or tile counters and backsplashes add period appeal, as do tiled and linoleum floors. Don't overlook the importance of lighting for sorting and stain treatment; try to provide daylight, overall light, and task lighting.

The attractive concealment of supplies and equipment is one goal of laundry-room design. Lois Horan from Crown Point Cabinetry says that bi-fold or retractable doors over the washer and dryer make the room seem less industrial; you can add a toekick beneath using magnets. As for cabinet finish, think bright and cheerful. A tall cabinet can disguise a laundry chute.

"Monday washday" is a thing of the past—because it's easy enough to do laundry any (or every) day of the week. Think safety, plan well, add personal touches, and you'll enjoy the task.

THE PERIOD ARTS FAN COMPANY

A COLLECTION of historically inspired, original ceiling fans








Bodega Fan

Industry

Library

www.periodarts.com 888-588-3267 Circle no. 499 Flute





Shingles that install quickly in rows? Stone veneer that's a fraction of the weight of traditional materials? Historically correct siding has never been so high-tech, or so user-friendly.

The Siding Decision BY MARY ELLEN POLSON

E ALL KNOW the mantra about improving curb appeal: paint or replace the front door, swap out cheap or worn door hardware and light fixtures with new, period-appropriate choices, and clear away the clutter.

That's all to the good, but if your older home is still sheathed in aluminum or vinyl siding, you've missed the boat-especially if you're thinking of selling. According to a recent national survey by JELD-WEN Windows & Doors, 82% of real estate agents say a good exterior appearance is crucial to getting potential buyers to walk through the front door. Further, Remodeling's 2006 Cost vs. Value Report found that upgrading existing siding with a premium material delivered a better return than an upscale kitchen remodel, recouping 88% of the cost.

Even if you plan on staying put, there has never been a better time to return the exterior of your home to its original appearance—or perhaps make it a little better. Classic sheathing materials from quartersawn cedar shingles to stone now come in formats that make the materials easier and more cost-effective to install.

Take the cedar shingle, a classic since the colonial era. The best are quartersawn (also called vertical grain), producing a tapered shingle, thinner at the top, and thicker towards the exposed bottom. These days, shingles are precision-cut by machine, squared to install uniformly, and come pre-stained from the factory at a surcharge of just pennies per square foot.

Companies like Shakertown and Ecoshel have gone a couple of steps further without compromising

on wear and longevity. Shakertown's Craftsman Panels, for instance, are 8' long and cut from vertical-grain western red cedar. Not only do they waste less material than traditional shingles, they install up to six times faster. Ecoshel's 4' wide panels (available direct from the manufacturer and due in building supply stores this fall) are machined with ventilation ridges on the back that allow for air flow (a code requirement) while eliminating the need for a backing behind the shingles. Remarkably, they cost about the same as quality conventional shingles at \$2.88 to \$3.92 per square foot.

Thinking of rebuilding your porch piers or adding a bit of stone to your foundation? Stone veneers are made of natural stone that has been cut and shaped to be lighter, easier, and less [text cont. on page 38]

LEFT: Although they look the same as conventional shingles, Shakertown's panels install much more quickly and come in several traditional cuts. CENTER: Stone veneer from Eldorado Stone has the look and depth of the heavier stuff, but with far less weight. RIGHT: Ward Clapboard Mill still cuts its lap siding radially, from a single tree.

ABATRON Restoration & Maintenance Products

ABATRON'S building, restoration and maintenance products excel at meeting tough challenges. They have been specified for over two decades by architects, government agencies, builders and other professionals for a multitude of applications. The products are based on epoxies, urethanes, acrylics and other materials in wide ranges of viscosity, hardness, flexibility, thermal, chemical and mechanical properties. Below are product highlights:

For FREE CATALOG call 1-800-445-1754

Wood Restoration

WoodEpox®: Structural, non-shrinking adhesive paste is used in any thickness to fill and replace missing wood.

LiquidWood®: Liquid, penetrating consolidant for restoring strength and function to rotted or spongy wood.

Both LiquidWood® and WoodEpox® permanently restore windows, columns, clapboards, logs and most rigid surfaces.

Stone, Concrete, Masonry Restoration

AboCrete: Permanently repairs and resurfaces concrete. Fills cracks and bonds broken sections.

AboWeld 55-1: Slump-resistant structural paste repairs and reshapes stairs, statuary and vertical surfaces.

Abolet®: Structural crack-injection resins that permanently weld back together foundation walls, columns, etc. Prevent water infiltration.



LiquidWood

NoodEpox

ABOCRETE

Restoration of rotted window is easy and cost-effective.



Abocrete can be used to replace missing concrete.

Abojet bonds structural walls.

Moldmaking and Casting Compounds

MasterMold® 12-3: Non-toxic polyurethane paste for flexible, large and small molds. Can be applied on site.

MasterMold® 12-8: Liquid 12-3 for making pourable molds.

Woodcast: Lightweight interior/exterior casting compound.



MasterMold can reproduce capitals, structural and decorative components, statuary and other patterns precisely and cost-effectively.

Structural Adhesives, Protective Coatings, Sealants, Caulks


Abocoat and Abothane Series:

Protective coatings for floors, walls, tanks and tubs.

Wide selection of adhesives and sealants for most environments. Meets specifications for composites, structural and decorative components, indoors & outdoors.



5501 95th Ave., Kenosha, WI 53144 USA Tel: 1-262-653-2000 www.abatron.com



- Authentic, #1 Select WRC Shingles
- Fast, Easy, Perfect Installation
- Built-in Ventilation / Rainscreen

www.ecoshel.com

Circle no. 220

Velvit Products Company

Manufacturers of Fine Wood Finishes • Velvit Oil: an interior wood finish that seals, fills, stains and protects wood in one application. No need to varnish.

 Cabin & Deck Finish: exterior wood finish that is a deep penetrating formula of oils, resins, fungicides and waterproofing compounds that bond to wood fibers creating a moisture barrier

• Chemgard Wood Treatment: anti-mold and mildew treatment ideal or logs that won't be sealed for months after they are milled.

920-722-8355 www.velvitproducts.com

VARD CLAPBOARD MILL Est. 1868 Manufacturers of historical vertical grain clapboards for restoration and new construction P.O. Box 1030 Waitsfield, VT 05673 802-496-3581 www.wardclapboard.com Circle no. 218 CLASSIC GUTTER SYSTEMS, L.L.C.



Circle no. 918 36 MARCH | APRIL 2008

SHINGLES & LAP SIDING

Note: references to "cedar" usually mean western red cedar or eastern white cedar, depending on location of the company.

 BUCKLEY LUMBER (877) 274-5685, cypresssiding.com
 Cypress, hardwood, pine siding
 CEDAR VALLEY HANDCRAFTED
 SHINGLE PANELS (800)
 521-9523, cedar-valley.com
 Shingle panel system
 CRAFTSMAN LUMBER

(978) 448-5621, craftsman lumber.com Quartersawn pine, spruce siding

DOW'S EASTERN WHITE
 SHINGLES (207) 884-8299,
 dowseasternwhite
 shingles.com
 Cedar shakes and shingles
 ECOSHEL (404) 350-0540,
 ecolshel.com Cedar

Sid

panel system with pre-set shingles, built-in ventilation

GRANVILLE MANUFACTURING
CO. (802) 767-4747,
woodsiding.com
Spruce, pine siding

(prefinishing); historic replications; cedar shakes, shingles

HIGHLAND CRAFTSMEN
 (828) 765-9010,
 barkhouse.com
 Rustic bark shingles in poplar
 MICHIGAN PRESTAIN
 (800) 641-9663,
 michiganprestain.com
 Cedar siding, shingles,
 and shingle panels
 SHAKERTOWN (800)

426-8970, shakertown. com Prefinished vertical-grain heartwood shingle panels • WARD CLAPBOARD MILL

(802) 496-3581, ward clapboard.com Quartersawn spruce, pine siding WESTERN RED CEDAR
 LUMBER ASSOCIATION
 (866) 778-9096,
 realcedar.org Promotes
 cedar suppliers
 WHITE CEDAR SHINGLES
 (989) 731-1757,

whitecedarshingles.com Cedar shingles (including fancy cuts), beveled siding



Eastern white cedar shingles, like these from Dow's Eastern White Shingles, look better on a "New Englander" than aluminum siding.

e by Side	Traditional On	Cost (per square ft.)	Pros/Cons
WOOD SHINGLES (QUARTERSAWN)	Early American (New England), Shingle Style, Queen Anne (upper courses), Arts and Crafts, Colonial Revival (Cape Cod styles)	\$3 to \$4, including "systems" (add +/50/sq. ft. for prestaining)	Easy to install; long-lived (50 years or more) with proper maintenance; left natural, they weather to grey
WOOD CLAPBOARDS (QUARTERSAWN)	Federal, Greek Revival, Stick Style, Folk Victorian, Queen Anne (Iower courses), Colonial Revival	\$2 to \$4	Original siding from old-growth wood has exceptional longevity; new siding may not be as long-lived
STONE	Georgian (quoining), Richardsonian Romanesque, Shingle Style (lower courses), Tudor Revival (accents), Arts and Crafts (porch piers)	\$7.50 to \$10	 Creates high-end appearance; expensive and requires skill to install
BRICK	Georgian, Federal, Second Empire, Colonial Revival, Prairie Style, Chicago Bungalow	\$2 to \$3	Low maintenance, although repointing needed after 60 years; 60% of expense is labor to install



BRICK, STONE & METAL

BUECHEL STONE CORP. (800)
 236-4473, buechelstone.com
 Natural stone veneers in
 traditional patterns
 BORAL BRICKS (800) 5BO-

RAL5, boralbricks.com Molded "17th Century" brick • CHAMPLAIN STONE (518) 623-2902, champlainstone.com Architectural granite, sandstone, limestone • CONNECTICUT STONE

SUPPLIES (203) 882-1000, connecticutstone.com Natural stone veneers • ELDORADO STONE (800)

925-1491, eldoradostone.com Architectural stone veneers in a variety of patterns

GAVIN HISTORICAL BRICKS (319)
354-5251, historicalbricks.com
Salvaged historic brick

 LOST CREEK STONE (616) 738-0760, lostcreekstone.com Limestone veneers, cut stone

OLD CAROLINA BRICK CO.
 (800) 536-8850,
 handmadebrick.com

Hand-molded brick

OLD MISSISSIPPI BRICK & HEART
PINE CO. (662) 252-3395,
oldmississippibrick.com
Hand-pressed brick

ABOVE: (left) Panel shingle systems, like those from Ecoshel, minimize waste without compromising coverage. (right) Champlain Stone's ashlarpatterned Corinthian Granite.

PINE HALL BRICK (800)

334-8689, pinehallbrick.com Face brick

. ROBINSON BRICK (800)

477-9002, robinsonbrick.com Brick and natural stone veneer

• RMG STONE (800) 585-5636, rmgstone.com Stone veneers, granite building stone

• W.F. NORMAN (800) 641-4038, wfnorman.com Galvanized metal siding

SIDING FINISHES & CARE

CABOT STAINS (800) USSTAIN, cabotstain.com Stains

and prefinishes for shingles, siding • DALY'S PAINT & DECORATING WOOD FINISHES (800) 735-7019, dalyspaint.com Tung-oil

based stains

 PENOFIN (800) PENOFIN, penofin.com Oil and waterbased wood finishes

• SIKKENS WOOD FINISHES (866) SIKKENS, nam.sickens.com Solid, clear, and translucent wood stains and finishes



YOUR SOURCE FOR HISTORICALLY ACCURATE MILLWORK

mouldings stairs mantels columns lumber

VIEW OUR CATALOC ONLINE

www.mccoymillwork.com 888.236.0995

Circle no. 406

Restoration. Decoration.

Fine hardware for your home.

HouseofAntiqueHardware.com/ohi 877.223.2613



Decorative Metal Ceilings Original turn-of-the-century patterns

Using eighty year old dies, the W. F. Norman Corporation is once again producing metal plates for the design of ceilings and wall coverings. Their growing popularity stems not only from nostalgia but from their beauty, permanence, fireproofing and economy.

The fullness of the Hi-Art[™] line – including center plates, corner plates, border plates, cornice and filler plates – permits classic designs to be produced that are architecturally proportioned for an exact fit.

Write for reproduction copy of 72 page illustrated catalog. Price \$3.

W.F.Norman Corporation

P.O. Box 323 • Nevada, Missouri 64772 • 1-800-641-4038 Fax: 417-667-2708

Circle no. 128



Ecoshel's shingle panels come with removable guides for precise, "code-perfect" installation.

costly to install. Stone veneers come in two general thicknesses. The first is about 4" to 5" deep, making it suitable as a facing material for walls or porch piers that require the appearance of depth. Veneers between 1" and 2" thick are ideal for flat surfaces like exterior walls and foundations.

DESTRE

What's more, veneers are cut and color-mixed in patterns that recall high-end period facades, from square-cut ashlar foundations to Chateauesque limestone. Like face brick, stone veneers aren't structural, and they are only finished on the sides intended for exposure. Machining the stone makes it easier to produce items like keystones. There are even veneers that turn corners like ridge caps or V-cap tile. Some river rock "patterns" (Eldorado's, for example) are actually composed of complete small to medium-sized rocks.

As of yet, no one has improved on quartersawn lap siding, cut radially from a single, tightly grained tree, the way Ward Clapboard Mill does it. Those looking to re-side a house missing its original sheathing should choose wood with a tight grain, cut the traditional way. Those considering brick for repair or an addition will be happy to know that manufacturers like Old Mississippi Brick still turn out hand-pressed molded bricks, with just as many charming irregularities as the ones on houses built two centuries ago.

Rare Parts

ALL OLD

CRATED &

Sitz Baths, Kitchen Sinks,

SHIPPED ANYWERE

BOUGHT & SOLD

BATHROOM ANTIQUES

for information, call or write

9645 Sylvia Ave.,

Northridge, CA 91324-1756

(818) 772-1721

www.vintageplumbing.com



You've trusted our twenty huminous shades of Milk Paint to brighten your porous surfaces since 1974. Now we've created a new, flat formula designed specifically for walls and other nonporous surfaces. SafePaint Organic Milk Paint is organic, biodegradable, permanent, durable and non-polluting.

Try our "love it or it's free" no-nonsense 100% money back guarantee

(866) 350-MILK (6455) 436 Main Street · Groton, Massachusetts 01450 View color samples and more information on our website at WWW.MILKPAINT.COM

Circle no. 54

erything you need to create with concrete

www.buddyrhodes.com

materials molds training custom projects

It's all about the finish[™]...



The Highest Quality ~ The Lowest Toxicity

Polymerized Tung Oil Wood Finishes For Floors, Walls, Cabinetry & Fine Furniture Use on any Wood or Porous Stone Formulated for Interior and Exterior Applications Sutherland Welles Ltd.[®] toll free 800-322-1245 www.tungoilfinish.com



Fall in Love With Your Old House, Again

BY CHARITY VOGEL

R EMEMBER when you first moved in? If you're like me, you were giddy with the promise of it all. Every time you came home, or went up the staircase, you got a flush of excited, eager happiness, filling your senses, making you think: *I can't believe I got this house! Wow.*

It's an awful lot like falling in love. Yes, the first time I laid eyes on my house, I knew, just the way Rhett knew about Scarlett, Bacall about Bogie, Lady about the Tramp. *This is the one. Don't let her go.* So, despite a glaring age difference, we took the plunge, my 109-year-old Victorian and I. A scrap of paper (okay, a mortgage, not a marriage license) bound us legally and morally. Our fates and fortunes became one, and the first year or two, like so many honeymoons, was sheer bliss.

But time passes, and projects happen. Little things that once seemed so endearing—the squeak in the hall floor, that crack in the parlor plaster—begin to grate. Contemplating a stack of contractors' bills led me to more doubts. Since when had

this relationship grown so expensive to maintain? I Here are 25 ways to rekindle the flame.

even started to wonder about our long-term happiness.

Then one day I made an important discovery. Walking up the hill behind my house, in the late afternoon sun, I approached the majestic 1898 structure **1.** FIND BABY PICTURES: an original blueprint or old photos of your house. (Check with town hall, the local historical society, or relatives of previous owners.) Look for secrets and familiar features; marvel at the changes over time.

from a different angle, one I don't normally see. Huge maple trees framed the back wall of the house, which, in the rich golden sunlight, was as neat and fresh as a new notebook page. Obscured were the spots where the blue paint was peeling, the white trim dingy, the kitchen windowsill rotted. All I could see was elegance of form and homespun beauty. This is what I had fallen in love with. That's when it hit me: love affairs with houses are like love affairs with people. Just as fickle, and, underneath it all, just as tenacious.

Affairs of the heart may wither, but you can rekindle them. You must experience your old house in a way that helps you remember why you fell in love.


Trust me: the magic is still there. Maybe we all need a little coaching. This is, after all, one of life's most important relationships. And so what follows are 25 ways, from the low-key to the wild and crazy, that I've learned to rekindle the flame. Remember what drew you, invest in your partnership, and celebrate what you have. Al Bar Wilmette PLATERS

www.albarwilmette.com • 1.866.823.8438 127 Green Bay Road, Wilmette, IL 60091

Al Bar-Wilmette Platers is the finest antique metal restoration shop in the country. If you're restoring a home, give us a call. Our artisans, who have 250 years of collective experience, take great care to preserve the hardware's original fine detail.

• PERIOD DOOR HARDWARE

- •FINE PLATING & SPECIALIZED FINISHES
- DOOR HARDWARE & RESTORATION
- LIGHTING RESTORATION & WIRING
- CUSTOM ARCHITECTURAL HARDWARE



2. RELAX. Hang a porch swing. Now sit in it for at least - an hour. (No cheating: a full hour.)

3. ADD OR CHANGE THE CURTAINS in the most prominent windows. Replacing tattered vinyl shades with lace panels will put your Cinderella in a ball gown.

4. ORDER FANCY STATIONERY with the name of your house and its address. (Calligraphy is nice; black ink on cream-colored paper always looks classy, or try maroon or navy-blue ink.) What's that, your house doesn't have a name? See number 5.

5. a distinguishing feature of the house or its location and let it suggest a name. (Fictional Anne lived at Green Gables, Four Winds, Windy Poplars, and Ingleside, each name a rich image.)

6. tion project you finish. Neighbors will gawk and you'll feel so proud.

7. CREATE A SCRAPBOOK, a fond album for the future. Keep before-and-after photos, samples of old and new wallpapers and paint colors and fabrics, plus a handwritten journal of your work.

8. KETCH OR PAINT YOUR HOUSE—yourself. See things you've taken for granted.

PERFUME COULDN'T HURT: put out bowls of potpourri for the season, such as pine, lilac, freesia, lily, pumpkin, apple and cinnamon.

10. HIRE A MEDIUM or psychic to walk through with you, channeling the history and spirits of various rooms. Remember what drew you in, invest in your partnership, and celebrate what you have. The magic is still there (between you and your old house).

Take the results as seriously or nonsensically as you like.

11. CREATE A COZY and inexpensive vignette, even if good furniture is still in the future: paint a fleamarket table and add a lamp, or some vases from a thrift store. Put fresh flowers in the entry hall or on the table.

12. DECORATE YOUR FRONT DOOR OR PORCH like you mean it, with seasonal decorations that play up your colonial, Victorian, or Tudor house.

13. COME UP WITH A TRADEMARK COCKTAIL for parties at your house, naming it for a unique feature. A Plastered Wallbanger, anyone? How about a Stained Glass Spritzer?

Low-key romance: a bowl of potpourri, a time-out in the porch swing. On the wild side: psychics and cocktails.

14. INVEST IN A LAMP that you love, whether new or an antique, and place it in a key window. Leave it on every night, a beacon of friendliness that welcomes you home (and gives passersby the thrill of an illuminated room).

15. **PAINT A SMALL ROOM**, like a bathroom. Pick one small project and finish it.

16. TAKE "FOUR SEASONS" PHOTOGRAPHS of your house: the same shot, same angle, and the same time of day. Frame them together.

17. REPAINT YOUR FRONT DOOR, and try a brand-new color for maximum effect. Like a new lipstick, it's easy but it'll get noticed.

18. FLY AN AMERICAN FLAG on the porch; it's an old-house tradition. What about ordering a historic flag with the number of stars that correspond to its date of construction?

19. GIVE A QUICK SPIT AND POLISH: move the trash cans, sweep the walk, plant some marigolds, add a wreath or potted vines. Wash the windows!

20. RESTORE ONE ORIGINAL ELEMENT to your house. Use salvaged, custom, or quality reproduction parts. It might be anything from a doorknob to the porch railing.

the old wallpaper at the back of closets.

22. STUDY YOUR HOUSE from different angles—looking . through a camera lens or framed by your fingers. Notice juxtapositions, angles, and details. Commission a portrait of your house, from your favorite angle.

23. FIND THE GRAVES of the original owners of your home, and plant some flowers there.

24. CHANGE THE TRIM COLOR (experiment!) or pick out details of the cornice or porch next time you paint. It's like a new outfit!

25. BUY A BEAUTIFUL GUEST BOOK for your home—something covered in soft leather or elegant fabric. Keep it in the entry and encourage visitors to write in it. Watch it fill up over the years. nspired by the past, built for the future.

> Spring Street 4-1024

Inspired by the details & charm of English Arts & Crafts architecture, our new "Lighting for the Cottage" collection complements any Shingle, Tudor, Cottage or Bungalow style home.

> Select from five exclusive lantern designs with window and garden detail options to create a fairy tale lantern for your home.


> > Old Beach Road 6-1086



IFORNIA


975 N. Enterprise St. Orange, CA 92867 800-577-6679 www.oldcalifornia.com

LANTERNCOMPAN



FREE Shipping Over 1.3 Million Products Over 600 Manufacturers 5 Year Warranty 110% Low Price Guarantee 888.404.2744







textileguy@aol.com • Online Catalog: archiveedition.com







Setting the standard for traditional tilework subwayceramics.com

Circle no. 46



Grilles & Registers Made to Last a Lifetime

Cast Iron • Cast Brass Cast Aluminum • Cast Zinc



The Reggio Register Co. Dept. E8803, 31 Jytek Road, Leominster, MA 01453

(800) 880-3090 www.reggioregister.com

Sheldon Slate Products Company, Inc.

www.sheldonslate.com Monson, Maine 207.997.3615 Middle Granville, New York 518.642.1280



Custom built to your size

Recessed or surface mounted 14 cabinet styles 8 door styles - glass & inlaid panel 11 woods & finishes Wood or glass shelves 3 hinge finishes

Missionfurnishings.com




decorator's KNOW-HOW



ATELY I've been worrying about the water spots on my granite counters, and the dullness that I've since learned comes from etching. Have I turned into the title character from the 1970s sitcom "Mary Hartman, Mary Hartman?" Probably not, but I am sure my experience is not unique.

I inherited my charcoal-grey counters from the previous owner, who left no care instructions. I knew not to use harsh products like powder- or ammonia-based cleaners, but until I read it online, I didn't know

Caring for Countertops BY MARY ELLEN POLSON Are ring spots and dull scratches the yellow waxy build-up of our time?



I should avoid all-purpose cleaners too, because they slowly dull the surface. "Most household cleaners have a high pH balance and that's what over time removes the seal," says Jim Gray, whose company, Rock Doctor, makes granite cleaners, sealers, and polishes. "You want to use a cleaner with a low pH."

I cleaned and resealed my counters with two Rock Doctor products, the granite cleaner and sealer. Once dry and buffed with a clean towel, the counters looked better, but there were still dull patches and ghostly rings in certain lights. For the rings, Gray suggests applying a poultice (see "Deeper Cleaning," p. 48).

As for the etching, what's done is done: sealers can only pre-

TOP: Troubled by dullness, scratches, or white rings? It's time to reseal your counters. LEFT: Butcherblock makes a great prep surface, as long as it's kept sealed and away from water. OPPOSITE: If cleaned properly, natural stones like granite will stay beautiful indefinitely.





Slate (left) and soapstone (right) are forgiving surfaces that clean up easily with soap and water.





DEEPER CLEANING

One of the reasons information on stone counter care is confusing is that each piece of stone is unique, so it's hard to generalize. If your granite or other natural stone counters are showing those annoying ghostly white rings, try Jim Gray's poultice recipe.

Mix ³/₄ cup of flour with 1 tablespoon of dishwashing liquid. Add enough water to produce a wet paste. Apply the poultice to the damaged area, then cover it with plastic wrap and let it sit over night. In the morning, remove the poultice with a soft-edged tool, like a plastic spatula or wooden spoon.

Fruit-scented cleaners are fine for general cleaning, provided they're low pH or pH neutral (7 or less).

Stone care advice that's good but still laughable? Always wipe down counters as soon as they get wet, and never set a glass on the counter unless there's a *coaster* under it.

vent etching, not remove it. Polishes can help disguise the dullness, but obvious scratches will probably require surface refinishing. Pros use polishing powders, applied wet with an orbital sander fitted with soft synthetic or natural hair pads. Although you can buy a DIY kit over the Internet for about \$150, the job is best done by a professional.

If you can live with the existing damage, a commercial sealer can help prevent further etching. Your seal is good if water beads up on the surface. To tell whether your counter meets this test, dribble a bit of water about 1" in diameter on top and let stand between five and 30 minutes. If the water is absorbed by the stone, you need to reseal it.

Soapstone, used for sinks and counters for hundreds of years, has none of the care dilemmas of granite. It's impervious to chemicals, acids, and heat, so you can use lemon juice with abandon and set hot dishes right on the surface. To help soapstone "cure" from light grey to an even, dark charcoal, apply an initial coating of mineral oil. Reapply monthly until the surface darkens and evens out. You can clean soapstone with any household cleaner, although soap and water is best. Rub out minor scratches with your thumb, or a little mineral oil. Larger scratches can be smoothed out with a bit of 80-grit or higher sandpaper and mineral oil.

Most imported slate is too soft for countertops, but not the fine-grained schist from New York, Maine, and Vermont. Dense and nonporous, slate resists stains and etching from acids like wine and fruit juices. Like soapstone, slate should initially be coated with mineral oil, preferably food grade. After that, simply clean the counter with any household cleaner.



THE CLOSER YOU GET,

the more gorgeous they become.



Introducing Endurian[™] Shutters from Timberlane.

Our perfect combination of old-world craftsmanship, and new state-of-the-art synthetic material (that's right, not wood!) has produced a custom shutter with the classic look and heft of wood, yet requires no maintenance for decades.



And every shutter is built to order, so you can choose from a myriad of styles, colors and options like custom panel configurations, radius tops and

cut outs. Call for a complimentary catalog or visit www.timberlane.com/5058.

TIMBERLANE.COM/5058 800.250.2221 EXT. 5058

Circle no. 891



WOODSTONE

Specializing in the Finest Custom Pegged Mortise & Tenon Wood Windows, Doors and Architectural Millwork Since 1978

800.682.8223 www.woodstone.com




Mineral oil doesn't actually sink into soapstone. It evaporates, speeding the oxidization process that produces the rich charcoal color.

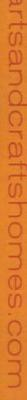
Wood counters, even butcherblock, require more care than other natural materials. John Boos, the butcherblock maker, recommends applying a heavy coating of mineral oil on all sides at least once a month (if you fail to coat one part of the wood, it can dry out and cup). The oil actually sinks into the wood, helping it resist penetration by water, acids, or food. Wash with a cloth with a mild soapy detergent, then make another pass over the surface with a wet, soap-free cloth. Last, and most important, wipe down the cleaned surface with a dry cloth.

Problems common to butcherblock include end checks (where the joints begin to separate along the ends) and splits, which are joint separations along the top of the counter. To heal them, mix one part melted paraffin to four parts mineral oil and fill the damaged areas. Reapply more oil. To remove stains, water spots, or nicks, use light sandpaper or fine steel wool. Then re-oil the countertop.

If you intend on using your butcherblock as a cutting surface, seal and maintain it with a tung oil blend, like John Boos' Mystery Oil, or tung oil for porous surfaces, like Millie's All Purpose from Sutherland Welles. The food safe oil is completely biodegradable.

A QUARTERLY magazine from the publishers of Old-House Interiors and the Design Center Sourcebook and interactive website.







IN THE OWNER OF

TO ORDER: Use the postpaid order cards opposite, or call 800-967-3462 and charge to mc or visa. GIFTS: Your thoughtfulness remembered all year—fill out the gift card opposite or call the number above; we'll even send a card to announce your gift. ermont Soapstone, the art of the "Cook's Kitchen," fittings and fixtures that work with you, don't require excess care and will perform day in and day out for generations. Soapstone reflects the personality of the family that uses it. We return to 100 year old projects, we know that you were left handed and that you took pride in putting up peaches. We know the passage of time. After 150 years we can tell you the quarry your project came from and maybe the maker, old or new we can guarantee our sinks and tops for another 100 years of service, and they will have a history. Take the challenge of living your life to be remembered. Soapstone, for the generations.


Vermont Soapstone Company


Soapstone, for the generations. Since 1856 Phone: 800-284-5404 Fax: 866-263-9451 www.vermontsoapstone.com











OLD-HOUSE APRIL 2008

A SPRING GARDEN RE-IMAGINED

The Connecticut garden at Hill-Stead is a Colonial Revival take on the Romantic European style, conceived by Beatrix Farrand. (page 74)

THE FOREST EVERGREEN

Symbolism and personal allusions are woven into this artful frieze in a bungalow dining room. (page 80) •

IN A SHINGLED MANOR Amidst dark-paneled English Arts & Crafts interiors, the little French sitting room has its own mood. (page 54) ¶



CAPTURING AN ERA

Emily Dickinson's house has yet to be restored; her brother's house next door is a time capsule. Both beg questions about interpreting the past. (page 70)

THE STYLISH RESCUE OF A SENSIBLE HOUSE

Reason to take another look at the Tudors and Colonials of the Forties era: this tidy, pleasant, period-inspired house. (page 64)



IN A Shingled Management EACH ROOM HAS ITS OWN MOOD BY BRIAN COLEMAN L PHOTOGRAPHS BY EDWARD ADDED

54 MARCH APRIL 200

:(1

-

WHEN THEY were looking for a place upstate in New York in 1999, Patty Kiernan and her husband John began to get anxious. Their two-bedroom apartment had become too cramped for their family of four. The real-estate market, however, was booming; they had made several offers, only to be outbid. Then, in Mt. Kisco, an area rich in period homes not far from Manhattan, Patty came across this sprawling shingled manor. Complete with a tower, it had many original features and fittings. Although down at the heels, it was a gracious house that had seen only three previous owners. Original light fixtures lit

many of the rooms; the dramatic staircase and stained- glass windows

Incredibly, this detailed exterior had been clad in white aluminum siding. Overgrown cedars blocked any view of the house from the street. It was a big (7,000-square-foot) mess with a leaking boiler. And love at first sight. OPPOSITE: Designer Iliana Moore and owner Patty Kiernan (right).




on the landing were untouched; handsome box-beamed ceilings had neverbeen painted. The annunciators for the servants rang in each room! (But Patty jokes that no one ever came.) Original furnishings like the dining-room table would be included with the house. Concerns about the aluminum-clad exterior, the sheer size of the house, and its antiquated systems were dismissed. Patty made an offer, buying the place before her husband had even been inside. BUILT IN 1910 by the wealthy inventor Fred Himrod (who developed a treatment for asthma and then wisely invested in an Idaho gold mine), the house was designed in an English Queen Anne or Shingle style, popularized in the 1880s by McKim, Mead and White and other eastern U.S. architects. The tower had a built-in window seat, remnant of a Turkish corner. A wide verandah wraps around the front. Beamed ceilings and broad mouldings lend propor-

tion to the large, open rooms.

The Kiernans contacted designer Iliana Moore, who lives in an early-20th-century home of her own in the Catskills. She helped them devise a restoration plan that was phased over time, as the budget allowed. The first order of business was to get rid of the seventies-era aluminum siding. The old shingles








ROM THE CARVED MANTEL AND PANELED WALLS TO THE COFFERED CEILING OVERHEAD, IT'S THE ORIGINAL OAK WOODWORK THAT MAKES THE LIVING ROOM SPECIAL.

underneath were slathered in layers of lead paint, but enough remained of the original façade to duplicate it. Iliana picked up the autumn palette used on a McKim, Mead and White house in Rhode Island, choosing Cabot Stain's 'Mission Brown' for the body color, with Benjamin Moore's 'Morning Sunshine' on the upper-storey stucco, accented by 'Chrome Green' trim.

Inside, each room was designed for a different experience. The entry hall's formality survives, even as the space was brightened with orangered walls, a color picked from the stained-glass windows (thought to be by Tiffany) on the landing. Woodwork, a formal mix of classical elements and Art Nouveau embellishments, was painted white in keeping with the period's Colonial Revival aesthetic. The small library off the entry hall became a jewel box, pa-

Toasty walls (Benjamin Moore 'Hawthorne Yellow') are tempered with 'Palladian Blue' between ceiling beams in the living room. Lee Jofa's citron 'Prince Regent Stripe' is on a sofa and set of side chairs, while draperies were constructed from Hines 'Le Nuvole', a broad, golden checkerboard silk.



THIS PAGE: For the library, the decorator embellished furniture from tag sales and flea markets with opulent Christopher Hyland fabrics. Ceiling and French Gothic fireplace are original, as is the 1910 annunciator system (bottom).



SMALL LIBRARY BECAME A JEWEL BOX WITH RICH RED, BLUE, AND GOLD 'ALHAM-BRA' WALLPAPER FROM ZOFFANY.

pered with a rich, exotic wallpaper. With the box-beamed ceiling and the original French Gothic fireplace, the library is a cozy retreat on Northeastern winter evenings.

Across the way and through glass-paned pocket doors is the sitting room, once called the music room, done in a lighter, formal French mood to counterbalance the dark, exotic library. Plasterwork and woodwork were brightened with Benjamin Moore's 'Super White', and the original crystal chandelier was cleaned and rewired. Decorator Ilania Moore assembled a set of French-style furniture from Braswell's (a favorite antiques haunt in Stamford, Conn.). She had each piece stripped and painted off-white,



COZY CORNER IN A TURKISH NOOK

VT.

The Queen Anne Revival/Shinglestyle house has a tower. What better place, in the rounded nook off the living room, for a Turkish room or cozy corner—that nod to late-Victorian exoticism? The space is piled with oriental rugs and pillows. Windows are draped with Indian silk saris. Turkish nooks were also tucked into parlor corners and hallway alcoves. Besides oriental carpets, consider kilims and portières, a brass table or a little tabouret.

the forties kitchen

In this 1910 manor house, the original kitchen was in the basement, as was typical. (Cooking smells and heat were thus isolated from the family rooms; and a full host of servants cooked, served, and cleaned up.) The kitchen was moved to the first floor during the 1920s. This once-well-staffed house also has a large pantry for storage and service, off the dining room. . For their kitchen renovation, the family decided on a cheery 1940s theme, using vintage wallpaper along with the red, white, and black color scheme of the period. The old porcelain kitchen table sits on a black-and-white checkerboard floor, a real classic.





ABOVE: The wallpaper in the Forties kitchen is vintage—original paper of the era, never used. OPPOSITE: All new, the kitchen is a period piece with its pantry-style cabinets and such ephemera as the radio and table fan, and the drinking glasses (below, left).

then rubbed and waxed. Wall panels are papered in a lively pattern. The room has an elegant and refined but not overly serious—sensibility.

French doors open from the sitting or music room to the expansive living room. The original oak woodwork is what makes this spacious room special. The dining room remains much as it was when the house was built, light streaming in from the broad windows that overlook woodlands. The 1920s Mediterranean Revival table and dining chairs came with the house, as did the onyx and bronze Art Deco chandelier. The ceiling, with the plaster between beams still in their original Byzantine blue, was carefully conserved. Chairs were updated with Osborne & Little jewel-toned 'Allerton' cotton.

Bedrooms and the third floor are next in line for restoration. But this is already the home that Patty and John Kiernan had in mind. +





THE STYLISH **Rescue** OF A **SENSIBLE** HOUSE

Easy to overlook, the plain but solid houses of the 1940s await restoration by those with new appreciation of the era's design. BY BRIAN COLEMAN | PHOTOGRAPHS BY WILLIAM WRIGHT

FTER HIS DIVORCE, Dan Huckestein needed to find a house quickly. He wasn't too worried; as the former Creative Director of Rejuvenation, he knew the ins and outs of restoration and had a clear idea of what he wanted: something from the twenties or thirties, perhaps, a period charmer, not necessarily perfect, but with potential—and a place he could restore mostly on his own. He wanted to live in an old neighborhood close to his work in Northwest Portland.

When he came across this small, traditional, vaguely Tudor house in the tree-lined Overlook neighborhood, he figured he'd found it—even though the house was built in 1941. Previous owners had raised twelve children in the three-bedroom residence! The house was structurally sound and had such period features as a Romanbrick fireplace and mahogany woodwork. Still, it was worn, and suffering from an awkward sixties remodeling. Lime-green laminate stretched beneath wallpaper decorated with little blue and red Dutch girls. A coat closet blocked the traffic flow in the entry hall. Aluminum storm windows obscured the original 8-over-1 window sash.

Dan could see how the little house would look once rooms were opened up a bit, and period hardware and lighting were added. He signed for the house the next morning.

THIS PAGE: Dan Huckestein reversed a bad remodeling to rescue this 1941 house in Portland, Oregon. Window transoms, a Romanbrick fireplace, and mahogany woodwork were surviving features. OPPOSITE: The den is intimate with a rattan chair and Rodda's tobacco-color 'Windsor Castle' on walls. Dan hung as art the early-1900s painted metal games he found in his parents' attic.







ESSENTIAL SOURCES

 DALTILE Dal-Tile Corp. daltileproducts.com porcelain, ceramic, stone, glass, and metal tiles for all applications
 MARMOLEUM Forbo Flooring. themarmoleum store.com anti-static, washable, colorful real linoleum flooring, in sheets, panels, and squares

REJUVENATION rejuvenation.com lighting fixtures (Gas Age through Atomic Age), house parts and hardware; stores in Portland and Seattle, catalog and internet sales
 RODDA PAINT roddapaint.com paints and coatings for many applications, sold throughout the Northwest



TOP LEFT: The plain exterior is handsome in a period color scheme. An exterior lantern by Rejuvenation plays up Tudor leanings. The house is full of found objects of the era. LEFT: A scrap screen made from leather postcards is a family memento.

Dan looked to the **Colorful interiors** of the 1920s and '30s. He thought about arches, wrought iron, and parrots.


THE FORTIES were a practical time. With a war on and materials rationed, any homes that got built were solid and sensible. This one had never been elaborate. Dan decided to pull it back a bit, to the cheerier late 1920s and thirties, when Hollywood-inspired interiors were colorful and just a little bit exotic. He thought about arches, wrought iron, and parrots.

Dan started by removing that coat closet, opening the passageway to main rooms. Gracious arches, common in the period, replaced narrow doors in the living and dining rooms. He had additional mahogany trim milled and he added a picture rail. After weeks of patient steaming, five layers of 20th-century wallpaper were stripped away. Dan used Rodda Paint's 'Flicker', a burnished gold color, in the main rooms.

Stained mahogany woodwork had been left alone in the entry, living room, and dining room. But it was covered with antiseptic white paint in other rooms. Rather than embarking on a messy and hazardous stripping job, Dan simply painted it Rodda 'Old Brick', a close match to the mahogany, to tie the palette together throughout the house. The downstairs half-bath had been made into an accessible full bath at the expense of the den. Dan tore out the sixties shower to make the room once again a powder room. He used embossed Anaglypta wallcovering on the dado, finishing it to look like old leather. The small adjacent den was opened up to backyard views when Dan installed French doors on the rear of the house.

The large living room boasted its original brick fireplace, which Dan cleaned. The room is furnished comfortably, with family mementoes including his grandfather's scrap screen of leather postcards. (These were made for only a few years at the start of the century—the U.S. Postal Service banned them in 1909.) The dining room





across the hall has an Art Deco chandelier, its original art-glass shades intact.

THE KITCHEN had its original cabinets, but they'd never been of high quality and they sagged. Dan installed new, identical replacements, adding glass in the upper cabinets. Tearing out the sixties beige linoleum, he found the Art Deco original underneath, but it was long past salvageable. He decided on a durable, rust-color Marmoleum floor. As an alternative to hex-tile countertops, Dan chose ceramic tiles from Daltile's 'Festiva' line, using 3x6-in. matte tiles along with lemony 'Chiffon'-color tiles in the 6x6 size, laid on the diagonal with edges finished in a black bullnose.

The kitchen's breakfast nook was a nice amenity overlooking the garden. But it was roughly finished with wooden boards edged in metal seams. He removed the wood, and added an open arch between the nook and kitchen. The upstairs bathroom was odd; Dan tore the





TOP LEFT: A pendant light decorated with a saucy parrot (at left) replaced a utilitarian ceiling fan in the breakfast nook. 'Caramel lce' on walls is both light and warm. ABOVE: The Art Deco mirror (found on eBay) became the front of a recessed medicine cabinet in the upstairs bath.

room down to the studs, enduring a month of showering between sheets of Visqueen [polyethylene sheeting]. The old metal shower stall was badly rusted, and has been replaced by a tiled enclosure. Design of storage cabinets was based on the black-and-white, Art Deco mirror.

Work continues. The basement is becoming Dan's studio (he is an accomplished painter), and the yard is never done. Neighbors told Dan that, each fall, hundreds of swifts would flock to his chimney on their migration south; it was a neighborhood tradition to watch them swoop around the house at dusk. Since he restored the chimney, the birds had not returned in large numbers. Now his annual visitors are coming back to the sound and sturdy house.

Poking around Rejuvenation's back storerooms (the store still sells salvage), Dan found a vintage farmhouse sink to replace the sixties stainless-steel one.

e

3 3

4

CALUMET

12



RIGHT: Emily Dickinson at age 16 in the only definitive likeness of her, one that she and her family dismissed as "unlike her." ABOVE: A souvenir photo of the Homestead, built by Dickinson's grandfather in 1813. LEFT: Emily's pillow; she was a "restive sleeper."



Capturing an Era

The houses associated with poet Emily Dickinson offer an unfiltered experience, so far. They also bring up all the questions and tensions that go with museum interpretation and programming in our impatient times. BY CATHERINE LUNDIE | PHOTOGRAPHS BY JEROME LIEBLING

HENEVER I travel, I include house museums in my itinerary. Often it's painfully clear that these places are struggling financially; even the wealthiest must devise strategies to remain solvent. "Surrounded by Gilded Age beauty your event will create lasting impressions and memories," invites the Newport Mansions rental program. Gift shops are another necessary source of income. Mount Vernon's urges: "Don't just think souvenirs—think remembrances of a historic journey!"

In recent years house museums have faced a new challenge: how to

remain relevant in our technologically jazzed world. Many have devised tours or programs that reflect contemporary cultural and social awareness. At homes like Jefferson's Monticello, tours focus on the African–American experience as a counterpoint to life in the Big House. In a similar vein are the behindthe-scenes tours where one can see dumb-waiters, call boxes, laundry rooms and kitchens, and hear the stories of those who worked them.

Interactive school programs, holiday-themed festivities, the perennially popular ghost tour—all this creative (sometimes campy) programming begs a question from old-house devotees: Why? Isn't the house itself enough? Besides being an important repository of national and local identity, house museums have great architecture, furniture, artwork, landscaping . . . the list goes on. Admittedly we old-house owners have a vested interest; we go for both information and entertainment. But why do house museums have to work so hard to attract tourist attention?

I wonder if the over-restored fixity of house museums makes them unappealing, in this time when we're bombarded with the frantic and frac-



The Homestead

In 1886 a contemporary wrote of the house that it was like "a more saintly & elevated 'House of Usher'," that it was "hard to steer safely among Dickinsons." Here Emily composed the majority of her 1,775 poems and estimated 10,000 letters.

tured, mere "bites" of sound and image. Despite a careful staging of, say, children's toys in the nursery, the houses demand a concentrated exercise of attention and imagination to conjure the lives once lived within. Or perhaps the houses are too grand. Those spare parlors, with chairs lined up against the walls like teenagers at their first dance, just don't look comfy-nothing like the "design on a dime" interiors so popular on HGTV. Or perhaps (unlike the folks one can meet on social networking websites), visitors find it hard to relate to those distant lives, as if all that rigid clothing meant rigid minds.

Never mind.

Like Harry Potter running full tilt at the wall that divides him from Platform 9³/₄, visitors must make an imaginative leap of faith to enter the world of the past. But as a voracious visitor, I know the benefits. And I think the best house museums are those that truly capture an era and the passage of time. For example, the Emily Dickinson Museum in Amherst, Massachusetts, is an enthralling time capsule, even for the distracted BlackBerry addict.

The Museum comprises two houses: the Homestead (Dickinson's long-time home), an 1813 brick





The Evergreens with

Eastlake leather trim on library shelves, metal crown moulding in the parlor, servants' bells, and original wallcoverings, the house is an album of period details. When Austin refused his wife new wallpaper for the entrance hall (while funding his mistress's renovations), Susan tore it in shreds from the walls.

Federal, and the Evergreens, an 1855 Italianate built next door as a wedding gift for her brother. Unlike the original residents of most house museums, Emily Dickinson is not some shadowy figure from the past; her astonishing poetry makes her perpetually relevant. Dickinson's legacy informs every facet of the Museum: collections, exhibitions, programs.

In diametrically opposite ways, the two houses embody the tension inherent in house museums between object-based and idea-based interpretation. However awe-inspiring the Homestead may be—Emily Dickinson actually lived within these walls!—it nonetheless does not




look the way it did during her lifetime. When it was sold away from the family in 1916, Dickinson's stature was as yet unrecognized, and no effort was made to preserve the interiors as she knew them. New floors were laid, mouldings altered, wallpaper stripped, woodwork painted, her beloved conservatory torn down, furniture moved to the Evergreens, where it was absorbed into that home's glut of furnishings. A detailed furnishing plan dovetails with a master plan to refurbish the entire grounds, but this will require a huge fundraising effort. Daunting though this may be, the Museum moves forward slowly and with great deliberation. "We have only one chance to get it right," explains executive director Jane Wald.

It's possible to read personalities into each house: the austere Homestead is very much a reflection of the stern patriarch Edward Dickinson. Emily observed wryly of her father that he "never played." By contrast the Evergreens, home to her brother Austin and his socially ambitious wife Sue, was furnished with Victorian lavishness. It was a showplace, the hub of Amherst society. Both homes thrum with the intensity of lives lived with great intelligence and passion—and with great unhappiness.

It is at the Evergreens that it becomes stunningly clear that house

The entry hall at the Evergreens, in a photo taken in 1993. OPPOSITE: Austin Dickinson's house in 1890. He and wife Susan were avid collectors of art and statuary; the extraordinary collection is largely intact and as they arranged it. A corner of the parlor, called the Green Room by the family. The 1855 house is an Italian Villa.



museums are repositories of both material artifacts and memories. It has been preserved, faded but intact, since the 19th century. The neargothic combination of circumstances that led to this remarkable preservation reads like tabloid fare: Austin and Sue's troubled marriage; his long-time, "hidden in plain sight" affair with another woman; a beloved child lost to typhoid; contested wills; battles over Dickinson's literary inheritance; a foreign-born fortune hunter who causes ultimate ruin.

For the true old-house lover, the Evergreens is nirvana. There is no need to think yourself into the past; once those double doors close behind you, you're there. This is the real thing: not a mansion, not a revival house or a reconstruction, but an upper middle-class house as it actually looked in the 1880s. Never mind that the crimson Morris wallpaper is faded and in places tattered—it's original. A dramatic canvas, Sarah and Abraham at the Court of Pharaoh, hangs over a sagging red velvet and mahogany Empire sofa. Hail Victoriana!

The Evergreens is literally packed to the rafters with the detritus of everyday life, the possessions of a family that was well off in an era that cherished clutter. "We opened what we thought were empty trunks to find 1,500 textiles," says Wald, remarking on the type of curatorial quandary faced when a house and everything that comes along with it is turned into a museum. "There are 150 picture frames, and three to four dozen rugs." How does one go about figuring out what went where, and when? "Inventories are benchmarks; the house was inventoried at Austin's death in 1895 and again at Sue's in the early 1920s."

But is the Evergreens, an extraordinary historic document that has been likened to an archaeological site, to everyone's taste? There are those who want to strip it of its tattered glories, to "restore" it to its original appearance—in other words, to turn it into another pristine house museum. For me, the house holds more value now. Wald captures it exactly: "What happened to the house is an allegory of what happened to the family.

"For most visitors it's a wonderful and unexpected surprise, a treat," says Wald. "A few are affected by the poor air quality. And a very small minority just don't understand how a house could be in this condition." The "design on a dime" crowd, I'll bet.

LFRED POPE

once complained in a letter to his friend, the painter James McNeil Whistler, that it was very hard to find anyone who understood his passion for a growing collection of Impressionist art (including works by Manet, Monet, and Degas). Whistler's reply went something like, "good luck with that." Undaunted, Pope continued to follow his bliss, and his unconventional point of view was inherited by his daughter Theodate, who ca. 1900 convinced her parents to leave their home in Cleveland, Ohio, and join her in the Connecticut hills west of Hartford, where this self-taught architect would design and build them a house.

While attending Miss Porter's School in Farmington, Theodate had fallen in love with that part of New England, and dreamed of liv-

RIGHT: Little was known about the plantings for the sunken garden around the summerhouse at Hill-Stead until plans by Beatrix Farrand were found at the archive at U.C.-Berkeley in the 1980s. ABOVE: One discovery: she planned for early, stately white Darwin tulips.


Spring Garden


The grounds at **Hill–Stead** in Connecticut have been restored, sunken garden and all, with reference to archival plans and a planting list by landscape doyenne **Beatrix Farrand**.

Re-Imagined TEXT AND PHOTOGRAPHS BY KEN DRUSE











THE 1901 HOUSE is less ostentatious and more inviting than most wealthy homes built at the end of the Victorian era; it is a remarkably intact example of an early Colonial Revival country house. Subtle decorating allows for appreciation of the artworks within. • Today the museum is known for having one of the finest collections of Impressionist paintings in the country. According to Theodate's will, they cannot leave the house; you won't see them on loan at other museums. So plan a trip in a season when you will find inspiration in the house's "peace, light and harmony," in the paintings—and in the beautiful garden made by two designing women pioneers. PHOTOGRAPHS BY STEVE GROSS & SUSAN DALEY (THIS PAGE)

TOP: The morning room was redecorated by Theodate Riddle in the 1930s; that's a Monet. TOP RIGHT: The house is decidedly Colonial Revival, with Georgian-era blocked wallpaper and Hepplewhite in the dining room. ABOVE: Antiques mingle with wallpaper and a netted canopy added in 1917. RIGHT: The original butler's pantry, and the "Mt. Vernon porch," an afterthought on the rambling farmhouse.







LEFT: Stone walls form the visual foil for sunken-garden plantings. BOTTOM: Mini boulders in New England are as common as potatoes in Idaho and known as "Connecticut potatoes." If you clear land, you might as well build walls; the resource is free.

ing there, perhaps running a dairy farm. After taking the Grand Tour of Europe with her parents, she returned to Connecticut, eventually purchasing an 18th-century saltbox she named "The O'Rourkery." Her practical education as an architect began with the restoration of this home.

Indeed, Alfred Pope and his wife Ada wanted to own a country estate back East, near family and friends. They eventually amassed 250 acres, on which would be built Theodate's second exercise in onthe-job architectural training. She sited the Pope house at the crest of a hill, working with Edgerton Swartout of the New York firm of McKim, Mead and White to design the large clapboard farmhouse. She planned to make the grounds of the estate named Hill-Stead into a romantic landscape, in the style of those she'd seen in Europe. Theo-

The color scheme evolves through the seasons; but in the early spring, the sunken garden is **all in white**, with the Darwin tulips and **crabapple trees** recommended by Beatrix Farrand.



date also created a formal sunken garden in front of the home with a summerhouse, a place for guests to gather, as its central feature.

In the spring of 1901, Alfred, Ada, and Theodate moved into their "great new house on a hilltop," as American novelist and occasional houseguest Henry James described it. Theodate went on to have a successful career in architecture unconventional, to say the least,

WHAT'S IN YOUR YARD?

My folks built their ranch house on the site of an old house that had burned down. We had a typical suburban back yard with a swing set. One day, attempting a daring dismount at the height of the forward sway, I hit the ground and broke through the sod uncovering a deep, brick-lined hole. I was sure I'd discovered the legendary passage to China. Lacking wanderlust, my parents covered the opening with a sheet of plywood.

Some may build a house in an old pasture, but most of us live on land previously occupied, whether we have an old house or not. Gardens are ephemeral; untended, they fade. Remnants in the form of woody plants, however, even hidden architecture, may survive.

When I think back on our old homestead, I remember there was indeed evidence of the former dwelling's landscape: a stand of aged rhododendron, a hedgerow filled with shrubs like the Chinese snowball with fluffy-white flower clusters (common then, but rare today). When Hill-Stead's sunken garden was replanted during the 1980s, it was next to impossible to find many of the old varieties listed by Beatrix Farrand. Thankfully, due to an increasing interest in heirlooms, growers are reviving tried and true plants. Quite a few are available through specialty catalogs as seeds, bulbs, and potted plants.

If you don't have evidence in the form of old photographs of your landscape, you can still find old magazine articles from your period featuring what were contemporary garden styles and examples. (Then there's this magazine.) Periodicals often published bound garden annuals, some of which I have found in antiques shops.

Before starting a new garden on old ground, take an inventory of any existing trees, shrubs, and, perhaps, perennials. (Peonies, for example, can live for a century.) As you break ground, be on the lookout for pieces of stone pathways or edging. It's worth poking the soil with a steel pry bar (after locating utility lines). With luck, you may find the beginning of a restorable landscape. In my case, I realize today, I probably found evidence of an old backyard privy. —KEN DRUSE





ABOVE: The summerhouse had been the focal point of the walled area in front of the house since the early 1900s. It deserved a proper setting. LEFT: Beatrix Farrand was engaged to design a plan including radiating perennial beds. **RIGHT: A path forms** the central axis, right through the green and white lattice structure to lead to the sundial.






ABOVE: The grounds of Hill-Stead are in the European Romantic style, but areas around the house are decidedly neo-Colonial, including the barn with its white fence. RIGHT: Farrand specified crabapple trees to bloom in the walled sunken garden; as they fade, they shower the paths and summerhouse with snowy white petals.

for a woman in that time. In May 1915, she traveled to England on the R.M.S. Lusitania, which was sunk by a submarine, but she was one of the lucky survivors, and one year later, at age 49, she married 52-year-old John Wallace Riddle, a diplomat, whom she had met twelve years earlier through Farmington neighbor Anna Roosevelt Cowles.

Her sunken garden was seeded over in grass during the first World War to save maintenance resources and energy, and part of the house was closed off for the same reason. After the war, Theodate decided to embellish the sunken garden by hiring the landscape architect Beatrix Farrand to design a planting plan.

DURING World War II, the garden was again seeded over. Theodate died in 1946, and the grass lawn re-



The grounds were conceived as a **romantic landscape** in the European mode. The formal **sunken garden**, centered on a summerhouse, is in front of the clapboard farmhouse.

mained until the 1980s when volunteers of two chapters of the Garden Club of America, the Connecticut Valley Garden Club, and the Garden Club of Hartford set out to reclaim the one-acre plot. Landscape architect Shavaun Towers and landscape historian Diana Balmori were hired to research the original (ca. 1901) garden. They were to design a new plan based on family photographs and images published in architecture magazines prior to 1910.

But while the garden clubs were finishing their plans, attention was focussed on a citation in Balmori's 1985 book *Beatrix Farrand's American Landscapes*, which listed an undated "commission for the residence of Mrs. J. W. Riddle." This led to a search that found Mrs. Farrand's archives housed at the University of California–Berkeley, and the discovery of her design for 36 beds, specifying every colorful plant to be included. The beds radiated from a central axis created by a path running right through the summerhouse, and leading to a sundial, which Theodate noted upon its arrival was "too large for the space." The sundial remained and can be seen in the garden today. It was decided that the garden restoration should be based on Mrs. Farrand's drawings. The color scheme evolves through the seasons, but in early spring, it is all in white, with Darwin tulips and crabapple trees recommended by Farrand.


KEN DRUSE, "the kid who rescued baby birds and could always be found in the dirt," grew up to be author and photographer of such award-winning books as The Natural Garden and host of the "Real Dirt" podcast. kendruse.com







K




HEN Melody and Steve Von Ruden bought their home in Portland, Oregon, "it felt right from the minute we walked in. CJ's artwork was the icing on the cake." The previous owners had restored the 1912 house, even commissioning CJ Hurley to create a fantasy forest in the dining room frieze. "Our guests' reactions are just so fun to watch!" Melody says. "It's a conversation starter . . . most people absolutely love it."

When the Von Rudens decided to paint the exterior, they, too, went to CJ Hurley and Barbara Pierce, who live four blocks away, for color consultation. "We said, 'we want it warm and welcoming, but true to the period'." Barbara and CJ produced a custom scheme that suited house and clients. [text cont. on p. 84]



ABOVE: The 1912 house is a quintessential Arts & Crafts Bungalow in Portland, Oregon. LEFT: The dining room has original woodwork, sideboard, and windows. The stained-glass panel is recent work by Melody Von Ruden's sister, Debra Schulze.




IT'S PERSONAL

Unlike wallpaper or stencils, this work is commissioned fine art-and CJ Hurley says that means he has a relationship with the clients. "I take a personal approach," he explains, "whether I'm painting or even doing color consulting. Certainly for any interior design, I have to understand their imagery, what's symbolic for them." . The relationship gets even cozier when CJ moves in. Even if the project is only an hour and a half away, he says, he's been up on a scaffold for eight or ten hours and he just doesn't have the commute in him. So "it can get very personal, and I am very careful about my clients' privacy," he says. . When asked about his design process, paints, or artist techniques, CJ demurs. "The way my work has evolved, it's a bit like the days of the Renaissance," he says. "You know, the artist would put screens around him while he worked, so no one would see the process-it was coveted knowledge." His clients do, often, watch him work. But they keep mum. "We have mutual confidentiality," CJ says. "I don't talk about their lives, and they don't tell my secrets."

ABOVE: The "Forest Evergreen" incorporates motifs and symbols important to the client. RIGHT: Barbara Pierce and CJ Hurley were commissioned to create the exterior colors. FAR RIGHT: (and detail) The hand-painted work is done in custom-mixed colors. BELOW: CJ and Barbara (center) with homeowners Steve and Melody.









Natural Wood Flooring

from the forests of Maine Custom milled for your lifestyle

*a tradition of quality *old fashioned service

Maple Red Birch Eastern White Pine Yellow Birch Cherry Oak

A.E. Sampson & Son Ltd

Maine's finest flooring mill 800-769-6196

www.aesampsonandson.com

Circle no. 313



Manufacturer of **Custom Historical Tile**

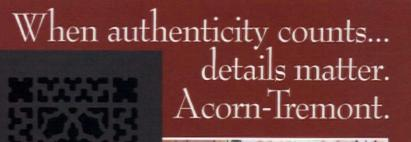
11416 Otter Creek South Road Mabelvale, AR 72103

501.455.1000

- Hexagon
- · 3/4" Square
- ...all other historical sizes!

Visit our Web site: www.restorationtile.com

Circle no. 429





Quality & Craftsmanship forged together for a lifetime

For a FREE catalog. call & request Acorn OHI-408A or Tremont OHI-408T.



1.800.835.0121 www.acornmfg.com rn Manufacturing - Tremont Nail 揮

TREMONT NAIL-

Circle no. 888



Wood Ceiling System



Installs easily like a conventional suspension system.

For more information visit www.acpideas.com or call 800.434.3751 Circle no. 750



WIDE PINE FLOORING BROAD-AXE FLOORING CO. 1320 LEE RD., GUILFORD, VT 05301 WWW.BROADAXEFLOORING.COM

802.257.0064

Circle no. 315



A CLASSIC LOOK IS IN THE DETAILS

Quality Craftsmanship Custom Sizes, Woods, Prefinish Extensive Inventory in Stock #1 in Customer Service

... the necessary detail

Call Today 1-800-545-8368

www.classicvents.com





The bungalow's Douglas fir woodwork has its original shellac finish. CJ Hurley's artwork is inspired by European and American art movements and such artist-architects as C. R. Mackintosh, Victor Horta, Josef Hoffmann, Greene & Greene, and Frank Lloyd Wright.

The artist eschews computer-aided design, uses custommixed paints, and prefers hand painting to stencils. His interiors are fine art, executed in archival-quality materials.

REFERRING TO HIS commissioned interiors, Hurley admits that "what I do is for the rare client. It's not fast, it's highly technical, and it's hyperlabor-intensive . . . I have hideously hunched shoulders." In this case, the clients—previous owners—told him they wanted to feel surrounded by evergreen forest. The husband was passionate about nature, but his role as a doctor left little time for him to be outside. Symbolism is woven into the design: "For example, Celtic knots that show up in roots refer to Dan's Scottish heritage," Hurley explains.

This project logged 324 hours, 215 of them in on-site drawing and painting. "I do remember it went over time, and we added some elements," the artist recalls. (Clients agree to a project price beforehand, which is not contingent on the actual time spent.) A room frieze or some feature painting runs \$8,000–10,000. The top end might be a really intricate room with a lot of painted surfaces, running \$25,000. "I'd say my average project runs between \$14,000 and 18,000."

This sort of wall art is uncommon today, and has been "since the Depression years of the WPA," says CJ Hurley, who also maintains a fine-arts studio producing works in watercolor, acrylics, mixed media, gesso, and metalwork including répoussé. (He also offers several limited-edition works.)

"I would love to have one of CJ's art pieces someday," Melody Von Ruden says. For his part, CJ Hurley says that the house couldn't have found better next-owners. "You can imagine that we worried about what would happen. Would somebody come in and paint the walls white?" No way.

CJ HURLEY and BARBARA PIERCE, CJ HURLEY CENTURY ARTS, custom interiors and fine art. Portland, OR: (503) 234-4167, cjhurley.com



Circle no. 365

www.WIDEPLANKING.com


Designed For Radiant Heat & Concrete



PLANKMAKER The Wide Plank SolutionTM 1-800-755-1789

Antique Floors of Distinction





Circle no. 939

Circle no. 269

designer SPECS

What flooring material stands up best to abuse? The results may come as a surprise to many, but not to anyone who owns an old house.



FAR LEFT: (top) Heart pine like this example from Carlisle Wide Plank Floors has a dense structure that naturally resists scuffs and other abuse. (bottom) AFM Naturals Oil Wax Finish is a plant-based penetrating oil for new or old unfinished woods. LEFT: Forbo's trademark Marmoleum is an updated version of linoleum offered in broad range of bright colors and patterns. Also bacteria resistant and low-allergen, it's great for households with kids. ABOVE: Mancos Slate in beige and talus from Armstrong offers pattern and color in a premium vinyl.

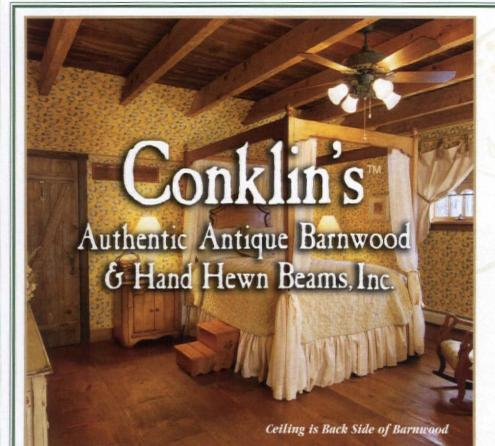
Hard Knock Flooring BY MARY ELLEN POLSON

T ILE CRACKS. Laminates can wear through after just a few years of hard use. Softwoods like fir and pine have a tendency to show heel marks and depressions, even when they're in upstairs bedrooms. That's why hardwoods were historically preferred downstairs, in the rooms with the most foot traffic. To folks who live in houses with century-old floors, it seems natural that hardwoods like oak, maple, and cherry stand the test of time even in homes where generations of children have come and gone.

Certainly, hardwood floors occasionally need freshening: a new coat of varnish or tung oil every few years, or more sparingly, sanding and refinishing. (There are also many new products on the market that promise to revive a wood floor without re-sanding; see "Finishes and Revivers," on page 88). At \$5 to \$12 per square foot, a solid wood floor may show nicks and scratches, but it also has a longevity measured in decades rather than years. Most vinyl and laminate floors have a lifespan of 15 years or less. As a rule, if you can cut it with a Kraft knife, you've chosen a short-term fix.

For many people (especially those who have kids and/or pets), a short-term floor may be an economic necessity, especially for baths and kitchens. Before you plunk down cash for a residential-grade vinyl or stone- or wood-look laminate, however, consider linoleum or (commercial grade) vinyl composition tile (VCT) instead. Both materials are historic: linoleum was invented more than a century ago, and the oldest vinyl tiles date to the 1920s. In both, the pattern goes all the way through from top to bottom, so they wear longer without looking worn. They also offer just as much potential for pattern and color as any laminate.

That's an important consideration when you think of what's inevitably in your floor's future. "It's not just spills and dirt, but stickers, crayons, markers, glitter, glue, and inevitably (the off-putting) barf," says contributing writer Catherine Lundie, the mother of a 3-year-old. For that reason, pattern and color (especially traditional linoleum looks such as jaspé and marbled effects) can be a welcome means of camouflage. Resilients also [text cont. on page 90]



Circle no. 815

Create a sense of warmth and elegance in any home with products from Conklin's.

From hand-hewn beams, 2" plank and pole rafters, to barnwood siding and flooring

Let us help you create the room of your dreams.



RR1, Box 70

Susquehanna, Pennsylvania 18847

For a brochure call: Phone (570) 465-3832 or visit our website: www.conklinsbarnwood.com

> To find your local retailer visit www.themarmoleumstore.com.

Marmoleum click is available in 18 colors in panels (approx. 12" x 36") and squares (approx. 12" x 12").

www.themarmoleumstore.com 866.MARMOLEUM (866.627.6653)



Through the windows of your mind, to the floors in your home, every room should be a reflection of those who dwell within them. When you select Marmoleum[®] click flooring, you are choosing the richest, most durable, allergen-free and vironmentally sustainable floor on the market today.

Marmoleum click will cushion the soles of your feet and bring warmth to your soul, making all of life's moments memorable.

marmoleum click

Rodbo



creating better environments

HARDWOODS & HEART PINE . A.E. SAMPSON & SON (800) 769-6196,

aesampsonandson.com • ANTIQUE & VINTAGE WOODS OF AMERICA (518) 398-0049, antiqueandvintagewoods.com • AUTHENTIC PINE FLOORS (800) 283-6038, authenticpinefloors.com • BROAD-AXE FLOORING CO. (802) 257-0064, broadaxeflooring.com • CARLISLE WIDE PLANK FLOORS (800) 595-9663, wideplankflooring.com • CARLSON'S BARNWOOD CO. (309) 522-5550, carlsonsbarnwood.com • CHESTNUT SPECIALISTS (860) 283-4209, chestnutspecialists.com • CONKLIN'S AUTHENTIC ANTIQUE BARNWOOD & HAND HEWN BEAMS (570) 465-3832, conklinsbarnwood.com • COUNTRY ROAD ASSOCIATES (845) 677-6041, countryroadassociates.com • CRAFTSMAN LUMBER CO. (978) 448-5621, craftsmanlumber.com • GOODWIN HEART PINE COMPANY (800) 336-3118, heartpine.com • GRANVILLE MANUFACTURING CO. (802) 767-4747, woodsiding.com • HEARTWOOD PINE FLOORS (800) 524-7463, heartwoodpine.com • MOUNTAIN LUMBER COMPANY (800) 445-2671, mountainlumber.com Antique heart pine, hardwoods • OLD MISSISSIPPI BRICK & HEART PINE CO. (662) 252-3395, oldmississippibrick.com • OLD WOOD WORKSHOP (860) 655-5259, oldwoodworkshop.com • OLDE WOOD LTD. (866) 208-WOOD, oldewoodltd.com • PIONEER MILLWORKS (800) 951-9663, pioneermillworks.com • PLANKMAKER (800) 755-1789, wideplanking.com • RAMASE GENUINE OLD BUILDING MATERIALS (800) WIDE-OAK, ramase.com • SYLVAN BRANDT (717) 626-4520, sylvanbrandt.com • WHAT IT'S WORTH (512) 328-8837, wiwpine.com • THE WOODS COMPANY (888) 548-7609, thewoodscompany.com

BELOW: Stone Tone Stain from Kemiko interacts with minerals in a concrete floor to give the material the look and feel of natural stone. RIGHT: Polymerized tung oil from Sutherland Welles can be re-applied to refresh the floor periodically, without re-sanding.



RESILIENTS (Linoleum, Vinyl, etc.) • ARMSTRONG (877) 233-3823, armstrong.com Linoleum, commercialgrade vinyl tile (VCT) and sheet flooring • FORBO FLOORING (866) MARMOLEUM, themarmoleumstore.com Natural linoleum in colorful, easy-to-install panels and squares • LINOLEUM CITY (323) 469-0063, linoleumcity.com Natural linoleum, cork, marbleized linoleum, sheet vinyl, vinyl composition tile • NOVA DISTINCTIVE FLOORS (866) 576-2458, novafloorings.com Linoleum floors and cork underlayment



FINISHES & REVIVERS

AFM SAFECOAT (619) 239-0321, safecoat paint.com Organic penetrating finishes and sealers . BIOSHIELD (800) 621-2591, bioshieldpaint.com Eco-friendly finishes for wood, stone, and cork = BONAKEMI USA (800) 872-5515, bonakemi.com Wood floor refresher and cleaning care for stone and other surfaces - MINWAX (800) 523-9299, minwax.com Wood stains and finishes REAL MILK PAINT CO. (800) 339-9748, realmilkpaint.com Tung oil for wood . ROCK DOCTOR (866) 275-3536, rockdoctor. net Stone polishes, sealers - SUTHERLAND WELLES (800) 322-1245, tungoilfinish. com Polymerized tung oil for wood . VELVIT PRODUCTS CO. (920) 722-8355, velvit products.com Combination wood stain, sealer, and finish = WATERLOX COATINGS (800) 321-0377, waterlox.com Tung oil for wood

STONE & CONCRETE

 BUDDY RHODES CONCRETE (877)
 706-5303, buddyrhodes.com Custom concrete floors = DOWN TO EARTH BY IRONROCK
 (800) 325-3945, downtoearthtile.com Durable ceramic tile that mimics brick and stone = GREEN MOUNTAIN SOAPSTONE (800)
 585-5636, greenmountainsoapstone.
 com Soapstone slabs and tiles = KEMIKO
 CONCRETE STAIN (903) 587-3708, kemiko.
 com Stains that replicate the look of marble or glazed stone on concrete = M. TEIXEIRA
 SOAPSTONE (877) 478-8170, soapstones.
 com Soapstone tile and flooring

 RMG STONE PRODUCTS (800) 585-5636, rmgstone.com Vermont slate
 SHELDON SLATE PRODUCTS (207) 997-3615, sheldonslate.com Slate floor tile
 TILE SHOWCASE (617) 926-1100, tileshowcase.com Natural stone
 VERMONT SOAPSTONE (802) 263-5404, vermontsoapstone.com Soapstone

INTRODUCING PRE-COLORED & TEXTURED COLUMNS

This is the one you've been waiting for.

The Benefits

PRE-COLORED & TEXTU

5 W. LAMBERT ROAD | BREA, CA 92821 | (714) 257-9600 (LOCAL) | (714) 257-9628 (FAX) | WWW.PACIFICCOLUMNS.COM

Endura-Stone M Series _____

PACIFIC COLUMNS

A MASTERPIECE OF DESIGN AND CRAFTMANSHIP



ENDURA-STONETM COLUMNS - PRE-COLORED AND TEXTURED Introducing the newest members of the Endura-StoneTM family – The first truly maintenance-free fiberglass columns, now available in White, Sandstone, and Pebblestone. Traditionally, composite (FRP) columns require priming and painting, but with today's advanced materials, we are able to eliminate the typical maintenance associated with finishing standard composite columns.

These columns feature a non-porous textured design, which gives the look and feel of natural stone while still impervious to moisture damage commonly associated with lesser textured column materials. This column is built with the same specifications and durability as the traditional Endura-StoneTM column, but also features a UV resistant color and texture which eliminates the need to prime, paint, or re-paint for life.



PEBBLESTONE

WHITE

GREAT OPTIONS

Colored columns are textured to give the look and feel of natural stone with a strikingly realistic appeal. Once installed, simply relax and enjoy the columns for the rest of your life. No priming, painting, repainting, or replacing –



SANDSTONE

guaranteed. Because pre-colored columns are colored throughout, they will never fade or need touch up painting.

ENDURA-STONETM COLUMNS - READY TO PAINT

If your project calls for a completely smooth column, or custom color application, the Endura-StoneTM Ready to be Painted column is ideal for your needs. It is available in any standard or custom size, either fluted or smooth, and is designed to support all styles of decorative capitals and bases.





Circle no. 262

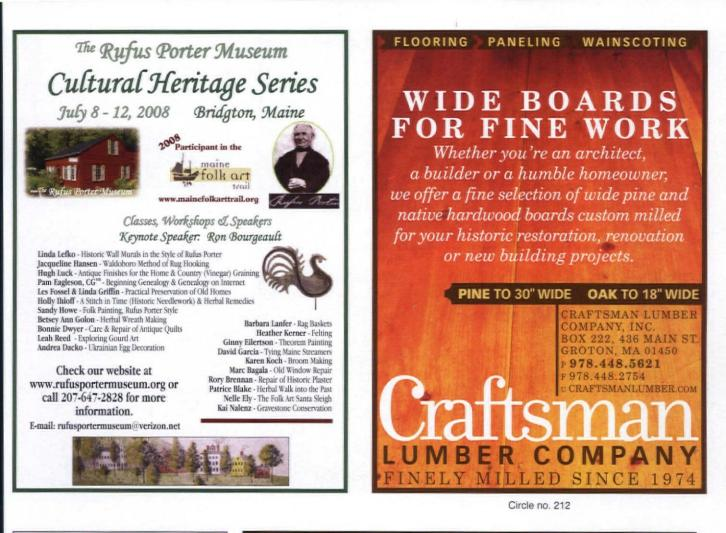


clean up easily with just a quick mop.

Of the two, vinyl can cost as little as 30 cents per square foot, according to "The Complete Guide to Flooring," an online guide at Armstrong.com. Premium vinyls like VCT can range up to \$5 per square foot. Installation costs for vinyl are low: 75 cents to \$2 per square foot. The cost of linoleum falls into the same range (between \$2 and \$3 per square foot), but installation can run twice the cost of the material.

At the other end of the spectrum, stone may be the hardest working material of all, despite the expense (\$5 to \$15 per square foot and up, depending on thickness, tile size, and factors like rarity). Some people dislike stone's hardness (based on the unproved theory that dropped items break more easily on stone versus wood or vinyl). Others find stone to be more forgiving for just that reason. I once dropped a bottle of olive oil on the dark stone floor of a vacation rental. Horrified, I immediately wiped up the excess, but had little luck removing the soakedin oil. By the end of the week, you couldn't even tell there was a stain. For high-traffic areas, stone- or earth-colored stone is probably the best bet-although white marble that's been sealed can still look good if it's cleaned regularly.

The choice, ultimately, is yours: sturdy resilient, stone, even concrete are all options for flooring that's sure to take abuse. If you still want wood, here's a tip: choose a pretty "character grade" heart pine or hardwood (the kind with knots or other signs of natural or manmade distress, like saw marks). Your new floor will not only please you aesthetically, it should also help camouflage life's little mistakes.





Joe Rizzo, Proprietor

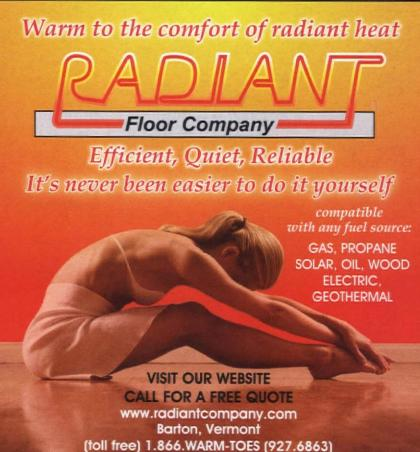
"AUTHENTIC 19TH C. BARNWOOD IS MY BUSINESS"

- FLOORING: Chestnut, White Pine, Oak, Heart Pine, Cherry, Hemlock & more
- Random widths from 3"-20"
- BARNSIDING: faded red, silver-gray and brown
- HAND-HEWN BEAMS: up to 13" wide. Random Lengths

Large quantities available Deliveries throughout the USA

COUNTRY ROAD ASSOCIATES, LTD. 63 Front Street, P.O. Box 885, Millbrook, NY 12545 Open Tues.-Sat. 10AM-4PM Sun. & Mon. by appointment 845-677-6041 Fax 845-677-6532 www.countryroadassociates.com

Circle no. 865



Circle no. 306




Your Copper Range Hood is on the 'Net www.CopperRangeHoods.Net



Circle no. 131



Circle no. 73 92 MARCH | APRIL 2008



SOAPSTONE WARMTH

Handcrafted for 28 years! Our high efficiency wood and gas stoves combine the comfortable warmth of soapstone with the grace and beauty of fine furniture. Soapstone is nature's most beautiful, durable and efficient stove material. It absorbs twice as much heat as metal and releases it steadily and evenly, long after the fire has died down.

Free Color Catalog Name______ Address City/State/Zip______ Email Woodstock Soapstone Co. Inc. 66 Airpark Rd., Dept. 3197 West Lebanon,NH 03784 WWW.WOOdstove.com

Toll Free 1-888-664-8188

ROY ELECTRIC LIGHTING CO Circle no. 11 Whether a stately Georgian or a remodeled tenement, the houses of Charleston have something fine and particular about them—an elegance, a quality of light.

Charleston's Houses

HARLESTON, South Carolina, is a special place, all the more so for lovers of old houses and interior design, architecture, gardens (and steeples). Despite destruction by war, hurricanes, a violent earthquake, and urban renewal, the city retains many historic buildings and neighborhoods. There's a palpable feeling of pride here, well earned and graciously shared.

Houses are well kept, trees pruned and gardens lush. Were you to be invited inside, you'd find something quintessentially Charleston about the interiors, too. They display elegance and refinement, an embrace of quality, even luxury, but with a sure sense of when to stop. Like the people of Charleston, the houses have good manners.

All this is apparent in the book *Charleston* by Susan Sully.

Her inclusion of exterior views of the houses along with their interiors gives readers the sense of having been there. The book introduces the city through its historic houses, which include several beautiful house museums along with private homes that



TOP LEFT: The flying staircase is in the center hall of the Federal-period Nathaniel Russell House. TOP BIGHT: The oval dining room at the Russell House is an elegant space; peach walls and gilded mouldings would have glowed in candlelight. ABOVE: At a single house on Meeting Street, a joggling board, with springy seat and rocking legs, furnishes the side piazza.

ENERGY-SMART ELEGANT LANTERNS COPPER



- Quality copper lanterns handcrafted in the USA
- Historically inspired lantern designs in gas and electric
- Many styles for period homes or modern architecture
- · Certified for interior & exterior, residential & commercial
- · Energy efficient with gas igniters and timers; CFL bulbs
- Member of the U.S. Green Building Council
- Featured on www.ThisOldHouse.com





Charleston, SC 29401 Toll-Free: 1-877-GASLITE (1-877-427-5483)www.CharlestonGasLight.com

Circle no. 543



The Charleston Hardware Company reproduced the soldier shutter dogs on the left for the Governor Bennett House and the rolled end dogs on the right for the Aiken Rhett House a museum house preserved by the Historic Charleston Foundation. They are hand forged and black powder coated to last for generations. www.charlestonhardwareco.com (866)-958-8626

Circle no. 51



Ornate and delicate details remain in an 1806 Federal house decorated in the English Regency style.

have been meticulously restored. We see a plantation and a 1755 Georgian residence; paneled English libraries and magnificent decorative plaster. The book ends with a section on "quintessential Charleston," those charming homes and hidden gardens occupied by people whose taste marries elegance and comfort. These houses are romantic, French or English or Southern.

Sandwiched in the middle of the book is a section about "eclectic Charleston," offering tradition alongside modernism, adaptive reuse, personal furnishings, even a tented room. Somehow these homes, an unusual inclusion in a book about Charleston, only serve to prove the point that the city's residents, who must be born decorators, have an assured and recognizable style. One woman whose house is profiled in the book calls it "an indescribable nostalgia."


For those who would study the photos, the contented opulence of these rooms offers ideas on upholstery, drapery, room arrangements, display of art, bold use of color, and palms on the piazza.


REVIEWED BY PATRICIA POORE

Charleston

Architecture and Interiors by Susan Sully. Gibbs Smith, 2007. Hardcover, 208 pages, \$39.95.







COPPER & IRON Circa 1900 www.micalamps.com Phone: (818) 241-7227 Fax: (818) 241-5439



Circle no. 779 OLD-HOUSE INTERIORS 95



Reproduction of American Arts & Crafts Tiles




Tiles for Fireplaces, Fountains, and More

Full Catalog Available Online

Phone (206) 633-4866 Fax (206) 633-3489 3511 Interlake Ave N Seattle, WA 98103 www.tilerestorationcenter.com

Circle no. 784



find it here

Objects not listed are generally available, or are family pieces or antiques.

Countertop Care pp. 46-50

Countertops/Backsplashes from: Bucks County Soapstone 215/249-8181, buckscountysoapstone.com (soapstone) · Green Mountain Soapstone 800/585-5636, greenmountainsoapstone.com (soapstone) Handcrafted Metal 800/755-0310, handcraftedmetal.com (pewter, zinc, copper). John Boos & Co. 217/347-7701, johnboos.com (maple, lyptus, or oak butcherblock) • M. Teixeira Soapstone 877/478-8170, soapstones.com (soapstone) • RMG Stone 800/585-5636, rmgstone.com (granite, Vermont marble, soapstone, slate) • Sheldon Slate Products 207/997-3615, sheldonslate.com (slate) • Vermont Soapstone 802/263-5404, vermontsoapstone.com (soapstone) Woodstock Soapstone 800/866-4344, woodstove.com (soapstone)

Polishes and Sealers from: Howard Naturals 800/266-9545, howardnaturals. com (granite, marble, stainless steel cleaners; butcherblock conditioner) . Miracle Sealants Company 800/350-1901, (penetrating miraclesealants.com stone sealers) . Real Milk Paint Co. 800/339-9748, realmilkpaint.com (tung oil) • Rock Doctor 866/275-3536, rockdoctor.net (stone cleaners, polishes, sealers) · Sutherland Welles 800/322-1245, tungoilfinish.com (Millie's all-purpose tung oil for butcherblock and other wood surfaces) Waterlox Coatings 800/321-0377, waterlox.com (tung-oil finishes for wood counters)

Shingled Manor pp. 54-63

www.akexteriors.com

p. 54 Designer Iliana Moore, Iliana Moore Interiors, Bronxville, NY: 917/689-1937, ilianamoore.com • Shingle siding body color 'Mission Brown' from Cabot Stains: cabotstain.com • Stucco 'Morning Sunshine' and trim in 'Chrome Green' by Benjamin Moore: benjaminmoore.com p. 56 Wallpaper 'Vaison' by Brunschwig et Fils:

brunschwig.com · Sitting room upholstery (pink and aqua cotton 'Pinecone Weave') by GP&J Baker: gpjbaker.com • Drapery cornflower and rose 'Lewes Silk Stripe' from Lee Jofa: leejofa.com · Antique furniture from Braswell Galleries, Stamford, CT: 203/327-5101, braswellgalleries.com · Chairs repainted in 'Clunch' from Farrow & Ball: farrow-ball.com · Entry hall walls in orange-red 'Chrysanthemum' from Sherwin-Williams: sherwin-williams.com • Woodwork in 'Decorator White' from Benjamin Moore [above]. p. 57 Chair upholstery 'Allerton' in cotton by Osborne & Little: osborneandlittle.com · Striped wallpaper by Zoffany: zoffany.com p. 58 Walls 'Hawthorne Yellow' and ceiling 'Pal-ladian Blue' (both Historic Colors Collection) by Benjamin Moore [above]. • Upholstery on sofa and side chairs 'Prince Regent Stripe' by Lee Jofa [above]. . Draperies in 'Le Nuvole' checkerboard silk from Hines: 212/754-5880: to the trade only; search web for showrooms. p. 60 Wallpaper 'Alhambra' from Zoffany [above]. • Tufted sofa in gold on blue Trevira' wool; lounge chairs in red and gold-striped velvet 'Monmarte' and black and gold figured velvet 'Badajoz', all fabrics by Christopher Hyland: christopherhyland.com p. 62 Vintage wallpaper from SecondHandRose, NYC: 212/393-9002, secondhandrose.com · Forties-era kitchen wares available from Retro Redheads: retro-redheads.com

Historic Houses p. 70

The Emily Dickinson Museum in Amherst, Mass., manages both the Homestead and the Evergreens next door. March 1–Dec. 13, 2008 plus holiday hours. Guided tours from 1 pm to 3:30 pm. 413/542-8161, emilydickinsonmuseum.org

Garden at Hill-Stead p. 74

Hill-Stead Museum, 35 Mountain Rd., Farmington, CT: 860/677-4787, hillstead.org. Tues.–Sun., May–Oct.: 10 am–5 pm and Nov.–April: 11 am–4 pm.



Circle no. 275



TILE SOURCE INC.

Encaustic & Geometric Floor Tile Victorian Wall & Fireplace Tile

4 Indigo Run Drive #4021 Hilton Head Island, SC 29926 PHONE: 843.689.9151 • FAX: 843.689.9161 EMAIL: djmalk@aol.com

FOR MORE INFORMATION AND LITERATURE VISIT: www.Tile-Source.com

Circle no. 55

STEPTOE" STAIRCASES

- Intricate historic design
 Since 1972
- Spiral stair modular kits in 4' and 5' diameter
- Straight stairs in 4' or customized width
- Rugged cast iron construction
 Easy assembly



ART DECO LIGHTING, ANTIQUES

RESTORED



Signature Hardware

10% off any order

AND

MORE

code: SH10 signaturehardware.com/ohi toll free: 866-475-9715 Exp. in 30 days. Not valid with any other offer.



kitchen & bath • hardware • lighting • home & garden



Circle no. 326 OLD-HOUSE INTERIORS 97

send away

To request information from our advertisers:

Circle the numbers on the attached card and mail (with payment if required).

PAST ONLINE ACCES

Or, for a direct link to their literature offers and websites, go to: oldhouseinteriors.com/lit

> A.E. Sampson & Son Ltd. pg. 83 circle no. 313 (800) 769-6196 aesampsonandson.com

Abatron pg. 35 circle no. 192 (800) 445-1754 abatron.com

Acorn Manufacturing pg. 83 circle no. 888 (800) 835-0121 acornmfg.com

ACP pg. 83 circle no. 750 (800) 434-3750 acpideas.com

AK Exteriors pg. 96 circle no. 275 (800) 253-9837 akexteriors.com

Al Bar Wilmette Platers pg. 42 circle no. 19 (800) 300-6762 albarwilmette.com

American Restoration Tile pg. 83 circle no. 429 (501) 455-1000 restorationtile.com

Americana pg. 100 circle no. 164 (800) 269-5697 shutterblinds.com

Ann Wallace / Prairie Textiles pg. 104 circle no. 824 (213) 614-1757 annwallace.com

Antique Hardware & Home pg, 23 circle no. 12 (877) 823-7567 antiquehardware.com

Architectural Products by Outwater pg. 85 circle no. 365 (800) 835-4400 archpro.com

Archive Edition Textiles pg. 44 circle no. 186 (877) 676-2424 archiveedition.com

Artifaqt pg. 26 (610) 935-0920 artifaqt.com.com

Arts & Crafts Press pg. 99 circle no. 423 (360) 871-7707 artsandcraftspress.com

Authentic Designs Colonial Lighting pg. 90 circle no. 262 (800) 844-9416 authentic-designs.com

Barber Wilsons & Co. Ltd. pg. 26 circle no. 840 (800) 727-6317 barwil.co.uk

Bauerware, Cabinet Hardware pg. 104 circle no. 396 (415) 864-3886 bauerware.com

Bradbury & Bradbury Art Wallpapers pg. 27 circle no. 27 (707) 746-1900 bradbury.com Brass Light Gallery pg. 17 circle no. 21 (800) 243-9595 brasslightgallery.com

Broad-Axe Flooring Co. pg. 84 circle no. 315 (802) 257-0064 broadaxeflooring.com

Bucks County Soapstone Co. pg. 27 (215) 249-8181 buckscountysoapstone.com

Buddy Rhodes Concrete pg. 39 (877) 706-5303 buddyrhodes.com

Carlson's Barnwood Company pg. 104 circle no. 889 (309) 522 5550 carlsonsbarnwood.com

Charles P. Rogers & Co. Inc. pg. 100 circle no. 713 (866) 845-5947 charlesprogers.com

Charleston Gas Light pg. 94 circle no. 543 (877) 427-5483 charlestongaslight.com

Charleston Hardware Company pg. 94 circle no. 51 (866) 958-8626 restoredvintagehardware.com

Chestnut Specialists pg. 85 circle no. 939 (860) 283-4209 chestnutspec.com

Classic Accents pg. 39 circle no. 26 (800) 245-7742 classicaccents.net

Classic Gutter Systems pg. 36 circle no. 918 (269) 665-2700 classicgutters.com

Classic Illumination pg. 104 circle no. 551 (510) 849-1842 classicillumination.com

Classic Manufacturing pg. 84 circle no. 417 (800) 545-8368 classicvents.com

Conklin's Authentic Antique Barnwood & Hand Hewn Beams, Inc. pg. 87 circle no. 815 (570) 465-3832 conklinsbarnwood.com

Connor Homes pg. 103 circle no. 698 (802) 382-9082 connorbuilding.com

Coppa Woodworking pg. 85 circle no. 269 (310) 548-5332 coppawoodworking.com

Copperworks pg. 92 circle no. 131 (707) 762-5530 thecopperworks.com

Country Road Associates Ltd. pg. 91 circle no. 865 (845) 677-6041 countryroadassociates.com

Craftsman Lumber pg. 91 circle no. 212 (978) 448-5621 craftsmanlumber.com

Crown City Hardware pg. 9 circle no. 397 (800) 950-1047 restoration.com

Crown Point Cabinetry pg. 3 (800) 999-4994 crown-point.com

Decorator's Supply Co. pg. 49 circle no. 245 (800) 792-2093 decoratorssupply.com

Dow's Eastern White Shingles pg. 38 (207) 884-8299 dowseasternwhiteshingles.com Early New England Home Designs, LLC pg. 104 (603) 521-8201 earlynewenglandhomedesigns.com

Ecoshel pg. 36 circle no. 220 (404) 350-0540 ecoshel.com

Elite Mouldings pg. 104 circle no. 862 (905) 760-1665 elitemouldings.com

Elmira Stove Works pg. 26 circle no. 610 (800) 295-8498 elmirastoveworks.com

Ephraim Faience Pottery pg. 10 (888) 704-POTS ephraimpottery.com

Focal Point Architectural Products pg. 92 (800) 662-5550 focalpointap.com

Forbo Flooring pg. 87 circle no. 121 (866) MARMOLEUM themarmoleumstore.com

The Gorilla Glue Company pg. 18 circle no. 235 (800) 966-3458 gorillaglue.com

Handcrafted Metal pg. 4 circle no. 839 (800) 755-0310 handcraftedmetal.com

Heartwood Pine Floors pg. 90 circle no. 859 (800) 524-7463 heartwoodpine.com

Historic Housefitters pg. 100 circle no. 550 (800) 247-4111 historichousefitters.com

Historic Houseparts pg. 104 circle no. 466 (888) 558-2329 historichouseparts.com

House of Antique Hardware pg. 37 circle no. 142 (888) 223-2545 houseofantiquehardware.com

Howard Products Inc. pg. 49 (800) 266-9545 howardproducts.com

Ida Lindsey China Co. pg. 95 (866) 365-2505 idalindseychina.com

Kayne & Son Custom Hardware pg. 100 circle no. 272 (828) 667-8868 customforgedhardware.com

Kennebec Company inside back cover circle no. 492 (207) 443-2131 kennebeccompany.com

King's Chandelier pg. 92 circle no. 334 (336) 623-6188 chandelier.com

Lacanche / Art Culinaire pg. 49 circle no. 854 (800) 570-2433 frenchranges.com

Lighting Universe pg. 44 (888) 404-2744 lightinguniverse.com

M. Teixeira Soapstone pg. 49 circle no. 411 (877) 478-8170 soapstones.com

Manhattan Interior Designs pg. 20 circle no. 198 (866) 563-0372 manhattaninteriordesigns.com

Maple Grove Restorations pg. 104 circle no. 30 (860) 742-5432 maple-grove.com

Mason & Wolf Wallpaper pg. 16 (732) 866-0451 mason-wolf.com

Materials Unlimited pg. 97 (800) 299-9462 materialsunlimited.com McCoy Millwork pg. 37 circle no. 406 (888) 236-0995 mccoymillwork.com

Meredith Collection / Ironrock pg. 52 circle no. 25 (330) 484-1656 meredithtile.com

Mica Lamp Company pg. 95 circle no. 779 (818) 241-7227 micalamps.com

Minwax Company pg. 7 circle no. 155 (800) 523-9299 minwax.com

Mitchell Andrus Studios pg. 45 (908) 647-7442 mitchellandrus.com

Morris & Co. by Sanderson pg. 13 circle no. 169 (800) 894-6185 sanderson-uk.com

Mythic Paint pg. 15 (888) 714-9422 mythicpaint.com

Notting Hill Decorative Hardware pg. 95 circle no. 910 (262) 248-8890 nottinghill-usa.com

Old California Lantern pg. 43 (800) 577-6679 oldcalifornia.com

Old Fashioned Milk Paint Co. pg. 39 circle no. 54 (866) 350-6455 milkpaint.com

Pacific Columns pg. 89 (800) 294-1098 pacificcolumns.com

The Period Arts Fan Company pg. 33 circle no. 499 (888) 588-3267 periodartsfanco.com

The Persian Carpet pg. 11 (800) 333-1801 persiancarpet.com

Plankmaker pg. 85 (800) 755-1789 wideplanking.com

Radiant Floor Company pg. 91 circle no. 306 (866) 927-6863 radiantcompany.com

Radiant Wraps pg. 95 circle no. 458 (973) 857-6480 radiantwraps.com

RangeCraft Manufacturing pg. 45 circle no. 102 (877) RCHOODS rangecraft.com

Reggio Register pg. 44 circle no. 659 (800) 880-3090 reggioregister.com

Rejuvenation back cover circle no. 10 (888) 401-1900 rejuvenation.com

Renaissance Antique Lighting pg. 96 (800) 850-8515 antique-lighting.com

Robinson Residential Design pg. 103 (877) 352-6617 robinsonplans.com

Roy Electric Lighting Company pg. 92 circle no. 11 (800) 366-3347 royelectriclighting.com

Sandra Vitzthum Architect, LLC pg. 103 (802) 223-1806 sandravitzthum.com

Schoolhouse Electric Co. pg. 31 circle no. 380 (800) 630-7113 schoolhouseelectric.com

Sheldon Slate Products pg. 45 circle no. 134 (207) 997-3615 sheldonslate.com Shuttercraft pg. 95 (203) 245-2608 shuttercraft.com

Signature Hardware pg. 97 circle no. 326 (866) 475-9715 signaturehardware.com

Steptoe & Wife Antiques pg. 97 circle no. 687 (800) 461-0060 steptoewife.com

Stickley, L. & J.G. inside front cover circle no. 777 (315) 682-5500 stickley.com

Subway Ceramics pg. 44 circle no. 46 (888) 387-3280 subwaytile.com

Sutherland Welles Ltd. pg. 40 circle no. 138 (800) 322-1245 tungoilfinish.com

Tile Restoration Center pg. 96 circle no. 784 (206) 633-4866 tilerestorationcenter.com

Tile Source pg. 97 circle no. 55 (843) 689-9151 tile-source.com

Timberlane Inc. pg. 50 circle no. 891 (800) 250-2221 timberlaneshutters.com

Touchstone Woodworks pg. 100 circle no. 97 (330) 297-1313 touchstonewoodworks.com

Trustworth Studios pg. 99 (508) 746-1847 trustworth.com

Velvit Products pg. 36 (920) 722-8355 velvitproducts.com

Vermont Soapstone pg. 52 circle no. 776 (802) 263-5404 vermontsoapstone.com

Vintage Hardware & Lighting pg. 52 circle no. 556 (360) 379-9030 vintagehardware.com

Vintage Plumbing Bathroom Antiques pg. 38 circle no. 62 (818) 772-1721 vintageplumbing.com

W.F. Norman Corp. pg. 38 circle no. 128 (800) 641-4038 wfnorman.com

Ward Clapboard Mill pg. 36 circle no. 218 (802) 496-3581 wardclapboard.com

Woodstock Soapstone pg. 92 (800) 866-4344 woodstove.com

Woodstone Architectural Windows & Doors pg. 50 circle no. 241 (800) 682-8223 woodstone.com

YesterYear's Vintage Doors & Millwork pg. 92 circle no. 73 (315) 324-5400 vintagedoors.com

BLOCKPRINTS by Yoshiko Yamamoto



~ Limited Edition Block Prints ~ ~ Letterpress Greeting Cards ~ *in Japonesque Tradition* (360) 871-7707 Email: info@artsandcraftspress.com

Email: info@artsandcraftspress.com www.artsandcraftspress.com

Circle no. 423

TRUSTW°RTH STUDI°S WALLPAPER







AUTHENTIC COLONIAL PERIOD WOODEN BLINDS Free Brochure • Authentic Design • Free Measure Guide Show off your windows with high quality, custom fabricated wooden blinds. Delivered to your door in 4 to 6 weeks, at a cost comparable with generic blinds.

> AMERICANA 97 www.shutterblinds.com

800-269-5697

Ninda 101



Thumblatches – Interior & Exterior
 Strap Hinges & Pintles
 Hearth Equipment
 Barn & Gate Hardware
 Custom Forge Work
 Machine Forged Hardware
 Large Inventory

Also, the finest in Hand-Made Lanterns, Sconces & Chandeliers, Door Knob & Leversets, Pewter, Tin, Redware & Much More! Send \$5.00 for our 64-page color catalog.

100 MARCH | APRIL 2008

Circle no. 97

BRAND NEW! OUR ENHANCED WEBSITE!

ne Old-House Interiors Design Center Sourcebook is in its fifth edition, nockfull of the period-inspired products you need. If you don't have a copy of the


scious mango-color edition yet, order it now-online, or by calling (978) 283-3200 (EST).



visit our redesigned Design Center Online! designcentersourcebook.com

NEW FEATURES

- SITES & SERVICES: A new listing of architects, designers, contractors, house plans, house museums, retail stores, and other useful resources.
- **STYLE GUIDE:** Get started with concise, illustrated information about the periods and styles of American houses. (Come back often as we'll keep enhancing this section.)
- · IMPROVED SEARCH CAPABILITY: More key words, easier navigation.
- **DIRECT CONTACT WITH COMPANIES:** Hyperlink to any company of interest without losing your place. Now, with one click, you can send an instant inquiry to companies about the over 2,000 listings, and get more detailed information.



ENHANCEMENTS TO COME

We'll keep **BUILDING** the site, with historic homes for sale, calendar listings, editors' blogs, and email updates on new products coming soon.

House & Garden • Kitchens Baths • Flooring • Tile • Paint & Wallpaper Hardware • Lighting • Curtains to Carpets Furniture • Pottery

Visit designcentersourcebook.com today!

DIAL Oback&forth

INTRINSIC, NOT COSMETIC AHA, I THOUGHT when I read your editor's note, that's what's differ-

ent about this magazine. ["Authentic Interiors," Feb. 2008] You wrote: "Although we show finished rooms, they are most often the final product after a long, even dirty, renovation by the owner. That kind of commitment breeds authenticity." What

we see in the photos are houses that came together after much work and personal identification. Their beauty, more than skin deep, was earned, not purchased.

> —L. A. MASTERS Santa Fe, New Mexico

FROSTED SHADE?

I WAS JUST READING the article "Color in the Kitchen, 1920s–1950s" in the Dec. 2007 issue. I own a 1920s home and especially loved the green 1920s kitchen you featured. Is it possible to find out what kind of blinds the owner has on her kitchen window? They look to be frosted plastic or glass. They are gorgeous and I'd love to try something similar in my kitchen. —CONNIE TOEBE, via email

That shot on p. 72 has luminosity (as does the room) because of the jaditegreen glass tiles on the walls, which are original to the kitchen. That, plus the light streaming through the window and bounced from the two-arm fixture, makes the Roman shade glow. It's not actually frosted—just a simple, wide Roman shade in white fabric, purchased by the homeowner at Lowe's. A similar Art Deco look might come from wide-slat aluminum Venetian blinds. —eds.



THE SUBURBS

I KNOW you cover the early 20th century in your other magazine, *Arts & Crafts Homes.* But what I need are articles about what I think of as "suburban houses"—those little

brick houses, the Tudors and Dutch Colonials of the 1920s through about 1950. I have no idea what the interiors should look like. Thanks.

> —RENEE WALSH Teaneck, N.J.

Just what I'm looking for, too! Readers, please send your photos if your house fits in this overlooked period.

Also, see page 64. - P. Poore

Are Venetian blinds too modern?

I've been going through back issues to educate myself about appropriate window treatments for my 1850s house. I can't get into drapery. I like Venetian blinds. Is that too much like wearing sensible shoes—or decorating a doctor's office? —ANNE ROBILLARD, CLEVELAND, OHIO

Provide the second state of the second state o

Along with roller shades and shutters, Venetian blinds are a basic for window dressings in houses of almost all periods and styles. To avoid the cubicle look, make sure they are made of wood, not aluminum. —PATRICIA POORE

Venetian blinds were often hung beneath decorative cornices. A valance, plain curtain, or drapery panels might complete the treatment. The photo above is from Cogswell's Grant in Essex, Mass.; the country Gothic cornice and blinds are in their original (and common) green paint.



Architects, Designers & Builders Corner

Sandra Vitzthum

Architect, L.L.C.



Specializing in regional vernaculars and ecological construction, Sandra Vitzthum tailors her designs to client and site. She works with each family and contractor personally to create homes that look "as if they have always been there." Sandra works closely with skilled craftsmen to produce elegant detailing. Her work has been published widely.

46 East State Street, Montpelier, Vermont 05602 (802) 223-1806 fax • www.sandravitzthum.com



Home & Cottage Plans

FEATURING THE CRAFTSMAN STYLE

1-877-352-6617 robinsonplans.com

Building the New Old Home since 1969

Beautiful, durable and affordable tradition based homes, factory built with exquisite detail, shipped directly to your home site. Call us today for a full color catalog of home plans, pricing and your guide to building a new home.



(802) 382-9082 www.connorbuilding.com connorbuilding@connorbuilding.com

Middlebury, Vermont

Leesburg, Virginia

Circle no. 698





Circle no. 862



Special Architectural Tours Friday - Sunday

Bungalow Court Tour U.S. Army, Fort Rosecrans San Diego's Historic Tile Tiki: A Guide to San Diego's Tiki Modern

Saturday Lectures

San Diego's Historic Tile Ask the Experts San Diego's Historic Architecture

The Sunday Historic Home Tour

Tiki Party

OLD-HOUSE INTERIORS "INSPIRED BY" SEND US YOUR PROJECT

ENTRIES ONGOING

In every issue, we showcase a reader's project, along with what inspired it, on our last page.

Readers have shared a Swedish Arts & Crafts bed right out of a painting by Carl Larsson...a color scheme based on an old children's illustration...an adaptation of a famous staircase...a water-jet cut linoleum rooster tile based on a 1940s juice glass...a gazebo inspired by a porch balustrade.

What inspired you? SEND PHOTOS OR JPEGS TODAY

ENTER ONLINE OR BY MAIL. SEND US:

• Photos or jpegs of your project. • An image of what inspired it. [A photocopy is fine; we'll handle permission to use the images.] • Two or three paragraphs describing the inspiration for your project, your intention, and the work you did. • Your name, full street address, phone number and email address [for editor's use only], the age and style of your house. • OPTIONAL: A photo of your house's exterior; other photos that provide context.

Questions? (978) 283-3200; info@oldhouseinteriors.com

MAIL TO: Old-House Interiors, "Inspired By" 108 E. Main Street, Gloucester, MA 01930

Sponsored by:



EMAIL JPEGS AND INFORMATION TO: letters@oldhouseinteriors.com [SUBJECT LINE: inspired by]

INSPIRED BY

Made of bleached cherry, painted Benjamin Moore's 'Lime White', the spiral staircase designed by Barry Dixon is the backbone of a new home in Delaware. BELOW: Rafter tails, cut like a clothespin and left exposed, are seen on some Arts and Crafts-era houses. BOTTOM: Even bright-colored plastic may not be enough to save the clothespin from extinction.



Clothespins by BRIAN D. COLEMAN

B VEN THOUGH many children today have never heard of them, wooden clothespins have inspired many. To make her voice more resonant, actress Grace Kelly practiced for hours talking with one clamped to the end of her nose. The clothespin's notch was a favorite motif for the sawn ends of rafter tails and pergola beams in early-20th-century homes. More recently, designer Barry Dixon was inspired by the lowly icon in creating this staircase, which winds through four levels of a Delaware beach house. A twisting column of slender steps spirals upward, daylight beaming through the circular cutouts at the end of each riser.

The humble clothespin has

been a household staple since the 1830s, when the straight, wooden type was patented. In 1853 the hinged clothespin was invented, with semicircles cut into the end of each leg to grip the clothesline. There have been hundreds of variations since—the latest are bright-colored plastic pins made in Europe—but the basic form hasn't much changed. Clothespins are fast going the way of the wash-

board; many communities even ban clotheslines as eyesores. Affordable dryers and disposable diapers have all but killed the clothespin. +

OLD-HOUSE INTERIORS (155N 1079-3941) VOL. XIV, NUMBER 2 is published six times per year for \$26 by Gloucester Publishers, 108 East Main Street, Gloucester, MA 01930. Telephone (978) 283-3200. Subscriptions in Canada are \$35 per year, payable in U.S. funds. Periodicals postage paid at Gloucester, MA 01930 and additional mailing offices. Postmaster: send address changes to Old-House Interiors, P.O. Box 56009, Boulder, CO 80328-6009.



Designers & Cabinetmakers

The opportunity for excellence.

We welcome you to call or visit us. 207.443.2131 www.kennebeccompany.com

Classic wood medicine cabinet mounted. Cracked plaster patched. Polished nickel period light fixture installed. 1910 cup holder hung.

You can never spend too much time in the bathroom.



REJUVENATIO

For period-authentic lighting and house parts from a company that shares your passion, request a free catalogue at **rejuvenation.com** or call us at **888-401-1900**.

