

# THE ARTS & CRAFTS CARPET COLLECTION



Carpet: The Canterbury (PC-39A) Image: Brantewood Estate Helensburugh, Scotland

The most authentic and beautiful carpets in the Arts & Crafts tradition come from our looms to your floor.

Call for a dealer in your area 1-800-333-1801



# HANDCRAFTED METAL

Uncompromising Design & Craftsmanship



www.handcraftedmetal.com



range hoods + sinks + countertops



# OLD-HOUSE established 1995 INTERIORS

VOLUME XIII, NUMBER 5

VISITS

# 60 A BungalowSquare

A foursquare house has Arts and Crafts artistry. BY BRIAN D. COLEMAN

# 67 A House For All Seasons

With a Greek temple front and a Modern wing, this new house accommodates its occupants and fits its idyllic site. BY REGINA COLE

PERIOD INTERIORS

# 73 The Atomic Ranch

The post-war versions are now treated to inspired renovations. BY PATRICIA POORE

# 74 Modern Explored Anew

Hardly changed by its original owners: a 1950s tract house in Colorado.

BY MICHELLE GRINGERI-BROWN

HISTORIC HOUSES

# 76 Revival Once More

A New York antiques dealer transforms his Victorian rooms, creating an Egyptian Revival fantasy.

BY DAN COOPER

HISTORY GARDENS

# 80 A True Summer Garden

Simple but bold and lushly profuse, this one is "a garden of sticks and stones."

BY DEAN RIDDLE

PERIOD ACCENTS

# 86 Your Grandparents' Lamps Floor and table lamps from 1920 to 1949.

Floor and table lamps from 1920 to 1949. BY MARY ELLEN POLSON

**ONTHE COVER:** The beautifully endowed dining room in Douglas fir, in the bungalow-style Foursquare in Portland, Oregon. Cover photograph by William Wright.





# ONCE YOU START, YOU'RE ALREADY FINISHING.

# POLYSHADES® GIVES YOU BEAUTIFUL STAIN AND DURABLE POLYURETHANE PROTECTION IN ONE EASY STEP.

Think of Polyshades® as the perfect mix of beauty and protection. Polyshades® provides beautiful color along with a durable topcoat that protects wood from everyday wear and tear, so you can go from unfinished to finished in just one step. Available in 12 rich wood tones, Polyshades® makes it easy to get beautiful results, every time. So get started. And get finishing. Learn more at minwax.com







Makes And Keeps Wood Beautiful™ minwax.com

©2007 Minwax Company. All rights reserved

# table of CONTENTS

oldhouseinteriors.com

# 12 Editor's Welcome

Good work and contentment.

# 14 News & Views

Pacific Northwest A&C; a FLW rental; fine furnishings shows.

# 23 Furnishings

32 Kitchens & Baths

Listing what's timeless, and what's merely trendy, in kitchens.

# Other Voices

The old-house lifestyle: making sure the kids don't clash.

BY CHARITY VOGEL

# Old-House Systems

Quality roofs are back in demand.

BY MARY ELLEN POLSON

# 48 From the Archives

Impressions of a reader's house and garden through old photos.

# 52 Decorator's Know-How

A glossary of terms introduces vintage 19th-century upholstery.

# 92 Designer Specs

The scoop on buying coordinated bathroom fixtures *en suite*.

# 101 Inside Books

Real hands-on furniture restoration secrets.

# 104 Dialog Back & Forth

Reader comment, Q&A, and letters to and fro.

# 106 Resources


Find it here—or send away.

# 114 Inspired By

Out of a storybook: a crenellated cabinet in bittersweet orange.









# VANDE HEY RALEIGH

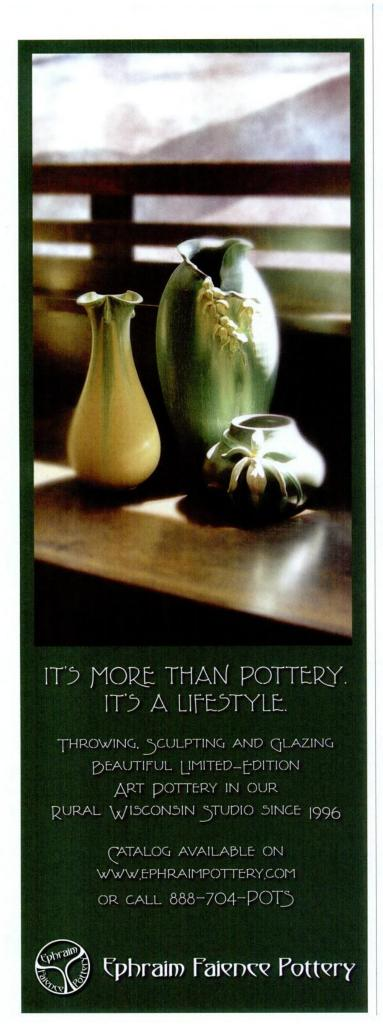
Masters in the Artistry of Roof Tile

Whether it's the harmonious palette of a summer seascape, or the textural beauty of a weathered tree trunk, **Vande Hey Raleigh** can turn your inspired color ideas into reality. Whatever your vision, we can interpret it in roof tile. *Beautifully*.

Or if you'd prefer, simply choose from our extensive array of existing tones. Be it for historical restoration, stately homes, resort hotels, or commercial real estate, our high-performance roof systems rise above the rest for timeless beauty and protection. In this era of mass production, we take the time to lavish each one of our tiles with hand-crafted precision, which may explain why we've become master craftsmen in the art of roof making. Blending time-honored techniques with innovative new technology has resulted in our exquisite collection of architecturally styled roof tiles. Imagine it and we'll create it. *Beautifully*.

1 800 236 8453

WWW.VRMTILE.CO



Patricia Poore EDITOR-IN-CHIEF

letters@oldhouseinteriors.com

Inga Soderberg DESIGN DIRECTOR

art@oldhouseinteriors.com

SENIOR EDITOR Mary Ellen Polson

mepolson@oldhouseinteriors.com

Lori Viator EDITORIAL INQUIRIES

lviator@oldhouseinteriors.com

EDITOR-AT-LARGE

Brian D. Coleman Vicki Johnson

GARDEN EDITOR CONTRIBUTING EDITORS

Dan Cooper Regina Cole

DESIGN/PRODUCTION ASSOCIATE

Jessica Egmont jegmont@oldhouseinteriors.com

PREPRESS SERVICE

Bruce Trundy Sue Scalet

PUBLISHER

ADVERTISING DIRECTOR Becky Bernie bbernie@oldhouseinteriors.com

NATIONAL SALES MANAGER

Julia Hite jhite@oldhouseinteriors.com

William J. O'Donnell

**NEW YORK SALES ASSOCIATE** 

George Penz

ADVERTISING PRODUCTION ASSOCIATE

gfpic@mindspring.com Cheryl Briscoe

cbriscoe@oldhouseinteriors.com Brvan Iwanicki

MAGAZINE INTERNS

Stephanie Schuyler

BUSINESS MANAGER

Joanne Christopher jchristopher@oldhouseinteriors.com

ADMINISTRATIVE ASSISTANT

Linda Wheelock

CIRCULATION DIRECTOR

linda@oldhouseinteriors.com Beverly Chaloux

NEWSSTAND MARKETING

Ralph Perricelli

MCC, Eastchester, N.Y.

DISTRIBUTED BY CURTIS

INFORMATION TECHNOLOGIST ARCHIVIST AND LIBRARIAN James Pope Ellen Nelson

FINANCIAL CONSULTANT

Thomas L. Davis

## NEED TO CONTACT US?

Old-House Interiors

GLOUCESTER PUBLISHERS, 108 EAST MAIN ST., GLOUCESTER, MA 01930 (978) 283-3200 • info@oldhouseinteriors.com

oldhouseinteriors.com

### **EDITORIAL**

Please use the address/ phone above, or email to info@oldhouseinteriors.com or art@oldhouseinteriors.com

## **ADVERTISING**

Call: (978) 283-4721 EMAIL: bbernie@oldhouseinteriors.com

## RETAILING

If you would like to sell the magazine or Sourcebook in your store or office, call (978) 283-3200

## SUBSCRIPTION SERVICE


· To order a new subscription, inquire about your account status, renew, give a gift subscription, or change your address, log onto our website, or call (800) 462-0211

## SOURCEBOOKS/BACK ISSUES

· To order the Design Center Sourcebook for \$19.95 ppd. or back issues at \$6.95 each ppd., call (978) 283-3200, MC, VISA, AMEX accepted.

© Copyright 2007 by Gloucester Publishers. All rights reserved. PRINTED AT THE LANE PRESS, SOUTH BURLINGTON, VERMONT.

# Handcrafted period inspired cabinetry.





Designers & Cabinetmakers

# The contentment of good work

RE YOU HAPPY, MOM?" Will blurted one sweltering night, flopping into a chair in my bedroom after his shift at the restaurant. (For him this was the teenage summer of passage into awareness of the unfair world: gritty advice from men in the kitchen, paying for a rumpled fender, a broken jaw from intervening in an unfair fight, a friend in the hospital.) He thinks I cannot be happy, because I yell about the state of his room—and I'm getting old, and I was unwillingly divorced, and I have business challenges.

"Happy?" I repeated. "Yeah . . . over time, yeah. I wish my feet didn't hurt, I wish your dad hadn't left. But I have you and Peter, I live where I want to, I've got wonderful work that I'm good at. That's happiness."

My greatest wishes for my children are that they find work they love and that they live in a real place. Realizing that, I see why I love my job after all these years. Our content and contributors are all about good work and a place in the world. Every day I hear from people who are fully engaged in making beautiful products, rescuing buildings, creating homes. The magazines are filled with good work—work that emanates from historical perspective, discernment, an earned set of skills, love of place and family, a desire to leave the world (or at least the house) better than you found it.

An old house, and a new one deliberately designed and crafted, creates its own "place" within its walls. And the occupants' finely tuned aesthetic can't help but extend to the wider place, the street or the neighborhood or the community they've chosen. Through my work, I'm privileged to still live in a world of main streets, not highway malls; creative expression, not the lowest common denominator. As long as I can live here, I'm happy enough.





# TURN OF THE CENTURY AMBIANCE FOR YOUR HOME

Hundreds of unique, hard to find, exclusive items that enable you to easily connect your home from the present to the past. We try and make character building easy!

Call for a free color catalog (509)535-5098

crafthome.com

andirons arbors artwork benches bookends bookmarks books candle holders china clocks clipart & fonts curtain rods doorbells & buttons door knockers fireplace tools furniture

hardware heat registers hex tiles house numbers hammered copper hoods Japanese decor jewelry lamp posts light bulbs light switch plates lighting mailboxes mirrors picture frames pillows plaques, bronze

pottery prints radiator covers rugs screen doors stationery and cards stair rods stencils telephones, antique tiles towel bars upholstery material wastepaper baskets welcome mats wrapping paper and much more ....

# news & IEWS

Scandinavian Rebirth

Josef Frank's textiles are so of the moment you'd never guess most date to the 1930s and '40s. Vivid and colorful, they're also incredibly hot: this spring, the mainstream retailer Anthropologie launched a line of furniture upholstered in reproductions of Frank textiles, introducing the designer to a broader audience. "People just absolutely go crazy for these fabrics," says Lainey Giffen of Just Scandinavian,

(justscandinavian.com), a boutique retailer in New York where authentic versions of Frank's textiles have been flying out the door (at \$240 per yard) for more than a year. "They're bright and they're fun and they're strong."

Although Frank (1885–1967) was an architect and designer who came of age in Vienna during the Wiener Werkstätte period, he is most closely associated with Swedish Modernism.

After moving to Sweden in 1933, he began turning out memorable designs for Svenskt Tenn (svenskttenn.se), notably the Lilievalch sofa (1934). Fluid, organic, and brilliantly tinted in the colors of nature, his fabrics seem downright antithetical to the Bauhaus movement. Remarkably, Frank's textiles also play well with others, reflecting the designer's admonition to "mix, mix, mix," Giffen says. -MEP

LEFT: A Josef Frank floor lamp with "Manhattan" shade is \$1,100 from Just Scandinavian. BELOW: Frank's Aralia pattern reflects the designer's passion for botany.



PROFILE



What were you doing when you were 25?

ANITA KEALEY, already a graduate of Parsons
School of Design in New York, was buying
a neglected 15,000-square-foot Richardsonian
Romanesque commercial building in downtown
Sioux Falls, South Dakota. "I had people laugh
at me until about three years ago," says Anita,
who sometimes wonders if the building was the
reason it took her so long to marry. "It was the


longest relationship I had," she says. As buildings go, this one is certainly worthy. Constructed of granite and locally quarried Sioux quartzite in 1889, the building needed pointing and chemical cleaning to remove paint. Kealey restored from the ground up, managing all the leasehold retrofits in order to control the quality of construction. "Every penny I'd get for rent, I'd put right back into it," she says. The building now houses a coffee bistro and several small companies, including Kealey's design firm, The Design Studio (thedesignstudioinc.com).

Anita and her husband of three years share the third floor. In her spare time, Kealey designs ball gowns—but she likes to keep that quiet. "In the Midwest, you're not supposed to have more than one ability." —MEP

ABOVE: Anita Kealey outside the restored building (right). LEFT: The mantel in the penthouse library, salvaged from a vault in the building, is finished with Motawi tiles (motawi.com).



A home does not need to be planned down to the smallest detail or contrived; it should be an amalgam of the things that its owner loves and feels at home with. 9 9—Josef Frank, in the design magazine Form (1958)




We've made *early Homes* a biannual publication! Focusing on the period 1700–1850 and its revivals, including Colonial and Neoclassical design, each issue contains lavish photos and plenty of product sources. ORDER YOUR COPIES TODAY!

Order early Homes for \$6.95 per issue, which includes shipping. Mail this coupon with check or credit card information to the address below. Or call (978) 283-3200 9 a.m. to 5 p.m. EASTERN STANDARD TIME

Of Call (O7 O) 200 O200 9 a.m. to 5 p.m. eastern Standard time
NAME (PLEASE PRINT CLEARLY)
ADDRESS
CITY/STATE/ZIP
MASTERCARD VISA AMEX (CIRCLE ONE)
SIGNATURE:(REQUIRE
EXPIRATION DATE:/
(YOUR CARD WILL NOT BE CHARGED UNTIL EACH ISSUE IS SHIPPED.)
Which issues would you like to order? PLEASE CHECK:
SUMMER 2007 (AVAILABLE NOW)  (AVAILABLE DECEMBER 15)
Mail to: Early Homes, 108 E. Main St., Gloucester, MA 01930

DO NOT mail this coupon with your Old-House Interiors subscription.



Circle no. 254



# Fine Detailed Replica's 🍲 Exquisite Hand Carvings

For more than a century, designers and architects have enriched their projects with accent elements created by the DECORATORS SUPPLY CORPORATION. Today we offer replicas of some fifteen thousand original designs, produced in varied materials. • Readily installed by tradespeople and do-it-yourselfers.

- · Uses: period restoration, remodeling, new building projects.
  - \$35.00 for our six book set of illustrated catalogs.

## **DECORATORS SUPPLY CORPORATION**

3610 SOUTH MORGAN, CHICAGO, ILLINOIS 60609

(P) 773-847-6300 • (F) 773-847-6357 • www.decoratorssupply.com

Circle no. 245



## In the Nabe

What better way to experience an unexplored place than that old favorite, the house tour? Saint Paul's stunning Ramsey Hill neighborhood gets the ball rolling Sept. 16 with tours of 15 impressive homes. Many are on Summit Avenue, the longest and best-preserved Victorian boulevard in the country (ramseyhill.org). Historic Seattle's Bungalow Fair (Sept. 27-30) includes a guided tour of the Ravenna neighborhood on Sept. 30 (historicseattle.org). Unless you're an Indianapolis native, you probably haven't heard of Broad Ripple Village, which opens doors to 10 homes built between 1910 and the 1930s on Sept. 29 (discoverbroadripplevillage.com). Pleasant Home, George Maher's 1897 Prairie Style landmark, is the starting point for Beautiful



Bungalows in **Oak Park**, Illinois, on Oct. 7 (pleasanthome.org). Craftsman Weekend in **Pasadena** (Oct. 16-17) offers house tours galore, from neighborhood walking tours to the "official" Craftsman homes tour; plus excursions to Ultimate Bungalows all over LA, including the nearly intact Caroline DeForest House, the Jennie Reeve House in Long Beach, and Sam Maloof's home in Alta Loma (pasadenaheritage.org).

Open House Planning a visit to Frank Lloyd Wright's Fallingwater? Now you can actually sleep in a house designed by the master architect or one of his apprentices. Anchored by the Duncan House, a 1957 Usonian design relocated from Illinois, the newly established Polymath Park Resort in



Acme, Pennsylvania, offers mid-century lodging about 15 miles from Fallingwater and 30 from Kentuck Knob, both of which offer public tours. Two other houses on the 125-acre property—Balter House (1964) and Blum House (1965)—were designed by Peter Berndtson, one Wright's first apprentices. The Duncan House was meticulously reassembled, including the mahogany siding and paneling, 1950s kitchen appliances (which guests aren't allowed to use), and furnished with original Danish teak furniture. For \$345 to \$535 per night, guests have the exclusive use of either the Duncan House or Balter House. Duncan House is also open for tours on certain Sundays throughout the year. Polymath Park Resort, (877) 833-7829, polymathpark.com



ABOVE: The Duncan House was relocated from its original site to the Laurel Highlands. LEFT: A tile detail in the Duncan House bathroom. RIGHT: Wright liked to extend the flow of building materials from interior to exterior.

# TRUE GENIUS TRUE CRAFTSMANSHIP









DINING ROOM LIVING ROOM

BEDROOM



copelandfurniture.com

802.222.9282

/AlLABLE AT: AZ Forsey's Arizona, Scottsdale (877.315.1063) CA Fedde Fine Home Furnishings, Pasadena (626.844.1160) IL Walter E. Smithe Furniture, Vernon Hills (800.948.4263) MA Circle Furniture amingham (508.875.0707) MD Little Homestead, Rockville (301 762 5555) ME Pierce Furniture, Scarborough (207.883.1530) MN Gabberts Furniture, Edina (952.927.1500) NY Scott Jordan Furniture, New York Control of the Con ork (212.620.4682) PA Doneckers, Ephrata (717.738.9500) & Linder Furniture, McKees Rocks (412.771.6566) TX Aneita Fern Stickley, Dallas (972.392.9277) VA Scan World, Virginia Beach (757.422.6662) A McKinnon Furniture, Seattle (800.532.5461) WI Rubin's Furniture, Madison (608.255.8998) JAPAN Yokoyama Kagu +31(0)20 6478031

HOWING A LIMITED SELECTION: AZ Taliesin West, Scottsdale (480.860.2700) IL Walter E. Smithe Furniture, Chicago (773.528.7787), Walter E. Smithe Furniture, Oak Brook (630.954.2096) & Frank Lloy fright Preservation Trust, Oak Park (877.848.3559) NY Martin House Complex, Buffalo (716.440.6250) PA Fallingwater, Mill Run (724.329.1441) UT Forsey's Furniture Galleries, Salt Lake City (801.487.0777) I Taliesin® Preservation, Inc., Spring Green (608.588.7900)

YOU CANNOT FIND A GALLERY NEAR YOU: Copeland Furniture Company Store (802.222.5300)



Circle no. 131



Circle no. 851

# Don't miss . . .

BRICK & MORTAR. Sept. 13-16, Tappahannock, VA Historic masonry workshop to rebuild the chimney of historic Woodfarm (see News & Views, Feb 07, p. 14) (888) 507-0501, historicproperties.com/workshop.htm TWIN CITIES ARTS AND CRAFTS SHOW, Sept. 22-23, Minnesota State Fair Grounds, St. Paul. (651) 695-1902, eastwoodgallery.com

- BUNGALOW FAIR, Sept. 27–30, Seattle, WA Lectures and book signings, antiques and crafts show and sale. Co-sponsored by Rejuvenation and Old-House Interiors and Arts & Crafts Homes. (206) 622-6952, historicseattle.org
- BEAUTIFUL BUNGALOWS, Oct. 7, Oak Park, IL (708) 383-2654, pleasanthome.org
- TRADITIONAL BUILDING **EXHIBITION & CONFERENCE,** Oct. 17-20, Morial Convention Center, New Orleans (800) 982-6247, traditionalbuildingshow.com CRAFTSMAN WEEKEND,
- Oct. 19-20, Pasadena (626) 441-6333, pasadenaheritage.org OLD TOWNE ORANGE
- HISTORIC HOME TOUR, Oct. 27-28, Orange, CA (714) 639-6840, otpa.org DURANGO ARTS AND CRAFTS
- CONFERENCE, Oct. 25-27, Durango, CO Speakers include Gamble House Director Ted Bosley and author Jane Powell. (970) 375-7199, durangoarts-craftsconference.com


John Hartcorn's desk shows Shaker and Zen influence. **BELOW: Roberta Elliot** of The Velvet Hammer is part gardener, part blacksmith.

# Artistic Furniture

Back in the '70s, any hippie could throw a pot or slap together a few sticks and call it "artistic." The artisanal furnishings market has matured a lot since then-so much so that we've entered a new "Guilded" age, if you catch my drift. See what's fresh and beautiful at two venues this fall: the Fine Furnishings & Fine Craft Show in Milwaukee, Sept. 29-30, and its East Coast parent, Fine Furnishings & Fine Craft Providence, Oct. 26-28. Both offer the finest studio furniture, textiles, ceramics, and other furnishings made today. Many pieces are for sale, or bring your room measurements and spec the one-off bedroom suite you've always wanted. Drop by the booth for Old-House Interiors and Arts & Crafts Homes at both events and say hello. (401) 841-9201, finefurnishingsshows.com -MEP



















TO ORDER: Use the postpaid order cards opposite, or call 800-967-3462 and charge to mc or visa. GIFTS: Your thoughtfulness remembered all year—fill out the gift card opposite or call the number above; we'll even send a card to announce your gift.

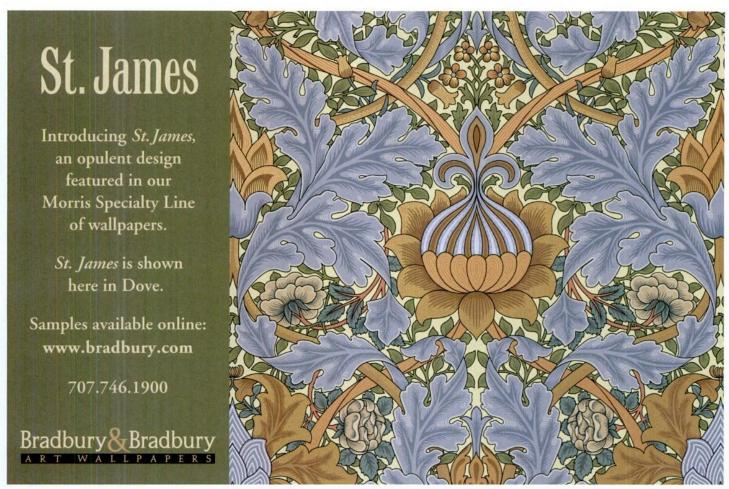




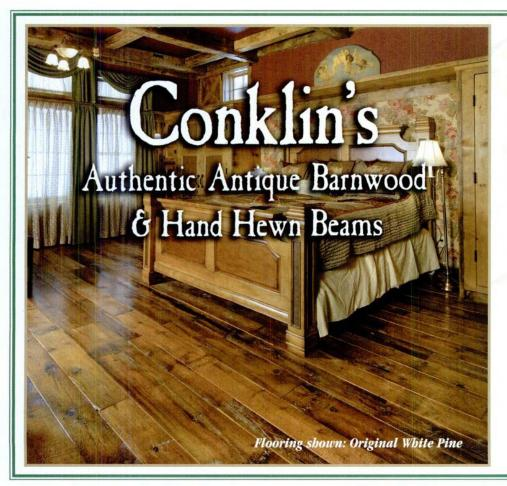
Circle no. 854







Circle no. 27



Create a sense of warmth and elegance in any home with products from Conklin's.

From hand-hewn beams, 2" plank and pole rafters, to barnwood siding and flooring

Let us help you create the room of your dreams.



# Conklin's

Authentic Antique Barnwood & Hand Hewn Beams

RR1, Box 70 Susquehanna, Pennsylvania 18847

For a brochure call: Phone (570) 465-3832 or visit our website: www.conklinsbarnwood.com




# Handcrafted. Period.

Hand selected woods. Hand fitted joinery. Hand applied finishes. Handcrafted custom cabinetry. The perfect fit for your period home.



Period styling. Handcrafted to the finest quality.



# Deep and Wide

Very few flooring manufacturers offer heart-pine planks as long as 14'. This tongue-and-groove flooring also varies from 3" to 12" in width and is available in three thicknesses. It costs between \$8 and \$20 per square foot. From Carlisle Wide Plank Floors, (800) 595-9663, wideplankflooring.com

# Prairie Balloons

March Balloons is one of several new Frank Lloyd Wright-inspired tiles launched in August. Shown in the oak colorway, the tile is 8" x 8". It retails for \$130. Easels are \$15. Or order in a Prairie Style frame for \$202.50. From Motawi, (734) 231-0017, motawi.com





# Draped Luxury

Drawn from 18th-and early-19th century textiles, fabrics in the Nureyev collection include Villiers, a Rococo-style drapery fabric with an ombre stripe. In viscose and silk with a 30½" repeat, it's available in five colorways. To the trade only from Zoffany, (800) 395-8760, zoffany.com

# RNISHINGS

Small Treasures



One version of this swinging mortar and pestle set has a secret compartment to keep peppercorns or herbs handy. Designed by Susanna Vesalainen of Finland, Hula retails for \$70. Not yet available in the U.S., order directly from JuJu Design Party, +358 40 522 9040, jujudesignparty.com

# 

Lundberg Studios is one of the finest producers of Art Nouveau art glass in the country, creating treasures like the orange hibiscus-on-gold saucer vase. The piece is  $5\frac{1}{2}$ " high and 6" wide. It sells for \$508. Contact (888) 423-9711, lundbergstudios.com



# Deco Flair

Inspired by Art Deco pieces, the Swivel bathroom sconce is made by Besselink & Jones in the U.K. Measuring 9" high and 31/2" deep, it has a frosted glass shade and a nickel-plated brass finish. The sconce retails for \$1,100 from Nicholas Antiques, (212) 688-3312, nicholasantiques.com

# Cat-tail Rings -

The Cat Tail salad server is one of artisan/designer Jonathan Simons' signature pieces. Made of cherry with flame-blackened tiger-stripe rings, the set is \$42. From Jonathan's Wild Cherry Spoons, (800) 776-6853 woodspoon.com


Lots more in the Design Center at designcentersourcebo



The Victorian Collage and Crosshatch Circle switchplates are made of recycled cast aluminum with a pewter finish. The single-toggle plate is \$22, while the double sells for \$36. (Push-button versions are available, too.) From Eleek, (503) 232-5526, eleek.com



# DESIGNERS AND MANUFACTURERS OF ARCHITECTURAL LIGHTING SINCE 1974








# BRASS LIGHT GALLERY

COMMERCIAL • RESIDENTIAL • VINTAGE

www.brasslight.com

Milwaukee | 800.243.9595



# - Deep and Pure

The Roman tub is closely modeled on an original Fireclay bathtub. The Lucite-cast composition acrylic tub is 70 ½" long x 34" wide x 24" deep. The water depth is  $15\frac{1}{2}$ ". It retails for \$7,850 in pure white. From The Bath Works, (931) 381-5711, thebathworks.com



# Your Foursquare

# Perfect Exposure •

Early-20th-century tubs often had free-standing plumbing. Perrin & Rowe's "telephone hook" version is fitted with a wide spout and lever handles. It's priced from \$3,341 to \$4,004 depending on options. From ROHL, (800) 777-9762, rohlhome.com



# Hand-Painted Roses

Melissa Danforth hand-paints sinks, tiles, and other porcelain fixtures to order. The "Fairy Tale of Roses" pattern on this pedestal sink is a custom design. A similar piece would cost about \$1,400. From Artful Sinks, (508) 990-0990, artfulsinks.com

# Water on Tap

The Blancoterra single stem crook-neck faucet should look right at home in houses of a certain age. With twin levers in a stainless, satin nickel finish, it lists for \$495. (An oil-rubbed bronze version is \$565). From Blanco, (800) 451-5782, blancoamerica.com

# - Clay and Bronze

Tiles in the Art Nouveau series can be ordered in either glazed ceramic or cast bronze. The 6" x 6" ceramics are available in several earthy glazes for \$50 each. The bronze tiles sell for \$140. For a dealer, contact Lewellen Studio, (360) 647-7050, lewellenstudio.com



# High-tech Holophane -

Now you can get classic Holophane prismatic light fixtures as part of a high-tech, low-voltage suspension system. The Mini Pullman costs \$295 to \$315 when used as part of a proprietary MonoRail system. (MonoRail and hardware are additional.) From Wilmette Lighting Company, (847) 410-4400, wilmettelighting.com



# Designer Amish

From Denyse Schmidt's couture line, Tulip Tree is hand-appliquéd and -quilted by Amish women in Minnesota. The four trees "grow" toward the center, while quilted rings radiate outward. The quilt is \$5,200 in queen size. From Denyse Schmidt Quilts, (800) 621-9017, dsquilts.com



# Ellis Reinterpreted -

Featuring beautiful inlays made popular by Harvey Ellis around 1904, the America's New Mission bed designed by Ron Cosser comes in quarter-sawn oak with copper, aluminum, and exotic wood inlays.

Suggested retail for the queen size is \$5,036.

From Harden, (315) 245-1000, harden.com

Lots more in the Design Center at designcentersourcebook.com

Copyrighted material

# URNISHINGS



# ▲ The Artful Window ▲

Jeld-Wen's custom wood windows come with a full range of options and woods, plus a 20-year warranty. Pricing for the 5' diameter window with rose inlay (shown) begins at about \$5,000. From JELD-WEN Windows & Doors, (800) 535-3936, jeld-wen.com

# Old Lace

Old Colony is from a new line of Madras lace curtains featuring interpretations by Laura Wilder, Dard Hunter, and Yoshiko Yamamoto. The all-cotton panels are available in lengths up to 72". Prices range from \$149 to \$189 per panel. From Cooper's Cottage Lace, (866) 579-5223, cottagelace.com

# Candy Colors -

Bruce Winn and Michael Roseberry make both tile and serving pieces out of high-fire porcelain in 14 colors. Prices for their textural, low-relief tiles range from \$3 to \$12 each. From Roseberry-Winn Pottery and Tile, (401) 816-0010, roseberrywinn.com



Lots more in the Design Center at designcentersourcebook.com



# → Recycled Rustics

Ron Baker designs rustic furniture from downed trees and other hardwoods that he mills himself. The carved bar stool features a hand-carved curly maple seat with juniper legs and supports. It's about \$380 from American West Designs, (320) 382-6653, americanwestdesigns.com

# Thicker Than Granite

At a tad less than 1 1/4", Eos is sized to make installation with standard fabrication equipment less labor intensive. The quartzite material comes with a 10-year warranty in 17 colors. It's \$48 to \$60 per square foot, installed. From Eos Surfaces, (800) 719-3671, eos-surfaces.com





# KNOTS, BLEMISHES, IMPERFECTIONS.

The last thing you want is a stain that covers them up.





Introducing Cabot interior wood stain. Now the things that make wood unique are the very things that make it beautiful. Whether it's a cherished family heirloom or simply the family room floor, Cabot enhances wood's unique natural beauty by adding richness and depth. Made using only the finest-grade oils and pigments, you'll find heritage, pride and commitment in every can.

Our performance is legendary.



















# Timeless Elegance

Sunrise Specialty is pleased to provide the largest selection of antique style cast iron baths available anywhere, along with a wide variety of faucets, showers, waterclosets and accessories. All Sunrise products are crafted of the finest materials including solid brass, copper, vitreous porcelain and solid oak, and are designed to meet the strictest standards of modern functionality and reliability.

To see our complete line including our new "warm bubbles" heated airbath, visit a finer bath dealer in your area, or visit our website at www.sunrisespecialty.com. Our website carries a complete listing of all Sunrise Dealers.







Circle no. 25



# Trendy...or Timeless?

A kitchen makeover is an expensive,

time-consuming proposition. Do you really want yours to look dated in five or even 10 years? | BY MARY ELLEN POLSON

PERIOD-LOOK kitchen fittings are so popular that they've become mainstream. But 21st century intrusions abound, from appliances with builtin computer screens to the latest cabinet pulls. Which trends are most likely to stay the course, and which are likely to date a new kitchen in a skinny minute? Choose wisely, and your kitchen will always be in style.

# The OVERALL LOOK

TRENDY: Sleek, "designer" kitchens that are either mostly dark or mostly light. It's hard to see what you're doing in a dark kitchen, even if it's well-lit (too much contrast), and unless you're Martha Stewart, most all-white kitchens quickly show dirt and grease.

TIMELESS: The black and white kitchen: black or dark cabinets with light counters, or vice versa. The contrast between dark and light gives the kitchen more visual depth, and it's restful. Wood has a place in almost every timeless kitchen: in the cabinets, on the floor, even on countertops. So does color. Don't be afraid to specify cabinetry in a tint that's appropriate to the age or style of your house, even the rich blue-greens of the colonial era.

# CABINETS & ISLANDS

TRENDY: Has the backlash against white cabinetry already begun? Other trends likely to die out in your lifetime: overly elaborate mouldings, fussy builtins in odd places, kitchens so outsized that the work triangle is uncomfortably large, and islands that overwhelm the kitchen in size or style.

TIMELESS: Correctly proportioned raised- and flat-panel cabinetry should endure in homes built before 1945. Functional built-ins with "legs" include pull-out drawers (actually a steal from 19th century pantries), open shelving (even older), and glassfront cabinet doors. Any island that is or resembles a large rectangular kitchen table will always be in style.

COUNTERS TRENDY: Granite is now so ubiquitous that it teeters between a classic and a cliché. The more

Generic white cabinets with little architectural detail will date quickly, but well proportioned flat-panel cabinetry from the turn of the 20th century should endure. as will hardware and lighting of the same era.





exotic the granite, the more likely it is to become yesterday's trend, especially if the color is unusual.

TIMELESS: Soapstone and slate have been used for work surfaces for centuries. Splashier stones will live on provided they are neutrals. Look for granites that resemble marble or limestone, blacks and dark blues that resemble soapstone or slate, and buffs and greys that complement your cabinetry. Follow the same rules for proven solid-surface materials like Corian and Silestone. In mid-century houses, Formica and other laminates in Retro patterns should be right at home for years to come.

BACKSPLASHES TRENDY: An unfinished backsplash in drywall white is hardly a trend, but they're far too common. The backsplash is one place you can use color! Other materials that won't necessarily wear well are backsplashes with too much relief near heavy work areas like the stove.

TIMELESS: In a word, tile. Depending on the style and age of your house, the choices range from early-20th-century classics like white subway tile to the fruit and floral-jazzed tiles of 1920s California to Arts and Crafts tiles in luminous, earth-tinted glazes. If you want artisan-made tile in a single color, be prepared for variations in tint and glaze thickness typical of handmade tile.

# SINKS & Faucets

TRENDY: The farmhouse sink now appears in almost every imaginable guise, from hard-fired white porcelain to metallic finishes and concrete. Avoid sinks in dramatic colors and sinks of unusual shape (unless the sink is in an island or bar). Unless you are trying out for Top Chef, avoid pull-out

# SHORT CUTS

to Kitchen Favorites

### CABINETRY

- CROWN POINT CABINETRY crown-point.com
- D.R. DIMES drdimes.com
- HARVEST HOUSE CRAFTS-

MEN harvesthouse.ca

- KENNEBEC COMPANY kennebeccompany.com
- NR HILLER DESIGN
- nrhillerdesian.com
- QUALITY CUSTOM **CABINETRY** gcc.com
- SILVER LIGHT EDITIONS silverlighteditions.com
- TIMELESS KITCHEN **DESIGN** timeless kitchendesign.net

## SINKS & FAUCETS

- COPPER SINKS DIRECT coppersinksdirect.com
- GROHE AMERICA groheamerica.com
- HARRINGTON BRASS **WORKS** harrington brassworks.com
- LINKASINK linkasink.com
- ROHL rohlhome.com
- SIGNATURE HARDWARE signaturehardware.com
- STONE FOREST stoneforest.com
- WOODSTOCK SOAPSTONE woodstove.com

# COUNTERS & BACKSPLASHES

STONE:

- BUCKS COUNTY **SOAPSTONE** buckscounty soapstone.com
- BUDDY RHODES CONCRETE buddyrhodes.com
- GREEN MOUNTAIN **SOAPSTONE** green mountainsoapstone.com
- M. TEIXIEIRA SOAPSTONE soapstones.com
- RMG STONE PRODUCTS rmgstone.com
- SHELDON SLATE **PRODUCTS** sheldon slate.com

- VERMONT SOAPSTONE vermontsoapstone.com
- MEREDITH ART TILE meredithtile.com
- MOTAWI TILEWORKS motawi.com
- NATIVE TILE & **CERAMICS** nativetile.com
- NATIVE TRAILS nativetrails.net
- NORTH PRAIRIE TILE-**WORKS** handmadetile.com
- PRATT & LARSON **CERAMICS** prattand larson.com
- SUBWAY CERAMICS subwayceramics.com
- TILE SHOWCASE tileshowcase.com
- WIZARD ENTERPRISE wizardenterprise.com

## LIGHTING

- ARROYO CRAFTSMAN arroyocraftsman.com
- BRASS LIGHT GALLERY brasslight.com



- LIGHTING UNIVERSE lightinguniverse.com
- OLD CALIFORNIA LAN-

TERN CO. oldcalifornia.com

- PW VINTAGE LIGHTING pwvintagelighting.com
- REJUVENATION rejuvenation.com
- SCHOOLHOUSE ELECTRIC schoolhouseelectric.com
- URBAN ARCHAEOLOGY urbanarchaeology.com

# **APPLIANCES**

- . BIG CHILL bigchillfridge.com
- THE COPPERWORKS thecopperworks.com
- ELMIRA STOVE WORKS elmirastoveworks.com

- GOOD TIME STOVE CO. goodtimestove.com
- HANDCRAFTED METAL handcraftedmetal.com
- HEARTLAND APPLIANCES heartlandappliances.com
- LACANCHE frenchranges.com
- RANGECRAFT MANUFAC-TURING rangecraft.com

# **CABINET HARDWARE**

- ACORN MANUFACTURING acornmfa.com
- CROWN CITY HARDWARE restoration.com

- HISTORIC HOUSEPARTS historichouseparts.com
- HOUSE OF ANTIQUE **HARDWARE** houseof antiquehardware.com
- LB BRASS lbbrass.com
- LIZ'S ANTIQUE HARDWARE lahardware.com
- KNOBS & HARDWARE knobsandhardware.com
- NOTTING HILL **DECORATIVE HARDWARE** nottinghill-usa.com
- SMITH WOODWORKS & **DESIGN** niceknobs.com
- TAAMBA HEIRLOOM HARDWARE taamba.com



OPPOSITE: (inset) The ROHL Shaws Original fireclay sink is made in the same English town where it originated a century ago. (top) Nancy Hiller used existing cabinets in the house as a guide to proportion, materials, and hardware for new cabinets, then dressed some up with salvaged leaded glass.


faucets with exposed coiling.


TIMELESS: Farmhouse sinks in porcelain, soapstone sinks (integrated into the counter, or not), and surprisingly, concrete (subtle colors akin to soapstone or slate). Copper is a timeless material for pantries and bars. Well-made faucets in traditional styles (wall-mount, hand pump, bridge, gooseneck, etc.) will always look right in an old house. Exposed coiling aside, integral pull-out spray faucets have become a kitchen essential. Just be sure to get one where the pull-out device is unobtrusive.

APPLIANCES TRENDY: Let's hope that the disturbing trend of appliances with lights and controls that either won't turn off or that make unnecessary noise (microwaves that play tunes and actually nag you if you don't leap up to remove the food) will blessedly fade away. So too refrigerators with built-in TVs and computers.

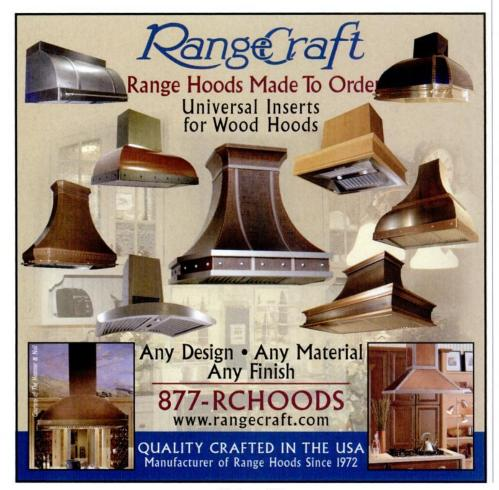
TIMELESS: Refrigerators and dishwashers that can accept decorative panels that match or complement cabinetry may not be timeless, but they certainly help tone down the impact of these mechanical necessities. Choose appliances with concealed controls and simple on/off knobs rather than digital read-outs.

HARDWARE TRENDY: The trend toward personalized cabinet pulls and knobs is likely to continue unabated for quite some time. Some of these choices will quickly be tagged as clichés of the turn of the Millennium, while





Circle no. 380



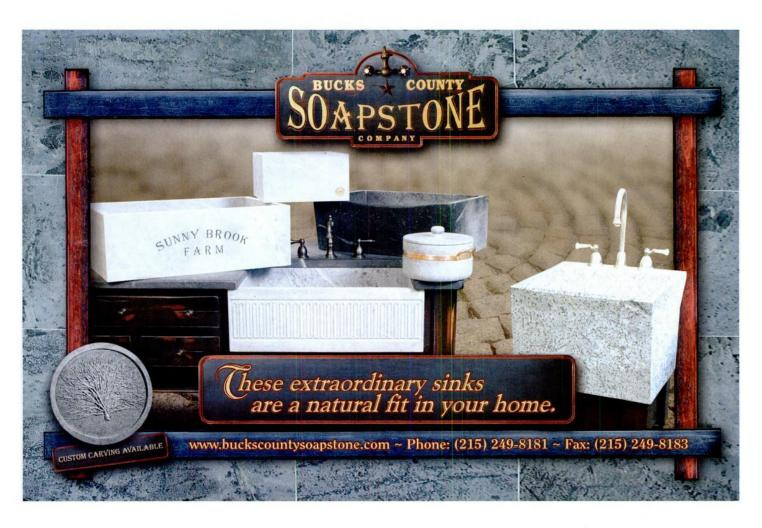
Crown Point Cabinetry's new Transitional line features frameless construction and hidden cabinet hinges.

the best will become new classics.


match what was popular when your house was built: aluminum or steel Jetson pulls for Fifties Ranch houses, iron or brass in simple shapes for colonial and Colonial Revival houses, and classic bin pulls, butterfly hinges, and cut-glass knobs for homes built around the turn of the 20th century.

from snaking suspension wires and exposed track lighting are obvious no-nos, not because they're inherently bad, but because technology changes so rapidly. I'll make an exception for period-reproduction Holophanes that are designed to work with a suspension system (see p. 27).

TIMELESS: Classic pendants and sconces that are from the era of your house, or relate to it in style, such as Mission lights for a Prairie-style house. Recessed lighting for ambiance and downlights for task lighting over the counter have a place, too, provided they're unobtrusive or concealed completely. Hidden task lighting allows you to take advantage of the latest technologies—bright, cool to the touch LEDs behind the cabinet trim, for instance, instead of halogen spots, which heat up the kitchen.









# Yes, but-will our kids clash with our house?

BY CHARITY VOGEL

HEN I FIRST tell people my daughter's name, they usually blink hard. And then they ask me to repeat it slowly. Sometimes they want the spelling, to boot.

"You mean like the little girl in Peanuts?" they ask. "Or like the-um, like the hospital?"

No, not really. My first daughter, who's now two, is named Mercy. That's right: Mercy, like the noun meaning compassion—not Marcy, Merry, Mersey, or Merci (all of which we've had to gently correct). The name isn't a family heirloom. No, we chose it because it seemed to us both beautiful and strong, conveying valor and virtue yet with a feminine sound. Plus, I have to admit, it does match our house.

Before you laugh, ask yourself this: As an old-house owner, do you find that your choice of living accommodations has turned into more a lifestyle? Does your old-house thing influence the way you make some decisions and even the way you lead your life?

Sometimes the proof is in the details. Think about your predilections and habits for a moment. Are you more likely to frequent thrift shops and antiques marts on a Saturday morning, rather than Macy's or Kohl's? Are you attracted to anything-men's shirts, blenders, mailboxes, soda pop-advertised with the word "vintage"? Have you started to collect home remedies (Grandma's mustard plasters and homemade porcelain cleaner, yikes!) and cook retro meals like stroganoff, baked macaroni-and-cheese, and, save us, tuna casseroles?

If you answered yes to any of these, is it really too farfetched to picture yourself naming kids and pets with old-fashioned names? Maybe you already have! "Fetch, Hawthorne! Good boy."

Trust me, it happens. Five years ago, my husband T.J. and I—out hunting for our first house together fell in love with a fairy tale of a grand old Victorian: a three-storey, double-porched, partially shingled folk Victorian, built in 1898. This house lured us because, besides being almost obscenely loaded with goodies (matching stained-glass windows, double staircases, original hardwood floors), it also looked exactly like the kind of house a small child comes up with when asked to draw a family's house. From the blue-painted clapboards to the white window trim, the red-brick chimney to the flagpole out front, this is it. Even the tiny ad printed in the paper by the Realtor noted that picturebook quality: "This is one for the family photo album," it gushed. We were sold. When we walked around the big back yard that first day, accompanied by the elderly homeownerwho clearly found selling bittersweet—both T.J. and I knew right away that we could stay here for years, grow into this house, and raise a family here. [continued on page 40]





Turns out we were right. In five years, we've changed some things about our house. But the house has changed us more. Since the day we moved in, this old Victorian has been quietly, almost imperceptibly shaping us as people. We've always tended toward the durable, the longlasting, toward things of quality, but now that bent has become almost a fixation. We always valued our books and paintings; in this old home, we showcase them as of "Annabel" from Poe-get picked on just a little bit when they get to grade school? So what if someday when they are introduced as "the sisters Mercy and Annabel," it sounds as if they've stepped from the pages of a Civil War novel?

T.J. and I can't be the only ones out there doing this. Is it a coincidence that the rise in old-house mania (magazines, books, HGTV, DIY network, on and on) has

> been matched by a rise in popularity of old-fashioned names for babies like Emma, Caleb, and Grace?

> Besides, if there's teasing coming, they'll be ready to take it, my girls. Because they'll have

learned that having an old-fashioned, 19th-century name is distinctive and fun enough to be worth the minor irritations it might cause now and then. It's a lesson their mom knows only too well. (Check the byline on this article!) And it's one I look forward to sharing, over the years, as the girls grow up in this old-fashioned, sometimes irritating, beloved house.

#### You own (obsess over) an old house and your children are growing up in it. Does this mean they'll get picked on in third grade?

valued treasures. I like to think this old house is making us better with time, even giving us a patina, the same way the staircase railing has developed a warm, oaken glow over the decades.

ABOUT THOSE KIDS' NAMES. Well, so what if Mercy and her baby sister—that would be Annabel Hope, the spelling

ermont Soapstone, the art of the "Cook's Kitchen," fittings and fixtures that work with you, don't require excess care and will perform day in and day out for generations. Soapstone reflects the personality of the family that uses it. We return to 100 year old projects, we know that you were left handed and that you took pride in putting up peaches. We know the passage of time. After 150 years we can tell you the quarry your project came from and maybe the maker, old or new we can guarantee our sinks and tops for another 100 years of service, and they will have a history. Take the challenge of living your life to be remembered. Soapstone, for the generations.

## Vermont Soapstone Compani

Soapstone, for the generations. Since 1856 Phone: 800-284-5404 Fax: 866-263-9451 www.vermontsoapstone.com














Environmentally responsible flooring that is anti-static and easy to clean. Now available in click panels and squares for an easy, "glueless" installation.

Marmoleum click offers natural warmth, quiet comfort underfoot, and a 25-year warranty. Our innovative new finish, Topshield, ensures a highly effective shield against dirt and scuff marks.

Express your individuality. Create your unique, healthy, hygienic home with Marmoleum click!

naturally... colorfully... creatively... and easily yours

Marmoleum click is available in 18 colors. Panels: 12"x 36" (approx.) Squares: 12" x 12" (approx.)

> Learn more or find your local dealer: www.themarmoleumstore.com 1-866-MARMOLEUM (627-6653)

creating better environments




















## The Enduring Roof BY MARY ELLEN POLSON


ven though more than half the homes in America are covered with asphalt shingles, the recent emphasis on luxury materials has meant a resurgence in traditional roof toppers. Slate, clay tile, manufactured tiles that resemble them, metal, and even Cotswoldpretty thatch all offer highly desirable architectural features and the promise of a lifespan measured in centuries rather than decades.

Much of the **SLATE** on American homes is quarried from Vermont, New York, and Maine. Top-quality slate has a proven life expectancy of 100 years or more, provided it's installed with long-lived flashing and fasteners. Colors range from deep


black, purple, blue, grey, and green to lighter variations, plus mottled slates that combine shades of green and purple. Because slate tends to be <sup>1</sup>/<sub>4</sub>" to <sup>3</sup>/<sub>8</sub>" thick, it produces a marked shadow line on a roof. Depending on grade, slate costs from \$4 to \$12 per square foot (uninstalled).

Slate has enjoyed a comeback in recent years, in part thanks to new hanger-based systems such as TruSlate and Nu-Lok. The roofer hangs the

Red clay barrel tiles are a distinctive characteristic of Spanish Mission architecture. INSET: Manufactured tile from Vande Hey Raleigh bears a striking resemblance to fluted, interlocking French clay tile.



# SOAPSTONE



It's only natural! After 28 years of building the finest wood and gas stoves in America, Woodstock Soapstone Company is proud to introduce soapstone sinks and countertops. Soapstone is renowned for its unique beauty, grain and resistance to heat and stains. With a proven history of durability soapstone will grace your home for generations to come!

Woodstock Soapstone Co. Inc. 66 Airpark Rd., Dept 3011 West Lebanon, NH 03784 www.woodstove.com

CALL FOR A FREE ESTIMATE TOLL FREE 1-800-866-4344




#### WIDE PINE FLOORING

BROAD-AXE BEAM Co. 1320 LEE RD., GUILFORD, VT 05301

WWW.BROAD-AXEBEAM.COM

802-257-0064

Circle no. 315



Producers of Slate Floor Tile, Flagging, Structural Slate and Roofing, Counter Tops and Sinks, Monuments and Signs

Middle Granville, N.Y. 12849 518-642-1280 • Fax 518-642-9085

Monson, Maine 04464 207-997-3615 • Fax 207-997-2966

#### www.sheldonslate.com

Circle no. 134

# EJMcopper, Inc



Chimney Caps Dormer Vents Leader Heads Rain Chains Weathervanes Finials Cupolas Louvers

Quality Manufacturers of Architectural Copper Work

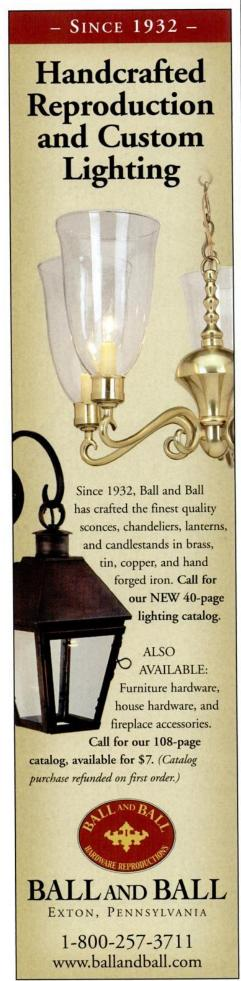
phone: 407.447.0074

fax: 407.447.0075



www.EJMcopper.com

Circle no. 295



## Gotcha Covered

DURABLE SLATE (800) 666-7445,
 durableslate.com Slate, tile and metal;

#### CLAY, SLATE, & CONCRETE


restoration • ELK CORP. (800) 650-0355, elkcorp.com Slate installed with TruSlate system • GLADDING, MCBEAN (800) 776-1133, gladdingmcbean.com Barrel, interlocking, shingle, Italian pan clay tile GREENSTONE SLATE (802) 287-4333, greenstoneslate.com Vermont slate can be installed with Nu-Lok system **LUDOWICI ROOF TILE (800) 945-8453,** ludowici.com Flat, interlocking, French, Spanish, and Mission clay; ceramic slate NORTHERN ROOF TILES (888) 678-6866, northernrooftiles.com Full line of clay tiles (Roman, Mission, S-shaped, scalloped, etc.) REDLAND CLAY TILE (800) 354-5983, redlandclaytile.com Mission and Roman tiles RENAISSANCE ROOFING (800) 699-5695, claytileroof.com Clay tile, slate, concrete THE ROOF TILE AND SLATE CO. (800) 446-0220, claytile.com New and antique slate and clay tile; salvaged tile . SHELDON SLATE PRODUCTS (207) 997-3615, sheldonslate.com Slate shingles • THE TILE MAN (888) 263-0077, thetileman.com New clay and concrete tile; vintage and salvaged slate, clay tile TILE ROOFS INC. (888) 708-TILE, tileroofs.com

#### MANUFACTURED

Salvaged clay tile; new and salvaged slate

■ DAVINCI ROOFSCAPES (800) 328-4624, davinciroofscapes.com Simulated slate and cedar shingles ■ TAMKO (800) 641-4691, tamko.com Lamarite composite, resembles slate or cedar ■ VANDE HEY RALEIGH (800) 236-8453, vhrtile.com Concrete and manufactured slate in traditional styles (barrel, shingle, etc.)

TOP: Northern Roof Tile's Patrimony comes in three sizes and can produce both rustic and rippling effects. BOTTOM: A roof clad in Decra's stone-coated steel "shakes."



#### TERNE, STEEL, & COPPER


CLASSIC METAL ROOFING SYSTEMS (800)
 543-8938, classicmetalroofingsystems.com
 Tile, shake, and slate look-alikes in aluminum
 DECRA (877) GODECRA, decra.com
 Clay-tile and cedar-shake look-alikes in stone-coated steel
 FOLLANSBEE
 (800) 624-6906, follansbeeroofing.com
 Traditional terne roofing with high-tech coating
 PARADIGM SHINGLES (877) 674-4645, paradigmshingles.com High-tech coated Galvalume and aluminum; natural copper shingles
 VANGUARD ROOFING CO.
 (518) 767-2712, vanguardroofing.net
 Copper, slate, tin, and steel installation

#### THATCH

ENDUREED (877) 9-THATCH,
 endureed.com Fire and vermin-proof
 synthetic thatch
 MCGHEE & CO.
 ROOF THATCHERS (888) 842-8241,
 thatching.com Natural water reed
 thatching by a master thatcher



LEFT: With multicolored slate and a slightly staggered edge line, Elk Corp.'s TruSlate approximates a slate roof in the "picturesque" style of the 1920s. BELOW: Endureed's synthetic reed thatch won't burn or attract bugs.



slate directly into a stainless and galvanized steel grid that's installed over a protective membrane. The grid minimizes the need for overlap, so the installation is both lighter and uses less slate than traditional methods.

Like slate, CLAY TILE is highly architectural. It, too, lasts for centuries; in Europe, clay tile was picked up from ruined or damaged buildings and re-used, sometimes more than once. Clay tiles have names that suggest their regional origins, and the many different shapes can produce a diverse range of looks.


The oldest shape, barrel or Mission tile, is long, tapered, and curvedas though the tiles were formed over someone's leg (they were). Slab or shingle tiles are flat, rectangular, and similar to roofing slate; variations include shapes like diamond and fishscale. English tiles are flat on the exposed surface, but have interlocking tabs at the head and at least one side. Some are grooved or textured to resemble wood shingles or slate. French tiles feature a fluted face; like English tiles, they interlock. Spanish or S tiles are concave on one side and convex on the other; when they're installed, they produce a look similar to barrel tile. Available in a full range of earthy tones from palest buff to red, green, rust, and brown-black, plus glazing and other finishes, natural clay tile costs between \$4.25 and \$8 per square foot.

MANUFACTURED concrete tiles were developed as an affordable alternative to slate and clay early in the 20th century. Whether they are concrete, ceramic-coated steel, or other manmade materials, they're still good mimics, reproducing the appearance, color, and texture of slate, cedar shakes, and clay tiles. Manufactured concrete tiles like those from Vande Hey Raleigh come with a 50-year warranty. At \$3 to \$4 per square foot, concrete is less expensive than clay.

The standing-seam METAL roof has been an old-house classic since terne (lead with a tin coating) and galvanized steel were invented in the 19th century. A standing-seam roof is composed of strips of sheet metal crimped together in a thin,



Circle no. 235





B-vent

# Copper that's worth every penny.

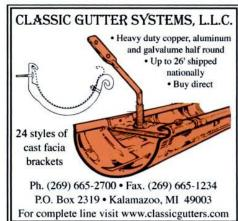
The best is always a better buy. Discover the outstanding performance of European Copper chimney pots today. <u>europeancopperchimneypots.com</u>




tel. (800) 391-0014
EUROPEAN COPPER

PATENTED DESIGN | EASY TO INSTALL & TRANSPORT | STOPS PESTS & WATER | UL LISTED





Circle no. 918



TOP: A pre-painted terne roof in one of 20 colors available from Follansbee.

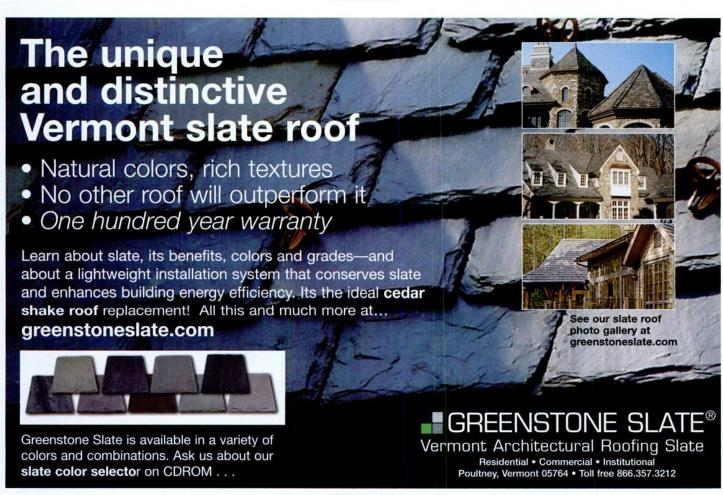
BOTTOM: Traditional slate from Sheldon Slate is as thick as %" and comes in 20 sizes.

vertical seam that projects about 1" from the roof. Kept painted, it lasts indefinitely. In the 21st century, terne (which has a dull grey finish) and galvanized steel's successor, Galvalume, are often treated with factory-applied coatings that take the place of paint, like Kynar. Metal shingles have been available since the 1870s, but historical patterns are scarce. (Paradigm Shingles has plans to introduce several in coming months, including a scalloped fish-scale design.) Metal roofing costs anywhere from \$3 to \$9 per square foot.

THATCHING has long held a romantic appeal in this country, but until recently it was impossible to find a qualified thatcher here. At least one company offers a simulated product; Endureed's stranded Somerset thatch is nonflammable and costs about \$15 per square foot.



Circle no. 720





Carolyn Wolfe explains. "We're not really sure what style you would call it—but it definitely has some Arts and Crafts features." It's a traditional if transitional house: Colonial Revival but with its details an homage to craftsmanship. The unique front porch and gallery have Craftsman-era columns, corbels, and porch lights. Inside, fireside inglenook benches and oak woodwork are Arts and Crafts standards.

The house was remarkably intact when they bought it, but the family also had an archival record to go by. "We are lucky enough to have five photographs of the exterior of the house, taken by a pro-

fessional photographer in 1935," Carolyn says. The Wolfes put the canvas awnings back, and recently had the arched and trellised garden gate from the photos reproduced.


"What sold me on the house was how it had not changed in 75 years," she says. With the exception of the kitchen and bathroom downstairs, the house was as it was in 1926. None of the plaster walls or ceilings had ever been painted; walls had only wallpaper.

ABOVE: A gallery sits atop the front porch and extends around the side over an enclosed porch and sunroom. BELOW: Awnings and entry arbor were recently replaced, with reference to the old photos.



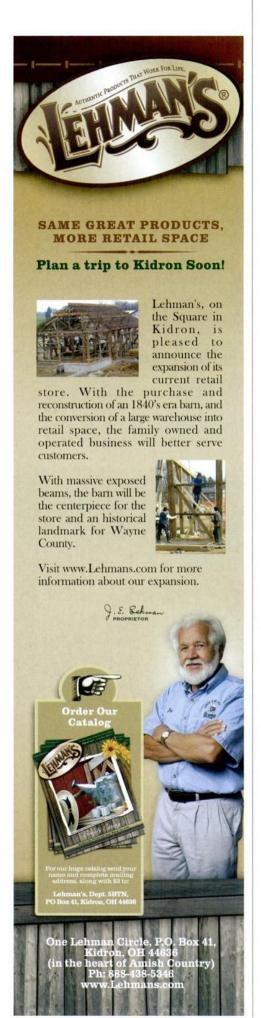


The WATERFALL of stone is still there, as are two small, ornamental ponds that date back at least to 1935, when the photographs were taken. The gardens boast 80 years' worth of perennials. "The former [first] owner was an avid gardener and I am trying to keep up the tradition," says Carolyn Wolfe. Awnings evident in the old photos were the models for replacements.





The 1920s was part of the golden age of American gardening, and this detail-rich house had very nice gardens. They're documented in the 1935 photographs and remaining plantings, as well as two ponds and mature trees. "I really wish I had that Mickey Mouse!" Carolyn Wolfe says about the garden ornament seen in the old photo.



Circle no. 92



ABOVE: The property's original garage is still there, as is the path leading around to its double-bay doors. A small ornamental lily pond, today beautifully tended, is in the rocks and plantings near the trellis. BELOW: The girls at the garden gate.

The oak woodwork and 29 oak doors had never been painted. Many of the very handsome light fixtures are original. Two bathrooms have their original '20s fixtures. When the Wolfe family moved in, they found original oak screen doors in the garage.

THE HOUSE is part of an unusual rural neighborhood called Meadowview, a cluster of mostly older homes without a direct link to a "downtown." Isolation from Paxinos, Penn., happened in 1947, when a bypass

directed traffic around the residential portion, but allowed it to pass through the business district. The house next door is the oldest farmhouse around, built in 1813. Ten other houses, mostly Dutch Colonials, were built in the Twenties when Meadowview was laid out.

Bill and Carolyn had bought a smaller 1930s house, two doors up from this one, in 2000. But even as the movers were carrying boxes in, the couple were busy admiring this house! The son of the original owners told them that his parents built the house in 1926, and that his mother had lived in it until she died in her nineties. The contents then were auctioned off. The Wolfes bought the house in 2001. ← —P. POORE

Carolyn and Bill Wolfe's exuberant, strawberry-shortcake kitchen full of collectibles was featured in the September 2006 issue, page 30.



#### BRAND NEW! OUR ENHANCED WEBSITE!

The Old-House Interiors Design Center Sourcebook is in its fifth edition, chockfull of the period-inspired products you need. If you don't have a copy of the luscious mango-color edition yet, order it now-online, or by calling (978) 283-3200 (EST).




# Visit our redesigned Design Center Online!

designcentersourcebook.com

#### **NEW FEATURES**

- SITES & SERVICES: A new listing of architects, designers, contractors, house plans, house museums, retail stores, and other useful resources.
- STYLE GUIDE: Get started with concise, illustrated information about the periods and styles
  of American houses. (Come back often as we'll keep enhancing this section.)
- IMPROVED SEARCH CAPABILITY: More key words, easier navigation.
- **DIRECT CONTACT WITH COMPANIES:** Hyperlink to any company of interest without losing your place. Now, with one click, you can send an instant inquiry to companies about the over 2,000 listings, and get more detailed information.



#### ENHANCEMENTS TO COME

We'll keep **BUILDING** the site, with historic homes for sale, calendar listings, editors' blogs, and email updates on new products coming soon.

House & Garden • Kitchens

Baths • Flooring • Tile • Paint & Wallpaper

Hardware • Lighting • Curtains to Carpets

Furniture • Pottery

Visit designcentersourcebook.com today!

## A Guide to Vintage Upholstery BY BRIAN D. COLEMAN

HE RIGHT upholstery is essential when you're restoring and recovering vintage furniture, especially Victorian pieces with their elaborate tucks, tufts, and ruches. Telling the difference between a voided velvet and a silk chenille sounds daunting in this age of Pottery Barn, and so here I'll list some of the most commonly encountered textiles terms. —BC



- ANILINE An organic base for many dyestuffs and drugs derived from coal tar or petroleum chemicals. First distilled from indigo (annil) in 1826.
- **BRAID** A corded gimp, open work or plaited narrow width woven. Typically in widths of a half inch to four inches, used to cover staples, glue and nails on upholstery, wallcovering, and window treatments.
- **BROCATELLE** A two-dimensional high relief jacquard cloth in which the main warp weaves a warp satin in the design area, and commonly a twill in the ground. A linen weft is used to raise the design areas to create an embossed appearance.


- **BULLION** Bullion fringe has a high degree of twist revealing a soft, rounded lower skirt edge. Bullion is typically used on the lower edges of furniture.
- **CHAMBRAY** Smooth, lustrous, plain weave cloth with yarn dyed warp and white weft.
- **CORDS AND ROPES** Cords are plied yarns twisted together; when the diameter exceeds one inch it is called a rope. Cords are used on furniture and cushions, usually with a cotton tape sewn onto the edge of the cord so it can be inserted in the upholstery seams.
- **CRUSHED FABRICS** Pile fabrics, such as crushed velvet, crushed velour and plush, which are treated with heat, moisture and pressure in finishing to distort pile formation.
- CUT PILE A fabric or carpet in which the pile is cut rather than looped, creating a velvet/velour effect.
- DAMASK Originally a rich silk fabric with woven floral designs made in China and introduced into Europe through Damascus, from which it derived its name. The fancy damasks of the 17th, 18th, 19th, and 20th centuries reveal smooth warp satin in the background with low-luster reverse satin or twill in the motif. In two color damasks, colors reverse on either side. Single damask is made with

- a five-harness satin weave; the true or double or reverse damask is woven with an eight-harness satin weave and has a firm hand.
- **DIMITY** Fine cotton fabric made from alternating single, double, or triple warp yarns, which create small vertical stripes and seersucker effects.
- **EMBOSSING** A calendering process that produces a raised design or pattern in relief. The design is pressed into fabric by passing it through hot engraved rollers; velvet or plush is embossed by shearing the pile to different levels or by pressing parts flat.
- FELT A fabric made from fibers not taken to yarn form but instead intermeshed by heat, moisture, and agitation. Felt is also a fabric made by shrinking and agitating woven or knit cloth to obtain superior density, resilience, strength, and a soft hand.
- FLANNEL A woolen fabric whose surface is slightly napped in finish.
- FRINGE Fringe is a narrow-width, woven or knitted decorative fabric with a heading and attached skirt. Height or length 1 to 18 inches.
- **GAUFRAGE** The French term for the process of embossing.
- GIMP A silk or metallic yarn spiral wrapped closely around an inner core to cover it completely to create a slightly rigid cord. Also, a narrow braid used to cover tacks or staples in upholstery.
- HORSEHAIR A long, lustrous hair obtained from the mane and tail of a horse. Length varies from 8 inches to 3 feet; colors in natural tan, brown, and black. Longer hairs are used as

A 19th-century chair by Hunzinger is reupholstered in vintage scarlet silk accented with button tufting. The pillow is Victorian beadwork. Clarence Cook's *Hints on Household Taste* rests appropriately on the seat.

# www.GustavStickley.com


Your online source for antique Arts & Crafts furniture, lighting, pottery and accessories for sale on the Internet.




Over 1,000 high quality antiques, including 175 pieces of Stickley and Limbert furniture and 250 pieces of pottery including Grueby, Rookwood, Roseville and Weller. Lamps and lighting by Tiffany and Handel. info@gustavstickley.com

the

ARTS & CRAFTS ANTIQUE GALLERY





the weft yarn in narrow-width fabrics (24-26 inches). The shortest hair is curled for stuffing furniture and mattresses. During the 19th century, horsehair fabric was very popular and widely used for upholstery in plain, dobby, and jacquard designs.

• JACQUARD A system of weaving which, because of a pattern making mechanism of great versatility, permits the production of woven designs of considerable size. The Jacquard loom, derivation of the old draw boy handloom, was credited to Joseph Marie Jacquard in France in the early 19th century. The weave pattern is copied from the design paper by punching a series of cards, each perforation controlling the action of one warp thread for the passage of one pick. Today, Jacquard looms can be controlled elec-



INGRAIN A term that indicates a yarn was dyed before being woven or knitted.

This also refers to an intricate loomed carpet referred to as Scotch Ingrain.

tronically by computer, which allows for unlimited vertical repeats. Used for brocade, brocatelle, damask, lampas, liseré, matelassé, tapestry, and many other figured materials.

- LAMPAS Jacquard fabric made with two or more warps and two or more wefts. A dramatic and saturated twotone effect can be obtained when each color warp weaves with the same color weft. As many as 18,000 ends may be across the warp. The weft is used to create the pattern and achieve a multicolored pattern affect and was popularized in France during the 18th
- MOHAIR A long, white, lustrous hair obtained from the Angora goat. A mohair plush is a fabric with a cut pile of mohair yarns. It is lustrous and extremely strong and will hold a permanent embossing.

- MOIRÉ A French word meaning watered; a three-part finishing process which produces a wavy or rippling pattern on the fabric.
- MUSLIN A plain weave cotton cloth.
- PASSEMENTERIE French word meaning trimming as in braids, gimps, tassels, and cords.
- PILE Raised loops, cut interlacings of double cloths or tufts (cut loops), and other erect yarns or fibers deliberately produced on cloth, which form all or part of the surface above the fabric ground.
- ROSETTES, BOWS, TUFTS & FROGS Rosettes are hand made from fabrics that have been concentrically gathered to resemble a rose, and are used on the corners of cushions, swags, and tassels. Rosettes can also be fabric covered cardboard cutouts. Bows are made of multiple loops and applied on swags,

valances, and with other trimmings. Tufts are circular groupings of yarn that have been looped and banded at the center; the ends are sometimes cut. Frogs are wrapped cord or silkcovered wire made into a series of loops; these are often combined with tassels and are used like rosettes.

- ROUCHE (ALSO RUCHE) A gathered strip of fabric used in trimming, usually along the vertical edges.
- SATIN This weave is usually made with five, eight, or ten shafts, which have the warp yarn float the same number of times above the weft, then bound once before floating again. The weave produces a fabric with a characteristic smooth surface, and high luster. Weft or filler satins are usually referred to as sateens.
- **SELVAGE** The edge on either side of a woven or flat-knitted fabric, often

of different threads and/or weave, so finished to prevent raveling.

- SILK A natural protein fiber produced from the cocoon of wild or cultivated silkworms.
- TAPESTRY In hand-woven tapestry, the image is created by numerous discontinuous wefts along each row. The weft threads are generally woven areaby-area and shape-by-shape, as opposed to other forms where the weft travels edge to edge across the width of the warp (as woven on a jacquard loom). The motifs are created by manipulating up to 5 or 6 warp colors, using wefts of white and black.

OPPOSITE: Hunzinger chairs reupholstered with needlework by Cass Daley. Buttontufted seat in Scalamandré blue silk; right, topaz velvet. BELOW: Jacquards and a cotton blend from Archive Edition Textiles.



• VELOUR A fabric with a pile or napped surface resembling velvet, now loosely applied to cut pile fabrics in general.


• TASSELS Hanging trims that have a head and skirt of cut yarn or bullion cord. They can be used on pillow corners, furniture, bell pulls, and on drapery swags between looped cords.
• TOILE A French word for cloth or fabric, linen, sailcloth, canvas. The linen or cotton cloth was made famous when a new technique of engraved plate printing was popular-

ized in Jouy, France, in the 18th century. The finished printed cloth was referred to as Toile de Jouy. Today it usually describes a one-color, fine line printed design that resembles a penand-ink technique. Toiles are printed by various methods, but the most beautiful are still created by engraved plates or rollers. Historical and classical motifs are the norm.

- TUFTING A wide, multiple-machine needle process that sews pile yarns to a fabric backing of cotton, canvas or jute. Also a popular method of constructing tufted rugs. A piece of yarn is pushed through the fabric, caught by a latch and held, and then withdrawn. Tufting is also a decorative technique in upholstering whereby recessed buttons, bows, or rosettes are applied.
- VELVET Two basic types: plain and figured. The pile in any velvet always comes from a supplemental warp beam raised above the ground weave and manipulated over rods during the weaving process. When the rods are removed the looped pile or piles may be cut or uncut. Hand-woven velvet is produced by inserting a rod, with a groove cut into it, under the warp, each pick of the loom. The warp threads form loops, which are then cut by hand. Variation of length of

pile is caused by any slight movement up or down by the human hand that cuts the pile.

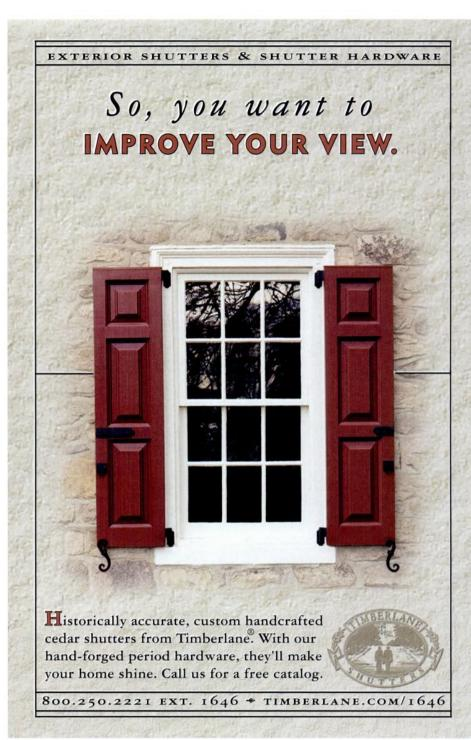
- VOIDED VELVET A single woven velvet with an intaglio pattern incised in the ground cloth.
- WARP Yarns placed on a warp beam and entered into a loom. The yarns stretched through the length of a loom becomes the fabric's foundation.
- WEFT Often referred to as "filling," it is the yarn that traverses the warp yarns (horizontally) during weaving.



Circle no. 784




Circle no. 794



Circle no. 891







Circle no. 316



# IT'S NOT A FLOOR... UNTIL IT'S FINISHED®




## The Highest Quality The Lowest Toxicity


Polymerized Tung Oil Wood Finishes For Floors, Walls, Cabinetry & Fine Furniture • Any Wood or Porous Stone • Formulated for Interior and Exterior Applications.

SUTHERLAND WELLES LTD.®
TOLL FREE 800-322-1245
www.tungoilfinish.com

FREE PRODUCT PORTFOLIO

Circle no. 138






One of the web's best selections of original and reproduction hardware, not that anyone will tell the difference. Find this Federal-style rim lock and more than 8,500 other items at HouseofAntiqueHardware.com. Or call (877) 223-2613.


Save 15% with promotion code: OHI


Circle no. 142




Circle no. 55 Circle no. 909









# OLD-HOUSE OCTOBER 2007 INTERIORS



#### A HOUSE FOR **ALL SEASONS**


Side-by-side with an old lake house, a new dwelling serves the gods of both Modernism and the classical ideal. (page 67)

#### A BUNGALOWSQUARE

American Foursquares may be Prairie-influenced or Colonial Revival; this fine one is as artistic as any bungalow. (page 60)

#### REVIVAL ONCE MORE

An antiques dealer revised his apartment to celebrate his obsession with the Victorian Egyptian Revival. (page 76) \$



#### **GRANDPARENTS' LAMPS**


Bridge lamps (named for the card game) and other portable floor and table lamps dating back to the 1920s are familiar still, and as useful. (page 86) -



Maybe you shouldn't rush to turn that postwar tract house into a post-modern bungalow. (page 73)

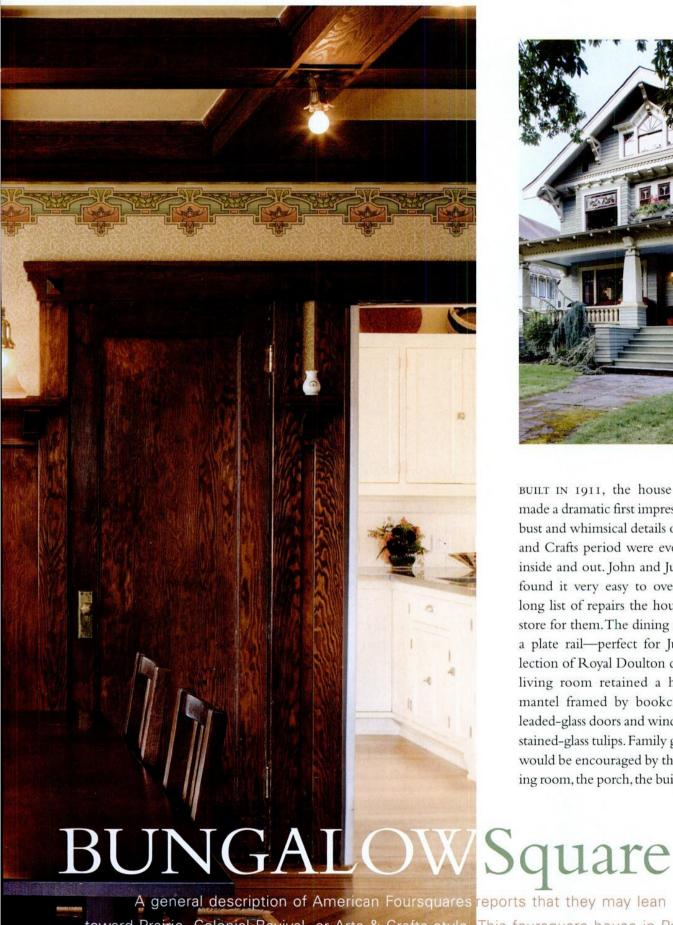
#### A TRUE SUMMER GARDEN

Lush plantings and color highlight a garden with a deceptively simple layout and materials. (page 80)











BUILT IN 1911, the house certainly made a dramatic first impression. Robust and whimsical details of the Arts and Crafts period were everywhere, inside and out. John and Julie Casey found it very easy to overlook the long list of repairs the house had in store for them. The dining room had a plate rail-perfect for Julie's collection of Royal Doulton china. The living room retained a handsome mantel framed by bookcases with leaded-glass doors and windows with stained-glass tulips. Family gatherings would be encouraged by the big dining room, the porch, the built-in win-

toward Prairie, Colonial Revival, or Arts & Crafts style. This foursquare house in Portland proves the point. BY BRIAN D. COLEMAN | PHOTO FRAPHS BY WILLIAM WRIGHT

#### Harmony in Seven Colors Twelve years after buying

the house, the Caseys were ready to paint its artistic exterior in a period-inspired scheme. They tried out different combinations on the south side, seeking opinions from passersby and their mail-carrier, Carol. Eventually they consulted with Wade Freitag, a Portland architect who specializes in period houses. Wade took the Caseys on a neighborhood tour to see what they liked best. They chose greys, greens, and creams for the muted appeal in the soft, often overcast Pacific Northwest light. The house has unusual details, including the siding—a staggered, beveled cedar popular in Portland ca. 1900—so care was taken to keep color placement harmonious. The scheme uses seven Benjamin Moore

Historical Colors—two of them repeated in different glosses, for a total of nine effects. Some are keyed to colors in the stained glass. The body is "Louisburg Green" with accents in "Tate Olive" and "Yorkshire Tan" on the trim, rafters, and fascia. The third-floor body color is "Fenland." Eaves are painted "Greenmount Silk" and window sashes are in "Cottage Red," with "Nantucket Gray" enamel on the porch floor.



The 1911 exterior is marvelously detailed, with novelty siding, exaggerated columns on piers, leaded and stained glass, brackets—and now a great color scheme.



dow seats. Even the basement was a draw, with high ceilings, workbenches, and cabinets that held the house's original light fixtures, lamp shades, and hardware. As soon as they walked into this "bungalow foursquare" in tree-lined Irvington, a historic district of Portland, Oregon, the two were sure that this was the house they'd been looking for.

John and Julie Casey, both licensed clinical social workers, went to school together. When they finished in 1990, they began looking for a welcoming house where they could raise their son and get to know their neighbors. This was the right house, but it wasn't without problems. The previous owners had updated the wiring and plumbing, but

there remained numerous, curiously placed holes in the lath and plaster—including a six by nine-foot opening in the upstairs hall that resembled South America. Gouges, dents, and long scratches marred walls throughout the house, made perhaps by the motorcycles rumored to have been parked indoors.

The original colonnades between main rooms had been removed—and stored, it turned out, on the third floor. Much of the fir woodwork was untouched, but the living room walls were painted a lurid pink, and study walls and woodwork were an acidic yellow-green. The awkwardly "updated" kitchen had a stainless-steel sink and vinyl flooring glued to the maple strip floor. The third

LEFT: Inside and out, there's a strong allusion to structure and fine details.

OPPOSITE: The neighbor's basset hound Sophie pays a visit. Stylized tulips show up in the windows and the bookcases' leaded glass. A new Tibetan rug from Tufenkian in soft greys, greens, and red pull the exterior color scheme inside.



storey, previously finished as living space, was beyond salvage, having been used as an indoor kennel.

Restoration was slow because John did much of the work himself in the evenings and on weekends. It took over a year for the holes to be patched and "South America" to disappear. Light fixtures of the Sixties were replaced with originals or period-appropriate reproductions from Rejuvenation, the store headquartered in Portland; its showroom was a favorite haunt for the Caseys. The pigeons were banished from the rafters, and the nesting squirrels were shown out of the third floor.

AFTER THEIR SON graduated from college in 2002, John and Julie had the funds to complete the restoration.







BELOW: (left) The Craftsman-detailed dining room features Bradbury's "Glenwood" with a hand-cut frieze of "Arcadia." (center) A powder room and pantry were included in the kitchen renovation.







ABOVE: The colonnades were reconstructed according to old parts stored on the third floor. The wallpaper in the foyer is Bradbury's "Burnaby."

So much of this house was intact. Gentle renovations corrected previous kitchen remodeling and introduced a half-bath to the first floor. Missing colonnades between entry and living room, and living and dining rooms, were replaced in kind.

They started with the exterior, trying out different color combinations on the south side, seeking opinions from helpful passersby and their mail-carrier, Carol. Eventually they consulted with Wade Freitag, a Portland architect who specializes in period houses. (See p. 62) Freitag became their architect for the major projects that remained, including the kitchen renovation and restoration of the colonnades.

The couple wanted the kitchen larger and more usable, but still in keeping with the rest of the house. So the back porch was enclosed to make space for an expanded kitchen, a pantry, and a powder room. Original materials were saved and reused as possible: wainscoting became a backsplash and was installed around a new banquette; stained-glass windows on the south wall were left in place, a decision that sacrificed additional cabinet space in favor of afternoon sunlight filtering through colored glass. A clever closet holds the refrigerator, which allowed the swinging door to the dining room to stay in place. Period-style cabinets, made locally, were less expensive than custom work from a kitchen company. The countertops are made of soapstone tiles (cheaper than stone slabs) and also stainless steel to mimic the zinc countertops of the era. The old maple floor was unsal-

vageable, so bamboo flooring replaced it, its color and width similar to that of the original floor.

The final phase came about in 2004, precipitated by a promise to be part of the annual house tour. The old-growth fir woodwork throughout the house was refreshed, the missing colonnades were meticulously reconstructed by Wade Freitag, and walls were stripped, then papered and painted. After months of tedious work, the glow was back, mellow fir enhanced by Bradbury and Bradbury bungalow-era papers and friezes. Now, the third floor awaits. But first John and Julie are going to relax and enjoy the house for a while.



# A House for all seasons

SIDE-BY-SIDE IN HARMONY WITH A LAKE COTTAGE BUILT CA. 1900,

A NEW HOUSE SERVES THE GODS OF BOTH MODERNISM AND THE
GRECO-ROMAN IDEAL. BY REGINA COLE I PHOTOGRAPHS BY SANDY AGRAFIOTIS

INCE CHILDHOOD, Stephen has loved classical architecture: he's read Vitruvius, studied Andrea Palladio, and was especially inspired by Thomas Jefferson. His partner Jonathan, on the other hand, recently discovered—and can't get enough of—Modernism. Stephen is more comfortable in cool and shade; Jonathan loves heat and sun.

Stephen's idea of bliss is an ancient library; Jonathan is more of an outdoors guy.

You might think that these two could not occupy the same space in harmony. Their new house in Maine's Pemaquid area proves otherwise. At the end of an unpaved and wooded lane, it is dreamlike at first glimpse, its façade a symmetrical Greek temple. Four hefty Tuscan columns support the pediment; flanking wings each present three nine-over-nine windows. There's more to the scene. The 15-acre lot also boasts a clutch of old summer cottages. The buildings, new and old, overlook one of Maine's peerless crystal lakes. (See page 71.) With no powerboats and few signs of humanity, the place has a sylvan serenity, a timeless calm.

Though not far from the tourist hullabaloo of coastal Maine, the three-mile lake is a tranquil retreat short on people and long on privacy. Until the owners cleared the land, forest extended to the water's edge. INSET: Previous landowners moved the cottage here in the 1920s, before prohibitions against building so close to the water. Jonathan and Stephen added the octagonal dining pavilion.



#### Materials, too, are modern

Stephen's lifetime interest in woodworking and design helped him make space- and money-saving decisions. He and Jonathan constructed the circular stairs to the guest loft from a kit; this solution also conserves space. Stephen designed the hooded and bracketed door headers to look like those in high-style Southern Federal and Greek Revival houses. The wavepattern loft balustrade comes straight out of Mr. Chippendale's pattern book. But instead of such elements being expensive custom millwork, Stephen used high-density foam. Easy to work, it resembles wood once tooled and painted. The same material was used for the exterior columns and bas-relief on the living-room mantel.

ABOVE: From the soaring central living room, the view through the classical doorway is north into Stephen's historical bedroom suite. The look of slate comes from 18 x 18-inch ceramic tiles on the floor. **RIGHT: Figuratively** the heart of the house, the kitchen is also its true center. Stephen designed the island with millwork that echoes trim in the living room, but doesn't exactly copy it.





ABOVE: With its ceiling peaking at 27 feet, symmetrical doors and transoms flanking the fireplace, the living room is modern and classical, dramatic and hospitable. RIGHT: The temple front is pure; skylights and the glass wall at the gable end of the Modern wing are out of view of the façade.

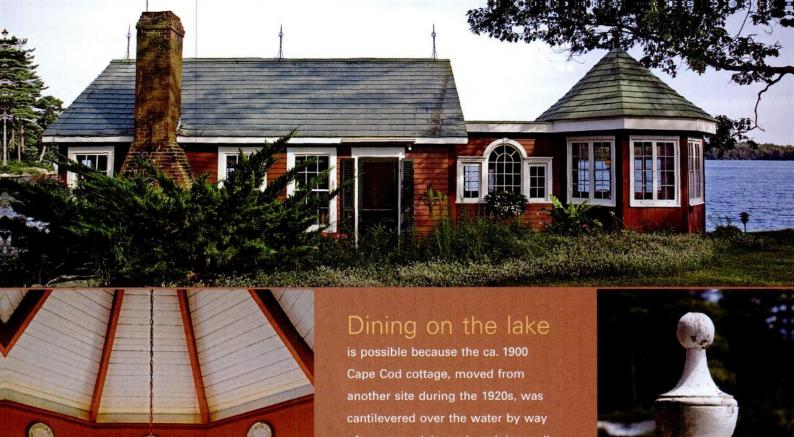
Stephen, who is a retired clergyman, designed the house; woodworking and design have been his lifelong hobbies. For technical assistance, he consulted a Portland architectural firm. He recently launched a second career as a certified house inspector.

"I always had a strong interest [in architecture]," Stephen says. "I worked for builders in high school and visited historic houses whenever I could." He serves on the Portland Landmarks Commission. "This was my opportunity to design a home that would respond to Jonathan's preference for Modernism and also my love of classical architecture.

"Why do we have to choose?" he asks. "We wanted, and now we

have, a house that embodies one unified idea but allows for personal expression."

Finished in 2004, the house achieves unity with its classical tripartite layout. The wings contain bedrooms reflecting their owners' tastes: Stephen's is on the north side, Jonathan's





of concrete slabs and retaining walls. Today's federal and state environmental legislation would never allow such a thing, and owners Stephen and Jonathan endorse such regulation. Nevertheless, they enjoy unbeatable views and access from the cottage. They added the dining pavilion and have since moved another cabin to the site to house additional bedrooms. They rent the cottages to lucky vacationers during August.



A dining pavilion was added to the old cottage. **ABOVE: Colonial Revival** finials are on the waterside balustrade. BOTTOM LEFT: The tool shed is called the Tea House. BELOW: The porch and this deck are cantilevered over the lake.





has a southern exposure made even brighter by skylights hidden on the roof's rear slope. The bedroom wings come off a soaring central living room of classical proportions that also exhibits the pale restraint of Modernism. An adjoining kitchen marries a contemporary layout to traditional cabinets and materials. One cozy corner contains a woodstove and a pair of armchairs. Above the kitchen, a loft reached by way of space-saving circular stairs contains two guest bedrooms. Dramatic and evocative, the house is also compact and practical.

A construction crew built the structure to the point of drywall. Then the two men finished the interiors. Stephen designed, made, and installed millwork, mouldings, fireplaces, and cabinets. He reproduced 18th-century grained, hooded doors from inexpensive materials, and built sideboards with black crackled-paint tops. Jonathan chose and applied the sophisticated wall colors: pale grey above the livingroom wainscot, a darker grey below, ochre yellow in the kitchen. Then he planted a garden to align with RIGHT: DaVinci's "Vitruvian Man," symbol of academic classicism, is a counterpoint to Jonathan's postmodern bedroom. BELOW: Still new, the garden reflects Jonathan's penchant for summery colors. BOTTOM: Stephen is the classical partner and designer; his wing reflects his love for Jeffersonian neoclassicism. North facing, the bed-sitting room is furnished with antiques and painted a saturated red for scholarly ambiance.





the house's horizontal axis. His bedroom, all white walls and sleek Modern furniture, opens to the garden. The Palladian window in Stephen's dark red, book-filled room looks out into the woods.

"It's like a Case Study House," Jonathan smiles, "—designed to accommodate different ways of living."

For his partner Stephen, building the house and living in it daily have fed his lifelong interest. "Space is sacred. Life brings meaning to a house . . . how we live in it becomes its soul." From a purely visual point of view, the soul of this house would appear to be welcoming and graceful, multifaceted, mindful of history, respectful and yet playful.

#### PERIOD INTERIORS

to houses built after World
War II—often part of suburban tracts. The
Atomic Ranch is, or

was, futuristic; it's not the Ranch house based on *ranchos* (haciendas), designed by the post-Arts and Crafts generation. (The early California Ranch was in many ways the evolution of the Bungalow: low-slung, one-storey, outdoorsy and vernacular. Cliff May is credited with the first true Ranch house, built in San Diego in 1932.) While some suburban ranches built into the Forties and later retained characteristics of the Western style, the Atomic Ranch was something else, a post-war version unabashed in its acceptance of smaller lots, quick construction, and slick modern materials.

serving its good points; you won't be a pioneer.

But are they ugly? Try to see past dirt and disrepair, past remodelings, past your prejudices against the era's worst trends. The intention behind the ranch was simplicity, easy-care materials, family-centered life with open spaces and private bedrooms, and a focus on the back yard. The typical ranch's flowing floor plan presaged today's great room—but on a human scale and with thought given to circulation and noise control. Ranches made good use of such still-modern materials as Formica, concrete, and plywood. With big windows and sliding glass doors, they're often filled with light.

Like folk Victorians and Bungalows before them, Atomic Ranches will be treated to restorations that improve on the originals. Mid-century furnishings are available as still-

# THE ATOMIC RANCH







#### BY PATRICIA POORE

Ranch houses have

never looked better, well placed as they are in older suburban enclaves amidst mature landscaping. Yet they are the first houses built from the start to accommodate cars and commutes. One reason why house-hunters like them is that they seem so adaptable: you can turn it into a bungalow! add a second storey! Not so fast. These houses, now about 37 to 60 years old, just may be for sale by their first or second owners. If you find one that's little changed, consider pre-

affordable antiques or as

re-issues by a host of companies, some exclusive to the trade and others, like Design Within Reach, that sell through consumer catalogs. Some ranch buyers today opt for period restoration, even going so far as to get the original builder's specs to follow. Others update them sympathetically, introducing highend materials like stainless steel and terrazzo. Still others think their ranch is the perfect place for thrift-store finds.

ABOVE: (left to right) Family room in a 1958 house furnished with reproductions or re-issues.

Rescued San Jose house by Joseph Eichler, built in 1959. Eichler kitchen re-created from the original specs, with white laminate, mosaic tile, and grass cloth.

#### HE PREVIOUS OWNERS

were in their eighties-and hadn't changed a thing-when Frank Sarcia and Jim Eveleth bought this house in a Colorado suburb. The ranch had its original range and oven, vintage cabinets and mosaic ceramic tile in the bathroom, and 1950s wall sconces. The couple kept their mid-century galley kitchen with its sliding-door cabinets, and painted its architectural elements in Mondrian-esque hues: bright orange, green, and white. The pony wall separating their living room from the kitchen was painted a period yellow, in marked contrast with the new slate floors, grey cement-block fireplace wall, and dark tongue-andgroove wood ceiling.


The living room is a veritable mid-century museum. Iconic pieces collected over 15 years include a vintage Eames sofa and surfboard table, a reissued Harry Bertoia Bird chair, and a George Nelson Coconut chair with original fabric. Frank and Jim are inveterate yard-salers: even their den and kitchen are packed with Modern stuff. Catherine Holmes bowls sit atop the cabinets, and an early Womb chair and Evans-label Eames plywood chair

flank the TV set. The pole lamp is by Lightolier.

In the dining area, Saarinen dining chairs surround a matching table; over them hangs a Nelson saucer lamp.


The house was built by Clyde Mannon, who worked on nearby Arapahoe Acres. The exterior is well detailed with transom windows amid fixed clerestories, and the decorative block detailing on the fireplace wall is repeated outside on the façade and on the garage wall.

MICHELLE GRINGERI-BROWN and JIM BROWN publish Atomic Ranch magazine: atomic-ranch.com





ABOVE: The Bertoia Bird chair echoes the artwork. An Eames plywood table found for \$20 holds a Bennington elephant and a lion by Lisa Larson for Gustavsberg. Two George Nelson vintage clocks hang next to an Eames-designed leg splint. RIGHT: The 1950s tract home is outside of Denver. LEFT: The mid-century kitchen is visible behind this end of the living room, with its 1957 George Nelson Coconut chairstill in its original fabric.



OMETIMES, even the most fanatical collector decides to reinvent himself. David Marshall, proprietor of The Antique Room in historic Brooklyn, New York, felt the time had come to replace the museum-quality Gothic Revival collection he'd spent years assembling. He turned his attention to a revival style of equal distinction: the Egyptian Revival.


Popular for two brief flashes in the 19th century—one in the early 1800s and again in the 1870s—the Egyptian Revival featured furnishings ornamented with the motifs of ancient Egypt: stylized lotus blossoms, winged discs, and caryatids. The pieces that Marshall collects, from the later, Victorian-era revival, typically have a Renaissance Revival form, embellished with Egyptian flair.

Marshall, who is a dealer in the uppermost stratum of Victorian furnishings, lives above his shop. He bought three adjacent buildings in 1972 for a total of \$130,000-what seems like a pittance now, but was a bold move in the under-appreciated Brooklyn of the early 1970s. Marshall situated his shop throughout the first floors of all three structures, and then set about finishing the upper storeys with Gothic architectural trim and furniture. [Marshall's gallery of Gothic furnishings was featured in an article in the Spring 1995 issue of this magazine. —ED.]

Recently, Marshall split his apartment into two units ("I just didn't


Gothic trefoils made way for sphinxes (and Napoleon) when a Brooklyn antiques dealer undertook a stunning transformation of his rooms.











need the space anymore") and stepped forward from the 1840s to the 1870s.

The most immediately striking feature of the room is the huge, brilliantly colored mural of Napoleon in Egypt. Marshall employed Litho Art, Inc., of New York to scan, enlarge, and print the scene as high-resolution wallpaper. "If had done it the conventional way," he notes, "it would have cost at least \$25,000. This cost me only \$4,000!" Marshall used several plates from a book in his collection, *Le Papier Peint Décor d'Illusion*, to create wall stencils and friezes, including the medallion on the ceiling over the chandelier.

ONLY THE FINEST quality antiques would not be overwhelmed by the architectural detail in the room, and David Marshall has them. The focus is a stunning rosewood parlor set flanked with caryatids, by Pottier & Stymus. In period-correct manner, the pieces are gathered around a marble-topped center table graced with similar motifs, while statues from the era look on from their elaborate pedestals.


Although Marshall has loaned pieces to New York's Metropolitan over the years, here at home he wasn't seeking to create a museum installation. He has mixed in Aesthetic Movement pieces to lend the impression of a real home of the era. "People never have pure rooms. Victorian-era houses are a mélange of the latest styles—and hand-me-downs from Aunt Bessie."

Passing through a spectacular colonnade with marbleized columns, a visitor steps into David's new kitchen, furnished in a modern Arts and Crafts style. This kitchen has broken free of its brownstone constraints, as it feels spacious and airy, with plenty of light filtering in through the Frank Lloyd Wright-inspired windows David had custom fabricated.


The Egyptian theme picks up again in the garden, where David has created a surprisingly expansive retreat in the small brownstone back yard, filled with lush plantings and reclining sphinxes and other Middle Eastern statuary. The scenario is complete with Piglet, David's beloved hairless Egyptian cat, sleeping on an antique chair (and leaving no furry trace).



David Marshall had already collected Egyptian Revival and other fine antiques
of the period, and he fearlessly embraced its color palette, choosing rich blues,
greens, golds, and reds for the walls, upholstery, and window treatments.







HAVE A SUMMER GARDEN. I do love all the spring darlings, but I'm just too busy in May to enjoy them. Besides, I grow loads of early flowers in my clients' gardens, so I get the best of both worlds. Come July, I have more time to relax at home, to entertain friends and smell the roses. Or, to be more accurate, to marvel at the towering, sprawling, out-of-control annuals and high-season perennials that engulf my tiny cabin in the Catskill Mountains from the Fourth of July until frost comes down like a hammer in October.

The entrance garden, a corridor that runs parallel to one side of my house, welcomes visitors with two bodacious borders bisected by a stone path set in pea gravel. A thick stand of Himalayan impatiens (I.glandulifera), emerging from seed in late April, grows along the house in damp ground and full morning sun. By early August, these stout, bushy annuals are eight feet tall and smothered with pink, orchidlike blooms attractive to bumble bees.

The facing border is a mixed planting whose composition changes somewhat from year to year. I often









ABOVE: (clockwise) In the main garden:
Garnet Robe coleus, pink gomphrena, purple
verbena, and feathery Kochia. The wood-lath
fence, with nasturtiums in the foreground.
Porcupine grass in the front garden. State
Fair zinnias atop an old sewing stand. FAR
RIGHT: Swept-earth paths divide the formally
designed but informally planted main garden,
where a dozen beds lined with cobblestones
radiate from a center mosaic circle (p. 81).

grow red castor-oil plants (*Ricinus 'Carmencita'*) to form a tall, leafy backdrop for other tender plants including dahlias, salvias, and trailing nasturtiums. Perennials such as orange heleniums, silveryblue echinops, and red Sammy Russell daylilies fill in the picture, as do self-sown annuals: purple cleome, golden yellow sunflowers, and sky-blue bog sage. (I am not a color snob in the entrance garden; I want only that every-

thing be happy and make noise.)

Just around the corner is the front garden, a quiet, partly shady place where foliage rules and where trees (serviceberry, dogwood, catalpa and Katsura) provide cover for catbirds, chickadees, and finches. A slew of perennials carpets the ground beneath the trees, with hostas, euphorbias, and lady's mantle among them. A pair of blue Adirondack chairs faces the screened front porch (where we dine in summer), punching up all the green.

A few steps away, on the most private side of the house, is the main garden of  $22 \times 30$  feet, a formal space with a mostly informal planting. At its heart is a simple stone mosaic







set directly in the soil. A dozen raised beds, jam-packed with selfsown and planted annuals, surround the circular mosaic. I do them up differently every year. A pair of truly odd concrete urns, adorned with porcelain faces of cats and ladies, marks the entrance. Cobblestones edge the beds and a stick fence encloses the whole garden. The paths are hard-packed, swept earth: as simple as that. The garden is all homemade, a garden of sticks and stones planted with what my mother used to call dime-store flowers.

DEAN RIDDLE is a horticulturist and author of the beloved book Out In the Garden: Growing a Beautiful Life [HarperCollins, 2002]. A native of South Carolina, he gardens in New York's Catskill Mountains.

ABOVE: The lath fence at the top of the entrance garden ends with recycled oak beams topped with stone "finials." The vine is annual Japanese spinach. RIGHT: Odd concrete urns mark the entry to the formal garden. BELOW: An accent in all the green, this blue Adirondack chair is one of a pair facing the screened front porch.





I AM NOT A COLOR SNOB IN THE ENTRANCE GARDEN: I WANT ONLY THAT everything be happy and MAKE NOISE.



**Heavenly Blue** morning glories clamber on the homemade twig fence that surrounds the property, backed by Autumn Beauty sunflowers. **BELOW: Concrete** urns with female and feline faces mark the entry to the main or "formal" garden. The entry is pea gravel and leads to the swept-earth paths.

### Hard-won **ADVICE**

After sixteen years in this magically beautiful and verdant valley, here's what I've learned:

- SMALL GARDENS, well designed and lovingly tended, can be more satisfying than large ones. (Who needs to dig up ten acres when it's possible to see the world in one poppy growing in just the right place?)
- "VOLUNTEER" PLANTS,

self-sown, are essential to anyone who wants a profuse, cottage-garden look. These are the plants that come right in and sit right down-their spontaneity tweaks design in the best way.

- DECORATIVE CONTAINERS should be very simply planted with one or two things at most: the pot is the thing.
- PATHS ARE EVERYTHING. Think long and hard before you place them: where should they be,

where will they go, how do you shape them?

COLOR IS YOUR BUSINESS.

In the right hands, pink and orange can be stunning and tasteful. (It can also be disastrous.)

Life is too short not to have the garden of your dreams. We all deserve a place to plant and to nurture and to see the world closeup. Get ready, though, to fret and worry, cuss and complain. Paradise ain't cheap and I've got back pain to prove it! -D.R.







Thanks to electricity and leisure time for reading and card games, floor and table lamps came into their own in the 1920s, '30s, and '40s.

THUMB THROUGH vintage magazines from the first half of the 20th century and one thing is immediately apparent: most of the floor and table lamps would look right at home in a traditional interior today. Luckily, vintage lamps are still widely available, but finding one with the original fabric shade—gorgeous creations in silk, taffeta, chiffon, parchment, or manmade materi-


# Your Grandparents' AMPS

BY MARY ELLEN POLSON

als like Fabrikon, with or without hand-painted vignettes—is rare. Hand-painted glass shades "in everlasting colors," as a 1924 ad for Handel lamps boasts, are more likely survivors.

Table lamps seem especially familiar. Typical shapes of the Twenties include the oriental ginger jar, Adamesque urns in marble with delicate swags, sculptural metals treated with gold-tone finishes, painted ceramics, or—at the highest end—bases made of imported oriental pottery in vase or pagoda shapes, brass samovars, or figurines of Sèvres porcelain. Some of the finest would be pricey in 2007 dollars; in 1930, Carbone offered imported lamps that "will harmonize delightfully with any of the European periods" costing up to \$180. Colonial Revival themes and motifs (including converted silver candlesticks and kerosene lanterns as bases) continued well into the 1930s.

Bridge lamps, torchieres, and double and triplebulb floor lamps with broad bouillotte shades look more like period pieces to modern eyes. A bridge lamp is about 60" high, with an extended arm that holds the shaded bulb in a downward position: perfect as reading light, or to illuminate a table [text continued on page 90]





LEFT: Floor lamps with multiple bulbs, like this reproduction from Rejuvenation, often had two- or threeway switches to adjust the light level.

#### SHADES & LAMP PARTS

DI BELLA LUCE (510) 734-9116,

dibellaluce.com . HANNAH **MURPHY LAMPS & LAMPSHADES** (888) 994-5267, acrosstheboard woodwork.com . JUDI'S LAMPSHADES (718) 336-0366, judislampshades.com . JUST SHADES (212) 966-2757, justshadesny.com • SHADES OF YESTERDAY (727) 344-7295, shadesofyesterday.biz . YESTERSHADES (503) 235-5645. yestershades.com • VINTAGE **SHADES & ANTIQUE LAMPS (951)** 240-5663, vintageshades.com

# VINTAGE LAMPS Old & New

There's a lot of vintage lighting out there, but you'll have to search to find exactly what you want.

#### BRIDGE LAMP ERA

APPLETON ANTIQUE LIGHTING (617) 566-5322, appletonlighting.com Vintage and antique floor and table lamps • AUTHENTIC DESIGNS (800) 844-9416, authenticdesigns.com Colonial motif reproductions - AUTHENTIC ILLUMINATION RESTORATION (888) 207-9302, authenticillumination.com Teens and '20s lamps, some with original shades BRASS LIGHT GALLERY (800) 243-9595, brasslight.com Vintage and antique floor lamps JAMES EDDY WOODWORKS (508) 277-4652, jameseddywoodworks.com Hand-turned table lamps • LIGHTING UNIVERSE (888) 404-2744, lightinguniverse.com Reproduction floor and table • MICA LAMP CO. (818) 241-7227, micalamps.com Wrought iron and mica reproductions PW VINTAGE LIGHTING (866) 561-3158, pwlightingvintagelighting.com Antique, vintage, and reproduction floor and table . REJUVENATION (888) 401-1900, rejuvenation.com Reproductions, including lamps with periodlook shades • REVIVAL LIGHTING (509) 747-4552, revivallighting.com Reproduction wrought-iron table lamps, Arts & Crafts antiques • STEVEN HANDELMAN STUDIOS (805) 962-5119, stevenhandelmanstudios.com Spanish Colonial-influenced floor and table lamps in wrought iron ABOVE: A reproduction bridge

#### ARTS & CRAFTS

ARROYO CRAFTSMAN (800) 400-2776, arroyocraftsman.com

- CHERRY TREE DESIGN (800 634-3268, cherrytreedesign.com
- HISTORIC LIGHTING (888) 757-9770, historiclighting.com
- LUNDBERG STUDIOS (888) 423-9711, lundbergstudios.com
- MEYDA TIFFANY (800) 222-4009, meyda.com■ MICHAEL ASHFORD/EVERGREEN STUDIOS (360) 352-0694, evergreenstudios.com

OLD CALIFORNIA LANTERN (800) 577-6679, oldcalifornia.com

# SHAPING A LAMP

People have been making and decorating their own lamps and lampshades since Edison invented the incandescent bulb. Lamp parts are often interchangeable, and vintage components-including highly decorative bridge lamp arms—are still available from specialty lamp retailers. Although materials and decorating styles

have changed, the basic lampshade shapes from the Twenties on are still with us.

BELL—shade with flaring concave curve toward the bottom **OVAL**—round with rather

**BOUILLOTTE**—Large shade with slightly concave sides that flare at the bottom

straight sides

DRUM—circular shade with little or no flare SQUARE—can be flared or bell-shaped, but perimeter has four sides **RECTANGLE**—four-sided shade that's usually wider than it is tall **COOLIE**—circular shade that flares out, without curves; much wider at bottom than top

lamp from

Steven Handel-

man Studios gets the decora-

tive arm, tripod

base, and parch-

ment shade just

right.







- Shop Online at LightingUniverse.com
   Browse Over 500,000 Items
- Choose from Over 300 Manufacturers
- FREE Shipping




















Circle no. 118



Circle no. 802

With their Art Nouveau swirls, bridge lamp arms are usually the most decorative part of the lamp, although early fringed shades give them a run for their money.

The lamps in a 1929 Tudor Revival probably date from the '20s or '30s. The trim on the table-lamp shade is shirred to give it a piped-icing effect.




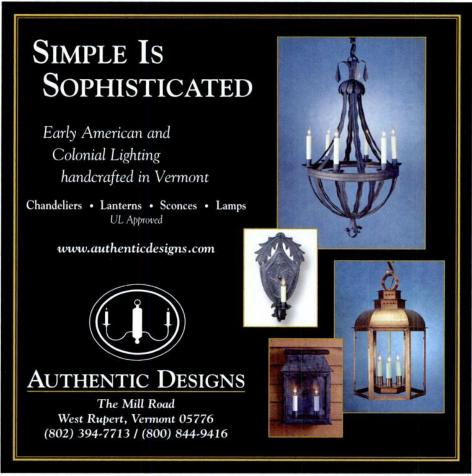
of card players. The lamp got its name through the astounding popularity of bridge and other card games in the Teens and '20s. The arms are usually the most decorative part of the lamp, although early shades (in silk patchwork and deep fringe) give them a run for their money. Straight and tall with "blooming" glass shades, torchieres throw light up and bounce it off the ceiling for a diffuse effect. By the 1940s, double and triple-bulb floor lamps became standard in living rooms.

Whether they were plain parchment or shirred or pleated fabric, lampshades always included some sort of trim at the top and bottom. Lamps of the early '20s gained pizzazz from deep, 3" long fringe (especially dramatic on a flared "coolie" shade). By the 1930s, shades were banded top and bottom with a variety of trims from 5/8" to 1" deep in contrasting or compatible colors: scallop, book binding, figured velvet ribbon, cotton ball fringe, alternating checks, and laced thongs or braids stitched

into the material. Boudoir lamps, usually shown in pairs on a dressing table, were petite, feminine versions of table lamps for more public spaces. The shades were made of filmy fabrics like taffeta or chiffon and invariably trimmed with ruffles or bows-a trend that continued well into the '40s.


After World War II, floor and table lamps became both larger and simpler in scale. Fashion colors made a splash in decorating magazines, but most folks settled for plain off-white, cream, or buff shades. Manufacturers also made use of new materials: Lucite "wings," nylon shades, ribbed glass bases, and weirdly shaped, sculptural ceramics. Like the end tables that supported them, table lamps came in pairs, often with shades in deep reds and greens that matched the base. Lamps for men's dens were masculine (hunting hounds with navy blue shades); bedrooms feminine (flared bell shades in white with ruffles top and bottom, finished with large black bows). Good hunting. +






Circle no. 487

Circle no. 262





Circle no. 22 Circle no. 779

designer S

CLOCKWISE: (from left) Porcher's 'Classic' pedestal. American Bath Factory's 'Victorian Collection IV'. Authentic late-Victorian fixtures from Sunrise Specialty. 'Londonderry' is English classical whimsy from St. Thomas Creations. INSET: The 'Lydia' old-style wc from Bathroom Machineries.

Coordinated bathrooms are a tradition that started with Mott's Victorian suites: moved through estate fixtures in 1920s Crane catalogs; and on to glossy black fixtures in the Thirties. lavender in the Forties.

# Bathrooms en suite BY PATRICIA POORE

T MAY SEEM OBSESSIVE to buy matching toilet, tub, and sink in **L** a historical style, but it's nothing new. Consider the 'Elizabethan' suite

(p. 96) that consisted of a style-conscious bathtub, shower-bath, high-tank toilet, footbath, sitz bath, wall basin, and cabinet lavatory in the 1888 Mott's Plumbing Catalogue. In the Teens and Twenties. bath suites had neoclassical details-urn legs, fluted columns. Soon after came Art Deco-inspired

ensembles, and then the still-eye popping colored suites of the 1930s through 1970s.

Today's bath ensembles often have a retro, even reproduction, look.

Some suites are notably Victorian, many are neoclassical, plenty of others look decidedly Art Deco-there's even Art Nouveau and Spanish Re-

> vival. Those with simple, straight- or bevel-edged lines look good in Arts and Crafts-era homes (one of Kohler's suites is based. to some degree, on the lines of Craftsman furniture). For those who think a remodeled bathroom should look forward, not back, other suites are urban, Asian,

sculpturally modern, even edgy.


Prices for retro fixtures vary, but all are at least a bit over the home-center standard. (Perfectly good toilets can be had starting at












Circle no. 694



Circle no. 478



Circle no. 466



Cast Iron • Cast Brass Cast Aluminum • Cast Zinc



**The Reggio Register Co.**Dept. E7709, 31 Jytek Road, Leominster, MA 01453

(800) 880-3090 www.reggioregister.com

Circle no. 659



Both all-wood and steel models available.



SEND FOR A FULL COLOR BROCHURE OR CALL (800) 536-4341

Goddard Manufacturing Box 502, Dept. OHI Logan, KS 67616

WWW.SPIRAL-STAIRCASES.COM

Circle no. 100

# BATH FIXTURE ENSEMBLES

The following companies sell multiple fixtures in carefully coordinated and named suites or ensembles.

 dreambathinternational.com [direct sales, online catalog, & through dealers] American Bath Factory sells everything for the bath, from faucets and fixtures to accessories and furniture. Go to their customer-support website (above) to order online—the order goes to your local dealer. Dream Bath Suites and Ensembles are pre-matched collections in old-world, vintage (Victorian-with four styles of tub feet), and retro styles. • kohler.com [showrooms] Of sixteen suites, at least nine are of interest to owners of period houses. 'Kathryn' reproduces a Kohler exhibit of 1929 at the Metropolitan Museum; reissues include a console-table basin. 'Devonshire' evokes the country houses of 1920s England. 'Iron Works Historic Suite' is late Victorian. 'Leighton Ensemble' is a neoclassical interpretation of the 1930s. 'Revival Suite' gives a soft 1920s Art Deco look with elliptical shapes, 'Portrait Suite' has French ogees, Architectural 'Memoirs' works in many period settings, 'Bancroft' revives the "bungalow" pedestal sinks of 1910-1920, 'Archer Suite' takes details from furniture and jewelry (e.g., bevels) of the Craftsman period. • lefroybrooks.co.uk [direct, or for showrooms call (212) 226-2242] Lefroy Brooks's 'Lissa Doon' range copies classical-leaning fixtures of 1876 Glasgow. The 'School House' series is bow-fronted with rolled edges, like a suite from the turn of the 20th century. Authentic 'Edwardian' toilets and basins have been made uninterrupted since 1923. Coordinated radiators and heated towel rails. • porcher-us.com [through Expo Design Centers and plumbing showrooms] Of multiple Porcher suites, see 'Bedminster' in the Traditional line, a Victorian design with rope detail. In the Classique line, see 'Archive' for 1920s style, and 'Classic' for an earlier 1900s look. • stthomascreations.com [through K&B and plumbing showrooms] St. Thomas Creations makes 18 suites, about half of which are periodstyle or traditional. Note the big English urn pedestal in the 'Londonderry' suite; the Deco styling of 'Liberty' and the Victorian design of 'Barrymore'. Their "Nouveau' is actually a retro Art Deco line, 'Neo-Venetian' is Colonial Revival. 'Old Antea' is the company's Spanish offering, but it's very much belle-epoque; 'Celebration' is Victorian but low slung. • whitehauscollection.com [through showrooms and home centers] Whitehaus's TownHaus Collection has six suites, one of which conforms to ADA standards—in period style. Suites are based on Eastern U.S. plumbing styles from late Victorian to Deco to Modern. The early-20th-century 'Westport' suite has plain, vertical lines.

#### Marble: Urban Archaeology



Hand-painted: Herbeau

# Fittings OF A PIECE

These companies have product lines with fixtures that generally "go together" by virtue of period styling, sensibility, and materials.

• sunrisespecialty.com [through distributors nationwide] No need for suite names in Sunrise Specialty's consistent collection of Victorian and turn-of-the-century, true reproduction fixtures and fittings. • urbanarchaeology.com [direct order by mail or phone; showrooms in New York, Boston, Chicago] Urban Archaeology was founded as a high-end salvage company, now producing unique new fixtures with pedigree, in classically designed urban and estate styles. Though not sold as suites, the fixtures all coordinate. Note the marble tub to go along with marble washstands, a marble shower seat and shelf, glass legs and glass towel bars, and many complementary accessories.

### MATCHED Fixtures

These companies sell stand-alone and artisanal fixtures, some of which are designed to coordinate with each other.

a deabath.com [direct order by mail, phone, or online Bathroom Machineries: Their 'Erica' pedestal lavatory of the 1920s coordinates the 'Lydia' water closet, an exact reproduc-

tion of Pacific-style wcs.

- herbeau.com [through showrooms and dealers] Herbeau Creations has several suites of two or more fixtures. See the paint-decorated 'Charleston' wash basin, bidet, and toilet. The 'Monarque' washstand and toilet, of Deco design, have a matching mirror and sconce.
- lebijoucollection.net [through

plumbing and K&B showrooms] Many, many fixtures at Le Bijou, but you'll need an eye to see complements. In the Incredible Collection, toilets are available in fancy designs called 'La Vie En Rose' and 'Antiquity', and matching sinks with the same names are found in the Celebrity Collection. The company will hand-paint fixtures to match your fabrics, etc.



#### AUTHENTIC COLONIAL PERIOD WOODEN BLINDS

Free Brochure • Authentic Design • Free Measure Guide Show off your windows with high quality, custom fabricated wooden blinds. Delivered to your door in 4 to 6 weeks, at a cost comparable with generic blinds.

### **AMERICANA**

800-269-5697

www.shutterblinds.com

Circle no. 164



Hillsborough, NJ 08844 (P) 866-822-6223 (F) 866-822-2293





Circle no. 458





Designs inspired by the art and artifacts of the Smithsonian Institution are brought to life in Linkasink's Smithsonian Collection of handmade sinks.

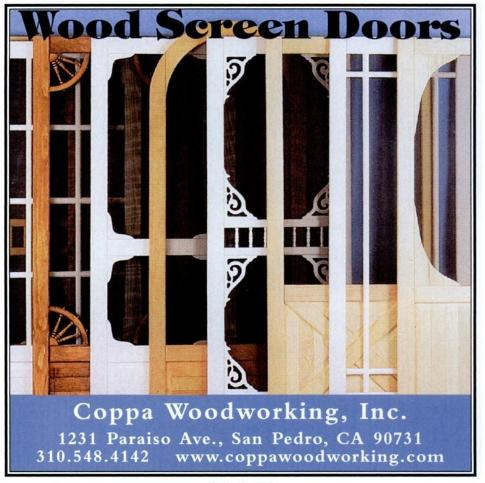







Visit our website for more information on the Smithsonian sinks and other distinctive sink designs.

> (866) 395-8377 www. Linkasink.com



Circle no. 269



Circle no. 249



Mott's 1888 'Elizabethan' suite in carved wood: bathroom furniture.

around \$150, and you rarely see one that costs more than \$400 at Home Depot. The most affordable old-style toilets are about \$180-\$250; Kohler's generally run from \$300 to over \$500. Bathroom Machinery's very accurate 'Lydia' water closet is \$895; Herbeau's hand-painted 'Charleston' toilet can run \$3500.) Pedestal sinks generally cost less than consoles on legs. (The 'Old Antea' console fireclay sink from St. Thomas Creations is about \$2300. At Urban Archaeology, materials drive up the prices. Their console sink with marble top and nickel and glass legs runs about \$3430; their all-marble Victorian washstand, a knockout, is \$9640.)

Cast-iron tubs are in the \$1500and-up range. Urban Archaeology tops the luxury list with their Carrara marble bathtub (\$40,000 for the 68-incher, just \$18,000 in honed white marble.) White fixtures generally cost less than any other color, and unless you are doing a bathroom from the crazy-color decades, you should choose white fixtures for the most authentic and timeless look.

Buying fixtures en suite brings spit and polish to the bathroom. Go online to look at coordinating sets. Once you get used to looking at toilets as architecture, you'll be able to put together your own appropriate suite—mirrors and lighting included. ♦





By Appointment to Her Majesty Queen Elizabeth II Manufacturer of Kitchen and Bathroom Taps & Mixers Barber Wilsons & Company Limited

# Barber Wilsons & Co. Ltd.



Because true luxury is never a commodity

We make faucets that don't come back for people who do

For more information contact us at:


1.800.727.6317 www.barwil.co.uk sjenkinson@barwil.co.uk





Circle no. 840





# Authentic Illumination Restoration

American Antique Lighting 1840 - Deco

Why use reproduction lighting when you can have the real thing?

3881 Savannah Hwy., Charleston, SC 29455 888-207-9302

www.authenticillumination.com









Circle no. 157



#### High Profit Potential

Your wholesale source and manufacturer of cast aluminum lighting, fixtures, and furniture. We reproduce original cast iron parts, build molds, and specialize in custom work.

Write for our catalog featuring illustrations of more than 160 of our available products (\$4.00 fee).

298 Leisure Lane Clint, TX 79836

800-253-9837 Fax: 915-886-2890

www.akexteriors.com



Circle no. 275



Circle no. 73







#### 17th and 18th Century Millwork

Windows, Doors & Entryways Raised-Panel Walls Old Glass, Moldings Wide Pine Flooring Beaded & Feather edge boards Send \$4.00 for catalog. CUSTOM WOODWORKING

#### Maurer & Shepherd Joyners

122 Naubuc Avenue Glastonbury, Connecticut 06033 (860) 633-2383

Circle no. 410



# INTERIORS 53%

When you subscribe to OLD-HOUSE INTERIORS. Get the next year (6 issues) sent to you for only \$23.

Provide us with your e-mail address in order to receive our monthly newsletter with valuable tips on home decorating and renovation. Complete this card, detach, and mail today, or subscribe online at oldhouseinteriors.com

STATE	ZIP	
☐ PLEASE BILL ME (U.S. ONLY)		
		inds only.  BSO07
	PLEASE	

# INTERIORS SAVE 23%

When you subscribe to OLD-HOUSE INTERIORS. Get the next year (6 issues) sent to you for only \$23.

Provide us with your e-mail address in order to receive our monthly newsletter with valuable tips on home decorating and renovation. Complete this card, detach, and mail today, or subscribe online at oldhouseinteriors.com

NAME			
ADDRESS			
CITY	STATE	ZIP	
E-MAIL (OPTIONAL)*			
PAYMENT ENCLOSED	☐ PLEASE BILL ME (U.S.ONLY)		
		ers add \$14. Send pre-paid U.S. funds e shared with any third parties.	only. BSO07B

# SAVE 39% OFF GIFT ORDERS!

Share the style and beauty of OLD-HOUSE INTERIORS. Have your generosity remembered throughout the year. Your first gift is \$23. Each additional gift is only \$18.

GIFT FF	OM:		GIFT F	OR:	
NAME		NAME			
ADDRESS			ADDRESS		
CITY	STATE	ZIP	CITY	STATE	ZIP
	IT ENCLOSED		ASE BILL ME (U	.S.ONLY)	only XSO07



NO POSTAGE NECESSARY IF MAILED IN THE UNITED STATES

#### **BUSINESS REPLY MAIL**

FIRST-CLASS MAIL PERMIT NO 1152 BOULDER CO

POSTAGE WILL BE PAID BY ADDRESSEE



PO BOX 56005 BOULDER CO 80323-6005

Haddhaadhadallalladhadhaaldadh



NO POSTAGE NECESSARY IF MAILED IN THE UNITED STATES

### **BUSINESS REPLY MAIL**

FIRST-CLASS MAIL PERMIT NO 1152 BOULDER CO

POSTAGE WILL BE PAID BY ADDRESSEE



PO BOX 56005 BOULDER CO 80323-6005

Haldhaalladallalladladlaalladlaalla



NO POSTAGE NECESSARY IF MAILED IN THE UNITED STATES

### **BUSINESS REPLY MAIL**

FIRST-CLASS MAIL PERMIT NO 1152 BOULDER CO

POSTAGE WILL BE PAID BY ADDRESSEE



PO BOX 56005 BOULDER CO 80323-6005

Haldhaallaaldallallallaallaallaalla





# PERIOD DESIGN, RICH WITH IDEAS

COLONIAL, VICTORIAN,
ARTS AND CRAFTS, REVIVALS...

IN THE MIDST of gut-wrenching renovation, I planned my someday kitchen, imagined the period-style bathroom I would add, the leather chairs and wicker porch swing and Morris fabrics I would buy. Period design became my passion, which I share with you in the pages of OLD-HOUSE INTERIORS. There's noth-

ing stuffy about decorating history, nothing to limit you. On the contrary, it's artful, quirky, bursting with ideas I couldn't dream up on my most creative day. Armed with knowledge about the period and style of your house, you'll create a personal interior that will stand




the test of time . . . an approach far superior to the fadconscious advice given in other magazines. Join me. I promise you something different!


PATRICIA POORE, EDITOR-IN-CHIEF

TO ORDER: Use the postpaid order cards opposite, or call **800-462-0211** and charge to MC or VISA.

GIFTS: Your thoughtfulness remembered all year—fill out the gift card opposite or call the number above; we'll even send a card to announce your gift.










Custom Soapstone
Countertops, Sinks,
Tiles, Masonry Heaters
and More

East 877.478.8170 West 415.401.7778 www.soapstones.com

Circle no. 411







A new book that demystifies and teaches furniture restoration will help you assess that secondhand treasure, and—if you're game—restore it yourself:



# Furniture Restoration Secrets

EARNING how to restore furniture is a challenge. You'd really need to spend time in a restoration shop, watching the "befores" become the "afters" one repair at a time, to learn how to assess a damaged piece and what skills are needed to fix it. Most

books that purport to show furniture fixes are over-simplified; they reduce unique and often complex operations to a standard set of steps, often illustrated with tidy drawings that leave out the reality of busted joints, water damage, lifted veneer, and missing mouldings. Now a comprehensive, earnest book has come along that takes you into the shop for a real education. It's clear that the authors are not only do-ers but experienced teachers, too. Ina and Allen Marx have long been known for The Finishing School in Queens, New York,





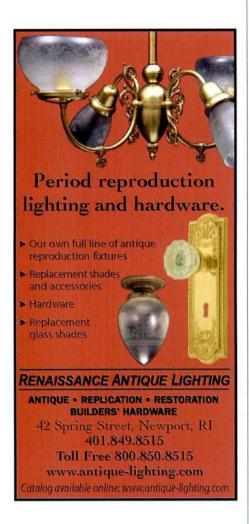




ABOVE: The Marxes' hands-on book is chockfull of "-ing" photos and instruction. Left to right: flogging, burnishing, gilding, and smoothing after gessoing. TOP: A whole chapter covers restoring veneers and finishes.

The topmost photo shows one stage in the restoration of a 17th-century, oyster marquetry cabinet-on-stand.

BKGRD: Simulating wood grain with glaze and a stiff-bristled brush.





RIGHT: Comparisons and "before" and "after" shots taken in the furniture restoration studio reveal what's possible. Here, graining reproduces mahogany; the doors were grained while still on their hinges. BELOW: Ina Brosseau Marx and Allen Marx restored 17th- through 20th-century antiques for thirty years.

which has provided decorative-arts instruction to over 8000 students since they founded it in 1983. The couple have thirty years experience as fine-furniture restorers, whose works are in the permanent collections of the Metropolitan Museum, the Yale University Art Museum, the Cooper Hewitt, and Rochester's Strong Museum.


(With their son Robert Marx, the School's executive director, the pair also wrote *Professional Painted Finishes* [1991].)


Ina Marx explains that her photographs weren't shot for a coffee-table book. "Documenting a specific procedure [in the middle of restoration] doesn't always allow for the best quality of lighting, back-

ground, or even focus," she writes. But that immediacy is the book's strength. We see clearly the rope tourniquet that acts as a clamp, the epoxy going on over wire brads.

The book offers enough background to lend confidence to the

would-be restorer, enough diversity to challenge the amateur, and plenty of fine-tuned shop talk to teach the professional new tricks. Dealers and collectors will appreciate its insights even if they have no intention of gathering their tools. Topics covered include assessment and strategies for restoration, structural repairs and warping, bugs, bad design, surface and substrate restoration, molding and casting, color matching and infill,





graining, veneers, gilding, and reconstruction of surface design. Both utilitarian and valuable pieces are shown. Some techniques are clearly not for beginners: Asian

lacquer, reverse gilding on glass. Still, the authors' starting principle is encouragement itself: Whatever two hands have put together, your two hands can try to fix.

REVIEWED BY PATRICIA POORE

#### **Furniture Restoration**

Step-by-step Tips and Techniques for Professional Results by Ina Brosseau Marx & Allen Marx; Watson-Guptill Publications, 2007. Hardcover, 272 pages, \$50. Through your bookstore.






Circle no. 401





Circle no. 365





Original Tin Ceilings Three Generations of Experience, Quality, Reliability & Tech. Support

• 38 Designs 2'x4' nail-up for a quick & easy installation

· 2'x4',2'x8' nail-up & 2'x2',2'x4' lay-in for grid system

· Steel · White · Chrome · Copper & Brass plate

# back&forth

#### SANE KITCHEN REMODELING

THANK YOU for including the article about doing a Victorian-style kitchen on a reasonable budget. ["Plaster, Lace & Tin, "August 2007] My 1970s kitchen, too, has reasonably goodquality cabinets finished in a dark stain. There's nothing wrong with them except that I don't like the way they look. I'm redoing the floor, lighting, wall color, and some appliances and built-ins, but I stubbornly resist advice to replace the cabinets. It seems to me I could get a good result by painting them and upgrading the hardware.

The homeowner in California convinced me that I can make it work. What a relief. It would have been expensive, wasteful, and disruptive to tear them out.

> -JEN BENNETT Harrisburg, Penn.

#### SPEAKING TUBES: HELP!

I HAVE a big, old, eclectic Victorian house, built around 1898, with speaking tubes in the walls-uncovered when we were patching plaster. In the second-floor hall there are two

tube openings at about standing face height, one going up and one going down to the kitchen, spaced a few inches apart vertically. The ends of the metal tubes were cut roughly and plastered over.

I'm looking for pictures of vintage speaking tubes or ideas for restoring them. None of the vintage-hardware places online appears to have them. Does anybody know more?

> -PEG LARSON, Pittsfield, Mass. c/o letters@oldhouseinteriors.com

#### PLAIN OLD ROLLER SHADES

I am looking for old-fashioned, dimestore window shades, with a center pullstring. Are they still available?

-MICHAEL LESSER, via email

You're taking me back to my days in the curtain department at W.T Grant, cutting shades to length. Since the Fifties, "dime-store shades" have been oilcloth or vinyl, in white, cream, or dark green, costing (now) about \$20-25 per shade. They are still available at home centers and hardware stores. (The woven round

ring-pulls on string are still in the Kirsch section near the inexpensive curtain rods.)

Traditional cloth shades, a step above but still with the spring-roller mechanism, come from such companies as Handwerk Shade Shop, at (503) 659-0914, thehandwerkshop.com -P. POORE





#### How do I color my plain farmhouse?

My house is neither Victorian nor is it Arts and Crafts. It's just a country farmhouse. Fancy polychrome schemes won't do (there's not enough trim and detail for all those accents), and I don't want a swampy Rookwood color, either. Is white traditional? —CHARLES HARRIS, RUTLAND COUNTY, VERMONT


hite is traditional, yes. Tastemakers including Andrew Jackson Downing have railed against the glare of white buildings in nature, and other colors have had their peaks of popularity. But for much of the 19th century and most of the 20th, rural houses painted white were ubiquitous. It's an iconic look, especially if the shutters or lattice are dark bottle-green, or the metal roof is painted red.

You do have other choices that will maintain a quiet dignity. Farmhouses were painted in prevailing colors during any period, so consider whether you are conjuring up 1830 or 1940. A bit of Gothic trim might suggest rose beige; Italianate windows, a blue-grey or stony green. Warm greys, yellows (from sunshine to palest ochre), and off-whites are perennially popular. Often the body and trim were painted the same color, with only the shutters or front door made to contrast: try dark brown, red, or green. -P.POORE





Circle no. 189





# For fast online access go to oldhouseinteriors.com/lit

#### To request information from our advertisers:

ORDER BY MAIL: Circle the numbers on the

attached card and mail (with payment if required).

FAST online ACCESS: Or, for a direct link to their

literature offers and websites, go to: oldhouseinteriors.com/lit

AA Abbingdon Affiliates pg. 103 circle no. 20

(888) 991-4TIN abbingdon.com

AK Exteriors pg. 98 circle no. 275 (800) 253-9837 akexteriors.com

Alameda Shade Shop pg. 108 circle no. 71

(510) 522-0633 shadeshop.com

American Restoration Tile pg. 108 circle no. 429

(501) 455-1000 restorationtile.com

Americana pg. 95 circle no. 164

(800) 269-5697 shutterblinds.com

Antique & Vintage Woods of America pg. 35 circle no. 546

(518) 398-0049 antiqueand vintage woods.com

Antique Room pg. 58

(718) 875-7084 antiqueroom.com

Architectural Grille pg. 113 circle no. 15

(800) 387-6267 archgrille.com

Architectural Products by Outwater pg. 103 circle no. 365

(800) 835-4400 archpro.com

Archive Edition Textiles pg. 56 circle no. 186

(877) 676-2424 archiveedition.com

ARSCO / Beautiful Radiators pg. 105 circle no. 189

(800) 543-7040 arscomfg.com

Arts & Crafts Homes & the Revival pg. 19 circle no. 488

(800) 967-3462 artsandcraftshomes.com

Arts & Crafts Press pg. 107 circle no. 423

(360) 871-7707 artsandcraftspress.com

Authentic Designs Colonial Lighting pg. 91 circle no. 262

(800) 844-9416 authentic-designs.com

Authentic Illumination Restoration pg. 98

(888) 207-9302 authenticillumination.com

Ball and Ball pg. 44 circle no. 18

(800) 257-3711 ballandball.com

Barber Wilsons & Co. Ltd. pg. 97 circle no. 840

(800) 727-6317 barwil.co.uk

The Bath Works pg. 18 circle no. 851

(931) 381-5711 thebathworks.com

Bathroom Machineries pg. 111

(800) 255-4426 deabath.com

Big Chill pg. 37 circle no. 908

(303) 444-4050 bigchillfridge.com

Bradbury & Bradbury Art Wallpapers pg. 21 circle no. 27

(707) 746-1900 bradbury.com

Broad-Axe Beam Co. pg. 43 circle no. 315

(802) 257-0064 broad-axebeam.com

Bucks County Soapstone Co. pg. 37

(215) 249-8181 buckscountysoapstone.com

Buddy Rhodes Concrete pg. 31

(877) 706-5303 buddyrhodes.com

Cabot Stains pg. 29

(800) 877-8246 cabotstain.com

Cape Cod Weathervane Company pg. 47 circle no. 720

(800) 460-1477 capecodweathervanecompany.com

Carlisle Wide Plank Floors pg. 105 circle no. 91 (800) 595-9663 wideplankflooring.com

Charles P. Rogers & Co. Inc. pg. 111 circle no. 713

(866) 845-5947 charlesprogers.com

Charles Rupert Designs Ltd. pg. 53

(250) 592-4916 charlesrupert.com

Chelsea Decorative Metal pg. 20 circle no. 47

(713) 721-9200 thetinman.com

Cherry Tree Design pg. 20 circle no. 168

(800) 634-3268 cherrytreedesign.com

CinderWhit & Co. pg. 93 circle no. 694

(800) 527-9064 cinderwhit.com

Classic Accents pg. 89 circle no. 26

(800) 245-7742 classicaccents.net

Classic Gutter Systems pg. 46 circle no. 918

(269) 665-2700 classicgutters.com

Conklin's Barnwood & Beams pg. 21 circle no. 815

(570) 465-3832 conklinsbarnwood.com

Connor Homes pg. 110 circle no. 698

(802) 382-9082 connorbuilding.com

Cooper's Cottage Lace, LLC pg. 57 circle no. 909

(866) 579-5223 cottagelace.com

Copeland Furniture pg. 17 circle no. 906

(802) 222-9282 copelandfurniture.com

Coppa Woodworking pg. 96 circle no. 269

(310) 548-5332 coppawoodworking.com

Copper Sinks Direct pg. 31

(866) 789-7465 coppersinksdirect.com

Copperworks pg. 18 circle no. 131

(707) 762-5530 thecopperworks.com

Craftsman Homes Connection pg. 13 circle no. 39

(509) 535-5098 crafthome.com

Craftsman Lumber pg. 111 circle no. 212

(978) 448-5621 craftsmanlumber.com

Crown City Hardware inside back cover circle no. 397

(800) 950-1047 restoration.com

Crown Point Cabinetry pg. 22

(800) 999-4994 crown-point.com

Decorator's Supply Co. pg. 15 circle no. 245

(773) 847-6300 decoratorssupply.com

Designer Classics Wallpaper pg. 58

(617) 694-7378 designerclassicswallpaper.com

Early Homes Magazine pg. 15 circle no. 191

(978) 283-3200 earlyhomes.com

Early New England Homes

by Country Carpenters Inc. pg. 110 circle no. 836

(860) 228-2276 earlynewenglandhomes.com

EJM Copper pg. 43 circle no. 295

(407) 447-0074 ejmcopper.com

Enterprise Weaving Co., Ltd. pg. 58

(413) 218-5785 englishwilton.com

Ephraim Faience Pottery pg. 10

(888) 704-POTS ephraimpottery.com

European Copper pg. 46

(800) 824-3565 europeancopperchimneypot.com

Felber Ornamental Plastering pg. 100 circle no. 554 (800) 392-6896 felber.net

Forbo Flooring pg. 41 circle no. 121

(866) MARMOLEUM themarmoleumstore.com

Goddard Manufacturing pg. 93 circle no. 100

(800) 536-4341 spiral-staircases.com

Good Time Stove Co. pg. 105 circle no. 806

(888) 282-7506 goodtimestove.com

The Gorilla Glue Company pg. 45 circle no. 235

(800) 966-3458 gorillaglue.com

Green Mountain Soapstone pg. 15 circle no. 254

(800) 585-5636 greenmountainsoapstone.com

Greenstone Slate pg. 47 circle no. 78

(802) 287-4333 greenstoneslate.com

HandCraftedMetal.com pg. 4 circle no. 839

(800) 755-0310 handcraftedmetal.com

The Handwerk Shade Shop pg. 91 circle no. 487 (503) 659-0914 thehandwerkshop.com

Historic Houseparts pg. 93 circle no. 466

(888) 558-2329 historichouseparts.com

House of Antique Hardware pg. 57 circle no. 142 (888) 223-2545 houseofantiquehardware.com

Howard Products Inc. pg. 112

(800) 266-9545 howardproducts.com

Ida Lindsey China Co. pg. 108

(866) 365-2505 idalindseychina.com

J.R. Burrows & Co. pg. 91 circle no. 22

(800) 347-1795 burrows.com

James Eddy Woodworks pg. 90 circle no. 802 (508) 277-4652 jameseddywoodworks.com

Just Shades pg. 111 (212) 966-2757 justshadesny.com

Kayne & Son Custom Hardware pg. 108 circle no. 272

(828) 667-8868 customforgedhardware.com

Kennebec Company pg. 11 circle no. 492

(207) 443-2131 kennebeccompany.com

King's Chandelier pg. 93 circle no. 334 (336) 623-6188 chandelier.com

Knobs & Hardware pg. 41

(800) 496-5058 knobsandhardware.com

Lacanche / Art Culinaire pg. 20 circle no. 854

(800) 570-2433 frenchranges.com

Landmark Services pg. 109

(508) 533-8393 landmarkservices.com

Lehman's pg. 50 circle no. 92

(888) 438-5346 lehmans.com

Lewellen Studio pg. 20 (360) 647-7050 lewellenstudio.com

Lighting Universe pg. 89

(888) 404-2744 lightinguniverse.com

Linkasink pg. 95 circle no. 335

(866) 395-8377 linkasink.com

Lundberg Studios pg. 113 circle no. 53 (888) 423-9711 lundbergstudios.com

#### **SEND AWAY**

INTERIORS

To request information from our advertisers, fill out this card and circle the appropriate advertiser number. If payment is required for the brochure, please total up your order and include a check or money order payable to Old-House Interiors. FILL OUT REVERSE SIDE.

4.	Free	38.	<b>\$19.</b> 95	97.	\$3.25	157.	Free	254.	Free	334.	\$6.25	466.	\$10.25	<b>720</b> .	Free	851.	Free
1 <b>0</b> .	Free	39.	Free	100.	Free	164.	Free	262.	\$4.25	335.	Free	478.	Free	776.	Free	854.	Free
13.	Free	47.	Free	102.	Free	168.	Free	269.	Free	342.	Free	487.	Free	777.	\$10.25	879.	Free
15.	Free	53.	Free	109.	Free	170.	Free	272.	\$5.25	365.	\$5.00	488.	\$8.95	779.	Free	891.	Free
18.	\$7.25	55.	Free	118.	Free	186.	\$15.25	275.	\$4.25	380.	Free	492.	Free	784.	\$5.25	906.	Free
20.	\$1.25	66.	Free	120.	Free	189.	Free	295.	Free	397.	Free	546.	\$10.25	794.	Free	908.	Free
21.	Free	71.	Free	121.	Free	191.	\$6.95	306.	Free	401.	Free	554.	\$3.25	802.	Free	909.	Free
22.	\$2.25	73.	Free	123.	Free	212.	\$2.25	310.	Free	410.	\$4.25	659.	Free	806.	Free	918.	Free
25.	Free	78.	Free	131.	Free	218.	Free	315.	\$3.25	411.	Free	687.	\$3.25	815.	\$5.25		
26.	Free	91.	Free	134.	Free	235.	Free	316.	\$10.25	423.	Free	694.	Free	836.	Free		
27.	\$12.25	92.	\$3.25	138.	Free	245.	\$35.25	325.	Free	429.	\$2.25	698.	\$20.25	839.	Free		
30.	\$2.25	93.	\$2.25	142.	Free	249.	Free	326.	Free	458.	Free	713.	\$2.25	840.	Free		
_													_				

CIRCLE NUMBER 38 TO ORDER YOUR COPY OF THE DESIGN CENTER SOURCEBOOK

VALID THROUGH NOVEMBER 30, 2007

an envelope, and if applicable, total your order and enclose a check or money order payable to Old-House Interiors. The information will be mailed to you directly from the advertiser.  Check this box to receive our monthly e-mail newsletter with valuable tips on home decorating and renovation.  NAME (PLEASE PRINT CLEARLY)  ADDRESS  CITY STATE ZIP  DAYTIME PHONE # E-MAIL (OPTIONAL)*  TOTAL enclosed \$
ADDRESS  CITY STATE ZIP  DAYTIME PHONE # E-MAIL (OPTIONAL)*  TOTAL enclosed \$
CITY STATE ZIP  DAYTIME PHONE # E-MAIL (OPTIONAL)*  TOTAL enclosed \$
TOTAL enclosed \$
TOTAL enclosed \$OLD-HOUSE
OID-HOUSE
- Indian States
architect designer other  MAIL TO: SEND AWAY, OLD-HOUSE INTERIORS  108 E. MAIN STREET, GLOUCESTER, MASSACHUSETTS 01930
*YOUR E-MAIL ADDRESS WILL BE SENT ONLY TO THOSE ADVERTISERS WHOSE READER SERVICE NUMBERS YOU HAVE CIRCLED.

M. Teixeira Soapstone pg. 100 circle no. 411

(877) 478-8170 soapstones.com

Maple Grove Restorations pg. 108 circle no. 30

(860) 742-5432 maple-grove.com

Mason & Wolf Wallpaper pg. 98

(732) 866-0451 mason-wolf.com

Materials Unlimited pg. 39

(800) 299-9462 material sunlimited.com

Maurer & Shepherd Joyners pg. 98 circle no. 410

(860) 633-2383

Maverick Fountains pg. 111 circle no. 879

(505) 670-8354 maverickfountains.com

Meredith Collection / Ironrock pg. 31 circle no. 25

(330) 484-1656 meredithtile.com

Mica Lamp Company pg. 91 circle no. 779

(818) 241-7227 micalamps.com

Minwax Company pg. 7 circle no. 109

(800) 523-9299 minwax.com

Mission Woodworking pg. 98 circle no. 120

(877) 848-5697 missionwoodworking.com

Mitchell Andrus Studios pg. 100

(908) 647-7442 mitchellandrus.com

Motawi Tileworks pg. 56 circle no. 316

(734) 213-0017 motawi.com

Native Tile & Ceramics pg. 98 circle no. 157

(310) 533-8684 nativetile.com

Old California Lantern pg. 16

(800) 577-6679 oldcalifornia.com

**Old-House Interiors** 

Design Center Sourcebook pg. 51 circle no. 38

(978) 283-3200 oldhouseinteriors.com

Paradigm Shingles pg. 53 circle no. 66

(877) 674-4645 paradigmshingles.com

The Persian Carpet pg. 3

(800) 333-1801 persiancarpet.com

PW Vintage Lighting pg. 93 circle no. 478

(866) 561-3158 pwvintagelighting.com

Radiant Floor Company pg. 112 circle no. 306

(866) 927-6863 radiantcompany.com

Radiant Wraps pg. 95 circle no. 458

(973) 857-6480 radiantwraps.com

RangeCraft Manufacturing pg. 36 circle no. 102

(877) RCHOODS rangecraft.com

Reggio Register pg. 93 circle no. 659

(800) 880-3090 reggioregister.com

Rejuvenation back cover circle no. 10

(888) 401-1900 rejuvenation.com

Renaissance Antique Lighting pg. 102

(800) 850-8515 antique-lighting.com

Schoolhouse Electric Co. pg. 36 circle no. 380

(800) 630-7113 schoolhouseelectric.com

Shaker Workshops pg. 111 circle no. 123

(800) 840-9121 shakerworkshops.com

Sheldon Slate Products pp. 39 and 43 circle no. 134

(207) 997-3615 sheldonslate.com

Shutter Depot pg. 111 circle no. 93

(706) 672-1214 shutterdepot.com

Shuttercraft pg. 108

(203) 245-2608 shuttercraft.com

Signature Hardware pg. 97 circle no. 326

(866) 475-9708 signaturehardware.com

Silver Light Editions pg. 55 circle no. 794

(610) 593-0444 silverlighteditions.com

Smith Woodworks & Design pg. 108 circle no. 325

(908) 832-2723 niceknobs.com

Steptoe & Wife Antiques pg. 103 circle no. 687

(800) 461-0060 steptoewife.com

Steven Handelman Studios pg. 90 circle no. 118

(805) 962-5119 stevenhandelmanstudios.com

Stickley, L. & J.G. inside front cover circle no. 777

(315) 682-5500 stickley.com

Stone Forest pg. 97 circle no. 342

(888) 682-2987 stoneforest.com

Stone Magic pg. 96 circle no. 249

(800) 597-3606 stonemagic.com

Subway Ceramics pg. 56

(888) 387-3280 subwaytile.com

Sunrise Specialty Co. pg. 30 circle no. 310

(510) 729-7277 sunrisespecialty.com

Sutherland Welles Ltd. pg. 57 circle no. 138

(800) 322-1245 sutherlandwelles.com

Taamba Heirloom Hardware pg. 95

(866) 822-6223 taamba.com

Tile Restoration Center pg. 55 circle no. 784

(206) 633-4866 tilerestorationcenter.com

Tile Source pg. 57 circle no. 55

(843) 689-9151 tile-source.com

Timberlane Inc. pg. 56 circle no. 891

(800) 250-2221 timberlaneshutters.com

Timeless Kitchen Design pg. 37

(610) 296-2775 timelesskitchendesign.com

Touchstone Woodworks pg. 108 circle no. 97

(330) 297-1313 touchstonewoodworks.com

Trustworth Studios pg. 107

(508) 746-1847 trustworth.com

Vande Hey Raleigh pg. 9 circle no. 170

(800) 236-8453 vhrtile.com

Vermont Soapstone pg. 40 circle no. 776

(800) 284-5404 vermontsoapstone.com

Victorian Lighting Works pg. 4 circle no. 4

(814) 364-9577 vlworks.com

Vintage Woodworks pg. 111 circle no. 13 (903) 356-2158 vintagewoodworks.com

Vixen Hill pg. 103 circle no. 401

(800) 423-2766 vixenhill.com

Ward Clapboard Mill pg. 46 circle no. 218


(802) 496-3581 wardclapboard.com

Woodstock Soapstone pp. 43 and 102

(800) 866-4344 woodstove.com

YesterYear's Vintage Doors & Millwork pg. 98 circle no. 73

(315) 324-5400 vintagedoors.com





# ARCHITECTS,

BY POPULAR DEMAND, WE'RE OFFERING THIS COMPENDIUM OF DESIGN SERVICES \_\_ COMPANIES THAT SPECIALIZE IN PERIOD HOUSES AS WELL AS TRADITIONAL NEW CONSTRUCTION. FOR INFORMATION ON LISTING YOUR BUSINESS IN THIS SECTION OR ONLINE. CALL US AT 800.356.9313 (E.T.)



#### COUNTRY CARPENTERS introduces

Early New England Homes.

Our 1750s style cape home building system boasts beautiful timbered ceilings, a center chimney, wide board floors and many custom, handmade features. Enjoy the charm of early New England life with the convenience and efficiency of a new home.

Our model is open Monday-Friday, 8-4:30 and Saturdays, 9-3.



26 West Street (Route 85) Bolton, CT www.EarlyNewEnglandHomes.com 860.643.1148




#### Beautiful Architecture Made Easy

Beautiful, durable and affordable tradition based homes, factory built with exquisite detail, shipped directly to your home site. Call us today for a full color catalog of home plans, pricing and your guide to building a new home.



Call for a catalog, ry, Vermont \* (802) 382-9082, connorbuilding.com



#### The Old House Experts





### New England Historic Renovations & Restoration Contractor


Specializing in historic renovations, additions, and repairs to historic homes and buildings throughout the New England area.

Our home restoration blends seamlessly with the architectural style and period details associated with historic homes, while adding the modern convenience, energy efficiency, and comfort that you need today.

Turn to the old house experts to preserve your home's historic character, longevity, functionality, and value.



35 Merchants Drive - Walpole, MA 02081 - P: 508.533.8393 - F: 508.533.8370 W W W . L A N D M A R K S E R V I C E S . C O M



PASADENA HERITAGE'S 16TH ANNUAL CRAFTSMAN WEEKEND



Immerse yourself in the American Arts & Crafts Movement

TOURS • EXHIBITIONS • LECTURES
OCTOBER 19-21, 2007

Call 626 441-6333 to request a registration brochure, or visit our website pasadenaheritage.org

sponsored by













COWD

THIS FINE HAND-PAINTED PORCELAIN IS BASED ON A 1914 DESIGN BY IDA LINDSEY GRIFFITH

> www.touchstonewoodworks.com Circle no. 97

(330) 297-1313



- INTERIOR RAISED PANEL SHUTTERS
- RAISED PANEL WALLS WAINSCOTING

(860) 742-5432 P.O. BOX 396 DEPT. OHI, ANDOVER, CT 06232-0396

www.maple-grove.com


Circle no. 30



www.shuttercraft.com Madison, CT



Circle no. 272





**Champlain Valley Antiques Festival** October 6-7

Champlain Valley Expo Essex Junction, VT

**Greater Boston Antiques Festival** October 20-21 Shriner's Auditorium Wilmington, MA



www.AntiquingNewEngland.com



Since 1949 a full Service shade shop that specializes in matching shades to your victorian home

#### FLOORING > PANELING > WAINSCOTING

#### WIDE BOARDS FOR FINE WORK

Whether you're an architect. a builder or a humble homeowner. we offer a fine selection of wide pine and native hardwood boards custom milled for your historic restoration, renovation or new building projects.

#### PINE TO 30" WIDE **OAK TO 18" WIDE**


CRAFTSMAN LUMBER COMPANY, INC. BOX 222, 436 MAIN ST. GROTON, MA 01450

P 978.448.5621 F 978.448.2754

## U CRAFTSMANLUMBER.COM COMPANY

FINELY MILLED SINCE 1974

Circle no. 212











#### BATHROOM MACHINERIES

209-728-2031 • www.deabath.com 495 Main Street • Murphys, CA 95247 Quality and Service since 1976

Circle no. 193



Circle no. 713



Circle no. 13

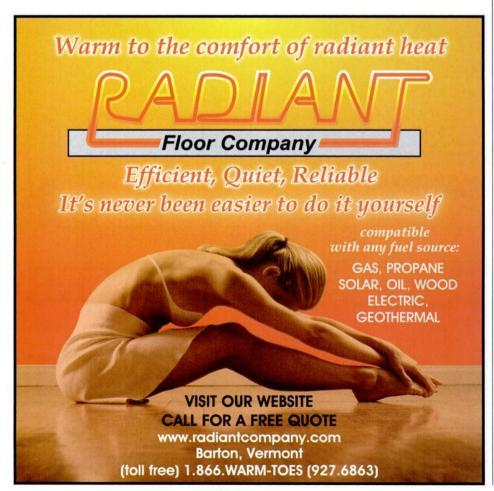






Howard Products, Inc. 800-266-9545

www.HowardProducts.com



#### find it here

Most of the articles in this issue have sources and websites listed within their pages. Items not listed are generally available, out of production, or antiques.

Vintage Upholstery pp. 52–55 p. 54 Scalamandré: 800/932-4361.

scalamandre: 800/932-4361, scalamandre.com **p. 55** Archive Edition Textiles: 877/676-2424, archiveedition.com 'Celtic Knot' is a cotton jacquard woven tapestry fabric; 'Laurel' is a cotton/linen-blend jacquard. On the pillow is Voysey's 'Hawthorne', a woven cotton blend. • See Vintage Victorian Textiles by Brian Coleman (Schiffer, 2002).

#### Bungalow Square pp. 60-66

Lighting from Rejuvenation: 888/401-1900, rejuvenation.com • Wallpapers by Bradbury & Bradbury Art Wallpapers: 707/746-1900, bradbury.com p. 62 Tibetan A&C revival carpet by Tufenkian Carpets: 800/475-4788, tufenkiancarpets.com

#### House For All Seasons p. 67

Architect Nancy Barba, Barba & Wheelock, Portland, ME: 207/772-2722, barbawheelock.com

#### Atomic Ranch p. 73

Design Within Reach: 800/944-2233, dwr.com **Books** Eichler: Modernism Rebuilds the American Dream by Paul Adamson, Gibbs Smith 2002. • Eichler Homes, Design for Living by Jerry Ditto, Chronicle Books 1995 • Western Ranch Houses by Cliff May (Sunset Magazine, 1958)


#### Egyptian Revival pp. 76–79

The Antique Room: 412-416 Atlantic Ave., Brooklyn, NY 11217, 718/875-7084. antiqueroom.com High quality 19th-century American and English furniture; Victorian furniture in Empire, Gothic, Rococo, Neo-Grec, Renaissance and Egyptian Revivals, and Aesthetic Movement styles. Also lighting, mirrors, Parian, Old Paris porcelain and glass. • Jennie B. Jones Arts and Crafts/Art Nouveau 'Thebes/Lotus' roomset papers, inspired by Egyptian collection at Brooklyn Museum, from J.R. Burrows. Also, Anglo-Egyptian and Turkey carpets may be custom-ordered from J.R. Burrows & Co.: (800) 347-1795; burrows.com · Egyptian-motif wallpapers available from Gate Multimedia: 866/294-7166, gatemm.com

#### Inspired By p. 114

Pratt & Larson Tiles: prattandlarson.com





Circle no. 15

## GRAND PRIZE WINNER

will win a weekend package in our home port: Gloucester, Mass., on Boston's historic North Shore, and will be featured in the November issue of Old House Interiors.

Sponsored by:



## old-House INTERIORS "INSPIRED BY"

ENTRIES ONGOING; NEXT DEADLINE JUNE 15<sup>TH</sup> 2008

In the past ten years, readers have shown us a kitchen island based on the work table in an English manor... a personal wall mural in the style of Rufus Porter... a colorful house with borrowings from Swedish Arts and Crafts. Do you have furniture, or even a "new old house" that was inspired by something out of the past?

#### AN ONGOING CONTEST: SEND PHOTOS OR JPEGS TODAY

1. A reader's project along with an image of the "inspiration" will appear on the back page of **every issue**. 2. The annual grand-prize winner will show us a whole houseful of inspiration.

#### ENTER ONLINE OR BY MAIL. HERE'S WHAT TO SEND:

• Photographs or jpegs of your project. • At least one image of what inspired it. [It can be a photocopy from a book, etc.; we'll handle permission to use the image.] • Two or more paragraphs describing the project: the inspiration(s) for it, your intention and rationale, and the work you did. • Your name, full street address, phone number and email address [for editor's use only], the age and style of your house. • A photo of your house's exterior; other photos that provide context [optional].

Questions? (978) 283-3200; info@oldhouseinteriors.com Go to oldhouseinteriors.com [Contest] for a checklist.

#### MAIL TO:

Old-House Interiors, Inspired By Contest; 108 E. Main Street, Gloucester, MA 01930

#### EMAIL JPEGS AND INFORMATION TO:

letters@oldhouseinteriors.com [SUBJECT LINE: inspired by]

Copyrighted material



EMORIES of childhood reading, and farmhouses in France, and the tiled William Morris Luncheon Rooms at London's Victoria & Albert Museum . . . all of these were inspirations for designer Barry Dixon. He created this kitchen for his own 1907 Edwardian

Previous owners had installed an "updated" kitchen in a bid to make the house more marketable. But it

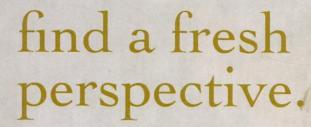
manor in rural Virginia.

was a black-and-white workroom alien to the rest of the historic house. Inspired by his favorite things, Barry started over. His kitchen's autumn palette blends with the rolling fields just outside the window. Specific colors were inspired by early-20th-century illustrations in children's books, like the ones framed in the kitchen. It looks like an antique, but the unique dish cabinet was designed by Dixon, who says he was remembering Max-

field Parrish's storybook illustrations.

Other disparate inspirations came together to make a harmonious and personal room. The Lutyens' kitchen at Castle Drogo inspired a round oak island; those tiled rooms at the V&A led to Pratt and Larson-tiled walls; English Arts and Crafts houses suggested Morris-designed wallpaper in the frieze and carried onto the ceiling, as well as the limed and waxed cabinets of quarter-sawn oak.

OLD-HOUSE INTERIORS (188N 1079-3941) VOL. XIII, NUMBER 5 is published six times per year for \$26 by Gloucester Publishers, 108 East Main Street, Gloucester, MA 01930. Telephone (978) 283-3200. Subscriptions in Canada are \$35 per year, payable in U.S. funds. Periodicals postage paid at Gloucester, MA 01930 and additional mailing offices. Postmaster: send address changes to Old-House Interiors, P.O. Box 56009, Boulder, CO 80328-6009.



a fresh new look...

designed to be the ultimate

resource for reproduction

hardware, our

newest

catalog

encompasses

over 10,000 pieces

of finely crafted

hardware from

Colonial to

Craftsman.

find a fresh perspective on hardware.

The Crown City
Collection, Volume 7,

available at

Restoration.com.

or call 1.800.950.1047



CROWN CITY HARDWARE

"Get lost in the details"

