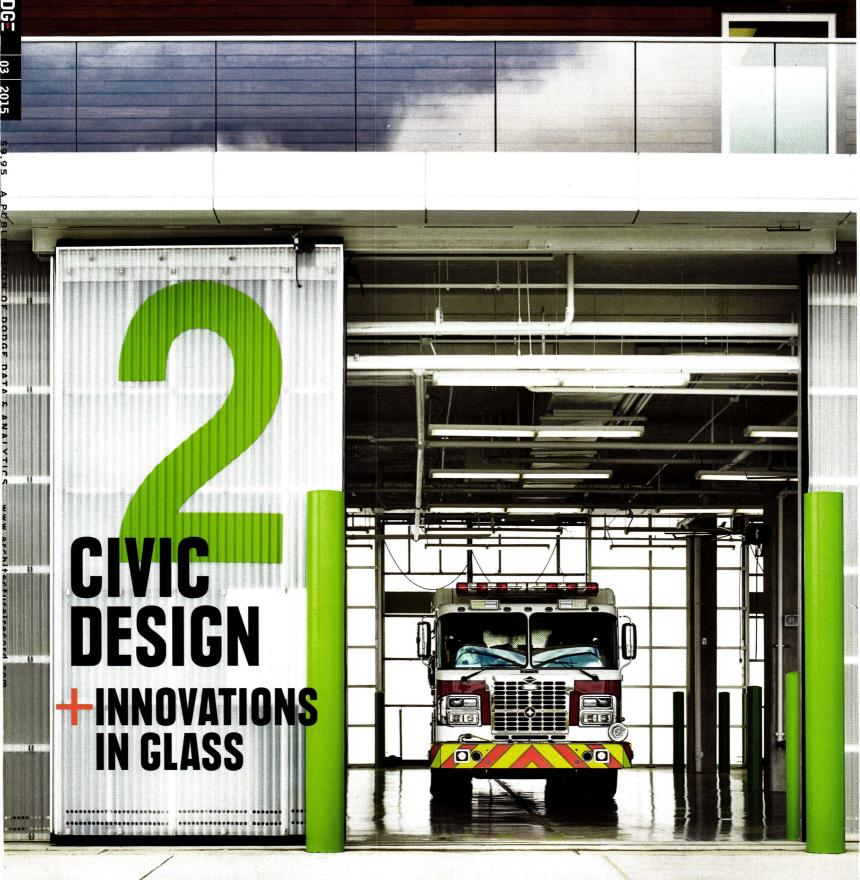

## ARCHITECTURAL R E C O R D







## escape convention


WoodWorks® Ceiling & Wall Systems combine the natural beauty of FSC®-certified wood with design possibilities limited only by your imagination. Standard and custom options in a versatile range of panels, planks, clouds, and canopies. Escape convention @ armstrong.com/woodworks 1877 ARMSTRONG CIRCLE 21

## Meet right brain.





curtain wall storefronts windows skylights glass





S H H H H.

With 28 to 49 STC acoustical performance, sound stays in—and noise stays out.





VTDoors.com 1-800-827-1615 (ext. 512)

©2015 VT Industries, Inc. All rights reserved.







It'll change the way you look at neutral glass.




Introducing Solarban® 67 glass. A crisp, vibrant neutral glass that stands out from the crowd. For a sample, call 1-888-PPG-IDEA or visit **ppgideascapes.com/sb67.** 









## **View**

While the world watched, One World Trade Center grew in both height and symbolism, its 1,776-foot crystalline form bringing unmatched views back to Lower Manhattan. A redundant structural steel frame, the result of creative collaboration between Skidmore, Owings & Merrill and WSP Cantor Seinuk, ensures that its safety is as substantial as its stature. Read more about it in Metals in Construction online.



WWW.SINY.ORG

CIRCLE 16

## ARCHITECTURAL R E C O R D

EDITOR IN CHIEF	$Cathleen\ McGuigan, {\it cathleen.mcguigan@construction.com}$
MANAGING EDITOR	Beth Broome, $elisabeth.broome@construction.com$
DEPUTY EDITORS	Clifford A. Pearson, clifford.pearson@construction.com Suzanne Stephens, suzanne.stephens@construction.com
SENIOR EDITORS	Joann Gonchar, AIA, LEED AP, joann.gonchar@construction.com Linda C. Lentz, linda.lentz@construction.com
PRODUCTS EDITOR	Sheila Kim, sheila.kim@construction.com
SENIOR NEWS EDITOR WEB EDITOR	Laura Raskin, laura.raskin@construction.com Laura Mirviss, laura.mirviss@construction.com
ASSISTANT EDITOR EDITORIAL INTERN COPY	Anna Fixsen, anna.fixsen@construction.com Lauren Palmer Anna Shapiro
ART DIRECTOR ASSOCIATE ART DIRECTOR	Helene Silverman, helene.silverman@construction.com Travis Ward, travis.ward@construction.com
CONTRIBUTING ILLUSTRATOR, PRESENTATION DRAWINGS	Peter Coe
EDITORIAL SUPPORT	$Monique\ Francis, monique. francis@construction.com$
CONTRIBUTING EDITORS	Sarah Amelar, Fred A. Bernstein, Robert Campbell, FAIA, C.J. Hughes, Clare Jacobson, Blair Kamin, Jayne Merkel, Josephine Minutillo, Robert Murray, David Sokol, Michael Sorkin, Ingrid Spencer, Sarah Williams Goldhagen
SPECIAL INTERNATIONAL CORRESPONDENT	Naomi R. Pollock, AIA
NTERNATIONAL CORRESPONDENTS	David Cohn, Tracy Metz, Aric Chen, Chris Foges

ARCHITECTURAL RECORD: (ISSN 0003-858X) March 2015. Vol. 203, No. 3. Published monthly by Dodge Data & Analytics, Two Penn Plaza, 10th Floor, New York, NY 10121. Periodicals postage paid at New York, NY, and additional mailing offices. Canada Post International Publications Mail Product Sales Agreement No. 40012501. E-mail: arhcustserv@cdsfulfillment.com. Registered for GST as GST No. R123075673. POSTMASTER: Please send address changes to ARCHITECTURAL RECORD, Fulfillment Manager, P.O. Box 5732, Harlan, IA 51593. SUBSCRIPTION: Rates are as follows: U.S. and Possessions \$72.00; Canada and Mexico \$79 (payment in U.S. currency, GST included); outside North America \$199 (air freight delivery). Single copy price \$9.95; for foreign \$11. Subscriber Services: 877/876-8093 (U.S. only); 515/237-3681 (outside the U.S.); fax: 712/755-7423. SUBMIS-SIONS: Every effort will be made to return material submitted for possible publication (if accompanied by stamped, self-addressed envelope), but the editors and the corporation will not be responsible for loss or damage SUBSCRIPTION LIST USAGE: Advertisers may use our list to mail information to readers. To be excluded from such mailings, send a request to ARCHITECTURAL RECORD, Mailing List Manager, P.O. Box 5732, Harlan, IA, 51593. OFFICERS OF DODGE DATA & ANALYTICS: Kathryn E. Cassino, CEO; Desmond Douglas, Chief Financial Officer; Hing Foo Lee, Vice President Finance Operations. COPYRIGHT AND REPRINTING: Title \* reg. in U.S. Patent Office. Copyright © 2015 by Dodge Data & Analytics. All rights reserved. Where necessary, permission is granted by the copyright owner for libraries and others registered with the Copyright Clearance Center (CCC), 222 Rosewood Drive, Danvers, MA 01923. To photocopy any article herein for personal or internal reference use only for the base fee of \$1.80 per copy of the article plus ten cents per page, send payment to CCC, ISSN 0003-858X. Copying for other than personal use or internal reference is prohibited without prior written permission. Write or fax requests (no telephone requests) to Copyright Permission Desk, ARCHITECTURAL RECORD, Two Penn Plaza, New York, NY 10121-2298; fax 212/904-4256. For reprints call 800/360-5549 x168 or e-mail architectural record@theygsgroup.com. Information has been obtained by Dodge Data & Analytics from sources believed to be reliable. However, because of the possibility of human or mechanical error by our sources, Dodge Data & Analytics and ARCHITECTURAL RECORD do not guarantee the accuracy, adequacy, or completeness of any information and are not responsible for any errors or omissions therein or for the results to be obtained from the use of such information or for any damages resulting therefrom.

Iwan Baan, Roland Halbe

 $\textbf{EDITORIAL OFFICES: } 212/904-6229. \ Editorial\ fax: 212/904-4256. \ E-mail: \textit{monique.francis@construction}$ .com. Two Penn Plaza, New York, NY 10121-2298. WEBSITE: Architecturalrecord.com.




CONTRIBUTING PHOTOGRAPHERS











## **Culture**

Every day 300,000 subway riders stream through Manhattan's Fulton Center, their underground trek now brightened by entertainment venues and daylight reflected from its skylit cable-net overhead. Created by James Carpenter Design Associates and engineered by Arup for Grimshaw Architects, this marvel of collaboration is a new bright spot beneath city streets. Read more about it in Metals in Construction online.



WWW.OMINY.ORG

CIRCLE 17

## ARCHITECTURAL R E C O R D

### VICE PRESIDENT, PUBLISHER

Laura Viscusi, laura.viscusi@construction.com

### SENIOR DIRECTOR, MEDIA OPERATIONS

Brenda Griffin, brenda.griffin@construction.com SENIOR DIRECTOR, HEAD OF MARKETING

William Taylor, william.taylor@construction.com

### PRODUCTION MANAGER

Marilyn DeMilta, marilyn.demilta@construction.com MANAGER, MARKETING COMMUNICATIONS

Michael Nass, michael.nass@construction.com

### FINANCE DIRECTOR

Ike Chong, ike.chong@construction.com

FINANCE MANAGER

 $Tom\ Maley, tom.maley@construction.com$ 

### ASSISTANT TO MEDIA DEPARTMENT

Pina Del Genio, pina.delgenio@construction.com

### **ADVERTISING SALES**

NEW ENGLAND AND PA: Joseph Sosnowski

(610) 278-7829 Fax: (610) 278-0936, joseph.sosnowski@construction.com

SOUTHEAST/MID-ATLANTIC: Susan Shepherd

(859) 987-9913 Fax: (404) 252-4056, susan.shepherd@construction.com

MIDWEST (IA, IL, MN, MO, WI): Elizabeth Tuke

(312) 233-7416 Fax: (312) 233-7430, elizabeth.tuke@construction.com MIDWEST (IN, MI, OH, EASTERN CANADA): Lisa Zurick

(513) 345-8210 Fax: (513) 345-8250, lisa.zurick@construction.com

NORTHWEST: Bill Madden

(503) 557-9000 Fax: (503) 557-9002, bill.madden@construction.com PACIFIC/TEXAS: Sherylen Yoak

(760) 568-0465 Fax: (720) 559-9818, sherylen.yoak@construction.com KS. NF. ND. NY. SD: Risa Serin

(212) 904-6041 Fax: (212) 904-4652, risa.serin@construction.com

### SPOTLIGHT SALES: Risa Serin

(212) 904-6041 Fax: (212) 904-4652, risa.serin@construction.com

WORKFORCE/ RECRUITMENT: Diane Soister

(212) 904-2021 Fax: (212) 904-2074, diane.soister@construction.com

### INTERNATIONAL

GERMANY: Uwe Riemeyer

(49) 202-27169-0 Fax: (49) 202-27169-20, riemeyer@intermediapartners.de

ITALY: Ferruccio Silvera

(39) 022-846716 Fax: (39) 022-893849, ferruccio@silvera.it

JAPAN: Katsuhiro Ishii

(03) 5691-3335 Fax: (03) 5691-3336, amkatsu@dream.com

KOREA: Young-Seoh Chin

(822) 481-3411/3 Fax: (822) 481-3414

## **DODGE DATA & ANALYTICS**

CHIEF EXECUTIVE OFFICER CHIEF FINANCIAL OFFICER

Kathryn E. Cassino, kate.cassino@construction.com Desmond Douglas, desmond.douglas@construction.com

VICE PRESIDENT, FINANCE OPERATIONS

Hing Foo Lee, hing.lee@construction.com

WEBSITE: Architectural record.com. SUBSCRIBER SERVICE: 877/876-8093 (U.S. only); 515/237-3681 (outside the U.S.). Subscriber fax: 712/755-7423. E-mail: arhcustserv@cdsfulfillment.com. If the Post Office alerts us that your magazine is undeliverable, we have no further obligation unless we receive a corrected address within one year. INQUIRIES AND SUBMISSIONS: Letters, Elisabeth Broome; Practice, Suzanne Stephens; Books, Clifford A. Pearson; Products, Sheila Kim; Lighting and Interiors, Linda C. Lentz; Residential, Laura Raskin; Architectural Technology, Joann Gonchar; Web Editorial, Laura Mirviss. REPRINT: architecturalrecord@theygsgroup.com. BACK ISSUES: Call 877/876-8093, or go to architecturalrecord.com/backissues.

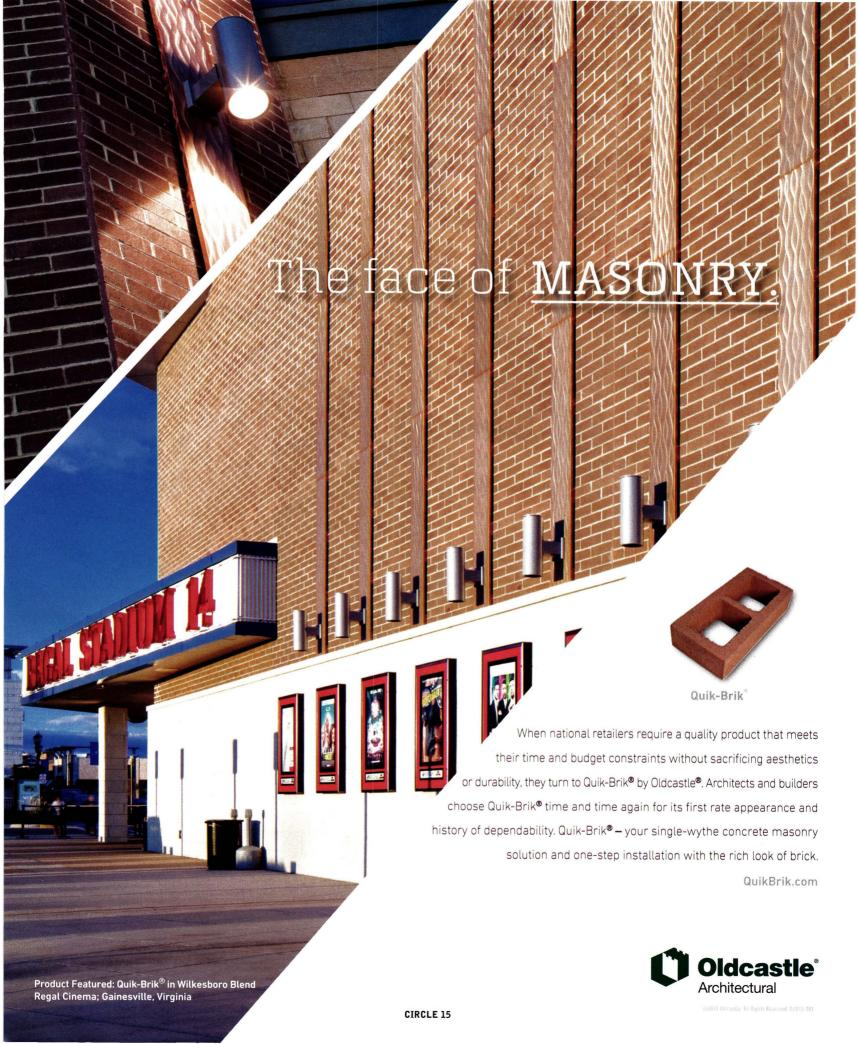


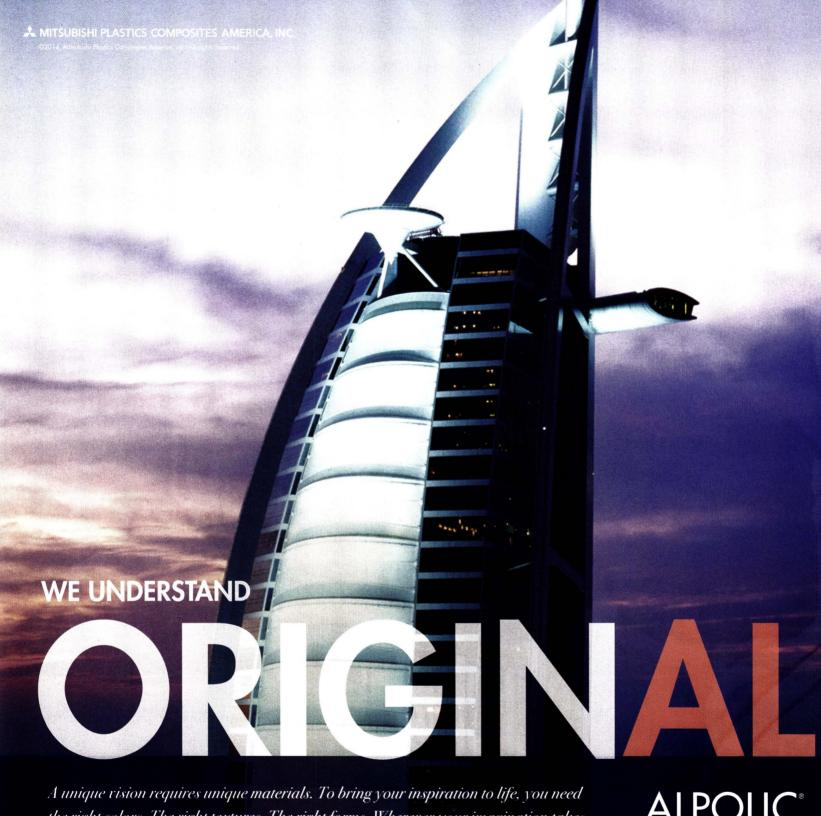






PRINTED IN USA





the right colors. The right textures. The right forms. Wherever your imagination takes you, ALPOLIC® Materials is at your side, ready to build.


alpolic-americas.com

**ALPOLIC**° MATERIALS

Let's Build

401 Volvo Parkway | Chesapeake, VA 23320 | 800-422-7270

CIRCLE 14



## 3 2015

## **NEWS**

- 23 ARCHITECTURE FOR HUMANITY FOLDS By Laura Raskin
- 24 A NEW COMPETITION SEEKS SOLUTIONS FOR SLUMS By Zachary Edelson
- ANDRÉS JAQUE WINS MOMA PS1 PAVILION By Anna Fixsen
- 28 NEWSMAKER: CARL KREBS By Fred A. Bernstein

## **DEPARTMENTS**

- 16 EDITOR'S LETTER: CIVIC ARCHITECTURE COMES **DOWN TO EARTH**
- 30 ARCHITECTURAL ANALYTICS
- ☐ 37 HOUSE OF THE MONTH: WILLIAM MCDONOUGH + PARTNERS' ENERGY-NEUTRAL RESIDENCE By Deborah Snoonian Glenn
  - 39 GUESS THE ARCHITECT
  - 41 TECHNOLOGY: CLIMATE-CHANGE TOOLS By Peter Fairley
- ☐ 45 FIRM TO WATCH: BITTERTANG By Anna Fixsen
  - 47 EXHIBITION: BIG AT THE NATIONAL BUILDING MUSEUM By Amanda Kolson Hurley
  - 48 DAVID ROSS SCHEER'S THE DEATH OF DRAWING Reviewed by Sophia A. Gruzdys
  - 50 DEYAN SUDJIC'S BIS FOR BAUHAUS, YIS FOR YOUTUBE Reviewed by Aleksandr Bierig
  - PRODUCT BRIEFS: CONTRACT FURNISHINGS By Sheila Kim

### **FEATURE: LIBRARIES**

60 OPEN BOOK TWO LIBRARIES IN REMOTE LOCATIONS ON DIFFERENT CONTINENTS DEMONSTRATE THE IMPACT OF SMALL PROJECTS ON COMMUNITIES IN NEED. By Clifford A. Pearson

### **BUILDING TYPE STUDY 956** CIVIC DESIGN

- 71 INTRODUCTION
- 72 PICO BRANCH LIBRARY, CALIFORNIA KONING EIZENBERG By Sarah Amelar
- 78 MONS INTERNATIONAL CONGRESS XPERIENCE, BELGIUM STUDIO LIBESKIND/H2A ARCHITECTE & ASSOCIÉS By Hugh Pearman
- 84 HALIFAX CENTRAL LIBRARY, NOVA SCOTIA SCHMIDT HAMMER LASSEN AND FOWLER BAULD & MITCHELL By Beth Broome
  - 90 ANAHEIM REGIONAL TRANSPORTATION INTERMODAL CENTER, CALIFORNIA HOK By Russell Fortmeyer
  - 96 GALVESTON FIRE STATION #4,TEXAS HDR By Laura Mirviss
  - 102 EAST BOSTON BRANCH LIBRARY, BOSTON WILLIAM RAWN ASSOCIATES By Laura Raskin
  - 108 FORT MCMURRAY INTERNATIONAL AIRPORT. ALBERTA OFFICE OF MCFARLANE BIGGAR By Adele Weder

## INNOVATIONS IN GLASS

- 117 INTRODUCTION
- 118 CURVED GLASS By James S. Russell, FAIA
- 122 CORNING MUSEUM OF GLASS, NEW YORK THOMAS PHIFER AND PARTNERS By Josephine Minutillo
- 126 DOUBLE-SKIN BUILDINGS By Joann Gonchar, AIA
- 131 LARGE, FLAT GLASS By Joann Gonchar, AIA
- 135 DYNAMIC GLASS By Linda C. Lentz
  - 138 THE FUTURE OF GLASS By David Sokol
  - 141 PRODUCT FOCUS: GLASS AND GLAZING By Sheila Kim
  - 168 READER SERVICE
  - 172 DATES & EVENTS
  - SNAPSHOT: ARCOHM CONSULTS' DILLI HAAT By Anna Fixsen

THIS PAGE: THE PINCH, BY OLIVIER OTTEVAERE & JOHN LIN.

ON THE COVER: GALVESTON FIRE STATION #4, BY HDR. PHOTO BY ANDREW POGUE.

See expanded coverage of Projects and Building Type Studies as well as Web-only features at architecturalrecord.com.

This symbol denotes that enhanced content is available in our iPad edition.

Visit us at facebook.com/architecturalrecord



🌅 Follow us on Twitter at @archrecord

## Civic Architecture Comes Down to Earth

Exemplary, if modest, design in the public realm is directly engaging communities

**WHAT IS CIVIC** architecture today? Some of the best examples are surprisingly modest. The sense of majesty once expressed by public buildings—a grand, domed courthouse overlooking a town square; a temple-front city hall dominating an urban core—is part of the distant past. Public architecture has come down off its podium to engage cities and citizens.

In looking at new civic architecture for this issue, RECORD's editors came across a remarkable number of innovative libraries. Not so long ago, the public library was a passive repository of books headed toward obsolescence—along with the book itself. Yet books are still with us, and libraries have broadened their mission: as everyone knows, they have been retooled as providers of digital access, and, increasingly, they are venues for community programs. Both functions are especially vital in rural and poor urban areas, with limited Internet access, and where fewer households have personal computers. The most visible example of this big shift is the amazingly vibrant Seattle Central Library, designed by Rem Koolhaas of OMA and Joshua Prince-Ramus, now of REX, which opened in 2004 (RECORD, July 2004, page 88).

There are 16,415 public libraries and branches in the U.S., and surveys show that attendance for their programs has been growing every year over the past decade. In a report issued by the Pew Research Center's Internet & American Life Project in December 2013, an astonishing 95 percent of those surveyed said that public libraries play an important role in their communities. "Libraries are serving as conveners, bringing community members together to articulate their aspirations," said Keith Michael Fiels, executive director of the American Library Association, and they are becoming "active partners and a driving force in community development and community change."

Take, for example, the Pico Branch Library in Santa Monica, California (page 72), designed by Koning Eizenberg. Set in the midst of a park in an underserved area, it is a magnet for the various ethnic populations in the surrounding neighborhoods. With a greenmarket next to the library, families are drawn by a host of activities—visiting the library, playing in the park, shopping for fresh produce. In East Boston, the new branch library by William Rawn Associates (page 102), serves a large community of new immigrants, many of them Spanish speakers. Like the Pico library, the building features lots of glass, making it transparent and inviting. No longer do stern, bespectacled librarians glare and hiss "shush"—libraries today are friendly and active, which means designers must carefully incorporate acoustic controls to keep noise levels down to a pleasant murmur.

Much more ambitious than these branch libraries is the Halifax Central Library in Nova Scotia, by the Danish firm Schmidt Hammer Lassen and local firm Fowler, Bauld & Mitchell (page 84). Halifax wanted a downtown civic landmark, which this building provides, with its dramatically stacked and cantilevered volumes, revealing the bustle of multi-levels of activity through a glass curtain wall. Free public




libraries are an expression of democracy, and, in Halifax, as with many other such projects, the community was deeply engaged in the design process. As another sign of democratic openness, the Halifax library actively seeks out and shelters some of the city's homeless population when winter temperatures drop dangerously low.

But it's not just in North America or Europe that the library is a significant civic building type. We also look elsewhere at two small libraries that have made a big impact, one in a remote Chinese village leveled by an earthquake in 2012, the other in rural Burundi (page 60). Both demonstrate wonderful design ingenuity on miniscule budgets, using local materials and labor.

Fifteen years ago, the scholar Robert Putnam argued in his best-selling book, *Bowling Alone*, that people were increasingly isolated from one another, citing such factors as suburbanization and the growth of the Internet. But the popularity of libraries points to a new kind of social engagement, one in which communities—made of those who are alike and very different—actively seek and share inventive and inviting places in the public realm, created by some of our most thoughtful architects. ■

Cathleen McGuigan, Editor in Chief

## WHEN THE BEST WANT THE BEST!





Go to safti.com/book or call 888.653.3333 to request our latest **Project Gallery Book** 



CIRCLE 18

With 80+ pages of fire rated glazing applications!









## **LEARN & EARN**



Earn your continuing education credits free online or at Architectural Record's Continuing Education App!\*

## IN THIS ISSUE



## Designing for Extreme Environments

Sponsored by PHIFER Incorporated, Polyisocyanurate Insulation Manufacturers Association (PIMA), Simonton Windows & Doors, and Smart Vent Products, Inc.
Credit: 1 HSW, 1 GBCI CE Hour

Page 149



## Open Sesame: Specifying Top-Hung Sliding Hardware Systems

Sponsored by Hawa Americas Inc. Credit: 1 HSW



## Creating Healthy Learning Environments

Sponsored by Forbo Flooring Systems Credit: 1 HSW, 1 GBCI CE Hour

Page 158

Page 163

## ONLINE AT ARCHRECORD.COM

The Makings of a Great Subfloor Sponsored by Huber Engineered Woods

Quality Masonry

Sponsored by Oldcastle® Architectural

Projection Screens Made Simple Sponsored by Draper Inc.

Stone Wool Roof Insulation – A Climate Driven Choice Sponsored by ROXUL, Inc.

Working Water: Plumbing Fixtures for Conservation, Performance and Design Sponsored by Danze, Inc. & Gerber School Hallway Lockers Made of High-Density Polyethylene (HDPE) Sponsored by Scranton Products

The Move to Dynamic Glass Sponsored by View Inc.

Earn Free Health Safety Welfare (HSW) and Green Building Certification Institute (GBCI) credits with Architectural Record



## DOUBLE UP ON DURABILITY WITH NEW REYNOBOND® NC DOUBLE SHEET



## Reynobond NC coil-coated panels offer a 30-year finish warranty

Now you can get all the benefits of Reynobond aluminum composite material (ACM) in a double sheet. Reynobond NC panels enable you to marry the flatness and stiffness of ACM with the dent resistance and recyclability of sheet metal. This combination, along with a 30-year finish warranty, is unmatched in the industry. Reynobond NC panels really step up to the plate. Learn more at **reynobond.com/NC**.





## ARCHITECTURAL R E C O R D









APRIL 30, 2015 | LOS ANGELES

**Key Corporate Sponsors** 





Product Gallery Sponsors







ORREPENDS 3/27/2010





## DON'T MISS THE MOST INFLUENTIAL CONFERENCE ON DESIGN AND TECHNOLOGY!

REGISTER NOW RECORDINNOVATION.COM 800.371.3238 | #ARINNOV

Not only in our own headquarters, the SolarTrac® automated window-covering system is an integral component of hundreds of prestigious buildings across the globe because it:

- Calculates sun angles on every inch of glass.
- Evaluates real-time sky conditions on a minute-byminute basis.
- Automatically and incrementally adjusts roller shades.
- Minimizes solar-heat gain.
- Optimizes natural light and avoids glare.
- Maximizes views to the outside.
- Interacts with lighting and HVAC.

And SolarTrac will make your energy provider unhappy.

## **SolarTrac®**

Ultimate in WindowManagement®



T: +1 (718) 729-2020 F: +1 (718) 729-2941 E: info@mechosystems.com W: mechosystems.com/solartrac





@mechosystems



GreenSpec®

## If it's good enough for us, it's good enough for you.



larters. Anthony Cavaciuti Photography.

DAILY UPDATES architecturalrecord.com/news twitter.com/archrecord

## Koolhaas wanted to build a masterpiece in Beijing. But for Beijing, it was a tragedy. Old cities have to be respected more. – Wu Liangvong, influential Chinese

architect and urban planner, on OMA's CCTV headquarters, New York Times, February 6, 2015

## Architecture for Humanity Closes; Chapters Vow to Go On

BY LAURA RASKIN



Cameron Sinclair, the cofounder and former executive director of Architecture for Humanity, which closed on January 1.

on January 1, the San Francisco-based nonprofit Architecture for Humanity (AFH) quietly closed. The news sent shockwaves through the profession. "It's a travesty that the No. 1 organization that everyone believed in just evaporates," says one person familiar with AFH who would not speak on the record.

The groundbreaking organization, founded in 1999 by the dynamic husband and wife team of Cameron Sinclair and Kate Stohr, put public service architecture on the map, with roughly 60 chapters in the U.S. and abroad. AFH also swooped in to rebuild communities after disaster struck. On January 22, AFH announced it was filing for Chapter 7 bankruptcy.

A board member, chapter leader, and others close to the organization say AFH was struggling financially for at least five years. Yet even the U.S. chapters—which operated independently from the headquarters, had their own volunteers, did their own fundraising, and ran their own projects—were surprised. "We knew

something was up. We didn't know this meant bankruptcy," says Rachel Starobinsky, managing director of AFH's New York chapter. The U.S. chapters may be named as creditors.

While it remains unclear exactly what led to AFH's closure, several people involved in the organization point to more than one factor, including an unsustainable business model, increased competition for financing, and founders protective of their original vision (AFH did everything from community interfacing to design and construction). Sinclair, who was executive director, and Stohr left AFH in 2013. In May 2014, Eric Cesal, who was the director of AFH's Disaster Reconstruction and Resiliency Studio, became executive director.

Cesal says AFH was in financial and organizational distress when he stepped in: "We were \$2.1 million in debt–it was an unrestricted net asset deficit, meaning the organization was borrowing against restricted program dollars to fund unrestricted projects." He says

the financial problems appeared in 2011–12 and the debt ballooned to an average of \$100,000 per month between 2012 and 2013. (On ARCHITECTURAL RECORD contributor Fred Bernstein's Facebook page, on January 19, Sinclair wrote: "At the time of [my] departure there was an operating deficit but a +\$3M positive cash flow from the overall mid-year budget." Sinclair declined to be interviewed for this story.) Says Cesal, "Boldness was responsible for AFH's greatness and viral spread. As we got bigger, those qualities, in some cases, worked against the organization."

Cesal says that he thought turning the organization around was going to be a difficult process, but worth trying. Under his leadership, staff was halved at the headquarters. The building that AFH owned, in the South of Market area, was sold for around \$3.3 million in June 2014, says Cesal. The deficit dropped to \$1 million, but the board decided in December to close. "The decision was made inevitable by a lot of other decisions. Once an organization gets into a hairy spot, people are reluctant to bring their resources or name to it. Support is harder to come by," he says.

The U.S. chapters, meanwhile, vow to continue the work they had been doing, if not under the AFH name. An "independent congress" was held on February 7 in New York, led by Starobinsky and Garrett Jacobs, a former AFH chapter leader who is serving as acting chair. Most of the chapters were represented, either in person or virtually. "We will be forming a transitional steering committee with representatives from every region of the network," Jacobs wrote in an e-mail. The steering committee will form an advisory board and set the stage for self-governance and strategic partnerships. Starobinsky added: "We are excited for the future."

Cesal wishes that what led to AFH's closure would be made more transparent. "The closure has a bunch of lessons that the field could benefit from," he says. "AFH's greatest legacy will be the other groups that it inspired, including our chapters, and they have much to learn from our experience."

## ON THE BOARDS

## Austin Size: 2,715 square feet Ellsworth Kelly

Ellsworth Kelly has been collaborating with architects since the 1950s; his first public commission and architectural collaboration, Sculpture for a Large Wall (1957), made the May 1957 cover of architectural record. More recently he has collaborated with Renzo Piano, Tadao Ando, and Los Angeles architect Peter Zellner.

Now the only freestanding building that the artist has ever conceived will be realized at the Blanton Museum of Art in Austin, Texas. The museum is going to acquire the design for and construct Austin, a stone building, on its grounds. Originally planned in 1986 for a private collector, with its colored-glass windows, a wood sculpture, and 14 black-and-white marble panels, the work was never realized. San Antonio-based Overland Partners is the architect for the project, for which the museum is raising \$15 million.





Kelly's design was inspired by Romanesque and Byzantine art and architecture.

## Beijing New Airport Terminal Building Size: 7.5 million square feet

Zaha Hadid Architects



The airport is slated for completion in 2018.

In 2014, Beijing's Capital International Airport was ranked the second-busiest in the world, as measured by passenger traffic. If it is realized, a new airport-designed to be the largest in the world in terms of surface area, according to its architects-could help take some of the pressure off Capital. Zaha Hadid Architects and French airport consultant ADP Ingeniérie released a scheme for the Beijing New Airport Terminal Building, which would be located in the city's Daxing district. Hadid's terminal would accommodate 45 million passengers per year and connect to local and national rail services. In renderings, the scheme features six elongated wings radiating out of a central volume, like the spokes of a wheel or a UFO come to land.

## Competition for 2 billion Clients

### BY ZACH EDELSON

BY 2030, 2 billion of the earth's inhabitants may be living in improvised buildings, neighborhoods, or even cities, without services or planning-a fact that the Museum of Modern Art's (MoMA) exhibition Uneven Growth: Tactical Urbanisms for Expanding Megacities (through May 10) addresses. While MoMA's exhibition polls top architecture and planning firms to propose solutions to the problems related to rapid global urbanization, a new competition launched by Chicago-based nonprofit Shelter Global hopes to implement a few of the best schemes it receives through crowdfunding and other sources.

Titled Dencity, the competition invites applicants to submit proposals that are tailored to specific slums or can operate as flexible concepts. Scale, program, and scope are wholly determined by designers, and teams are encouraged to be interdisciplinary. Patrick McLoughlin, the founding director of Shelter Global and the competition organizer, has

assembled a diverse collection of architects, activists, planners, and academics for the jury. Three winners will be announced in June and will receive cash prizes. While the monetary reward and publicity are incentives, the challenge is equally tangible: how to actively and intelligently intervene in cities built with poor materials and little architectural and urban foresight.

Nate Cherry, vice president and director of

planning and urban design at RTKL, is one of the Dencity jurors. As a planner, he cites the incremental growth of slum settlements as critical to understanding their detrimental condi-

tions, which frequently leave residents without amenities and services as they expand. "Affordable and flexible expansion are also at the heart of the challenge," Cherry says, making the designer's responsibilities range from the city at large to materials and construction techniques. "Building compactly with traditional and modern technology, such as modular construction," along with better


siting and the inclusion of open space, are equally critical tasks, he says.

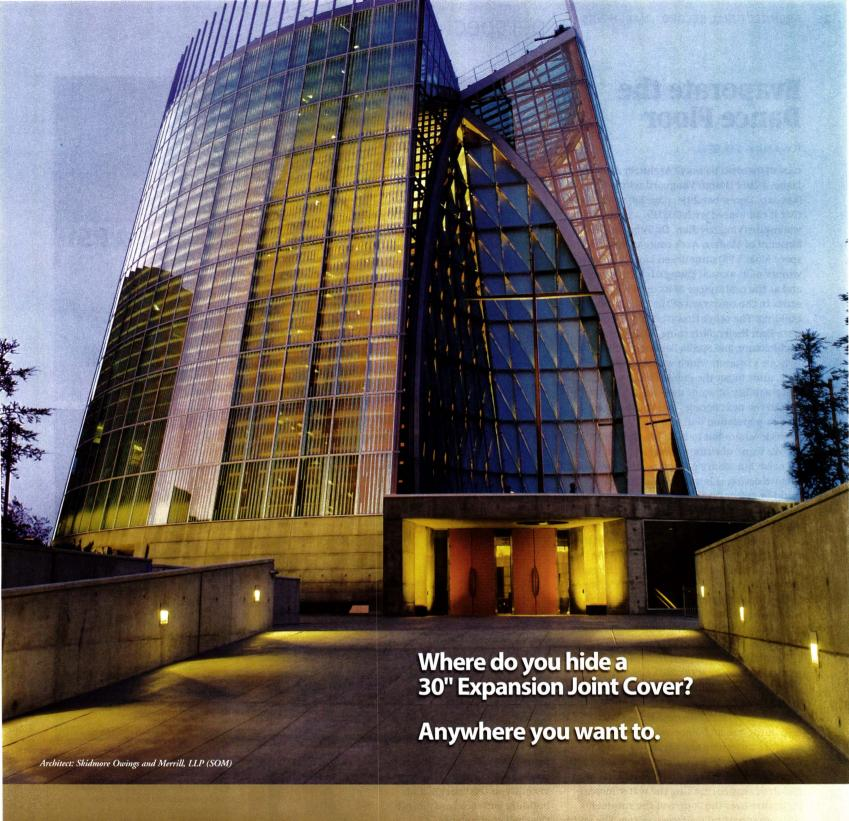
The competition has already received dozens of entries. "We expected a North American phenomenon, but the submissions have been very global," Cherry adds. He hopes for "all kinds of unanticipated, brilliant ideas that will turn into funded studies down the road." April 20 is the deadline for late registration and submission. "These settle-


ments will be around for the foreseeable future," says Cherry, "and we need to make them as good as they can be."

Shelter Global was founded in 2014 by McLoughlin and Chad Johnson, both Miami

University architecture graduates. "After researching what areas needed our services the most, we decided to focus on urban communities, since we are experiencing a shift to cities worldwide," says McLoughlin. "We wanted to change the world through design and construction." Dencity is the organization's first project. The founders hope to make it an annual competition.







At Oakland's Cathedral of Christ the Light, they are hidden in floors, walls, even in the courtyard. How? Our state-of-the-art seismic covers allow you to inset the surrounding finishes. Our joint covers can accept stone, metal, drywall and virtually any other material you can think of. So if you don't want to see the joint, call us at 1-888-621-3344 or visit www.c-sgroup.com.



## Evaporate the Dance Floor

### BY ANNA FIXSEN

CAN PLUMBING be sexy? Architect Andrés Jaque, a 2014 Design Vanguard winner (RECORD, December 2014, page 68) proposes that it can indeed with COSMO, a gargantuan water-purifying pavilion. On February 5, the Museum of Modern Art's contemporary-art space MoMA PS1 announced Jaque's design as winner of its annual Young Architects Program and as the centerpiece of its outdoor music series in the courtyard of the Long Island City building. The other finalists for the program were Erin Besler, Bittertang, Brillhart Architecture, and Studio Benjamin Dillenburger.

Jaque's project, which will be completed in June, aims to get the public thinking about the sustainability of water use-the UN estimates that in the next decade, two-thirds of the world's population will lack sufficient access to fresh water-but to have fun doing it.

"We think of sustainability as something we need, but we are proposing it is something that we desire, is beautiful, and somehow could be celebratory," says the architect, whose firm, Office for Political Innovation, is based in New York and Madrid.

In renderings, COSMO is a structure of sinuous steel pipes and cables sitting atop the chassis of a crop-irrigation machine; it resembles a chandelier on wheels. Over the course of the summer, it will purify 3,000 gallons of water-the equivalent of about 60 bathtubsfull-every four days. (The semi-treated water will come from New York treatment plants.)

First the water will rest inside four transparent tanks at COSMO's base, within controlled ecosystems. It will then be pumped upward and circulate through a complex network of pipes, tanks, and hoses. With the help of the sun and algae and various microorganisms, anaerobic and aerobic digestion will remove particles, balance the water's PH, eliminate nitrates, and increase its level of dissolved oxygen, making the water increasingly pure over the course of the summer, with other natural processes aiding. The architect estimates that the environment in and around the pavilion will be 6 degrees cooler.

The design is familiar territory for Jaque. In 2012, he designed Escaravox, a mobile party pavilion for a Madrid square. The work, equal parts building and machine, also consisted of a repurposed crop irrigator, but was topped with a striped canopy and equipped with a sound system for performances. In fact, COSMO represents an omnibus of many of the ideas



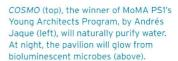


Jaque has explored, including public participation, lending visibility to the unseen, and building with ready-made, offthe-shelf components.

perspective **news** 

COSMO, however, is Escaravox on steroids. The structure expands, like a gigantic piece of origami, and will be motorized to move to wherever the courtyard programming dictates. Because irrigation systems are available almost

everywhere, Jaque hopes this design can be replicated. Jaque calls it "Living Architecture": "For us, COSMO is a great opportunity to create



a manifesto of what architecture can do now for society," he says.

The best part? The design team plans to introduce microbes that will become phosphorescent when the water reaches an optimal level of purity, illuminating the

courtyard at night. Basically, says Jaque, the designers "are trying to make a disco ball about nature." Party on. ■

## ONE POUR FILLS MORE THAN FOUR (SIX TO BE EXACT).



## noted

## [ NEWSMAKER ]

## Carl Krebs

### BY FRED A. BERNSTEIN

AT THE NATIONAL September 11 Memorial & Museum at the World Trade Center site. beneath the fountains conceived by Michael Arad and an entry pavilion by Snøhetta, Manhattan architects Davis Brody Bond created a series of inspiring spaces, set between the slurry wall of the original World Trade Center and equally powerful elements of their own devising. In January, the museum was recognized by the AIA with an award for interior architecture. Carl Krebs, a Davis Brody Bond partner who devoted more than 10 years to the project, said he is proud that his team, in creating the vast underground museum, "found ways to share our own emotional connection to the site."

Krebs, 55, is one of five partners at the firm, founded in 1952 by Lew Davis and Sam Brody. Now Krebs is making his own mark on the city, following the September 11 museum with two other high-profile projects: a 900,000-square-foot mixeduse building for New York University, with design partner KieranTimberlake, on a superblock north of Houston Street, and a 42,000-square-

foot addition to the Frick Collection, which occupies a Carrère and Hastings mansion on Fifth Avenue at 70th Street. Opponents of the NYU plan say Greenwich Village is sacrificing its character to NYU's growth. Opponents of the Frick project say a midblock garden by Russell Page deserves the same protection as the museum's neoclassical buildings, and that the museum ought not to expand at all.

## Do you understand the concerns of people who say the city is getting too dense?

I think that density is what makes New York exciting and distinctive. I live in Lower Manhattan, near City Hall. When the Frank Gehry tower [at 8 Spruce Street] went up, I lost my view of Brooklyn, but I gained a view of an iconic building. The tower was built on a parking lot, so I was not unrealistic about what might happen.

## But the Frick garden isn't a parking lot.

Yes, but it was created in the 1970s. And it was unknown to Henry Clay Frick or the architects Carrère and Hastings and John Russell Pope [who altered and enlarged it in the 1930s]. How did that garden come to be?

## The Frick Collection bought three townhouses between 1939 and 1970 while planning a sizable addition on 70th Street. But, because of financial pressures, they ended up building a much smaller addition and converting about two-thirds of the site into a garden.

perspective**news** 

## You're not proposing to build on the garden that faces Fifth Avenue?

I'm constantly being told that the Frick is going to be building on the Fifth Avenue garden; it's a common misperception. Touching that garden is the last thing they would do. Will the addition damage the ensemble of buildings?

Right now there is a stucco party wall with double-hung windows overlooking the garden. The new building will be an improvement. And will it look like the existing buildings?

It's going to utilize the same Indiana lime-

stone as the Carrère and Hastings building, and it will have a similar compositional order. This may seem odd to some people, but the Frick today has a remarkable sense of cohesion and unity. You can't take that lightly. It's not one of the museums that has become a collage of styles. Regardless of style, I think some New Yorkers are fed up with museum expansions.

I understand that. We've worked with the Frick for almost a decade, exploring

every option. Without going into the garden, the spaces wouldn't be big enough, or in the right places, to meet its needs.

## But why does the Frick have to expand at all?

As an architect, you get to understand an institution and the enormous effort that goes on behind the scenes. It's much easier for the public to say nothing should change, because they don't see the burdens on the institution. Were you stung by the criticism when the plan was first announced?

We made a conscious decision to go public early in the process to give people an opportunity to comment. And now we're getting ready to release a design that takes many of the comments into account.

The original scheme does not have Landmarks Preservation Commission approval. What will you do if you don't get it?

This is an important and beloved building, so we're expecting a high level of scrutiny. Our past experience with Landmarks has always involved a dialogue, and we'll have a better sense of their priorities when we present later this year. We're optimistic that we can respond to their concerns. ■

## Aaron Betsky Named Dean of FLW School of Architecture

Author, curator, and teacher Betsky succeeds Victor Sidy, who has led the Scottsdale, Arizona, school since 2005. In 2008, Betsky directed the 11th International Architecture Biennale Venice. He was director of the Cincinnati Art Museum from 2006 to 2014.

## AIA Elevates 147 Members to College of Fellows

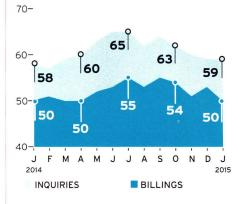
Julie Eizenberg, Rick Joy, Sheila Kennedy, Scott Erdy, Wendell Burnette, Clifford Curry, and Neil Denari are among those who "have made a significant contribution to architecture and society and who have achieved a standard of excellence in the profession," according to the AIA.

## Design Leaders Gruzen, 80, and Jerde, 75, Die

Jordan L. Gruzen died in New York on January 27. Gruzen, with his partner, Peter Samton, upheld the principles of modernist architecture in schools, civic buildings, and more. Jon Jerde, known for shopping malls and communal spaces, died on February 9.

## Zaha Hadid Withdraws NYRB, Martin Filler Lawsuit

On January 23, ARCHITECTURAL RECORD was the first to report that Hadid had withdrawn her lawsuit against The New York Review of Books and architecture critic Martin Filler. Her complaint alleged "false and defamatory statements" made by Filler in a review.



## Slower ABI Kicks Off 2015

The American Institute of Architects reports that the January ABI score was 49.9, down from December's score of 52.2 (any score above 50 indicates an increase in billing), marking the first time since March 2014 that the ABI has dipped below 50. The inquiries index was 58.7, down from the December mark of 59.1.

## REFLECTIVE SERIES

YOUR UNIT MASONRY ALTERNATIVE
TO GRANITE OR MARBLE



In addition to U.S. total and 2015 forecast figures

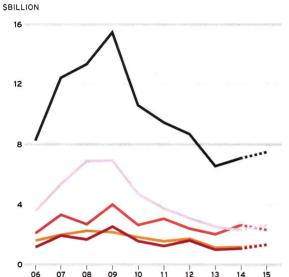
## **MARKET FOCUS**


## **GOVERNMENT BUILDINGS**

Even though the U.S. economy is steadily improving, growth in the public-building sector has been stymied by the fiscal condition of federal, state, and local governments. Only a slight uptick in spending is forecast for 2015.

## **Government-Building Starts by Region**







## The Dodge Index for Government-**Building Construction**

12/2013-12/2014



The index is based on seasonally adjusted data for government-building construction starts. The average dollar value of projects in 2005 serves as the index baseline.

## **Top 5 Design Firms**

Ranked by government-building construction starts 1/2011 through 12/2014

- 1 HOK
- **Skidmore, Owings &** Merrill
- **Heery International**
- **KMD Architects**
- **DLR Group**

## **Top 5 Projects**

Ranked by government-building construction starts 1/2013 through 12/2014

### \$396 MILLION

PROJECT: San Diego Central Courthouse ARCHITECT: Skidmore, Owings & Merrill LOCATION: San Diego

## \$330 million

PROJECT: Mule Creek State Prison Infill Project ARCHITECTS: HOK, Dewberry LOCATION: Ione, CA

## \$317 MILLION

PROJECT: New Los Angeles U.S. Courthouse ARCHITECTS: Skidmore, Owings & Merrill, AECOM **LOCATION: Los Angeles** 

### \$222 MILLION

PROJECT: Las Colinas Detention and Reentry Facility, Phase II **ARCHITECTS: KMD Architects, HMC Architects** 

LOCATION: Santee, CA

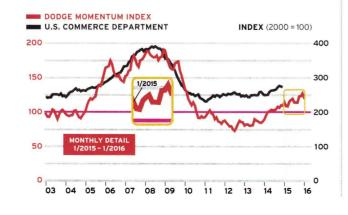
## \$200 MILLION

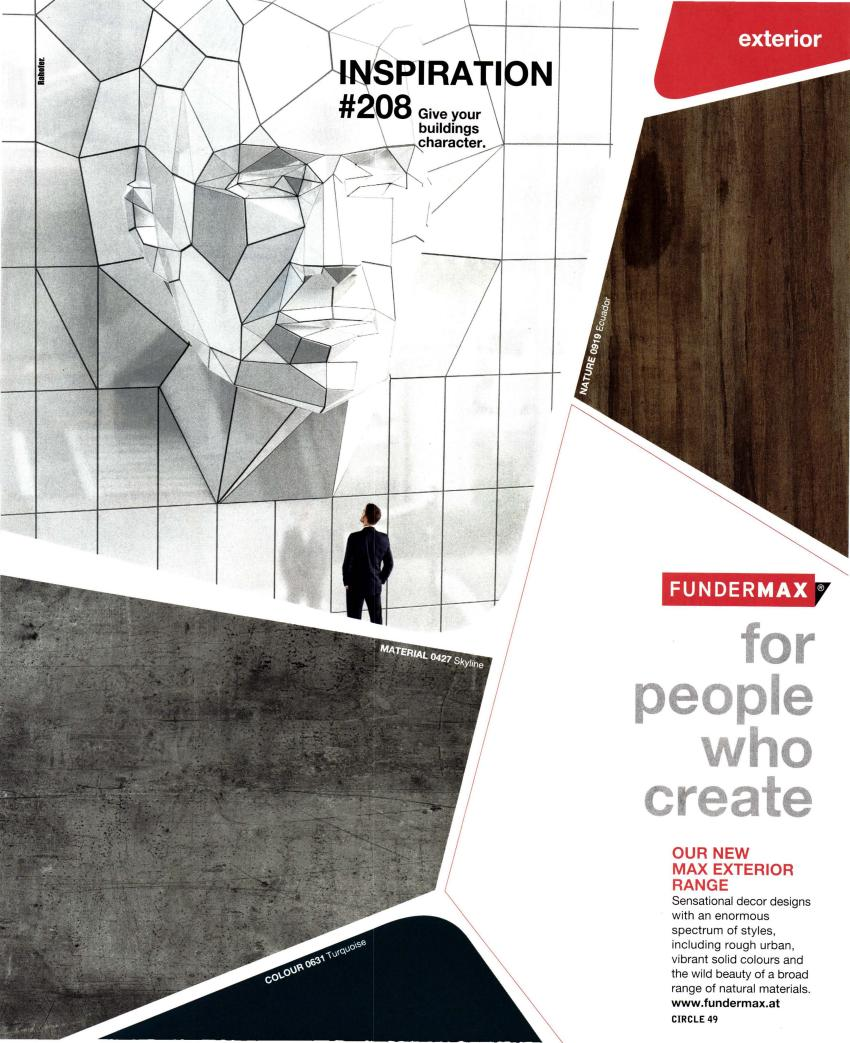
PROJECT: New Stockton Courthouse, Superior Court of California, County of San Joaquin ARCHITECT: NBBJ LOCATION: Stockton, CA

## **MOMENTUM INDEX HESITATES**

In January, the Dodge Momentum Index fell 4.8% to 121.1. Despite the drop. due to a strong end to 2014, the index is still up 5.8% compared to its level 12 months earlier.

The Dodge Momentum Index is a leading indicator of construction spending. The information is derived from first-issued planning reports in the Dodge Data & Analytics Reports database. The data lead the U.S. Commerce Department's nonresidential spending by a full year. In the graph to the right, the index has been shifted forward 12 months to reflect its relationship with the Commerce data







**GUARDIAN SUNGUARD SNX 51/23** 

## No other glass delivers this much light with so little heat.

SunGuard SNX 51/23 from Guardian is a glass industry first — the

Exterior Interior

first product on the market with visible light above 50% and a solar heat gain coefficient below 0.25. Along with low reflectivity and a neutral blue color, it represents a breakthrough combination of light, appearance and solar control that meets increasingly strict energy codes. For complete

performance data — and other ways to Build With Light — visit SunGuardGlass.com. Or call 1-866-GuardSG (482-7374).




ADVANCED ARCHITECTURAL GLASS

BUILD WITH LIGHT



## Subscribers:

## Get **ARCHITECTURAL RECORD** delivered free to your tablet!



Download today. Visit the iTunes App Store or Google Play from your tablet and search "Architectural Record Digital Edition."



## **TERRAZZO** is History!

## Harmonie Park/Paradise Valley • Detroit, Michigan



Hubert Massey
Designer

"I have a deep commitment for rediscovering historical art through the use of Terrazzo. Its rich color and unique variety of surfaces allow me to draw on the richness of the traditional Italian culture, while responding to today's contemporary public art designs."

http://www.hubertmasseymurals.com Photo by Brian Heath




When the specs call for terrazzo, call the person who possesses the right skill, experience, and training – your NTMA contractor



National Terrazzo & Mosaic Association www.NTMA.com 800.323.9736

## GUESS THE ARCHITECT WIN AN IPAD MINI



TAKE A LOOK ON PAGE 39 ► ENTER @ ARCHRECORD.COM

Guess the Architect Contest

FOR COMPLETE RULES AND REGULATIONS GO TO ARCHRECORD.COM


Sponsored by:

PAC-CLAD

PETERSEN ALUMINUM

LIVING TOTO

# HARNESS THE POWER OF WATER



**EcoPower**® harnesses the energy of running water to power itself — that means no electricity is required. It's a simple solution that's good for the planet. That's the TOTO theory of sustainability.

PEOPLE-FIRST INNOVATION

totousa.com | 800-350-TOTO

#### perspective house of the month

IN NORTHERN CALIFORNIA, WILLIAM MCDONOUGH + PARTNERS DESIGNS AN ENERGY-NEUTRAL RESIDENCE ROOTED STRONGLY IN ITS SURROUNDINGS BY DEBORAH SNOONIAN GLENN









Clockwise from top left: a steel pergola floats above a sandstone walkway; clerestories admit daylight without glare; view corridors draw people through the house; redwood siding is stained a custom blue-gray.

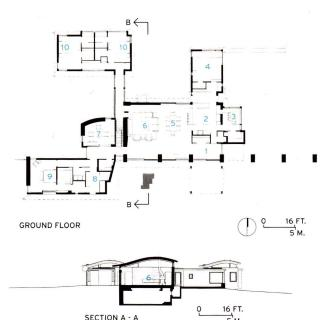
- 1 ENTRANCE
- 2 KITCHEN
- 3 BREAKFAST ROOM
- 4 STUDIO
- 5 DINING ROOM
- 6 LIVING ROOM
- 7 LIBRARY
- 8 MASTER BATH
- 9 MASTER BEDROOM
- 10 BEDROOM

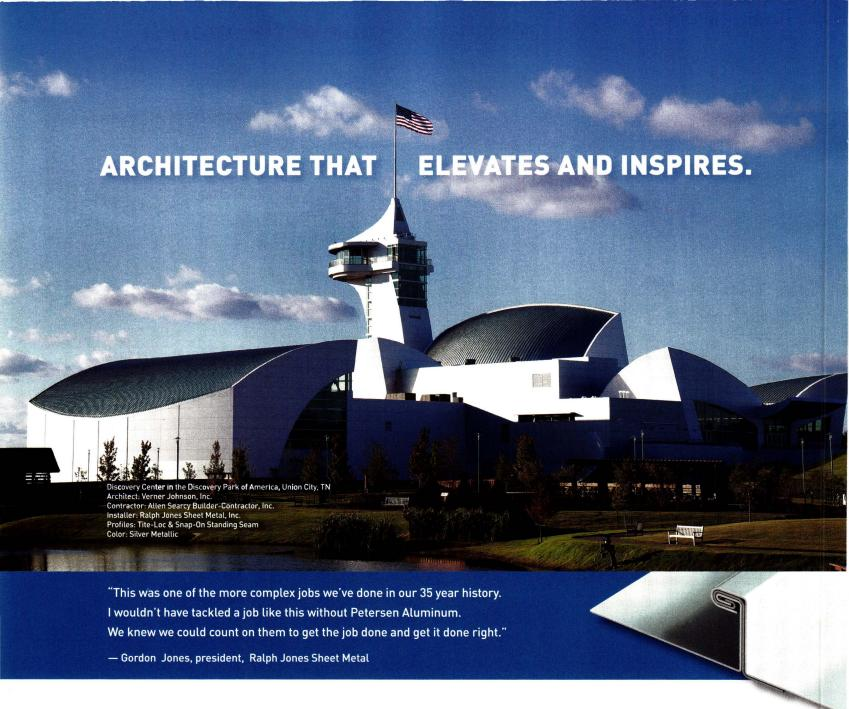
FOR SUSTAINABILITY guru William A. McDonough, FAIA, buildings aren't vampires sucking up natural resources, but regenerative systems that should improve the environment. "The idea of 'getting to zero' for water or energy use is ridiculous. Is that the best we can do?" he says. This ethos, the guiding principle of his design career, is clearly embodied by the Meadow Farm House, completed in 2013 for a family whose values align closely with his own.

The building site, a secluded threeacre perch in northern California, sits close to but not directly overlooking the Pacific Ocean. "You sense the water's presence through the coastal breezes that sweep across the land here in waves," says McDonough. The LEED Platinum project, a collaboration with interior designer Carla Carstens and landscape architect Bernard Trainor + Associates, evolved into an organic farm, with a 6,120-square-foot house and outbuildings nestled in a landscape of orchards, gardens, and native trees.

In form and materials, the house reflects and celebrates its rarefied location. Gently undulating portions of the zinc roof nod to the ocean and help to redirect and slow constant winds. Structural walls of rammed earth were made from site soils—"It's as though a chunk of the earth was lifted straight up from below," says McDonough—while ventilated woodframed walls, clad in reclaimed redwood, let the envelope breathe. Its horizontal low-slung massing and warm, spare interiors complement the dramatic yet serene surroundings.

"This house is in repose, almost supine on the landscape," says McDonough. But the calm belies an essential productivity: solar and PV systems provide nearly all of the house's energy, and extensive graywater recycling and rainwater harvesting fulfill its irrigation needs, a footprint that leaves no dent. ■





## THE EXPRESSIVE CURVING CAPABILITIES OF PAC-CLAD® METAL ROOFING INSPIRED THIS UPLIFTING DESIGN.

Though the forms envisioned for the new centerpiece of the Discovery Park of America were not standard, the use of PAC-CLAD metal roofing materials made for a straight-forward application. PAC-CLAD Tite-Loc and Snap-On Standing Seam panels combine architectural aesthetics with ease-of-use and structural performance, backed by a 20-year non-prorated finish warranty.









WWW.PAC-CLAD.COM | IL: 1 800 PAC CLAD | MD: 1 800 344 1400 | TX: 1 800 441 8661 | GA: 1 800 272 4482 | MN: 1 877 571 2025

# Guess the Architect Contest

**ENTER NOW!** A monthly contest from the editors of RECORD asks you to guess the architect for a building of historical importance.



CLUE: A WELL-KNOWN FOLLOWER OF MIES VEERED TOWARD APOSTASY BY INCORPORATING SEMI-CLASSICAL MOTIFS INTO HIS WORK, AS AT THIS MUSEUM. FORTY YEARS LATER HE EXPANDED THE BUILDING IN A STRAIGHTFORWARD MODERNIST MANNER.



The answer to the February issue's Guess the Architect is **CARLO SCARPA**, who renovated the historic Castelvecchio for a museum in Verona, Italy, from 1957 to 1974. For more details, including the winner, go to architectural record.com.

By entering, you have a chance to win an iPad mini. See the complete rules and entry form online at architectural record.com.



The Electrolux Double Wall Oven is designed for optimal performance and aesthetically pleasing detail: racks move with the touch of a finger, the control panel appears with the wave of a hand and with convection you get consistently even results.

Design your next kitchen with Electrolux appliances.

Get inspired now at ElectroluxAD.com



#### Wizards of Weather

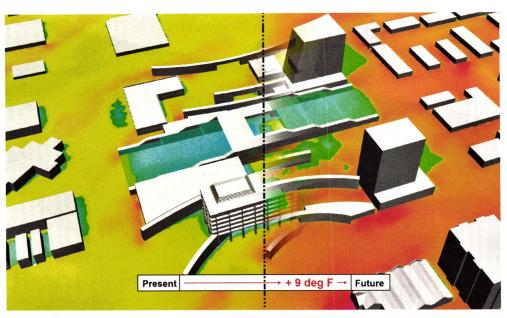
New tools for predicting the effects of climate change promise better-performing and more adaptable buildings.

#### BY PETER FAIRLEY

ARCHITECTS AND engineers must consider a building site's climate to create structures that efficiently keep occupants comfortable. There are, however, basic deficiencies in the weather data that they commonly plug into energy simulations. Some new tools are addressing this data gap—tools that could help buildings to perform as anticipated and gracefully adapt to a changing climate.

A tool expected to be released later this year by the American Society of Heating, RefrigerHis committee's solution: rewrite history. They commissioned a tool from Guelph, Ontario-based Novus Environmental to generate weather data for virtually any 6-squaremile block of territory in the continental U.S. The software uses a weather model, informed by topography and land-use data and calibrated by historic observations, to capture each block's local microclimate.

Another thrust of technology development targets historical data sets' inevitably back-



Arup's WeatherSHIFT results for a proposed development in Mesa, Arizona, show an increase in average temperatures by up to 9 degrees Fahrenheit by the end of the century, resulting in a tenfold increase in heat stress.

ating and Air-Conditioning Engineers (ASHRAE) targets weather data's geographic limits. ASHRAE publishes standard design-year data sets for use in energy modeling. These represent natural variation in temperature, sunshine, and other meteorological conditions observed at weather stations. Most are at airports, where conditions can vary significantly from those found in urban centers just a few miles away. Dru Crawley, building-performance director for design software vendor Bentley Systems and chair of ASHRAE's technical committee for climatic data, says urban heat island effects elevate downtown temperatures 2 to 9 degrees Fahrenheit. As a result, says Crawley, a data set from the closest weather station may "mean absolutely nothing when you get to a particular building site."

ward vision—a growing liability in an era of global climate change. International engineering firm Arup collaborated with climate-data startup Argos Analytics to develop WeatherSHIFT, which Arup uses internally to predict future design-year data sets. Mathematical methods known as morphing superimpose changes predicted by climate modelers on observed weather data.

U.K.-based Arup climate expert Jacob Hacker and academic colleagues pioneered morphing a decade ago, using a climate model to produce future data sets for U.K. weather station sites in 2020, 2050, and 2080. ASHRAE's London-based sister organization, the Chartered Institution of Building Services Engineers (CIBSE), has distributed the morphed data sets and encouraged their use in U.K. projects.

Arup's Hacker and Cole Roberts, a San Francisco-based Arup principal, say WeatherSHIFT offers better morphing algorithms, relies on the latest climate models, can morph data sets from sites worldwide, and shows designers a broad range of climate-adjusted weather under different carbonemissions scenarios.

An innovation from U.K. academics, meanwhile, is offering designers both climate perspective and the site-specificity expected from ASHRAE's software. The Prometheus tool created by Matthew Eames, a research fellow at the University of Exeter's Centre for Energy and the Environment, relies on an artificial weather generator to synthesize both historic and future weather data sets for every location in the U.K.

Eames says U.K. architects and engineers using future-weather data sets are already gaining broad insights about what climate change means for their designs—especially the present and growing threat of overheating in certain structures. The European heat wave of 2003 was considered a 1-in-1,000-year event, says Eames, but the design data sets show that such temperatures could be typical summer conditions by the 2040s.

Forecast data sets enable designers to think ahead. For example, they can oversize mechanical rooms to accommodate a future need for more equipment. "You don't build your building to cope with 2080 now. It's about making sure your building can adapt," says Eames.

Arup's Roberts says North American designers and clients are a step behind the U.K.'s, but he sees interest growing. He describes an eye-opening climate risk assessment that Arup recently completed for a client with a large real-estate portfolio in California. Weather-SHIFT predicted a 7-degree-Fahrenheit rise in average summer temperatures at the end of the century, which energy modeling showed would challenge naturally ventilated buildings. Often viewed as more resilient since they eschew mechanical systems, naturally ventilated buildings are also the most closely designed for the historical climate, explains Roberts. "As climate shifts even a few degrees, those buildings will suffer more," he says.

Roberts's hope is that anticipating future weather will become "a default for how work is being done on every project globally." He proposes one way to entice clients to buy in: convincing LEED and other green buildingrating systems to award points for testing designs against predicted weather. He is also looking for partners to help make Weather-SHIFT available beyond Arup.

Journalist Peter Fairley covers energy and its environmental implications.

## FACADES

INSPIRED BY

# NATURE

CAPTURED WITH DRI-DESIGN





616.355.2970 | dri-design.com

Dri-Design panels made with VMZINC® make it easy to capture nature's beauty, even in the city. Our three lines — QUATRZ-ZINC, ANTHRA-ZINC and the subtle shades of PIGMENTO — pull from the distinctive tones and textures of nature. Dri-Design with VMZINC® creates a stunning visual experience that's easy to install.

Visit us at the AIA National Convention in Atlanta, GA May 14-16, 2015 – booth # 3259

- No sealants, gaskets or butyl tape means no streaking and no maintenance for owners.
- Not laminated or a composite material, so panels will never delaminate.
- At Dri-Design, we have a strict policy of recycling and creating products that the world can live with.
- Fully tested to exceed ASTM standards and the latest AAMA 508-07.
- Available in a variety of materials and colors.

Regent Park Aquatic Centre - Toronto, Canada Architect: MacLennan Jaunkalns Miller Architects



# THE NEW PPG PAINTS™ COMING SOON, ONE NATIONAL STORES NETWORK

The **PPG PITTSBURGH PAINTS®**, **PPG PORTER PAINTS®** and **GLIDDEN PROFESSIONAL®** Stores are being combined to form the new **PPG PAINTS™**. As a national network of *PPG Paints* Stores, we will serve you better with a broad assortment of *PPG Paints* products, more locations, industry expertise and consistent service coast-to-coast; all from PPG, the global coatings leader.

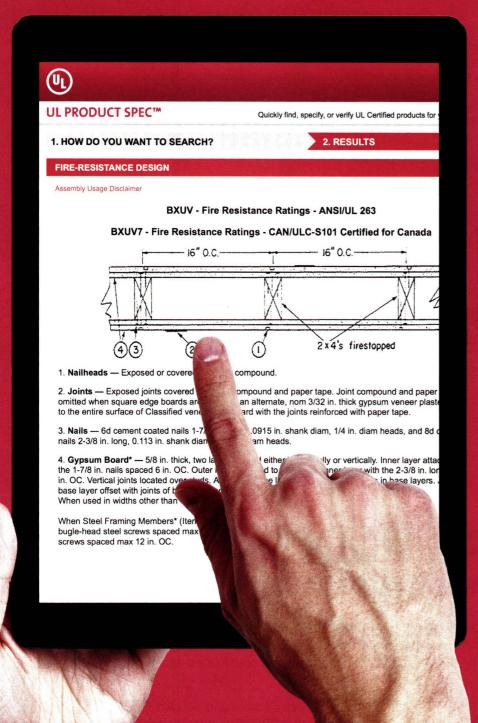
In addition to the stores network, *PPG Paints, PPG Pittsburgh Paints, PPG Porter Paints* and *Glidden Professional* and other PPG brands are available in over 5,000 retail partners nationwide. **Please visit PPGAC.com/trade for locations near you.** 

#### Because Every Job Matters®

© 2014 PPG Industries, Inc. PPG Paints is a trademark of PPG Industries Ohio, Inc. PPG Pittsburgh Paints, PPG Porter Paints and Glidden Professional are registered trademarks of PPG Architectural Coatings, Inc.



# **UL PRODUCT SPEC™**



# The fastest way to verify it's UL certified.

Put an incredible storehouse of information at your fingertips. With thousands of UL Certified products, systems or assemblies—plus compliance and specification information and evaluation reports—UL Product Spec gives you everything you need to verify quickly and easily. Search by:

- Master Format Number
- Installation Code—including Green Codes
- · Products, Systems or Assemblies
- Product Type

So whether you're on your computer, phone or tablet, a better way to verify is in your hands.

UL Product Spec. It's all there. All certified.

FREE—TRY IT NOW!

UL.COM/PRODUCTSPEC






#### **Space Oddities**

Bittertang cultivates an architecture that is anything but normal

BY ANNA FIXSEN



IT WOULD be a flagrant understatement to say that Bittertang builds. More accurately, they inflate, stuff, and smother. The resulting hallucinatory environments resemble a delightful cross between a gastroenterologist's dream and a petting zoo. Oddness aside, Bittertang is pushing the conventions of architecture by creating forms that are at once tectonic, pliable, corporeal, and damn good fun.

"Everyone talks about immersive spaces and a sensorial, visceral approach to architecture, but it's not literal enough," says Antonio Torres, 33, one of the two founders. "We are interested in getting architecture to be interactive and tactile," adds his partner, Michael Loverich, 36.

The firm (they prefer to call it a "farm") is run between New York and Guadalajara, Mexico, where Loverich and Torres respectively reside. They met in 2004 at UCLA, where they both received their M.Arch degrees, and later became roommates in New York City.

The duo was fascinated by the mood of different spaces and the puzzle of making structure from soft materials. They began messing around with digital modeling and making mutant stuffed animals to test their hypotheses. While they both worked at "normal" firms—Loverich at Reiser-Umemoto; Torres at Johnston Marklee—the financial collapse in 2008 got them thinking seriously about turning these experiments into a business. "We felt like we were breeding creatures," says Loverich. Torres recalls musing, "Maybe it's not a firm, but something else." Their farm was born.

Bittertang, the brainchild of Antonio Torres and Michael Loverich (top), smothered the interior of a Michael Bastian store with beeswax (above) and draped an outdoor amphitheater with hay sausages (below).





piñata is now on view at the Graham Foundation in Chicago in an exhibition of young designers called *Treatise*: Why Write Alone.

Bittertang began to experiment with other materials including inflatables, wax, and organic matter. For a pop-up store for menswear-designer Michael Bastian in 2013, they transformed two shipping containers inside a pier shed along Manhattan's West Side Highway into an *American Gothic*-esque space, the walls covered in beeswax and the exterior concealed in a haystack. "They approach spaces in a different way from most people. It's more a mood for them," says Bastian.

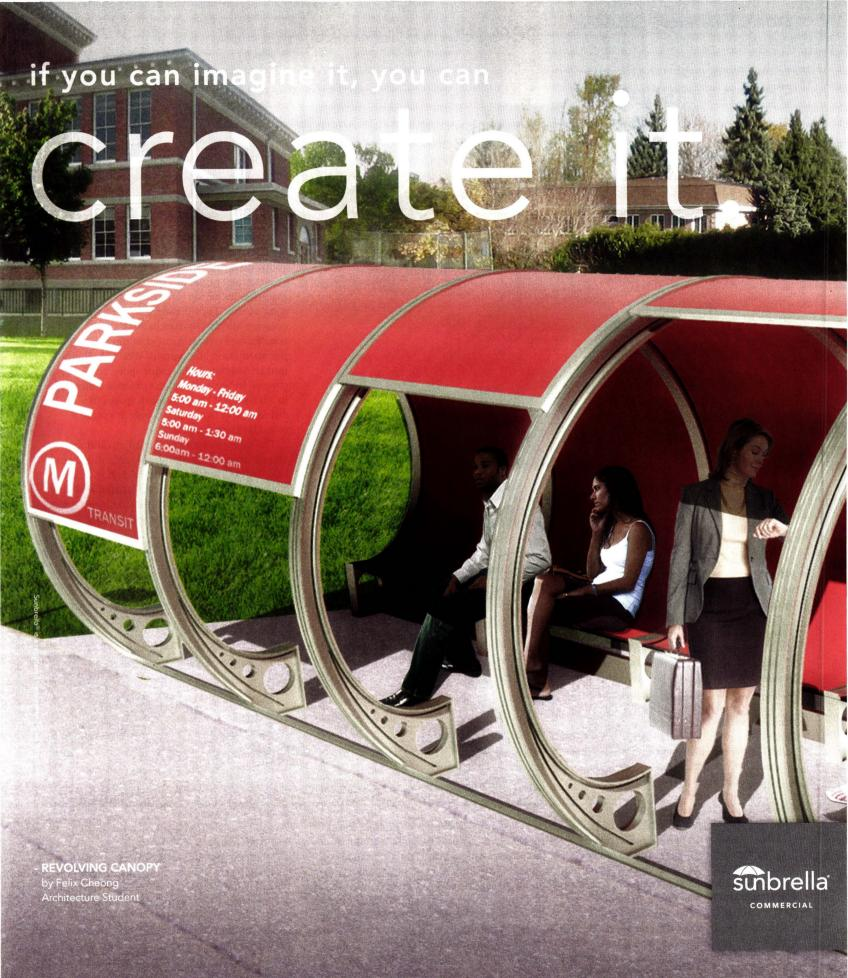
The hay concept extended to an outdoor amphitheater they completed last summer in Lake Forest, Illinois. *Buru Buru*, as it is called, consists of a mesh membrane stuffed with hay supported by a steel frame, so that it resembles a teepee made of bratwurst. If left long



In 2010, the two entered the competition for the Architectural League's Prize for Young Architects. At this point, their portfolio consisted of the plush toys, an aquaponics project, and a garden. "We were like, 'Oh my gosh, we have nothing,' so we decided to put all of our ideas together," says Loverich. They won the prize with a proposal to design *Romulus and Remus*, a womb-like "succulent piñata," covered in undulating green fringe with a candy interior, festooned with small pink fetal forms. The

enough, the pavilion would eventually degrade into compost.

When not preparing Bittertang works, Loverich teaches at the University of Pennsylvania, and Torres at the Monterrey Institute of Technology; both work on comparatively staid residential commissions. "We'd like to merge the experimental projects with traditional work to see how those can be bred," says Torres, but "we still haven't found a crazy client who wants to go all out."



If you can dream it, invent it or sketch it, we can help you bring it to life. With the versatility of Sunbrella® fabrics, there are endless ways to take shade structures to a whole new level. To get the help you need, go to **trade.sunbrella.com/build** 

#### perspective **exhibition**

#### It's a Big BIG World

A show documents Bjarke Ingels Group's rise.

#### BY AMANDA KOLSON HURLEY

How To account for the unstoppable rise of Bjarke Ingels? In late January, the Danish architect launched *Hot to Cold*, a new exhibition of his firm's work (through August 30), at Washington, D.C.'s National Building Museum. Tousle-haired but dressed for Washington in a sober suit, Ingels led journalists on a fast-paced tour of the show, stopping briefly to point to a torqued tower or looping ramp as cameras snapped away. Videographers and photographers flitted around him, including one making a documentary about the Bjarke Ingels Group (BIG). But it would be a mistake to chalk the to-do up to starchitecture alone.

Ingels is without doubt the best communicator in architecture today. Many architects write themselves into a theoretical corner, but Ingels uses the language of comics and movies to appeal to an ever-wider audience. This spirit of populism, unusual in architecture's upper ranks, pervades his work. In his comicbook manifesto Yes Is More (2009), Ingels claimed that his superpower was consensus-building, the ability to get everyone to say yes. Right now, the yeses he wants are from the boards reviewing his master plan proposal for the Smithsonian Institution,

clearly one reason he has chosen to showcase his work at a museum in D.C.

Hot to Cold takes us on an odyssey of BIG's work, from the deserts of Qatar to the ski slopes of Finland. Rather than use cramped side galleries, the models float in the museum's vast Great Hall, suspended along the second-floor balconies—one of the building's best features. It was an inspired choice.

Visitors can stroll the balconies or look up from below to see the color-coded undersides of the model bases that circle the hall in a gradient from red to blue. Some architecture shows never really spring into three dimensions; *Hot to Cold* does. Even so, the models get a bit lost in the cavernous space.

Climate is the organizing principle of the exhibition and the 700-page catalogue, designed as a flippable, hot-to-cold rainbow by Sagmeister & Walsh. Wherever in the world BIG goes, Ingels explains, the firm strives to create buildings that are sustain-

able by virtue of their design and not through mechanical add-ons. Ingels—who wrote all the text—calls this approach "engineering without engines" in a nod to Bernard Rudofsky. Wresting 60 very different projects into an overarching theme isn't easy, but engineering without engines works most of the time. When it doesn't, you've got to give Ingels credit for trying. (A condo in the Bahamas, where each unit has its own pool, is "a local vernacular of hedonistic modernism"? Well—okay.)


So what does *Hot to Cold* tell us about the BIG oeuvre? First, that not much of it has been built. (I reached page 82 of the book before seeing a project either finished or under con-



Models float in the National Building Museum's vast Great Hall, suspended along the second-floor balconies.

struction.) Second, that the firm has a few regular moves in its repertoire: spirals, twists, peeled-up corners, and mountain massing. BIG has made the last of these distinctively its own, but you can catch glimpses elsewhere of OMA (where Ingels used to work), Steven Holl, Diller Scofidio + Renfro, and Studio Gang. What really stands out, though, is the simplicity and clarity of Ingels's concepts. It's why he is so good at aha moments. He gets us to say yes.

After the tour, Ingels—who originally wanted to be a cartoonist—told me that he instructs his staff to send him graphic narratives about their ongoing work. It is process and outcome at the same time. Hot to Cold spills over into one of the museum's galleries, where visitors can watch skillfully made short films about life inside Copenhagen's 8 House and the Danish Maritime Museum. Soon, more of BIG's projects will be realized, and you can bet Ingels will hire more film crews to document them—and that they will make great stories.




### Now, you can **imagine** it and **submit** it.

For the third year, Sunbrella® has partnered with Architizer for the Future of Shade competition. Enter by April 10th for a chance to win \$10,000. Learn more at futureofshade.com



### Power. USB. Wire Management. And more!

Let our grommet work for you! EDP/V2 adds function to your workspace. A highly versatile grommet set and FOUR cap options. Integrated Power, USB Charging, and new Wire Management each offer a unique upgrade. Slotted tabs on the liner allow multiple cables to pass through. The cap locks them in place, keeping plugs accessible on the surface. Optional Wire Wrap system below controls excess cabling, and an optional Locking Anchor Loop System secures laptops and other valuables. Glossy Black or White finishes available.



#### **Available Options**





CIRCLE 37

#### perspective books

The Death of Drawing: Architecture in the Age of Simulation, by David Ross Scheer. Routledge, August 2014, 258 pages, \$40.

Reviewed by Sophia A. Gruzdys

#### IN THE DEATH OF DRAWING.

David Ross Scheer, an architect and teacher specializing in digital technologies, lays out the contemporary practices of design that have pushed aside architectural drawing as the dominant means of architectural expression.

The author crafts his sentences precisely, illustrating ideas that explain concepts clearly. If one wants to know what is going on in

the profession and schools of architecture, this book is a must read.

As a professor of architecture who teaches drawing, I was fascinated by this contemporary analysis of the act of creating. Scheer argues that architecture for the past 500 years has followed Alberti's paradigm of draw-

ing's being distinct from building. The architect's domain lies in theory, and the why of architecture is more important than the how. As a result, the craft of drawing has served as the link between idea and the physical aspects of building.

Drawing connects architectural ideas to the representation of mental images by which we perceive reality. Scheer provides an engaging discussion of these points, but emphasizes the ambiguity involved in representation. He argues that drawings increasingly need to function as instruments of construction, because computational technology eliminates ambiguity and "collapses the distance" between reality and representation. Building information is packed into data, and simulations quickly and accurately manage information.

Scheer further argues that the creation of form now follows geometries native to the computer and therefore is no longer a product of the act of representation. In the profession, BIM has made the design process transparent and accessible to architects and builders alike, challenging architects' role as leaders. Design team members manage the production of information, putting an emphasis on collaboration. A new dynamic is at work.

So why continue to teach drawing? One reason is that the almost seamless relationship between eye, brain, and hand helps establish the body as "the center of

THE **DEATH** OF

DRAWING

experience," says Scheer.

While Scheer admits his love of drawing was an important reason he studied architecture, he proclaims that the future is brighter for young architects who can design within the new paradigm of digital technology. Citing Frank Gehry's 8 Spruce

Street tower in New York, he notes that Gehry's firm parametrically adjusted the facade so it embodied the design idea, rather than let it result simply as an outcome of a computational process.

Scheer says we need to understand the myriad tools available to us, but be smart enough to lead with design rather than performance. Architects need to talk back to BIM and preside over the course of design. We need to ask the hard questions: What is design today? Is it more than performance and information? Drawing remains the key to synthesizing the vision of an architectural idea concisely.

Sophia A. Gruzdys is an architect and director of Catholic University's Rome program, and also teaches design at the University of Southern California's Barcelona program.



# SlenderWall is ASTM Cl363 hot box tested and meets all IECC /ASHREA energy conservation code requirements. Is Yours?



#### A complete building panel, inside and out. All the benefits of traditional precast at 1/3 the weight.

Ready for drywall, integrated heavy-duty G90 galvanized steel stud framing equals fewer on-site trades and faster construction schedules

IECC 2012 code-compliant, factory-installed closed-cell foam continuous insulation, resulting in a .047 U-Factor

Stainless steel fasteners

Outboard-of-floor edge mounting creates "bonus" square footage



A vast array of Class "A" finishes, colors and textures

28lbs. per sq. ft., 2" thick concrete, is 66% lighter than traditional precast, allowing for lower structural and foundation costs

Molecularly-bound high-tech fiber reinforcement, wind-load tested to 226 mph

Optional factory-installed windows

Optional H<sup>2</sup>Out pressure-equalized in-the-joint rainscreen



## Maximum Performance.

## Endless Design Possibilities.

#### ENERGY Select

With Energy Select™ Low-e Glass from AGC, you don't have to sacrifice your design vision in order to meet code.

The Energy Select product family includes a wide range of neutral and reflective low-e coated products, making it easier to get the look you want and still meet code—no matter the region's energy requirements.



#### perspective books

B is for Bauhaus, Y is for YouTube: Designing the Modern World from A to Z, by Deyan Sudjic. Rizzoli ex libris, February 2015, 488 pages, \$25.

Reviewed by Aleksandr Bierig

THIS BOOK begins, somewhat unpromisingly, with the author's disavowing the format he has chosen. About eight years ago, around the time he became the director of London's Design Museum, Deyan Sudjic agreed to write two books—The Language of Things (published in 2008), and this one, initially conceived as a "massive 250,000-word conventional dictionary of design." The task seemed daunting, and Sudjic had not made much progress when his publisher relieved him of the problem—in the age of Wikipedia, people had stopped buying dictionaries. He could keep his advance, but he might want to think of another project.

In the end, Sudjic kept the format of the

B is for Bauhaus.

Y is for YouTube

for Critical Design D is

F is for Fashion F is for

J is for Jim Nature J is

Kitchen K is for Krier L

Manifesto M is for Mus

National Identity O is for

Post Modern Q is for Q

S is for Sottsass T is fo Utzon V is for Vienna W

for Youtube Z is for Zip

Modern World from A to Z

Deyan Sudjic

Designing the

**Grand Theft Auto H is** 

dictionary but got rid of everything else. Dictionaries, of course, are large, all-encompassing volumes that convey information dispassionately. In contrast, this is a small book reflecting one man's preferences. And while true to its title (the book is organized alphabetically), the topics are scattered, skipping willfully to whatever strikes Sudjic's fancy. This occurs even within entries: "B is for Blueprint" begins as a reflection on Sujdic's role in founding the magazine of that name, but there is sadly little about the magazine, or

print publications more broadly. Instead, he composes a 10-page paean to British architect David Chipperfield, who was featured on the cover of *Blueprint* as a young practitioner.

Like many entries here, the story about Chipperfield is part personal and part professional—he recalls first meeting the architect, picks out a few notable projects, and delivers a judgment that is amiable, equivocal, and polite. The same goes for his sections on other architects and designers, of which there are many—Ron Arad, Rem Koolhaas, Philippe Starck, Zaha Hadid. Much of the book follows suit as a history of personalities. These stories have the casual tone of someone telling you about his friend, except Sudjic's friend is listening in on the story too, so he isn't about to say anything controversial or damning.

Other personal anecdotes, however, make up some of the best entries. The opening essay, "A is for Authentic," explores the author's preferences in jackets and radios in an honest, unassuming way. He doesn't quite unravel the complexity of the cat-and-mouse game between the authenticity of "un-designed" objects and the designers who chase after such effortlessness, but it is interesting enough to consider the beguiling problem of the authentic, and hear about his idiosyncratic tastes. Another entry, "N is for National Identity," is a poignant meditation on growing up as the child of Yugoslavian immigrants in 1960s Britain, speaking his parents' native "Serbo-Croat" at home while learning the Queen's English from the BBC. Sudjic returned to a much-changed Belgrade in 2007 after a 25-year absence, prompting thoughts on how architecture is so often used to set a certain hopeful social vision into stone, steel, and glass. As solid as those materials might seem, humans often prove their fragility in the face of conflict, with buildings becoming so many ruins and reminders of


what might have been.

Regrettably, such ruminations are a small part of this "A to Z" compilation. Still other entries try to stay current by addressing topics like YouTube. These essays are, unfortunately, exactly what one might expect from a 62-year-old man discussing video games and the Internet. His discussion of Grand Theft Auto, for instance, basically ignores its violence and misogyny, and sees "the most elaborate train set in the world." And then, a few pages later, one finds thinly researched reviews of canoni-

cal design heroes such as Pierre Chareau, Jean Prouvé, and William Morris.

The problem with this book stems from its subtitle, Designing the Modern World: Sudjic never decides what world he wants to tell us about. Is it our modern, globalized, digital world? Is it the Modern world imagined at the Bauhaus? Is it his personal experiences in the historical crucible of the 20th century? Placing them next to one another seems provocative-and that was undoubtedly his goal-but these kinds of discontinuities are everywhere today: on our computers, in our politics, in our built environment. The alphabetical format gives Sudjic license to try and follow the disjointed paths of the contemporary world, but it doesn't do much to help us make sense of them. ■

Aleksandr Bierig is a Ph.D. student at Harvard's Graduate School of Design and a former editorial assistant at ARCHITECTURAL RECORD.



## ENERGYSelect

#### A New Look for Triple-Silver Performance

Energy Select™ 28 features an exclusive triple-silver coating that produces a more neutral, bluer appearance to the building envelope while also delivering maximum energy efficiency and comfort. Its 0.28 SHGC combined with a 63% visible light transmission and light-to-solar-gain of 2.21 provides impressive solar control to meet even the most stringent energy code requirements in North America.

AGC takes this new triple-silver coating to an even higher level of performance and visual appeal when added to an array of tinted substrates. Visit us.agc.com or contact us at info@us.agc.com.

Architectural | Interior | Residential | Fire-Rated



BEYOND GLASS"

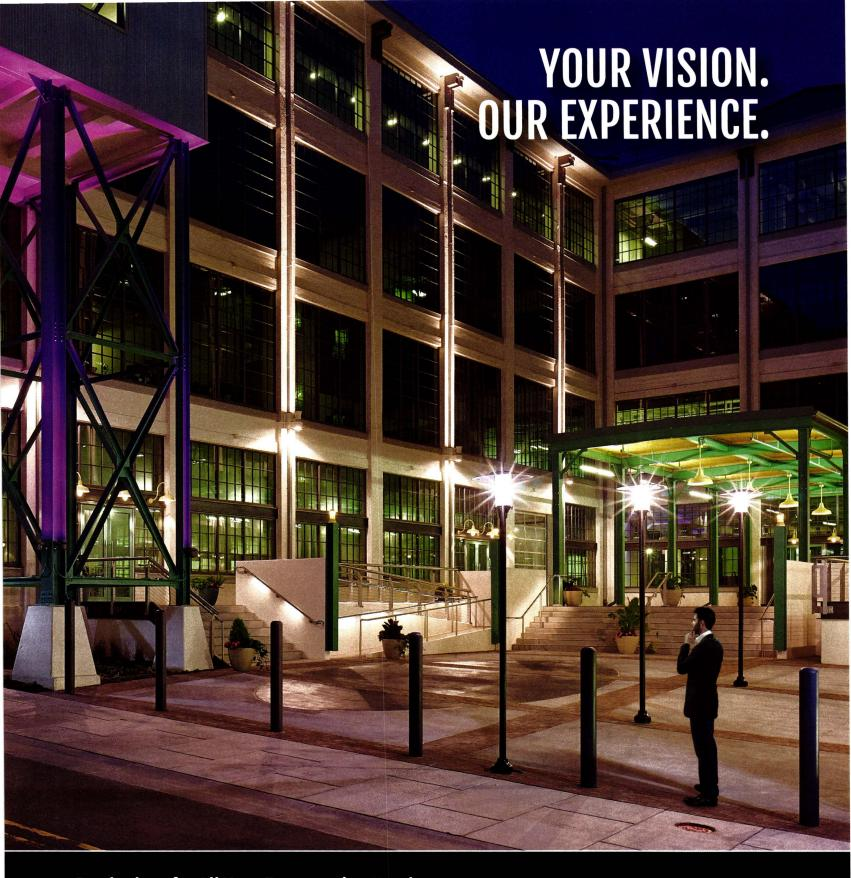


#### fibreC facade

| Sustainable glassfibre reinforced concrete | Large format panels and formed elements | Individual colors, sizes and forms | Unique, honest character of material

Distributed by fibreC North America 1-877-740-0303 (toll free) | Email: usa@fibreC.com www.fibreC.us





#### Fresh Ideas for All Your Fenestration Needs.

On-going innovation enables Graham Architectural Products to continually meet the evolving needs of the window industry. From our ADA compliant solutions to our authentic-looking, extruded aluminum steel-replication windows that have met strict historic requirements, our insight and experience deliver unmatched reliability, quality and performance...and have done so for more than 40 years.

Learn more about GAP's extruded aluminum steel-replication windows and other fresh ideas at grahamwindows.com/ideas.



grahamwindows.com 800-755-6274

Architectural Windows

Window Wall

Curtain Wall Doors

CIRCLE 30



#### products contract furnishings

#### **Urban Outfitters**

Commercial interiors get more playful, practical, and polished thanks to edgy and slick furnishings, from foam seating to vibrant flooring.

By Sheila Kim

#### Against the Grain

Mannington Commercial has stepped into the carpet-plank arena with an 18" x 36' series called Against the Grain. As its name hints, the textures and colorations on the tiles evoke roughhewn and reclaimedwood grain patterns. Four space-dyed nylon styles are offered in a palette of 15 colorways and are designed to be mixed, matched, and turned.

mannington.com

CIRCLE 200





#### **Fortina**

Using hardwood slats to build architectural elements may not be an option due to weight or cost. But B+N Industries has developed a system that replicates them, using aluminum covered in a non-PVC surface. Reducing weight, waste, and cost, it can be used as walls, ceilings, screens, handrails, and more, in both interior and exterior environments. bnind.com circle 201



#### Mitesco

CIRCLE 202

Architect Michele De Lucchi designed this simple acoustic panel for Snowsound that can be mounted on walls or floor stands, hung from ceilings, or left leaning. Measuring 17" x 63" x 1½" thick, they are composed of 100% recyclable polyester that absorbs mid- and low-range frequencies.



#### Zetacoustic

Carnegie has expanded its acoustic sheer textiles to offer styles that mimic natural fibers. One of two additions, Zetacoustic utilizes a nearly invisible sound-absorbing yarn to deliver NRC ratings comparable to those of velvet and felt. Usable as space dividers and drapery, it comes in 17 colors.

carnegiefabrics.com cIRCLE 203

#### BuzziPicNic

Ideal for offices where work, free time, and collaboration overlap, BuzziSpace's indoor picnic table provides a whimsical, multipurpose perching spot. Regular-, counter-, or dualheight versions are offered in various sizes in ash, oak, or plywood. Integrated cable entry points and matching benches are optional.

buzzispace.com circle 204

#### products contract furnishings


#### Sliding Doors

Carvart's sliding doors feature a clean aesthetic using minimalist exposed or recessed hardware ranging from telescopic followers to tracks. Framed or frameless, the door glass can be specified in different opacities, textures, and hues, and combined with wood details. A soft-close mechanism completes the system. <code>carvart.com circle 205</code>



#### Shimoda Shapes

Injecting playfulness into workplaces, education facilities, and hospitality settings, this coatedfoam furniture line was designed by architect Joey Shimoda for Trendway. It includes both standalone and modular pieces such as the terrier-shaped Phoebe and mountainous Super Lounge



#### Matuto

Bold and bright colors not typically seen in vinyl tiles mingle with neutral and earthy palettes in Mohawk Group's newest design for its Global Entry Collection of resilient flooring. The 12" x 24" tiles are topped with a high-performance wax-free, ceramic-enhanced urethane coating. mohawkgroup.com CIRCLE 206



#### Overlay/Underlay

This new Wolf-Gordon
Type II wallcovering
series is the work of
artist and designer
Kevin Walz. The five
patterns, which read
like layers of abstract
silhouettes, utilize
translucent inks to
evoke the effect of
paint seeping through
canvas from the other
side. wolfgordon.com
CIRCLE 208

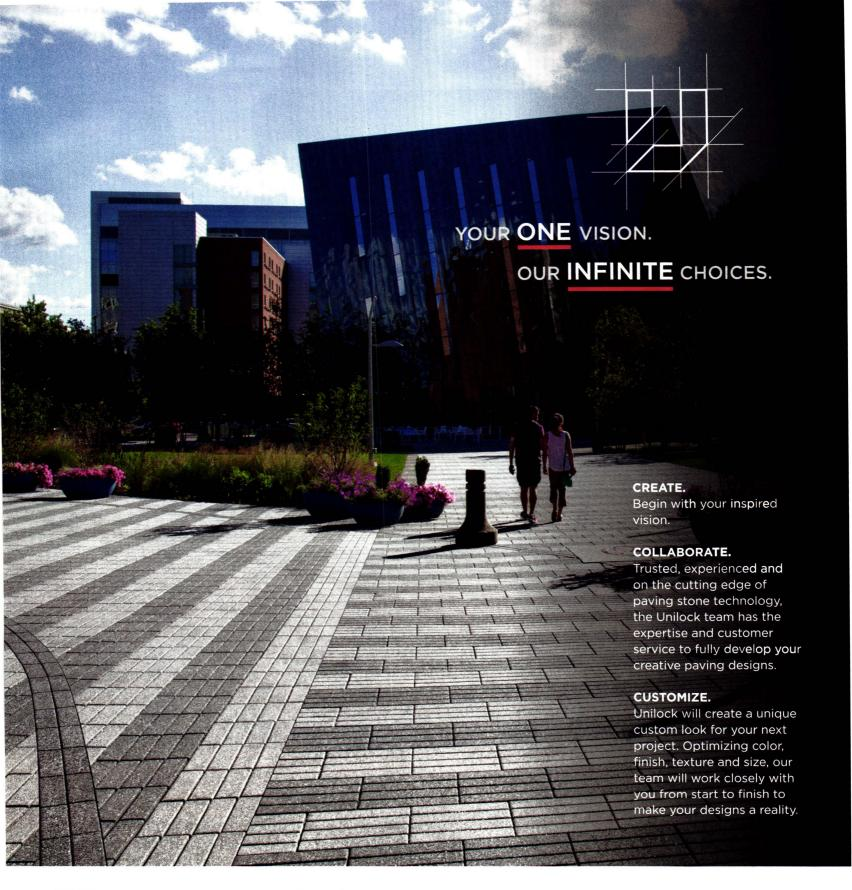


# (American Caracita Ca

#### Whiteboard Films

An alternative to dry/erase paint and writable glass, 3M's flexible films offer a speedy option to transform nearly any type of surface into a whiteboard. Engineered to prevent ghosting, the films are easily removable if a space's functions change.


3m.com CIRCLE 207



PROJECT: Museum of Contemporary Art & Uptown Alleyway. Cleveland, Ohio.

**DESIGN:** James Corner Field Operations / Riverstone Company / McKnight & Associates **PRODUCT:** Promenade™ Plank Paver with Series 3000\* finish. Permeable installation.





# 19 years of vegetated roof experience... brought to life in one app.

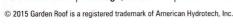
American Hydrotech introduces the Garden Roof® Planning Guide iPad® app - a first-of-its-kind digital brochure that helps design professionals take a vegetated roof from initial concept to completion.

Packed with photography, technical information and videos, design professionals can explore assembly options and components, growing media and vegetation, and learn about topics such as design considerations, economic and sustainable benefits, installation and maintenance, and much more.





Download your copy today at hydrotechusa.com/GRPG

American Hydrotech, Inc. 303 East Ohio | Chicago, IL 60611 | 800.877.6125 | www.hydrotechusa.com









# OPEN BOOK

Two libraries in remote locations on different continents demonstrate the impact of small projects on communities in need. Both buildings contribute to the civic realm and create spaces that encourage users to engage with the architecture—and have fun.

BY CLIFFORD A. PEARSON


#### The Pinch Yunnan Province, China Olivier Ottevaere & John Lin

**DEVASTATED BY** a major earthquake in September 2012, the Chinese village of Shuanghe in the southwestern province of Yunnan suffered neglect and then misguided governmental attention. After living in tents for up to 12 months following the disaster, residents were moved into mostly poured-in-place concrete houses, charmless structures that eschewed the region's traditional mud-brick-and-timber-roof architecture. Realizing that the new village lacked much in the way of social spaces, the government built a large public plaza, but made it a barren concrete surface with nary a tree or a bench to soften its impact.

Olivier Ottevaere and John Lin, professors at the University of Hong Kong who had studied together at Cooper Union in New York, came to Shuanghe at the request of Habitat for Humanity China, which has been active in Yunnan since 2002. On their first visit, Ottevaere and Lin spoke with

WELCOME ADDITION The architects used an existing public plaza and retaining wall as key elements in their design (above). While most new construction in the rebuilt village relies on concrete, the Pinch shows the continuing relevance of the area's traditional wood architecture (opposite, top). The peaked roof echoes the form of nearby mountains (opposite, bottom).







STORY TIME A system of 17 trusses assembled on-site supports the double-curved roof; V-shaped extensions of the trusses support bookshelves that run the length of the space (opposite and above). Standard wood benches and stools, found in most rural Chinese schools, serve as the only furniture. Translucent polycarbonate panels bring daylight into the interior.

villagers and learned of the need for a library. They also realized that the soulless plaza offered an opportunity: a free site with a 13-foot-high retaining wall that could serve as part of the library structure and reduce the cost of construction. "We're always asking ourselves, 'What's the minimum we can do?'" says Lin, who worked on this project separately from his on-going collaborations with Joshua Bolchover and their firm Rural Urban Framework (RECORD, Design Vanguard, December 2013). "The minimum here was to use what existed—the retaining wall and the plaza—and just put a roof on it," explains Lin.

In the spirit of making the most out of a little, the roof serves multiple functions—enclosing the building's one large interior space, bridging the drop in elevation from a road above the site to the public plaza, and providing village kids with a wood-decked surface they can play on and slide down. Ottevaere and Lin designed the roof's supporting structure as a series of 17 exposed timber trusses, each one shaped differently so that together they define a sharply pitched, double-curved surface.

An aluminum waterproofing layer and timber decking rest on the trusses to form the roof. Inside the library, the trusses extend down toward—but don't touch—the floor to support floating bookshelves that run the length of the space. Perimeter walls and doors are made of translucent


panels of polycarbonate, which bring in plenty of diffuse daylight and provide views to the plaza.

The architects approached the project, which they call The Pinch, as a way of connecting with the region's history of wood construction and demonstrating the material's future potential. They collaborated with a local timber manufacturer, which cut the wood members and shipped them to the site where they were assembled into trusses. They also engaged local carpenters, who are now working with them on other projects, including a viewing platform dubbed The Warp and a third one that will combine wood and poured concrete. "We want to show that timber structures could be safe" in high seismic zones in China, "and could engage the participation and pride of the local community," states Lin.

Ottevaere and Lin worked pro-bono and assembled all the funding for the project (\$21,000), with support from the University of Hong Kong and a Knowledge Exchange Project grant from the university, along with funding from the local government and donations of labor from the timber factory. Most of the structure was built in the fall of 2013 and final work on the interior was done in the spring of 2014.

Driving the entire project, from design through construction, was "a spirit of experimentation," says Lin, and a belief that new ways of thinking can revive local crafts and building traditions in rural China.






# Library of Muyinga Muyinga, Burundi

#### BC architects & studies

THE FIRST phase of a school for deaf children, the 1,500-squarefoot Library of Muyinga, in northeast Burundi, combines inexpensive local materials with a modern approach to design. "It's an architecture of low resources," says Laurens Bekemans, who with partners Wes Degreef, Nicolas Coeckelberghs, and Ken De Cooman started the Brusselsbased BC architects & studies (BC-AS) in 2011 as they were all graduating from architecture school. The firm offers both design and research (the "studies" part of its name) in order to find solutions appropriate to particular climates and cultures. It is now working on projects in Morocco, Ethiopia, Niger, and Belgium, in addition to Burundi.


Shortly after it started, BC-AS caught the attention of a Belgian nongovernmental organization (NGO) now called EDUCANS, which focuses on educational projects in developing countries and was doing work with a Burundian NGO named ODEDIM. The nonprofit groups invited the firm to visit Muyinga and, as recent graduates, the young architects had the luxury of spending two months in Burundi, researching the local culture and traditions of building. This led them to use compressed-earth blocks (CEBs), a material that was popularized in the 1980s by foreign organizations



in Africa but that had been mostly forgotten in recent years. To make the CEBs, the architects could use local labor and soil from the site, which reduced costs and provided employment and new skills for residents of the area. In a stroke of luck, the project team found a pair of old CEB machines in a cellar near the site and put them to use.

Instead of specifying corrugated iron, which must be brought in from afar, BC-AS used locally baked clay tiles for the roof. Since clay tiles are heavy, the architects placed CEB columns 4 feet, 4 inches apart, and used another native material-eucalyptus wood-for roof beams. Capitalizing on the local craft of sisal rope weaving, the architects applied it to a new purpose: creating a large hammock suspended in a double-height space that would provide a place for children

- CLASSROOMS, SANITARY **BLOCK** (PHASE 2)
- 3 CLASSROOMS, DINING, KITCHEN (PHASE 3)
- 4 WORKSHOP, CLASSROOMS (PHASE 4)




LOCAL HERO Using soil from the site for compressed-earth blocks, and local stones for mortarless walls helps anchor the 1,500-square-foot building to its physical and cultural context (opposite). Square spaces between the blocks aid natural ventilation in the library and the porch overlooking a courtyard (above). Wood shutters close the building when not in operation (right).

to literally hang out and read a book. "Behind all of our decisions," says Bekemans, "was our research into materials."


In plan, the building is a simple rectangle with just one interior space and a covered porch running its full length. Almost as wide as the indoor room, the porch provides protection from heavy rains and strong sun and serves as an important social space adjacent to a protected courtyard. Traditional houses in the area usually have a similar kind of covered space. For its public face, the library addresses an unpaved street with a set of five tall openings that welcome people inside or that can be shuttered when the building is closed. Phase 2 of the project—which includes a pair of classrooms, a sanitary block with toilets, and its own courtyard—stands perpendicular to the library and was completed this past summer. Two more phases, with additional classrooms, toilets, and a dining hall, are planned.


In addition to using local labor whose new skills will be useful for the people of Muyinga, BC-AS brought in students from Belgium to learn about Burundi, as well as help out. The transfer of knowledge here went in both directions. ■



#### HANGING OUT

A large hammock (right) woven from sisal grown on the site, accessed by ladder, animates the library and provides a fun place where kids can curl up with a book. The single room steps down a few feet in the front to create book shelves and reading terraces (below).







## **High Performance Precast Appeals** to the Courts

The 147,000 sq. ft. James F. Battin United States Courthouse was designed and built in just 27 months, making it the fastest delivery of a federal courthouse in modern history. The high performance precast concrete envelope not only provided speed, but also the blast resistant protection and aesthetic versatility the project demanded. The high performance building also achieved an energy cost savings of more than 40-percent relative to industry code. High Performance precast concrete provides versatility, efficiency, and resiliency all in one system.

> For more information and free continuing education, visit

www.pci.org/hpprecast



CIRCLE 54

Discover High Performance Precast Versatile | Efficient

attin United States Cour 10use

Resilient

You conceive it, we provide what you need to create it. The diversity of products offered from Glen-Gery will generate endless possibilities in architecture and construction.



**EXTENSIVE LINE OF BRICK PRODUCTS** 




THIN TECH® **MASONRY SUPPORT** 



**GLEN-GERY** 







# SHOW US YOUR RECORD COLLECTION!

#### **CALL FOR ENTRIES**

Show us your Record collection Enter at archrecord.com/recordcollection

## 3 WINNERS!



You could win one of three GoPro HERO4 cameras.



PLUS: Winners will be published on archrecord.com

**TO ENTER:** Photograph your collection or your firm's collection of *Architectural Record* and upload at archrecord.com/recordcollection. Digital editions count. Submission deadline is March 31, 2015.


Three winners selected, one in each of the following categories: Oldest Collection | Largest Collection | Most Creative Presentation

ARCHITECTURAL R E C O R D

# CIVIC DESIGN

Even in this post-recession era of continued government belt-tightening, civic buildings have an important role to play in fostering a sense of community. Using design, cities and towns have created inventive and engaging environments that attract diverse groups of people. The seven projects shown in the following pages demonstrate awareness of budget constraints but also assert architecture's role in creating significant public places. From an airport in northern Canada to a fire station in coastal Texas to a branch library in southern California, the structures featured here show a range of practical and symbolic solutions to shifting programmatic needs. In the past, such buildings established their civic credentials through monumental and formal design. Now a new generation of public architecture is asserting its importance by emphasizing transparency and accessibility.





BUILDING TYPE STUDY CIVIC DESIGN

Pico Branch Library | Santa Monica, California Koning Eizenberg

# FOOD FOR THOUGHT

An inventive new library, in a park with a greenmarket, aims to be a beacon for a challenged community.

BY SARAH AMELAR


PHOTOGRAPHY BY ERIC STAUDENMAIER

he Pico Branch Library, a recent work by Koning Eizenberg (KE), is the first new public library branch in Santa Monica, California, in nearly 60 years. Its modest predecessor, originally a storefront operation, left the Pico area in 1956, creating what many locals considered a growing void. But by the time Santa Monica addressed that need, decades of transformative digital technologies, as well as neighborhood changes, made the project an unexpected opportunity: a chance to rethink what a 21st-century library could be—particularly as it relates to this community's distinctive character.


Set within the 9.5-acre Virginia Avenue Park, the site lies "at the heart of an underachieving area with the lowest high school performance in the city," says KE principal Julie Eizenberg. "Clearly, this library needed to reengage the community." The broad challenges were already familiar to her firm, which had created the park in 2006, with land-scape architects Spurlock Poirier. Not merely a venue for recreation and a weekly farmers' market, their green space offered common ground for neighborhood pockets of contrasting urban densities, housing typologies, and ethnicities (among them Latino, African-American, and Japanese).

"Creating this library was a very community-driven process," says Eizenberg. Through a series of open public meetings, supplemented by a survey, the city sought neighborhood input on the programming, design, and precise location. Naturally, viewpoints diverged.

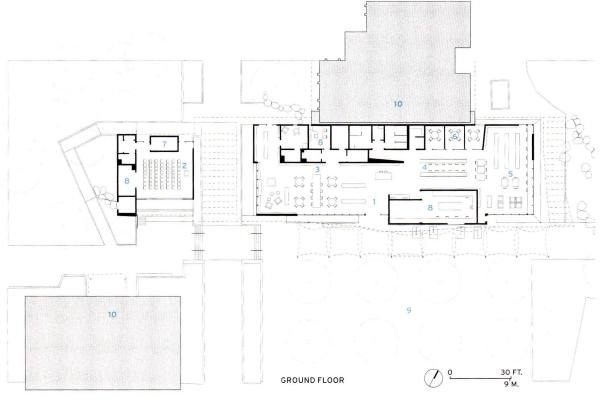
There were appeals to make the design "culturally specific to a particular group," recalls KE principal Nathan Bishop, "but we convinced them that a culturally universal approach



PUBLIC DOMAIN The facade's perforated-metal paneling derives its pattern from a topography map of the park. Inviting views out but not in, these screens veil the staff room and automated book-sorting system. Portals similar to ATMs allow for easy book return. Steel poles out front support canvas canopies, lighting, and bike racks.







OPEN ACCESS Deep overhangs, trellises, and awnings shade the reading room, allowing for expanses of glass that open the interior to daylight and immersive park views (above). Clerestory light scoops punctuate the sculptural ceiling (opposite, top). A PV-studded trellis connects the library to its freestanding community room (opposite, bottom).

- 1 ENTRY
- 2 COMMUNITY ROOM
- 3 CHILDREN'S LIBRARY
- 4 COMPUTER COMMONS
- 5 LOUNGE
- 6 GROUP STUDY ROOM
- 7 KITCHEN
- 8 STAFF/SUPPORT
- 9 FARMERS MARKET PLAZA
- 10 PRE-EXISTING BUILDING











MAKING CONNECTIONS Through glassy facades, the Pico Branch engages both the wooded park and weekly farmers' market. Here, the architects' green awnings echo the vendors' tent-like stalls (opposite, top). The library's side chambers provide group-study or meeting venues for its patrons (opposite, bottom). The reading room's faceted ceiling of noise-deflecting plaster is embedded with LED lighting (right).

would be more inclusive, encouraging all different people to take on the library as their own."

Even the siting within the park was a point of debate. The city initially favored a prominent position on the boulevard bordering the park, but the architects made a persuasive case for a pavilion-like library near its center. "Not building along an edge," Bishop points out, "meant not privileging one neighborhood over another."

Visually light and transparent, the resulting 8,700-square-foot "park pavilion" has the openness of a community living room. From outside, its exuberantly curvy roof edge and fluttering apple-green canopy are a tip-off: this is no stifling, rule-ridden library. Inside, a single reading room extends from children's to adults' areas, under a sculptural, faceted ceiling. Its rolling peaks and occasional daylight scoops punctuate key spots such as the entry area. With all the airflow ducts tucked beneath a raised floor, and round vents underfoot, the ceiling is free for pure expressive form (integrating only sprinklers and flush LED lighting.)

Expanses of glass across the steel moment-frame building evoke the open-air feeling of a park gazebo—yet no blinds are necessary. Deep, stuccoed eaves, continuous with the ceiling planes, provide all-day shading. The facets overhead, lined in acoustic-absorbent plaster, deflect and dampen noise, achieving remarkable quiet even amid abundant activity. "Particularly with municipal projects," says Eizenberg, "you have to be inventive about getting each element to perform multiple roles."

In front of the \$9.7 million facility, galvanized-steel poles support the canvas canopy while integrating outdoor lighting, plus custom bike racks. And the roofline undulations are not merely eye-catching: they harvest rainwater for the library's toilets.

The project, which includes a freestanding 1,200-square-foot community room, is on track for LEED Platinum certification. Though a fire road separates the two structures, a steel trellis connects them overhead, checkered with PV panels that generate the complex's electricity.

Beyond sustainability (and the ubiquity of computers and electronic offerings), the library's most 21st-century aspect is the absence of a circulation desk. An automated booksorting system—a big budget item, at \$187,000—innovatively frees up librarians to roam the reading room and interact with visitors. A modest information podium, supplanting the traditional hierarchy of a bulky circulation desk, trades old-school rigidity for a more laid-back atmosphere. With ATM-like portals, the sorting system relies on self-checkouts and returns, minimizing staff input.

Since opening last spring, the Pico Branch has logged over 100,000 borrowed items, with more than 84,000 visits and nearly 1,200 new library cards issued.

"I don't know how much credit we can take for this," says Eizenberg, "but we love hearing about families coming for the entire day for park-and-library outings—or the kid who just doesn't want to leave."



#### credits

ARCHITECT: Koning Eizenberg – Julie Eizenberg, Nathan Bishop, principals in charge; Nathan Bishop, design principal; Jennifer Rios, project manager; Paul Miller, project architect; Hank Koning, Jesse Baiata-Nicolai, Gina Grillo, project team

ENGINEERS: Thornton Tomasetti (structural); KPFF (civil); Glumac (m/e/p); GeoDesign (geotechnical)

CONSULTANTS: Spurlock Poirier (landscape); Lighting Design Alliance (lighting); Veneklasen Associates (acoustical, AV/low-voltage)

GENERAL CONTRACTOR:
R.C. Construction Services
CLIENT: City of Santa Monica

SIZE: 8,700 square feet

CONSTRUCTION COST: \$7.2 million

PROJECT COST: \$9.7 million

COMPLETION DATE: April 2014

#### SOURCES

STEEL: Dragon Steel

CLADDING: Angelus Block (masonry); Hendrick Architectural Products (metal panels); Arcadia (storefront)

GLAZING: PPG (glass); VELUX (skylights); Solatube (tubular skylights)

LIGHTING: Axis, Lightolier, Louis Poulsen, Pinnacle, Vode, Lumenpulse, Lumascape, Bega, Lithonia

ACOUSTICAL PLASTER CEILING: Pyrok

Mons International Congress Xperience | Mons, Belgium | Studio Libeskind/H2a Architecte & Associés



A city in Belgium aspires to make it onto Europe's cultural map with an energetic building that ramps up the architectural volume.

BY HUGH PEARMAN

nce a medieval city on a hill in the French-speaking part of Belgium, Mons later became a center of heavy industry. Now it wants to reinvent itself as a visitor destination and business hub. The grandly named Mons International Congress Xperience (MICX) by Studio Libeskind and H2a Architecte & Associés is a visually striking statement of intent for the city's business community.

Throughout 2015, Mons will be a European Capital of Culture, along with Pilsen in the Czech Republic. The program's aim is to stage events, open or improve cultural buildings, and generally throw a spotlight on urban regeneration. Several building projects that Mons had planned, such as new and refurbished




museums, are delayed, while the main gateway to the city, a rail station designed by Santiago Calatrava, has barely started on-site. But the MICX opened bang on time in early January, following a 2010 design competition and a construction start in June 2012.

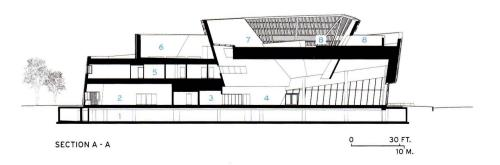
For Daniel Libeskind, this is a relatively low-budget, generic building type familiar in most cities: the conference center. It's the usual mix of auditoria, meeting rooms, large foyers and events space. But nobody hires Libeskind to produce a dumb box—certainly not a city wanting to draw

attention to itself. The mayor of Mons, former Belgian Prime Minister Elio di Rupo, wanted a landmark to start the regeneration of the postindustrial land between the railway and the River Haine, overlooked by the old city. Libeskind duly tossed out some vigorous shapes. The form of the concrete-framed building is expressed as two interlocking spirals—one clad in widely spaced timber strakes over a black waterproof membrane, the other in pale bronze aluminium slats of the same dimensions. The curving forms swoosh past and through each other, the aluminium one

#### DOUBLE DOWN


A pair of intersecting spirals form the body of the 135,000-square-foot building with one clad in wood slats, the other in metal (above). The wood spiral tilts up at one corner to reveal the main entrance and plaza (opposite).

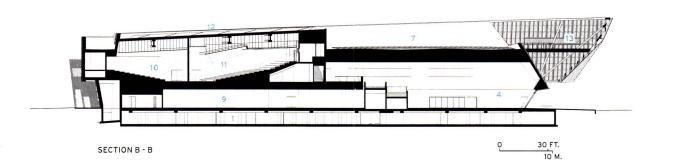




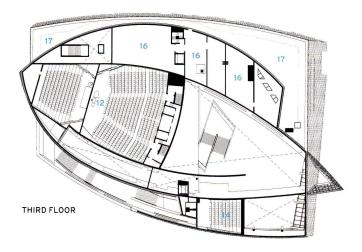
- 1 PARKING
- 2 EVENT SPACE
- 3 RETAIL
- 4 FORUM (EXHIBITION SPACE)
- 5 MEETING ROOM
- 6 MECHANICAL
- 7 GREEN ROOF
- 8 PUBLIC TERRACE

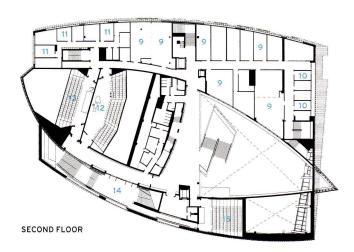
- 9 RESTAURANT/FLEX SPACE
- 10 AUDITORIUM (200 SEATS)
- 11 AUDITORIUM (500 SEATS)
- 12 SOLAR ROOF
- 13 BELVEDERE

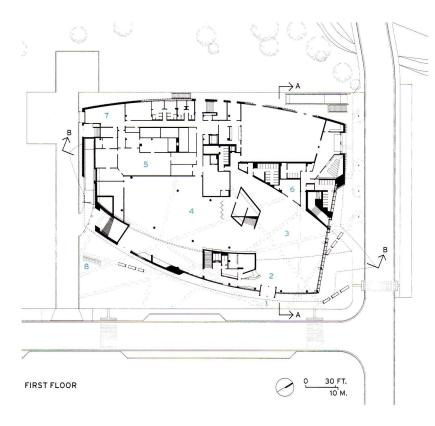




SEE AND BE SEEN The architects designed the main designed the main lobby (opposite) as a large, flexible space that could be used in part for exhibitions and dining as well as congregating. A large sculptural stair in the lobby has a landing (above) where people (above) where people can gather and take in the scene below.







#### credits

ARCHITECT: Studio Libeskind/ H2a Architecte & Associés – Daniel Libeskind, principal architect; Stefan Blach, principal in charge; Johan van Lierop, project architect; Pascal Daspremont, H2a partner in-charge; Maciej Kowalczyk, H2a architect

ENGINEERS: Ney + Partners (structural); Putman (electrical); Energys Belgique (mechanical); Somec Marine & Architectural Envelopes (facades)

CONSULTANTS: Venac Bureau d'Études (acoustical); Neo&Ides (environmental) GENERAL CONTRACTOR:

CIT Blaton/Galère

**CLIENT:** City of Mons

SIZE: 135,000 square feet

CONSTRUCTION COST:

\$25 million

PROJECT COST: \$30.6 million

COMPLETION DATE: January 2015

#### SOURCES

Aluminum

STEEL (IN PROW): WP Steel BE CURTAIN WALL: Reynaers

GLASS: TVITEC

CARPET: Modulyss

culminating in a familiar Libeskind motif, the caged viewing platform.

At the MICX opening, Libeskind was at pains to point out the tight constraints of the project. He wasn't making excuses; on the contrary, he seemed proud of the fact that his kind of architecture can work on a municipal budget. "It's a public building—we had to be wise with the resources we had," he said. "In a design-build project, you have to be very flexible." Construction costs came to \$25 million for a three-level building totaling 135,000 square feet, with a parking garage beneath. A green roof, 1,725 square feet of photovoltaic cells, a geothermal heating system, lots of insulation, and, when the time comes, a direct pedestrian link to Calatrava's rail station have helped the conference center achieve Belgium's B Valideo status, the equivalent of LEED Gold.

For Libeskind, creating promenade spaces—both indoors and out—was an important way of adding value to the project and making it more attractive for the people attending events there. "It's good to have people dominating the building, rather than the building dominating the people," he remarked. Consequently, he brought plenty of daylight into the entrance lobby, made it huge, and complemented it with a showpiece stair, a piece of architecture in itself, with a spacious half-landing intended for hanging out. Breakout areas where people can socialize continue on the outside of the building—on timber-decked terraces with views across to

- 1 ENTRANCE
- 2 ENTRANCE HALL
- 3 FORUM (EXHIBITION SPACE)
- 4 RESTAURANT/FLEX SPACE
- 5 KITCHEN
- 6 RETAIL
- 7 LOADING DOCK
- BICYCLE RACKS
- 9 MEETING ROOM

- 10 OFFICE
- 11 ADMINISTRATION
- 12 AUDITORIUM (500 SEATS)
- 13 AUDITORIUM (200 SEATS)
- 14 PUBLIC TERRACE
- 15 AUDITORIUM (100 SEATS)
- 16 PLANT ROOM
- 17 GREEN ROOF



MULTIPLEX The conference center includes three different auditoria, seating 100, 200, and 500 people. Libeskind sits in the front row (third from right) of the largest hall at the building's opening (above). Generous breakout spaces indoors and out create a better experience for people attending events in the complex. For example, a public terrace (right) on the second floor lets people enjoy some fresh air and leads up to a viewing platform on the prow of the building.


Mons's historic baroque belfry building and an outdoor ramp up to the green roof and the viewing platform on the prow.

Metal-mesh grating underfoot on the viewing platform (or belvedere) means you can see right down to the ground outside the building, not that there is anything to see. Apart from picking up the various key views and acting as a hinge-point between the old city and the planned new urban extension beyond, there is no particular rationale to the shape. This prow—unlike the similar latticework prow of Libeskind's Military History Museum in Dresden (RECORD, January 2012, page 56)—seems to point to nothing in particular. As the architect's practice principal Stefan Blach said, "People always expect from Daniel that everything must have a specific philosophical background. It does not have to be that way."

Studio Libeskind spent money at key points in the building–for instance, on the excellent auditorium seating, designed by the firm with an Art Deco touch, and made with an orange fabric, and on the local bluestone, familiar from the street paving in many a Belgian city, used here on the main stairs and in the geometric cross-hatching of the polished concrete floors in common areas. In contrast, meeting rooms are very plain.

MICX is by no means a first-rank Libeskind building. If this were fashion, you might call it a bridge line. But that's okay, because there is a hierarchy to all buildings, and a good architect should work at all price points. The detailing may not be exquisite and the external form distinctly willful, but this is honest, not cynical architecture. In global terms, it's no Guggenheim Bilbao. But bookings for events are flooding in, and, for Mons, that may be enough.

Hugh Pearman is the architecture critic of The Sunday Times, London, and editor of the RIBA Journal.



Halifax Central Library | Nova Scotia | Schmidt Hammer Lassen and Fowler Bauld & Mitchell






or a little city, Halifax, the capital of the province of Nova Scotia, has no shortage of bragging rights.


The biggest urban area in Atlantic Canada with a large and strategically located harbor, it is a major economic center for the region—fueled by port commerce, shipbuilding, government services, and higher education, among other industries.

Nevertheless, in recent years, there has been a dearth of civic investment in this city of 400,000. So the opening in December of the new Halifax Central Library, a syncopated stack of glass boxes designed by Danish firm Schmidt Hammer Lassen (SHL), with Fowler Bauld & Mitchell (FBM) as executive architects, has been a big deal for the people here.

The former facility, the 38,000-square-foot Spring Garden Road Memorial Library (now empty), catty-corner to the new library, dates to 1951 and was deemed inadequate in almost every way, from obsolete systems to limited accessibility. Various studies pointed to the need for new municipal facilities in the urban core. "A clear vision emerged," says Judith Hare, the CEO of Halifax Public Libraries from 1996 to 2013. "The public wanted a civic landmark that would contribute to the economic well-being of downtown—an accessible, adaptable

**BALANCING ACT** Built on a former parking lot, the library comprises five canted boxes. The top volume cantilevers out to the north (opposite and above), emphasizing the main entry below it. Desire lines toward an adjacent street and footpath run on a diagonal and are expressed in the paving. Viewed from the south (right), a 40 percent ceramic dot frit renders the fourth level orange; a frit of random white letters forms abstracted leaf patterns on other levels.





### credits

Hardie, partner

ARCHITECT: Schmidt Hammer Lassen Architects - Morten Schmidt, founding partner; Chris

#### EXECUTIVE ARCHITECT AND PRIME

**CONSULTANT: Fowler** 

Bauld & Mitchell - George Cotaras, president and general manager; Wayne Duncan, vice president

ENGINEERS: SNC Lavalin, Arup, CBCL

CLIENT: Halifax Regional Municipality/Halifax Public Libraries

SIZE: 130,000 square feet

#### CONSTRUCTION COST:

\$35 million

PROJECT COST:

\$46 million

COMPLETION DATE:

November 2014

1 ENTRY 2 LOBBY

3 ATRIUM STAIR

4 ATRIUM BRIDGE

5 BOOK PICKUP

#### 6 PERFORMANCE SPACE

7 PARKING

8 TEEN STUDY

9 PROGRAM ROOM

10 FAMILY/CHILDREN

- 11 COLLECTION/STUDY
- 12 LOCAL HISTORY
- 13 SKYLIGHT

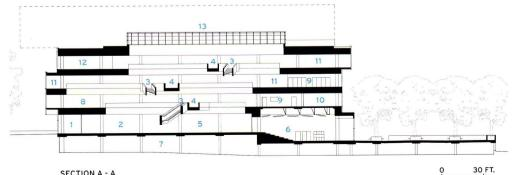
#### SOURCES

CURTAIN WALL: Schüco, Prelco

METAL WALL SYSTEM/ SOFFITS: Vicwest, Alcotex

GYPSUM BOARD: CertainTeed, Georgia-

CEILINGS: CertainTeed, Armstrong, Owens Corning




SECTION A - A

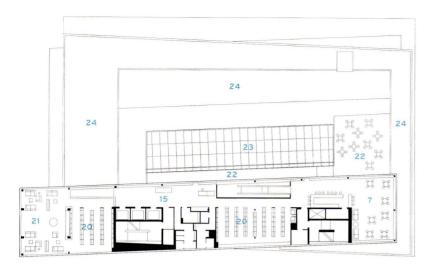
10 M.

resource center that would continue to meet future needs." SHL and FBM were selected from a short list in 2010. Meanwhile, an extensive series of public forums helped shape the design as it developed. The significance of this facility cannot be overstated. "No recent public development comes close to the scale and importance of the library," says Hare.

The 130,000-square-foot building reads as an assemblage of five volumes atop one another, each slightly cranked on a bias. Shaped by public input, the design also responds to its context. Rather than bringing the library right up to the edge of Spring Garden Road-a main shopping thoroughfare—the architects pushed it back, creating a public plaza and aligning the main facade with Dalhousie University's 1908 academic building next door. Then they pulled out the top floor as a cantilever, which nods to Halifax's maritime heritage by pointing to Citadel Hill and its historic fort to the north, with the volume's other end oriented toward the harbor, to the south. The twisting of the boxes is informed by the adjacent Queen Street and a pedestrian path. Both routes run on a diagonal, and their meeting point, if they



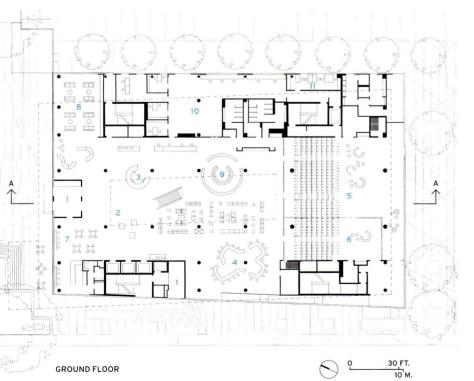




FIFTH FLOOR



SECOND FLOOR



continued, would be at the site. "Many see the building as referring to a stack of books," says Morten Schmidt, founding partner of SHL. "It's a good reference, but the form has more to do with the urban grid and these crossed lines."

The building, which is targeting LEED Gold, employs green roofs, rainwater harvesting, and a heat-recovery system in combination with chilled beams and slabs. By making a thermally tight envelope with super-insulated glass spandrel panels, the architects were able to use vision glass for 47 percent of the curtain wall, connecting the inside to the active street life, points out FBM president George Cotaras. The glazing creates a coherent surface across the library, which is punctuated by an orange volume colored by a ceramic dot frit. Abundant daylight floods in from a skylight atop the fourth level and through the north and south elevations down into a dramatic atrium-spanned by zigzagging stairs-that visually connects the various programmed spaces. With this transparency, light, and clear circulation and sight lines, says Schmidt, "We brought the same approach we use for projects in Scandinavia. We call it democratic architecture: creating a sense of openness, inviting everyone into the building and letting them feel they own it."

With the trend of libraries' functioning as community centers as well as places of scholarship, the Halifax Central Library has a range of facilities—from cafés to recording studios, learning labs, and booth-like pods nestled among the book shelves. And it offers everything from cooking classes to 3-D printing and English as a Second Language workshops.

On a bright January morning, the library buzzed: toddlers and caregivers came for a drop-in, students camped out with laptops and coffee, and a group of seniors from nearby Faith Tabernacle Church rested in the lobby's reading lounge. English teacher Sarah MacVicar had brought her junior high class from Musquodoboit Harbour, 30 miles away. Remarking that the kids did not often get to the city, she said she brought them "hoping to open their minds to what can be offered at a library." Clean-lined and welcoming, the building combines a lot of program in one cohesive package. And with a strong sense of connectedness, both through the interiors and to the surrounding city, it has quickly filled a void as a vital community hub. "It's not just a place you go to read books and get literacy," points out Schmidt. "It's where you can use your hands, engage with art, music-all these things that are so important for a modern human being." ■

- 1 ENTRY 2 LOBBY
- 3 HELP DESK/INFORMATION
- 4 ELECTRONIC BROWSING
- 5 PERFORMANCE SPACE
- 6 PROGRAM ROOM
- 7 CAFÉ
- 8 READING LOUNGE
- BOOKS ON HOLD
- 10 SORTING AREA
- 11 OFFICE/STAFF
- 12 PRESCHOOL AREA

- 13 FAMILY/CHILDREN
- 14 TEEN STUDY
- 15 SELF CHECKOUT
- 16 ACTIVE VIDEO GAMES
- 17 MUSIC LAB/STUDIO
- 18 WORKSHOP/STUDY
- 19 PUPPET THEATER
- 20 COLLECTION/STUDY
- 21 HALIFAX "LIVING ROOM"
- 22 HARBOUR VIEW TERRACE
- 23 SKYLIGHT
- 24 GREEN ROOF






TOP OF THE HUB
Dubbed "Halifax's
Living Room," the
23-foot-high space
within the building's
top-floor cantilever
serves as a daylightdrenched lounge
where people come to
read or take in their
city from a novel
vantage point (above).
A 300-seat flexible
performance space
(left and far left) can
accommodate all
manner of gatherings.

Anaheim Regional Transportation Intermodal Center | Anaheim, California | HOK

## TRANSPORTATION BUBBLE



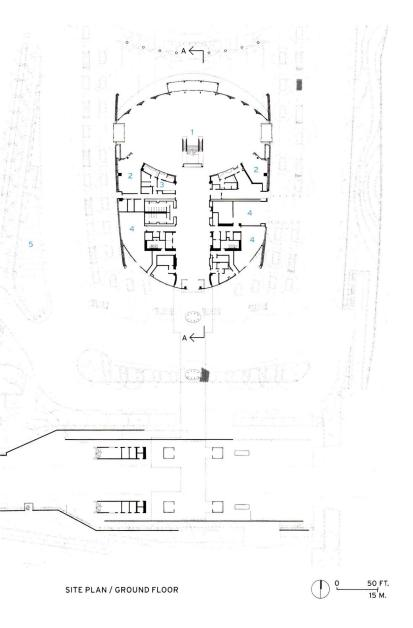
A competition-winning design leads to an iconic structure built to launch an automobile-centric Southern California city into a new age of public transportation.

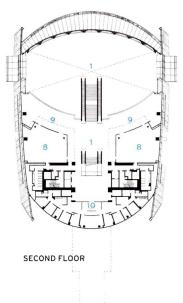
BY RUSSELL FORTMEYER

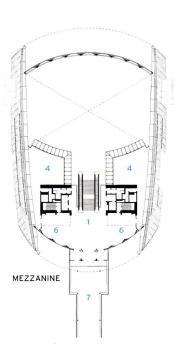
PHOTOGRAPHY BY JOHN LINDEN

WAY STATION
Anaheim's new transit hub greets travelers with a soaring, light-filled building (above and opposite) designed for Amtrak service, regional and local trains and buses, and potential high-speed rail.









- 1 LOBBY
- 2 RETAIL
- 3 TICKETING & INFORMATION
- 4 SUPPORT
- 5 SERVICE YARD
- 6 WAITING AREA
- 7 CONCOURSE TO TRAINS
- 8 RESTAURANT
- 9 DINING AREA
- 10 OFFICE

#### credits

ARCHITECT: HOK – Ernest Cirangle, design principal; Albert Kaneshiro, project manager; Kazem Toossi, project architect

ENGINEERS: Thornton Tomasetti (structural); BuroHappold (enclosure, m/e/p); Parsons Brinckerhoff (rail and civil)

CONSULTANTS: SWA (landscape); Horton Lees Brogden (lighting design); Newson Brown (acoustics); STV (construction manager)

GENERAL CONTRACTOR: Clark

Construction Group

OWNER: City of Anaheim

SIZE: 67,000 square feet

CONSTRUCTION COST: \$132 million

PROJECT COST: \$185 million

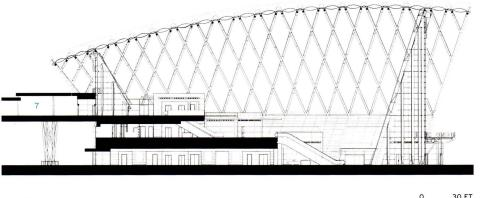
COMPLETION DATE: December 2014

#### SOURCES

ROOF: Vector Foiltec (ETFE); Kalzip (metal); Sarnafil (built-up)

CURTAIN WALL: Wausau, Viracon

CLADDING: Werner Systems; Centria (metal panels); Structure Cast (precast concrete)



SECTION A - A



hen the City of Anaheim launched a design competition in 2009 for a new transit hub, city leaders wanted an iconic structure. In the Southern California home of Disneyland, itself a celebration of mobility and fantasy, the Anaheim Regional Transportation Intermodal Center, or ARTIC, is a soaring, optimistic expression of the potential for public transportation in this capital of car culture.

Designed by the Los Angeles office of HOK, the 67,000-square-foot ARTIC formally opened to the public in December. With an ethylene tetrafluoroethylene (ETFE) cladding around a steel shell, the exuberant form of the ARTIC fits in with such nearby megastructures as Angel Stadium, home of the Los Angeles Angels baseball team—with an oversized structural 'A' signpost planted amid a sea of parking—and the squat, multiuse Honda Center arena. But in terms of design, it is in a class by itself.

Though the ARTIC now serves passengers of the region's Amtrak and Metrolink trains, as well as local and regional bus lines, it will also accommodate the long-intended but still unpredictable plan to bring high-speed rail through California. "One of the key tenets of transportation architecture is that you have commuters using the building regularly,

but also people who will pass through it only once," says Ernest Cirangle, FAIA, the Los Angeles–based design principal. "The building needs to be very clear, intuitive, and simple in terms of the flow of people."

That flow of people comes from all sides of the building. On the north, a parking lot transitions into a shared pedestrian and driveway space leading to the main entrance, a 120-foot-tall cable-hung glass curtain wall that allows views both into the main public hall of the center and, once inside, views north to the San Bernardino Mountains. Tapered, vertical box-section steel girts on the inside wall support the glass with custom armatures, resisting lateral loads like wind, while the tensioned-cable system supports the dead loads of the glass. A similar system supports the south facade's glazed curtain wall. Both curtain walls feature glass louvers for mixed-mode ventilation, part of the environmental strategy the design team is counting on to achieve a LEED Platinum target.

On the ground floor, ticket booths and a convenience store form the backdrop for casual tables and chairs scattered across the terrazzo floor. Doors on the east and west provide access to bus stops on either side. Escalators in the center lead to a second level that will eventually feature full-service restaurants. Another set of escalators takes visitors to the

RUSH HOUR
The textural vaultshaped structure
maintains a dynamic
transparency during
evening hours as
LEDs mounted on
the interior diagrid
framework illuminate
the ETFE pillows in
lively gradations of

shifting hues (above).





third level, or mezzanine, which features small waiting rooms. From there, passengers can walk outside across a covered bridge to the train platforms. The soaring shell structure provides the space, daylight, and views to the outside that allow for clarity and continuous wayfinding.

Only on the underside of the shell does the glistening form of the building start to reveal its construction, as the steel tube arches organized in a diagrid pattern appear like a space-age version of the ribbed vaults in a Gothic cathedral. The steel girts at the curtain walls also stiffen the arches, acting somewhat like spokes on a bicycle wheel to prevent the arches from deforming.

Inspired by great transit halls of the past as well as the historic hangars for dirigibles found throughout Southern California, ARTIC takes its form from a catenary arch rotated to form a torus and then cut. Bruce Gibbons, the building's structural engineer and managing principal of Thornton Tomasetti's Los Angeles office, investigated several technical solutions for the building to find the most efficient, simplest shape. "It's like a doughnut with a catenary section. Then we took a small bite out of it and that resulted in the pure shell," Gibbons says. Buttresses concealed in metal cladding connect the shell to the ground. A combination of shop and field welds connect the individual steel members forming the arches.

The integration of the facade structure and the arch structure emerged from Gibbons's early involvement in the competition phase. At that time, the design team quickly settled on the use of ETFE as the main enclosure system for the shell due to the benefits of the material's light weight and daylighting characteristics. The ETFE pillows forming the envelope consist of three layers, with an approximate 75 percent frit on the outer layer and then two constantly pressurized internal cavities created on either side of the middle layer. Kurt Komraus, the facade consultant for the project and an associate at the Los Angeles office of Buro Happold, detailed the envelope from the model drawings and performance criteria Thornton Tomasetti had developed through the design development phase. "Distilling the software model geometry down to 9,000 data points gave the whole team a common language for locating our systems," savs Komraus.

The ARTIC's ETFE pillows take complex forms to match the arch's curves. Each pillow is sized differently, with slightly smaller bottom layers to prevent puckering under tension. Rectangular steel "stools" welded to the top of the arch's tubular members provide the platform for a two-layer aluminum extrusion for clamping the edges of each pillow, while also forming a stormwater gutter system on the exterior.

Although it's not the first project to use an ETFE cladding system in Southern California, the sleek, comfortable quality of the great hall has become its own tourist attraction. The City even touts it on billboards around area freeways. It's not uncommon to see a family of bicyclists make a detour from the public path along the adjacent Santa Ana River to check out the building and find that, unlike the area's other attractions, it's free to enter.

Russell Fortmeyer leads sustainable design for the Los Angeles office of Arup. He is the coauthor, with Charles Linn, of Kinetic Architecture: Designs for Active Envelopes (2014).

SKY VAULT Centrally located stairs and escalators (opposite) carry passengers and visitors to a second-level restaurant area and third-floor mezzanine, where they will find waiting rooms and a covered bridge to the train platforms, Overhead, the building's structure is revealed, appearing like a space-age version of a Gothic cathedral's ribbed vaults.

Galveston Fire Station #4 | Galveston, Texas | HDR

# FIGHTING FIRE IN STYLE

BY LAURA MIRVISS

PHOTOGRAPHY BY ANDREW POGUE







#### LOOK OUT

An ipe-wood balcony on the second floor wraps around three sides of the building, with views of the airport, beach, and residential developments beyond (bottom). The fire station is sandwiched between an aviation tower (opposite) and a private helicopter repair company. HDR used neon green for graphics and other building features, including the emergency stair in back (above).

on't let the miles of seaside kitsch fool you:
Galveston, Texas, is no ordinary beach town. The
community, precariously perched on a 27-mile-long
island in the hurricane-prone waters of the Gulf
of Mexico, is in an ongoing fight for its survival.
Seven years after Hurricane Ike, Galveston
remains in recovery mode. The third-costliest
storm in U.S. history, after Katrina and Sandy, Ike spilled
over a 17-foot-tall sea wall and swamped most of the island.

The results were catastrophic—80 percent of the houses were damaged, along with much of the city's waste-water management system and many emergency facilities like hospitals and fire stations. Armed with disaster-relief funding, Galveston has been slowly shoring up its infrastructure and buildings in preparation for the next storm.

Surrounded by uncertainty, the architects of a replacement fire station next to the Scholes International Airport have left nothing to chance. Located just four blocks from the Gulf, the new Galveston Fire Station #4, designed by HDR, is a rock-solid, two-story, 14,000-square-foot bunker with the look of an unpretentious yet polished beach house.

The station's vulnerable location in a high-risk flood zone but also adjoining an airport limited the architects' design choices. Living quarters and a critical operations center were elevated above flood levels but not too high to interfere with the adjacent airport's stringent height requirements.

The new building has a rectilinear concrete-frame structure, elevated about 2 feet above grade, and sits on 80 piles that descend 40 feet into the sandy soil. In keeping with Galveston's beach-town lifestyle, the design is simple, comfortable, and casual. On the first floor, the architects created a fairly spartan garage for the fire trucks and firefighting equipment, using minimal finishes and enclosing the open space with a translucent acrylic skin.

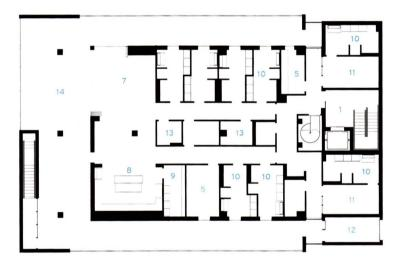
The second story, elevated 25 feet above sea level, is clad in white panels interrupted by long recessed terraces. At the core of the space are functionally designed sleeping quarters that share a living and dining area with an observation deck worthy of a luxury vacation house. "For the firemen, this is their home as well as their place of work—they're here for long periods of time," says Jim Henry, the southern regional design director at HDR.

The sleeping units, shared by three people who rotate in eight-hour shifts, each have a stowaway bed and shower. However, they are purposefully narrow and compact—and television-free—to encourage the firemen to socialize in the bright and airy living and dining area organized around the lime-green kitchen.

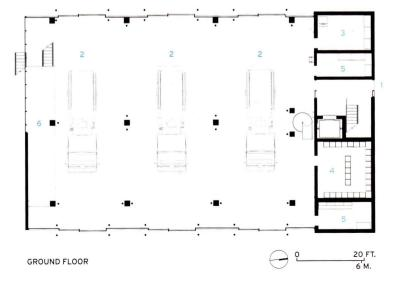
- 1 ENTRY
- 8 KITCHEN
- 2 APPARATUS BAY
- 9 PANTRY
- 3 WORKSHOP
- 10 SLEEPING UNIT
- 4 GEAR ROOM
- 11 OFFICE
- 5 STORAGE
- 12 GENERATOR
- 6 MEZZANINE
- 13 M/F/P
- 7 LIVING/DINING
- 14 DECK




99



SECOND FLOOR







HIGH GEAR The ground floor (above) can house up to three fire trucks ("fire apparatuses" is the official term), which will be moved inland in the event of a hurricane. A mezzanine above the ground floor offers additional storage (opposite). An industrial kitchen with stainless steel appliances has two refrigerators and ovens (left). "This is the heart of the home, says HDR architect Jim Henry.



On a quiet day, the firemen (currently there are no women) can sit on beach chairs and hang out on the partially enclosed balconies where floors, walls, and ceilings are ipe wood. "In addition to all the business, I wanted it to have all the relaxation of a beach house—a place where the firemen can come out, chill, and take in the scenery," Henry says, referring to the panoramic views of the Gulf, the airport, and residential developments.

The firehouse's bold graphics and striking color palette (not red but neon green) draw from the mellow and casual ambience of the shore community. Nearby, Galveston's South Texas resort-style waterfront is dotted with Tiki-style fish restaurants and bars and culminates with a 100-foot-tall Ferris wheel on Pleasure Pier, whose LED lights blink into the night.

While the look of the building is simple and nonchalant, it's just for show. Fire Station #4 can readily switch into crisis mode to withstand a major hurricane, with wind speeds of 125 mph and a 20-foot storm surge. Poured-in-place concrete shear walls, which bookend the building, help. During a hurricane, fire trucks will be moved farther inland, and the doors may be opened to allow flooding of the ground floor.

Remarkably, the city was able to get wind and storm insurance for the second level, where all of the key operational equipment is located. "Probably, in a million years' time, an archeologist will wonder what this building was used for, because it will still be here," says Steve Ratcliffe, an engineer at HDR. With a construction cost of \$3.8 million, the fire station was a small project for HDR, a large, full-service firm. "People ask, 'Why would you do a fire station?'" says Henry, "But resilience is a hot topic, and the lessons learned here apply at every scale."

#### credits

ARCHITECT: HDR - Jim Henry, design director; Bryan Sumruld, Kevin Augustyn, associates; Michael Alread, project manager

ARCHITECT OF RECORD: English + Associates Architects

**ENGINEERS:** Haynes Whaley Associates (structural);

HDR (civil, m/e)

GENERAL CONTRACTOR: Crain Group

OWNER: Texas Department of Rural Affairs

CLIENT: City of Galveston

SIZE: 14,000 square feet

CONSTRUCTION COST: \$3.8 million

PROJECT COST: withheld

COMPLETION DATE: February 2013

#### SOURCES

METAL PANELS: Dri-Design

WOOD SIDING AND DECKING: Advantage Lumber

**ROOFING:** Johns Manville

ACOUSTICAL CEILING: Armstrong

SLIDING DOORS: NanaWall

PAINTS AND STAINS: Sherwin-Williams

East Boston Branch Library | Boston | William Rawn Associates

### NARRATIVE ARC

An open-plan, single-room branch library lends books and serves as a place for a young and diverse community to come together.

BY LAURA RASKIN

PHOTOGRAPHY BY ROBERT BENSON



n 2011, the Boston Public Library (BPL) decided to close two branch libraries in East Boston—home to the nation's first municpally supported branch library, built in 1870—and open a new one midway between the two. Amy E. Ryan, BPL president, posed a challenge to Boston-based architecture firm William Rawn Associates (WRA). "We got together and talked about what kind of design we could come up with that really serves the expectations of a population that doesn't speak much English, doesn't have experience with a public library, and maybe is even suspicious of government institutions," says Ryan. "Libraries have never been as essential as they are today, for filling the achievement gap, bridging the digital divide, teaching English, helping people finding careers, enjoying literature."

East Boston, a neighborhood across the harbor from downtown Boston, has been a foundation for immigrants since the mid-19th century, beginning with Italians, the Irish, Canadians, and Russian Jews. Today, more than half of its 40,000 people were born outside of the United States; half of those are Spanish speakers, and one in four residents is under the age of 19.

William Rawn and WRA principal Clifford Gayley's answer to Ryan's challenge was multifaceted, but it crystallized around a main idea: that the library should function as a single room where the entire community could come together. "It's this century's version of a great reading room," says Gayley. "But instead of it being on a piano nobile, we placed it right near the front door, in a sense reaching out to the city." The East Boston Branch library, which opened in November 2013, is a simple volume: a one-story rectangle with a rippling roof and ample glazing. It has a few virtuoso moves, which are all that are needed.

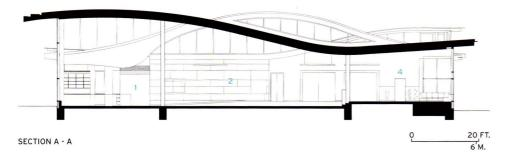
The first is that the architects oriented the library's main entry facade to face south, looking out on an 18-acre public

#### **NEW HEIGHTS**


The library's south-facing glass facade connects patrons to an adjacent park. Adirondack chairs on an exterior "reading porch" are shaded by the curved mod's captillover.







- 1 ENTRY
- 2 MAIN READING ROOM
- 3 YOUNG ADULTS LOUNGE
- 4 CHILDREN'S AREA
- 5 MULTIPURPOSE ROOM
- 6 QUIET READING ROOM
- 7 EXTERIOR READING PORCH
- SERVICE AREA
- 9 OFFICE
- 10 STAFF LOUNGE



#### credits

ARCHITECT: William Rawn Associates - Clifford V. Gayley, William L. Rawn, co-principals for design; Mark Oldham, project manager; Carla Ceruzzi, project architect

INTERIOR DESIGNER: Lab [3.2] Architecture

**ENGINEERS:** LeMessurier Consultants (structural); Cosentini Associates (m/e/p); McPhail Associates (geotechnical); Stantec (civil)

CONSULTANTS: Landworks Studio; Horton Lees Brogden Lighting Design; Acentech (acoustic)

GENERAL CONTRACTOR: Delulis

**Brothers Construction** 

CLIENT: City of Boston and Boston Public Library

SIZE: 15,000 square feet

CONSTRUCTION COST: \$10 million
PROJECT COST: \$17.25 million

**COMPLETION DATE: November 2013** 

#### SOURCES

CURTAIN WALL: Kawneer

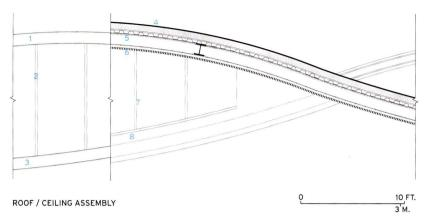
WOOD CEILING: Rulon International LIGHTING: Winona Lighting, Bartco

GLASS: PPG

105



SHINE ON The undulating roof planes (opposite, top) give the library its graceful form and create eye-like apertures that allow daylight to penetrate to the center of the single-room space (above).



- UPPER TRUSS CHORD, SUPPORTING ROOF AT SECTION CUT
- 2 VERTICAL TRUSS MEMBER
- LOWER TRUSS CHORD, SUPPORTING LOWER ROOF
- **ROOF ASSEMBLY**

- 5 ACOUSTICAL PLENUM LINER
- WOOD-SLAT CEILING
- WINDOW MULLION ALIGNED WITH VERTICAL TRUSS MEMBER
- WOOD-PANELED FASCIA



park, giving patrons a view that culminates at the horizon in downtown Boston's skyline. To the east is a highway and, beyond that, Logan International Airport (hence the need for a lot of noise-canceling triple-glazing). To the west is a residential street. "We could have faced the library toward Bremen Street, but we said that the way this library is going to be memorable is for people to sit next to the window and enjoy the park," says Rawn. "We started with that and then realized very early on that there was this view back to the city."

To make the most of that view, the architects designed what they call a reading porch, an exterior extension of the library floor furnished with brightly colored Adirondack chairs and shaded by the deep roof overhang. Even on a freezing-cold day in January, the appeal of plopping in a chair with a book and a coffee during warmer months is obvious. "The civic nature of the site seemed fundamentally important," muses Rawn. "It's a space that's all about opportunity. If you study hard in this library, you might be a lawyer in one of those buildings downtown-not that we all want to be lawyers."

The challenge of creating a single-room library, though, is how to get daylight into the center of the building. In a few other Boston libraries, this problem was solved by creating an interior courtyard (as at BPL's central library in Copley Square, designed by McKim, Mead & White and built in 1895). The cost of an interior courtyard for East Boston was prohibitive, so Rawn and Gayley focused on the roof.

The architects began to play with alternately curving roof shapes. In order to create a column-free space, structural engineer Pete Cheever conceived two 60-foot-long lenticular trusses with no diagonal members, only verticals connecting upper and lower cords. The undulating structural components of the roof produce eye-like apertures that send daylight into the center of the library. "The ceiling and roof sandwich is as tight as possible," says Gayley, which helps the roof look buoyant from the park and the highway. "The solution married our aspirations for the spatial experience while giving the roof enough verticality that it could stand up to a civic park."

Inside, the swelling ceiling-hovering at 15- to 25-foot heights-is clad in off-the-shelf hemlock slats. The warm wood sets the entire room aglow and hides sound-absorptive material behind it. This works well: when the library is busy with adults and children, the volume level stays at a pleasant murmur. Ryan and the architects dedicated a glassed-in reading room to patrons who still want a tomblike hush, pushing it to the western perimeter wall, behind the lobby desk. "Our common denominator is conversation," says Ryan. "Why wouldn't you want this activity?"


That activity-tweens doing homework and playing computer games, adults reading books in armchairs set near the south-facing window wall (screened from glare by slender, horizontal hemlock louvers)-is encouraged by the room's subtle divisions into spaces for all ages through the use of furniture, rugs, and WRA-designed shelves on casters. The flexibility of all of these elements suggests which activities might be done where, but without hierarchy or rules.

Ryan says that the East Boston Branch library is twice as busy as the two locations that it replaced combined, and it's the second busiest of BPL's 25 locations. "We were trying to create a place where people want to be," says Gayley. They succeeded. ■

107



COZY CORNER Shelves, furniture, rugs, and signs designate spaces for adults, teens, and young children, but don't force patrons to use one particular area or another (above). A multipurpose room for ESL and art classes (visible at rear, above) has a sliding barn door. Wood louvers (opposite) diminish glare while still giving people a sunny spot for curling up with a book.



The creation of a new airport for an emerging Canadian town provides a welcome portal for world trade and recreation.

BY ADELE WEDER
PHOTOGRAPHY BY EMA PETER

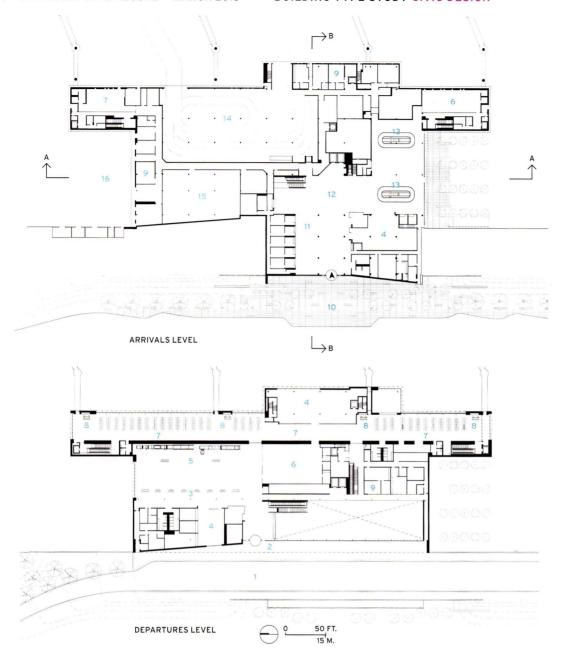
s you fly over the sepia tufts of northern Alberta's boreal forest on a winter's day, a new airport terminal in the town of Fort McMurray (Fort Mac) reads as an industrial sculpture on the flat prairie. Designed by the Vancouver, British Columbia-based office of mcfarlane biggar, the Fort McMurray International Airport is an unexpected gem in a region of beautiful natural surroundings but bleak architecture. The hybrid mass-timber, steel, and concrete structure is part of a larger multistage project and replaces an existing nearby terminal—a tiny bunker barely a fifth the size that has been refurbished for charter flights.

For most travelers, an airport is a fleeting architectural point of transition, a holding pen and launchpad between the realms of work or vacation and home. Fort McMurray International Airport is a different kind of portal. The local economy centers on a single industry: oil sands, also known as tar sands, the source of the synthetic crude that would be carried by the contentious Keystone XL Pipeline. The airport serves the transient workers who come here to build and operate the nearby mines where they extract bitumen, a viscous form of crude oil that must then be diluted in order to flow properly. It's grueling, labor-intensive work that relies heavily on far-flung contract workers like Jason Kailer, a 42-year-old husband and father whose home base is Port Alberni on Vancouver Island, B.C., about 1,000 miles to the southwest. He works two weeks on, one week off as a quality control-



BOREAL GATEWAY The terminal's minimalist language reads as a horizontal beacon in the isolated terrain and welcomes 250,000 passengers a year (left). The landscaping (below), based on plant species native to the area's harsh climate, includes white spruce, lodgepole pine, and quaking aspen trees, as well as juniper bushes.





#### credits

ARCHITECT: office of mcfarlane biggar architects + designers - Steve McFarlane, principal in charge; Rob Grant, project architect

ENGINEERS: Equilibrium Consulting (structural); Integral Group (m/e)

PROJECT MANAGEMENT: Stantec

CONSULTANTS: PWL Partnership (landscape); Faith Group (IT/Security); The Design Office (wayfinding/signage); Total Lighting Solutions (lighting); BKL

Consultants (acoustics)

#### GENERAL CONTRACTOR:

Ledcor Construction

**CLIENT:** Fort McMurray Airport Authority

SIZE: 160,000 square feet

PROJECT COST: \$205 million

**COMPLETION DATE: October 2014** 

#### SOURCES

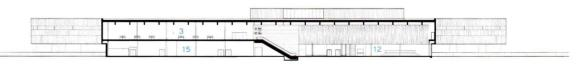
STRUCTURAL SYSTEM: Structurlam (Glulam and Cross Laminated Timber)

PRECAST CONCRETE: Armtec

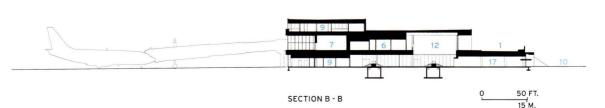
CLADDING: Expocrete (concrete masonry units); Firestone Metal Products (metal); Dissimilar Metal Design (preweathered steel); Shüco (aluminum curtain wall); Cascadia Window and Doors (rainscreen)


GLAZING: Viracon, TGP, Garibaldi Industries

- 1 ROADWAY
- 2 DEPARTURES CURB
- 3 CHECK-IN HALL
- 4 RETAIL, FOOD & BEVERAGE
- 5 BAGGAGE DROP
- 6 SECURITY CHECKPOINT
- 7 PASSENGER WAITING AREA
- 8 GATE
- 9 OFFICE
- 10 ARRIVALS CURB
- 11 CAR RENTALS
- 12 ARRIVALS HALL
- 13 BAGGAGE CLAIM
- 14 BAGGAGE MAKE-UP AREA
- 15 SERVICES
- 16 CARGO LOADING
- 17 ENTRANCE TUNNEL



SECTION A - A








DRIVE BY The facade is defined by large Cor-Ten steel panels and a metal-alloy cladding that imbue the front elevation with a variegated texture (above). Most panel and window systems were prefabricated in southern Alberta to minimize on-site construction time. The departures roadway (left) is also the roof above the terminal's main entrance. The structure's floor-toceiling windows are triple glazed to contend with the region's minus-40degree winters.

ler and has passed through the airport four times a month, on average, for the past 12 years. "It's pretty much my home," he concludes. And the new terminal's light, beauty, amenities, and sheer solidity have literally changed the quality of his working life—it's "like night and day," says Kailer.

The 160,000-square-foot, three-story building takes its cue from the horizontality and colors of its rugged landscape. The canted bronzed Cor-Ten steel of its facade echoes the hues of the nearby forests and suggests the rigor, energy, and hardiness of the community it serves. The structure itself seems to emerge right out of the land: the upper roadway at departures level serves as the roof for the ground-floor arrivals level, making a seamless connection between the

building and its surroundings.


The first thing you notice when you step from a plane is a bountiful sense of welcome, with daylight spilling in from floor-to-ceiling glazing. "Usually, in the arrivals area, you're herded into a dimly lit basement with no natural light at all," says firm principal in charge Steve McFarlane. "At Fort Mac, it's actually the grandest part of the airport." Daylight even seeps into the sequestered baggage-handling section on the east side of the ground floor via a series of slot windows—a workplace amenity almost unheard of in conventional airport design. The only sections that are strictly shielded from daylight are the security-screening offices that demand complete privacy.



MATERIAL CUES The engineered-wood ceiling is one of the longest continuous spans of CLT in North America (above). A wall clad in white laminated-MDF tile provides an acoustic buffer opposite the metal-slat "curtain" (opposite, left). Information screens and receptacles are discreetly embedded in terminal walls (opposite, right).

113







While a central interior stairway is sheathed in a steel alloy, the main passenger circulation and lounge areas are, by and large, defined by wood. Glulam beams hold up wide planks of cross-laminated timber (CLT) - a high-strength engineered spruce-pine-fir super-plywood made in British Columbia at one of only two facilities in North America. Beneath, an elegant oak veneer clads the wall along the gate waiting areas, its perforated surface serving as a conduit for sound-absorbing acoustic panels that are concealed discreetly behind it.

The muscularity of the forms and the material palette dovetails with the nature of the end-users: strapping, hardworking men and women-though, to be sure, mostly men. "We wanted the airport to reflect the community," says McFarlane. The firm has won acclaim for an art gallery, fashion boutique, and many high-end homes, but Fort Mac is another story altogether.

The long shoebox-like volume is broken up into discrete sections that read as intimate, demarcated by shifts in ceiling treatment and wall cladding. Most dramatically, a floating upper-level scrim of vertical slats, made of flat bars of white powder-coated steel, evokes the region's famed Northern Lights when illuminated. The designers have kept internal clutter to a minimum by embedding the waste receptacles and gate numbers in the walls and tucking the sprinkler system and other mechanicals-painted blackin gaps between the ceiling's CLT slabs. Additional sound absorption is integrated into the second-floor walls by way of acoustic insulation installed behind perforated laminated-MDF strips that read as tiles. Through this sort of careful streamlining and architectural clarity, the terminal provides what passengers arguably need more than anything: a sense of calm and quiet.

The plan was conceived so that it can expand in the future. In a town of hastily constructed buildings, whose previous airport was one step up from a Quonset hut, the new terminal is a harbinger for the future, figures Kailer, echoing the sentiments of many of his fellow workers. "It sends a message that it's built for the long term." ■

Adele Weder is a Vancouver, British Columbia-based architectural writer and curator.



## Contact AGS on your next project for:

- Budget Pricing
- Custom Designs
- Design Assistance
- Span Capabilities
- Preliminary Engineering







#### AGS specializes in the fabrication of:

Sunshades or Sun Control Devices Vertical Fins
Decorative Grilles Interior Light Shelves
Aluminum Trellises Canopies

#### Contact AGS today!

9950 W. 190th Street Mokena, IL 60448


(708) 479-9458

(708) 479-9478

Tell Free (866) 499-1122

www.agsshade.com

CIRCLE 66





You've looked to Tournesol Siteworks for solutions for over 35 years - from pots & planters to living walls and site furnishings. **Our new thermally-modified Boulevard wood**, especially when paired with the durable cast aluminum ends in our Australian-designed Brisbane Bench, has the same kind of staying power. Boulevard has the durability of ipe, but is **100% chemical free**, **FSC certified**, and harvested and processed in the US.

#### BETWEEN LANDSCAPE +ARCHITECTURI

tournesolsiteworks.com | 800-542-2282

# FROM NOW ON, THE SUN REVOLVES AROUND YOU

It's time for a more intelligent window







# Straight Story On Curves

Fabrication advances allow architects to make glass buildings that are not only transparent or translucent but sculptural. By James S. Russell, FAIA REFLECTIONS OF passing ships move constantly across the rippling, patterned surface of the Elbphilharmonie, a concert hall, hotel, and luxury apartment complex nearing completion on a riverfront site in Hamburg. Ascan Mergenthaler, Herzog & de Meuron's senior partner, describes the sensuous mixture of curved and flat panels atop a brooding 1966 brick cocoa warehouse as "hard and liquid, and at the same time reflective as well as translucent."

Technical innovation has made curved—also called bent—glass newly versatile. Aesthetic motives vary. While Basel-based Herzog & de Meuron wanted a surface that would react to changing light, Chicago's JAHN is using curved glass to soften the silhouette of 50 West, a 64-story residential tower with rounded corners rising in Lower Manhattan.

More varied and durable coatings for con-

trolling heat gain and glare have improved the performance of curved glass. New vacuum-deposition techniques have made coatings tough enough to be applied prior to a variety of manufacturing steps, says Bruce Milley, the architectural design manager of Guardian, a major supplier to glass-bending fabricators. This improves visual consistency, permitting calibration of thermal properties, reflectivity, and solar heat-gain coefficient, he explains.

Curved insulated glazing units (IGUs)—typically made of two sheets of glass separated by a sealed air- or gas-filled gap—are now possible, even at large sizes, though they remain challenging to manufacture. Giles Robinson, a partner at Foster + Partners in London, points to improved tolerances, which means less waste, he says. Still, every piece must be bent individually, explains Daniele Petroni, a project manager at Permasteelisa North







America, which engineers and installs complex facade systems. The process of heating the glass, draping it over a mold, then cooling it down, demands enormous attention to maintaining exact dimensions and avoiding surface distortion.

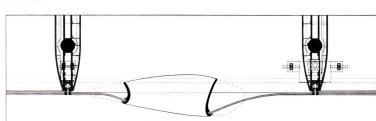
Diverse installation tactics help realize the elusive qualities of transparency, translucency, and reflection. The curved-glass IGU panels in JAHN's 50 West are conventionally detailed, with the glass attached on all sides to aluminum extrusions. Foster + Partners, by contrast, uses bravura engineering to minimize the visible profile of framing and structure at Fortaleza Hall, a visitor center that opened in 2010 at the SC Johnson headquarters in Racine, Wisconsin, known for its Frank Lloyd Wright buildings. Fortaleza, a 132-foot-wide oval in plan, has only slender external columns holding up the projecting roof, which shades the glass wall to minimize reflections and solar heat gain. The architects were able to use single-glazed units because only the base of the cylindrical exhibition space, below grade, requires tight temperature control. Narrow T-shaped horizontal rails support glass panels more than 17 feet long and 7 feet high while cables tensioned between the roof and foundation stiffen the entire wall system. The pavilion anticipates the quarter-mile-diameter doughnut-shaped headquarters that the firm has designed for Apple in Cupertino, California. It will be clad in giant bent-glass panels more than 30 feet long and 10 feet high.



SECTION



ELEVATION



BALCONY RAILING DETAIL



**ELBPHILARMONIE** The mixed-use complex designed by Herzog & de Meuron for a riverfront site (opposite) in Hamburg has two kinds of bent glass, shown in mock-up (top, left): IGUs that bulge in or out to allow for a swiveling ventilation panel (bottom, right), and laminated panels that seemingly droop to create a balcony railing (top, right).







FORTALEZA HALL The curved glass facade system at Foster + Partners' visitor center on the grounds of SC Johnson headquarters in Racine, Wisconsin, is stiffened by cables tensioned between the roof and the foundation.

On a former horse pasture in New Canaan, Connecticut, a 1,400-foot-long pergola snakes down a slope. Once the \$60 million project is complete next fall, this "river," as it is referred to by its Tokyo-based architect, SANAA, will frame views into a 75-acre nature preserve and retreat. Spaces along the river, including a library, a dining room, and an indoor amphitheater—where the nonprofit Grace Farms Foundation will host events focusing on faith, the arts, and justice—will be almost invisible because they are being enclosed in curved walls of transparent glass.

The broad roof at Grace Farms shades the walls and minimizes reflections, while curved IGUs were chosen for their thermal performance. Painstaking fabrication has minimized the visual interruption caused by the vertical joint at the meeting of panels as large as 12 feet tall and 7 feet wide. The joint itself is about ½-inch wide, but spacers and sealants—covered by a fritted strip for neatness—help it read like a hairline. "SANAA didn't build the architecture around the limitations of insulated units," says Andy Klemmer, project director of the Paratus Group, the project manager. "We set new boundaries for IGUs, to

**50 WEST** Curved IGUs mounted within aluminum extrusions soften the edges of a 64-story residential tower designed by JAHN rising in New York City.

accommodate the architecture."

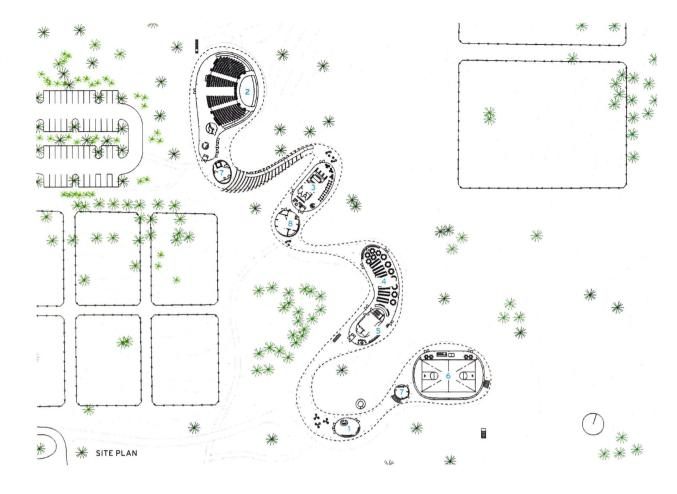
Two types of curved glass are used at the Elbphilharmonie which, after numerous delays and ballooning costs, is now slated to open in January 2017. In some places, one edge of a IGU panel bulges out or is sucked in, and the resulting gap is filled with a swiveling ventilation panel. Elsewhere, laminated glass flares out from the wall like a wine flute, shaping a balcony rail as a drooping curve.

Glass this complex can require as many as six fabrication steps, with coating, bending, heat-strengthening, laminating, silk-screening, and assembly into insulated units, says Guardian's Milley. At the Elbphilharmonie, a cloudlike dot pattern was silk-screened around the edges of panels, inscribing transparent ovals that express the rhythm of spaces inside and help shield the interior from the sun while maintaining translucency.

With fabricating and installation choices so varied, "there's no rule of thumb," says Milley, to estimate the additional cost of bent glass. Conventionally sized units mounted in framing off-site reduce the premium. Yet the reason to use bent glass is often to achieve an extraordinary clarity or alluring tactility, which can entail labor-intensive fabrication and installation. Some clients will go the extra distance: "At Grace Farms, we have an incredibly patient client willing to take some risks," Paratus's Klemmer explained. "They wanted to make the building exceptional."

James S. Russell, FAIA, writes about architecture for several publications and blogs at JamesSRussell.net.

- 1 FOYER
- 2 INDOOR AMPHITHEATER
- 3 LIBRARY
- 4 DINING
- 5 LIVING
- 6 GYMNASIUM
- 7 RESTROOM
- 8 OFFICE





#### **GRACE FARMS**

For a 75-acre nature preserve and retreat in New Canaan, Connecticut, SANAA has designed a 1,400-foot-long pergola that snakes down a slope (below). Curved glass panels, some as large as 12 feet tall and 7 feet wide, now being installed (left), will enclose programmatic elements, including an indoor amphitheater, library, and dining room.






# Reflections on the Box

A new addition to the Corning Museum of Glass by Thomas Phifer and Partners continues a tradition of architectural invention at





IT GOES WITHOUT saying that the material of choice for a glass museum is glass. At the Corning Museum of Glass in Corning, New York, this has been the case for every incarnation of its sprawling structure, beginning with the original 1951 International Style building by Harrison & Abramowitz, though the glass-block portions of its facade are now interior walls. A free-flowing addition by Gunnar Birkerts (1980) features a peculiarly tinted, steel-backed, rolled-glass facade over an angled mirrored surface, while Smith-Miller & Hawkinson's 2001 cable-stayed contribution is animated with glass stairs, freestanding glass walls, and glass walkways.

This month, a new addition opens. Though connected to the earlier constructions, it is as different from them as they were from each other. "We wanted our building to be a quiet voice in that ensemble," explains Thomas Phifer, architect of the new 100,000-squarefoot Contemporary Art + Design Wing. Taking a reductivist approach, Phifer was inspired by the vitrines that typically house museum objects, which led to an extreme decision for a complex building type: his museum, like those display cases, would employ a single layer of glass to encase the 26,000-square-foot, one-story gallery and lower-level offices. (The new wing also links to a historic factory building renovated to contain a 500-seat facility for glassblowing demonstrations.)

The result is a pristine, frosty-white glass box with a visual simplicity that belies its underlying complexity. Thomas Phifer and Partners worked with structural engineers Guy Nordenson and Associates to create hefty but sinuous interior walls that take on much of the structural duty and house mechanical equipment, allowing the glass-clad exterior walls to be designed as a light steel frame. The 20-foot-tall cast-in-place curving concrete walls are topped by 31/2-inch-wide and 4-footdeep precast-concrete beams. Spaced 3 feet, 2½ inches apart, the slender beams direct daylight from the skylight-covered roof to the floor, where the large contemporary glass works-which, unlike many types of art, are unharmed by sunlight-will sit.

The real innovation, however, happens at the facade itself, where the glass transitions from rainscreen to window—a highly unusual design that maximizes the glass size and creates a skin with very few joints.

The facade's 10½-foot-wide glass panels, on average 19 feet, 8 inches tall, are stacked three

**MINIMAL EXPOSURE** The addition's pristine exterior masks a series of inventive details that made it possible to sheathe the structure in a single layer of glass with few joints.



high, each one supporting the one above it and transferring dead loads to the foundation. The 140 panels were fabricated in Germany by Thiele Glas. German facade contractor MBM Konstruktionen coordinated their assembly at Thiele's factory, affixing aluminum supports to the back of the glass with structural silicone. These coat-hook-type elements fasten onto U-channels mounted on the building's exterior sheathing, facilitating installation.

Most of the perimeter walls that visitors will experience from within the gallery comprise an interior stud wall, the building frame, a rainscreen cavity, and the glass cladding, for a typical depth of 3 feet, 11 inches. But select zones consist of just 1-inch-thick low-iron glass, without vertical mullions, to provide views. These include the "porch," a display area along the building's northern edge with a 144-footlong window that overlooks Corning's campus. Another large window, on the east elevation, has glass panels that are 24 feet, 4 inches tall.

**SUNSPOTS** The gabled roof features a combination of opaque panels and transparent and translucent glazing (left) that allows sunlight to pour between the concrete beams over the gallery (below).



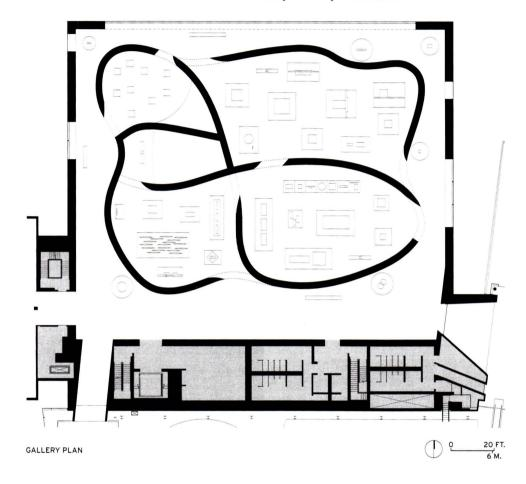
The PVB interlayer between the two ½-inchthick sheets of fully tempered, laminated glass features an opaque white color where it passes in front of the cavity wall. Where it is used as vision glass, it is covered by a white dot-frit pattern.

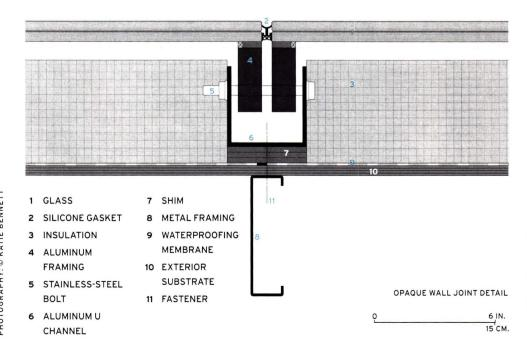
That transition, where the weatherproof enclosure goes from a nearly 4-foot-thick insulated wall to a 1-inch-thick piece of glass, required an inventive detail. To keep water out at the windows, the silicone membrane wraps the mullion at the head, sill, and jambs, and is clamped and sealed to the window perimeter. "It sounds like a typical waterproofing detail, but it's used in a unique way because we have to drain all the water out between the joints of the glass," says Jessica Young, a senior associate at facade consultant Heintges & Associates.

Draining water, especially from melting snow, was also a concern on the roof. But this was achieved with a series of gables, each designed as a three-hinged arch, with gutters at each trough, concealed behind a fairly traditional parapet that extends past the skylights. The skylights feature insulated glass panels—some transparent, some acid-etched for translucency—made domestically by Viracon, and a number of opaque white metal panels, that combined allow up to 450 footcandles of light inside the gallery on a sunny day.

Phifer's minimal environment offers few distractions. "If you have a detail that shouts more than the works themselves, you've done a disservice to the works," he says. "Here, the poetry of the light, the systems, and the structure are all wound up together."


**CURVES IN THE SQUARE** Hefty but sinuous interior walls made of cast-in-place concrete support much of the structure, allowing the perimeter walls to be designed as a light steel frame.







**OFF THE HOOK** The large glass panels were delivered to the site pre-assembled with coat-hook-like supports already affixed to their backs for easy installation.



THE DOUBLE-SKIN curtain wall—an enclosure system that consists of two facades separated by a cavity—has long been a popular approach to all-glass buildings in Europe, in part due to higher energy prices and tougher energy codes there. But such walls have begun to proliferate in other parts of the world as a way to satisfy the sometimes competing goals of transparency, efficiency, and occupant comfort.

One of the highest-profile double-skin buildings under construction now is Gensler's tapering and twisting Shanghai Tower. At 121 stories and 2,073 feet, it will be the world's second-tallest skyscraper when completed later this year. The building, which includes office space, a hotel, and a conference center, is organized like a tiered wedding cake: nine cylinders with gradually smaller diameters-each between 12- and 15-floors tall-are stacked one on top of the other. Between each zone, triangular two-story mechanical floors serve as platforms for 21 public atria or "gardens in the sky," enclosed by the tower's outer and inner curtain walls.

The outer skin, which helps define the skyscraper's serpentine form, consists of laminated glass within aluminum extrusions supported by radial struts and encircling girts. The inner skin's aluminum curtain wall, supported by the office and hotel floors' circular slabs, is made up

of insulated glass units (IGUs).

The atria in between the two layers will do more than offer office workers a place to eat lunch. The spaces will also perform as a climatic buffer, explains Alan Hung, a principal at Cosentini Associates, the tower's mechanical engineer. These spaces will be maintained at temperatures that are cooler than the outdoors in summer by taking advantage of so-called "spill air": used air from the tower's interior that will be recirculated through atrium. In the winter, when the recirculated air is warmer than outdoor temperatures, the strategy will reduce the amount of heating needed. And since only the lowest 8 feet of each roughly 190-foot-tall atrium is occupied, the space can be kept comfortable "with very little energy input," points out Benedict Tranel, a Gensler principal.

In New York, architects from Renzo Piano Building Workshop (RPBW) are using a double skin to enclose the Jerome L. Greene Science Center—a 9-story, 450,000-square-foot neuroscience lab under construction on Columbia University's new campus in northern Manhattan. Here the skin is the logical result of the 17-acre academic precinct's master plan designed by RPBW and Skidmore, Owings & Merrill which is intended to be permeable to the neighborhood around it. The plan has such features as publicly accessible green spaces



- 1 CIRCULAR FLOOR SLAB
- 2 OUTER SKIN
- 3 INNER SKIN
- 4 TRIANGULAR
  MECHANICAL FLOOR
- 5 CIRCULAR GIRT
- 6 RADIAL STRUT





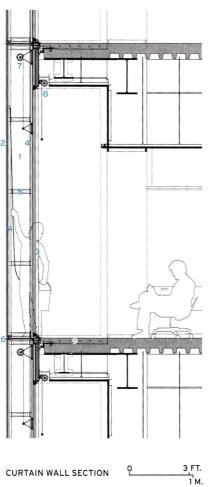


#### JEROME L. GREENE SCIENCE CENTER

Renzo Piano Building Workshop is enclosing its new lab building (above) for New York's Columbia University in a highly transparent double skin (right). The 16-inch-deep unitized curtain wall arrived at the site assembled into panels 7 feet, 101/2 inches wide and two stories tall. These included both skins as well as cavity shades.



- 1 CAVITY
- 2 LAMINATED **GLAZING**
- IGU
- ALUMINUM **MULLIONS**
- **BRACKET**
- **CAVITY GRILL**
- **CAVITY SHADE**
- INTERIOR SHADE
- 9 RADIANT FLOOR



and ground-floor retail. "The transparent building envelope is an extension of this philosophy," says Philip Pitruzzello, Columbia's vice president in charge of the new campus's development.


Though RPBW's building is shorter and has a different program from Gensler's tower, the composition of its curtain-wall elements is similar, though not identical. The envelope's outer skin consists of laminated glass, while the inner one is an IGU, albeit one with an interior-facing lite that is laminated. This additional layer helps keep out sounds such as the rumbling of a train that passes by the building on elevated tracks, explains Mic Patterson, vice president at Enclos, the curtain

wall's fabricator and installer.

The primary difference between the configuration of the curtain walls on the two buildings is the distance between the inner and outer skin. In New York they are separated by only a 16-inch cavity rather than by occupiable space, a cavity just wide enough to house automated shades that prevent solar gain (the building will also have interior automated shades to mitigate glare). Like Shanghai's atria, although much narrower, the cavity still makes use of spill air to create a thermal buffer. The strategy is especially appropriate for labs because of their high ventilation requirements, points out Scott Frank, a partner at Jaros, Baum & Bolles, the project's mechanical

engineer. This air, which would typically be vented from the building, is essentially a "free resource," he says.

Because of the buffer that the envelope system provides-along with a host of other features, including heat recovery, state-of-the-art lighting controls, and chilled beams - Columbia's new lab building is expected to be about 30 percent more efficient than required by code. For the Shanghai Tower, such savings are predicted to be about 21 percent. But efficiency isn't the only reason to use a double curtain wall-at least not for Gensler's Tranel. "It provides the opportunity to create something spatial," he says. "It's an architectural solution rather than a technical one."



# DELIVERED IN UNDER 30 DAYS

WHEN STANDARD ENTRANCES WON'T DO. Whether it's Chicago's high wind pressures, or the 300,000 daily riders at New York's Fulton Center, CRL-U.S. Aluminum Balanced Doors are engineered and tested to withstand maximal wind and traffic applications while effortlessly accommodating ADA accessibility needs. CRL-U.S. Aluminum manufactures Balanced Door solutions that empower architects to specify with confidence and eliminate the need to compromise design intent in the interest of budget or lead time. Our robust manufacturing capabilities allow us to deliver exceptionally crafted Balanced Doors in LESS THAN 30 DAYS that are competitively priced compared to traditional swing doors — an offer no other manufacturer can match. Never compromise. Specify confidently, specify CRL-U.S. Aluminum.








Made in the U.S.A.

To learn more about our complete Balanced Door solutions, visit crl-arch.com/balanced-doors or call us at (800) 421-6144 ext. 7700









Whatever you have in mind for your next ambitious project, you should have our Special Applications Glass in mind too. Pilkington **Optiwhite**<sup>TM</sup> is so versatile, it can be specified for a surprisingly wide range of applications. Our extra clear, low-iron float glass is virtually colorless and has excellent light transmission, making it the ideal choice for applications where glass edges are visible or where transparency and purity of color are desired. Pilkington **OptiView**<sup>TM</sup> has low-reflective andUV blocking properties which make it perfect for any display, showroom or storefront applications. Pilkington **OptiView**<sup>TM</sup> also minimizes visible light reflectance to less than 2 percent.







**FROM INSIDE OUT** By making the Shun Ye towers' typical vision-glazing panel wider than it is tall, the architects will provide occupants with a field of view with fewer obstructions (above). A visual mockup of a portion of the facade (below) includes products from various manufacturers.



will be positioned between a skinny lower lite and a highly insulated spandrel panel. "Instead of thinking vertically, we turned the module on its side," Holt says, to provide a wider field of vision for occupants.

Size isn't all that matters when it comes to selecting the right cladding. As the architects evaluate the Shen Ye towers' potential suppliers, they are considering the performance and appearance of their coatings, frits, and low-iron glazing—glass that is ultra-clear with a reduced greenish tint. The project team will also be keeping an eye out for surface imperfections like those known as "roller waves"—an optical distortion that can result from heat tempering or heat strengthening.

Factors that could compromise the precision of the skin aren't limited to the manufacturing process. Problems during assembly, transportation, and installation can mar the facade. Even a building's day-to-day operations can blemish a meticulously detailed enclosure. Holt points to "pillowing"—a slight but visible bowing of the skin caused by a pressure differential between a tower's interior and exterior imparted by mechanical systems or the stack effect.

SOM's method for combating this phenomenon involves IGUs with extra-thick-5% inch—outer lites, which will also help counter the wind deflection caused by the region's occasional typhoons. But the all-glass skin will still be much lighter than other cladding schemes, such as masonry with ribbon windows, he says, and "it makes beautiful buildings." ■

100 trucks a day.1 busy agent.1 west-facing facade.No shades.

Agents at the Torrington Port of Entry in Wyoming were forced to adopt a unique dress code. Their job requires them to record detailed information from each truck that enters the station. But blinding sunlight made it necessary to wear hats and sunglasses inside all day, all year long. And it was often too hot in the space, even in winter. Discomfort was impeding workflow and affecting efficiency.

Then SageGlass was installed. Now the windows tint electronically to block heat and glare. The trucks are monitored comfortably, any time of the day. And the agents are cooler than ever, even without their sunglasses.

See more SageGlass transformations at sageglass.com. SageGlass is a product of Saint-Gobain.

SageGlass

Glass that tints on demand.

SAINT-GOBAIN

# MADERIAM

#### This Steel Fabricator Has a New Assistant

Used to be you had to move paper. Lots of it. A change here, a change there. Run out to the plant, make sure everyone's on the same page. Reprint the drawings. Distribute them. Heck, the paper cost could put you at a loss. And the time involved!

Jake Thomas suddenly found himself the owner of Thomas Steel. So when this third generation was called into action to lead his team, he quickly found out he needed some changes. The process was inefficient.

Brought in new assistants. Jake equipped his entire 55,000 sq. ft. plant with 44 iPads. And he taught everyone in the plant how to use them. "They thought I was crazy," he says. "Until the results started to happen almost instantly."

Like saving money – around six figures. Like saving time – thousands of hours. And Jake says it's just the beginning. "What iPads do more than anything else is expedite networking," he says. "It puts us all on the same page. And that's a competitive advantage in any business."

In the digital age, to be competitive, you have to move fast – faster than the competition. It's no longer ready-aim-fire. It's aim-fire-aim-and fire again. And again. With his new assistants, Jake Thomas is always ready. And putting himself in a very competitive position. All the time.

Today's Steel Fabricator. Jake Thomas. And his new assistants.

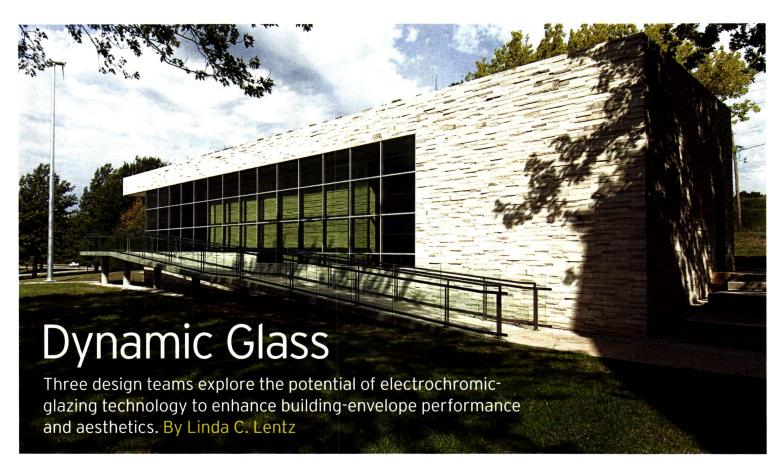


There's always a solution in steel.

312.670.2400

www.aisc.org/madeinamerica





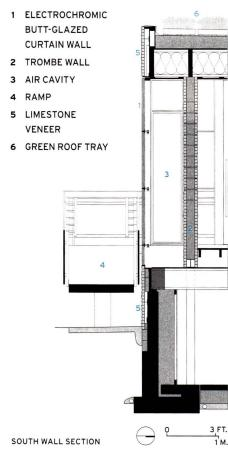
**SITUATED ALONG** a main approach to the University of Kansas, the Center for Design Research (CDR) touts a sustainable strategy within a taut modernist skin made of limestone tailings and glass.

Designed and built in 2010 and 2011 by architect Dan Rockhill with Studio 804 (a graduate program he directs at the university's school of architecture), the super-insulated, wood-frame building is LEED Platinum and Passive House-Certified. Unique to a passive building is the lack of shading devices on its butt-glazed south-facing curtain wall. To escape the strictures of a typical "green" building envelope, the architects employed a relatively new glazing made by SageGlass on that elevation-one that uses electrochromic (EC) technology to modify the glass, so it tints dark to block the brutal Midwest sun in summer and remains clear during the winter to capture solar heat on a limestone trombe wall 2 feet behind it.

Electrochromic glazing is gaining traction with an increasing number of architects and sustainability professionals for its ability to manage solar heat gain, visible light transmission (VLT), and glare. One of two architectural dynamic glazing technologies, this "active" system has been commercially available for just a little more than a decade. It comprises a double- or triple-pane insulated glazing unit



**CENTER FOR DESIGN RESEARCH** This LEED Platinum and Passive House-Certified project at the University of Kansas features a trombe wall behind an electrochromic butt-glazed curtain wall developed with SageGlass.





(IGU) with an electronically chargeable metaloxide coating applied to the interior side of its outermost pane. When activated by a lowvoltage current, the coating shifts from a clear to a dark state, varying among four VLT levels. Programmed by the manufacturer to tint in response to location and orientation, EC systems include sensors that monitor existing sky conditions and manual overrides for specific needs. (The second dynamic option, thermochromic glazing, uses a film that tints when warmed by the sun. While effective for managing heat gain, it cannot be controlled and does not block glare well in cold weather.)

The ability to simplify the architecture and still satisfy Passive House criteria by tailoring the controls of the CDR's facade is what most appealed to Rockhill and his crew. Meanwhile, in northern California, Sharp Development, working with green engineering consultants Integral Group and RMW Architecture, used the material to transform a 1970s tilt-up struc-



THE CONNOR GROUP HEADQUARTERS Moody Nolan installed View Dynamic Glass above the atrium of this headquarters building in Dayton, completed in 2014. The glass keeps the space comfortable in all seasons.

#### **435 INDIO WAY**

Completed in 2014, this 30,000-square-foot spec office building in Silicon Valley was designed to be a net zero energy-cost facility. It is glazed on the east, south, and west sides with View Dynamic Glass. An overhang above the entrance on the south side assures its glass remains in a clear state longer.





ture-located at 435 Indio Way in Sunnyvaleinto a net zero energy-cost spec office. To do this, the design team wrapped the 30,000square-foot, one-story building with a highly insulated envelope that operates in tandem with rooftop photovoltaics, precisely configured motorized skylights that diffuse daylight for maximum spread, and a pattern of EC fenestration from View Dynamic Glassincluding operable, motorized windows-on the south, east, and west elevations. This glazing was critical to the scheme, says Integral Group principal John Andary. "Controlling the glazed areas so no direct sunlight penetrates the building allowed for a small and simple HVAC system-much smaller than we would normally put into a building like this."

On the recently completed headquarters of the Connor Group, a real-estate investment firm in Dayton, Columbus, Ohio-based Moody Nolan used more than 4,800 square feet of View's EC glass over the atrium and in the west-facing conference room and east-facing curtain wall to reduce heat and glare. The firm is also about to complete a technology center for a Louisiana-based telecommunications company, which features 37,000 square feet of EC glazing.

Manufacturers of the glazing continue to improve its quality and performance-with progressively smarter controls, gradations, and variations of VLT and hue, larger panels (up to 5 feet by 10 feet, to date), and more shapes than rectangles. Ultimately, says Moody Nolan partner Daniel Pickett, quite aside from aesthetics and comfort, "the secret to this technology is going to be demonstrating the savings on energy costs. Once that can be documented, we will see other projects."



# Our Wood Adapts to Creativity

The architect's imagination is boundless, dreaming the impossible and making it possible. **Prodema** is capable of moulding to these dreams, however impossible they may seem.

#### **PRODEMA NORTH AMERICA**

5582 N.E. 4th Court, 7B Miami, FL 33137 • Tel: 305-756-2062 Email: sales@formasinc.com

CIRCLE 13



Prodema

NATURAL WOOD BEAUTY

www.prodema.com






# The Future Is Crystal Clear

Architects, scientists, and manufacturers look toward emerging technologies and materials to develop the next generation of glass and glazing products. By David Sokol

INNOVATIONS IN GLASS



THE 1970s energy crisis spawned a golden age of research that yielded low-emissivity coatings, among other advances in glazing technology. Today's eco-building movement has spawned new inquiries into the material, resulting in a next generation of performance glass with even greater efficiency.

The concept of sandwiching an insulating layer of air between two glass lites dates as far back as the early 18th century, when Daniel Defoe described the double-glazed windows of Siberian homes in his sequel to Robinson Crusoe. Insulated glass units (IGUs) proliferated in the latter half of the 20th century, and, over this time, manufacturers began to fill the space between double- and triple-pane windows with more thermally efficient gases.

Gas-filled windows tend to be thick and heavy, however, making them difficult for historic and retrofit projects. Vacuum-insulated glazing (VIG) eliminates the gas altogether. Best suited for cold-weather climates, current VIG units rival the performance of triple-pane windows at a fraction of the thickness, but at a much higher price. The Pewaukee, Wisconsinbased company V-Glass is developing a new VIG assembly whose cost should be comparable to triple glazing. It comprises two glass panes separated by a patent-pending spacer system that, CEO Peter Petit says, "prevents panes from bowing and reduces the risk of the scratching of low-emissivity coatings." Unlike some existing VIG products, V-Glass comprises a flexible metal-foil edge to further mitigate potential bowing, which can cause the glass surfaces to touch and transfer heat. Petit expects his system to be available within the

next several years, at which point he will license it to manufacturers of residential windows for installing in their own frames.

Swiss architect Dietrich Schwarz has also set his sights on the cavity within a window assembly, in this case filling the thermodynamic glazing he created, GlassX, with calcium chloride hexahydrate. This phase-change material, with a room-temperature melting point, absorbs convective heat and solar gain, and releases it upon recrystallization. The nontoxic salt does not block visible light transmission, appearing translucent in its solid state and clear in its liquid state. GlassX assemblies can achieve a U-factor of 0.07.

Buildings featuring GlassX have been oper-

and the company's chief technology officer, Martin Schröcker, expects specifiers in North America (through Greenlite Glass Systems) to follow soon. Later this year, the company will offer phase-change areas of any height, which, Schröcker says, "gives architects more aesthetic flexibility." Previously, GlassX assemblies could not exceed 10 feet. The maximum width remains 61/2 feet.


ating in Germany and Switzerland since 2005,

Most studies of high-performance glass manipulate solar thermal gain to reduce energy consumption. In 2010, a group of scientists at MIT-Miles Barr, Vladimir Bulović, and Richard Lunt-began transforming surfaces like glass lites or plastic film into photovoltaic systems. They've started a company, Ubiquitous Energy, in Menlo Park, California, to market the technology they produced, ClearView Power.


ClearView Power's see-through photovoltaics are organic molecules, vapor-deposited on a clear substrate, that absorb all the energy from the sun except for wavelengths that appear to the naked eye. The transparent coatings include semiconductor materials and electrodes channeling electricity to an external circuit. While this invention does not yet produce as much energy as standard photovoltaics, ClearView Power's invisibility allows integration into greater areas of the building envelope.

Whether through generating power or saving energy, the developers of glazing products continue to explore how glass can address the increasingly complex needs of the built environment, enabling architects to maximize creative expression, building performance, and occupant comfort.

**CUTTING EDGE** GlassX thermodynamic glazing (top) transitions from a clear to translucent state. Ubiquitous Energy's ClearView Power is a clear photovoltaic coating that can be applied to glass (below).







Learn more via CEU - http://ceu.construction.com/article.php?L=418&C=126

Inset: Whitney Museum - Renzo Piano Building Workshop Above: Painswick Library - ZAS Architects


www.castconnex.com



# products glass & glazing A BUMPER CROP OF HIGH-PERFORMING AND

DECORATIVE GLAZING PRODUCTS ARE DELIVERING ON LIGHT, VIEWS, SAFETY, AND STYLE. BY SHEILA KIM













#### Fireframes ClearFloor System

#### Technical Glass Products (TGP) fireglass.com To expand Northwestern University's Engineering Life Sciences building, Flad Architects constructed a five-story infill bridging two existing wings. The Fireframes glass floor system used in the addition's fifth level diffuses light to the ground floor atrium and surrounding areas housing equipment sensitive to direct sunlight, while also meeting stringent fire and life-safety codes. CIRCLE 210

#### Galaxy + Level Design Collection Galaxy Glass & Stone galaxycustom.com

Collaborating with wall-decor manufacturer 4walls, Galaxy Glass & Stone has expanded its offerings with new graphics that range from flocked patterns to nature motifs. The imagery can be scaled to different sizes and is encapsulated in glass for use as walls in office, hospitality, retail, health-care, institutional, and even residential settings. The designs come in opaque, transparent, translucent, or satin finishes, CIRCLE 215

#### Metal Network

#### Pulp Studio pulpstudio.com

A total of 10 graphic patterns-ranging from grids to dots-are rendered in metallic-ink interlayers for this laminated-glass collection by Pulp Studio. All are available in custom panel sizes up to a maximum of 60" wide x 180" high, in four thicknesses from  $\frac{5}{16}$ " to  $\frac{13}{16}$ ", and with clear, low-iron, mirrored, colored, or textured glass. Safety treatments can be applied to panels 7/16"-thick and up. circle 211

#### Bird Safe Low-E Acid-Etched Glass Walker Glass Co. walkerglass.com

PPG Industries and Walker have partnered to introduce a product that offers all the benefits of PPG's low-E Solarban glass while also preserving avian wildlife. Studies show that visual markers on the outer surface of the glass can significantly reduce the chances of bird collisions, so Walker's AviProtek acidetching is applied to the outside face in stock linear, striated, or custom patterns. Full surface etching is also available. CIRCLE 214

#### Decorative Glass Rainscreens

#### Bendheim bendheimrainscreens.com

This compression fitting rainscreen systemwhich does not require cutouts or holes in the glass-allows for quick and easy transformation of a new or existing facade. For the Rif Community Center in Salzburg, Austria, Klasz Kleeberger Architects used the system to create a sloped, ventilated rainscreen comprised of vertically and horizontally overlapping etched-glass panels. CIRCLE 212

#### **Unity Series**

#### Joel Berman Glass Studios jbermanglass.com

This decorative glass was introduced in 2008, but the project for which it was conceived has only recently been completed. HOK turned to the glass studio when designing a world-class airport in Doha, Qatar, commissioning glazing to line various passenger corridors (shown). Berman senior designer Saleem Khattak drew on Islamic art and motifs to devise the collection's geometric patterns, which are screenprinted with white ceramic-frit ink. CIRCLE 213











#### SunGuard Spandrel HT

Guardian sunguardglass.com

Guardian uses a proprietary system that permanently bonds coatings to spandrel glass, resulting in higher opacity levels ideal for concealing unsightly mechanical components between a building's floors. Since this product is part of the SunGuard line, it also offers excellent solar control. Available in white, gray, and black, the glass is stocked in two sizes: 96" x 130" and 100" x 144". CIRCLE 216

### SuperWall

#### Wausau viracon.com

At a University of Minnesota wellness center in Minneapolis, Studio Five Architects and Cannon Design introduced light and views by running a ribbon of Wausau's structurally glazed SuperWall system along three of the four facades, wrapping a rounded corner in the process. The curtainwall is fitted with a mix of clear and silk-screened VE1-3M low-E insulated glass by Viracon to ensure occupant comfort and semi-privacy. CIRCLE 221

#### Okasolar S

#### Okalux North America okaluxna.com

The Mariners Harbor Library (shown) on Staten Island, New York, gets ample natural reading light without the discomfort of solar heat gain, courtesy of Okasolar S. The system diffuses daylight using fixed mirrored louvers sandwiched between glass sheets. A\*PT Architecture specified the product for both the east and west facades of the library, as well as for an expansive stretch of skylights. CIRCLE 217

#### **Dapple Color Pressed**

3form 3-form.com

Offered through 3form's Pattern+ Color program, this linear-dot pattern for decorative architectural glass can be specified at four scales in more than 10,000 colors. The resulting laminated glass is well suited to corporate, health-care, and hospitality settings as dividers, interior walls, and doors. Panel sizes are 48" x 96" or 48" x 120" in six thicknesses ranging from 5/16" to 11/16". A total of 28 designs are available in Pattern+ Color. circle 220

#### **Skyline Design Exterior Glass**

Skyline Design skydesign.com


A fixture in the glass business for more than 30 years, Skyline has completed just a few exterior glazing projects on a custom basis. Now the company is making it a standard service to provide its proprietary etching process for building skins. An example includes a 15' x 22' window with artwork by Larry Kirkland, on a Lehigh University building by Bohlin Cywinski Jackson Architects. cIRCLE 218

#### **Digital Ceramic Printed Glass**

Dip-Tech dip-tech.com

The Glass Farm (shown) in the Dutch town of Schijndel houses public amenities, restaurants, and shops within an entirely glazed container that pays homage to the region's historical farms. Architecture firm MVRDV and photographer Frank van der Salm pieced together local farm imagery for AGC Glass Europe to print the final composition onto 500 glass panels using Dip-Tech's digital ceramic printing technology. CIRCLE 219











#### **OUR PRODUCTS:**

Exhaust Hoods & Filtration • Exhaust Fans Demand Control Ventilation • Utility Distribution Dedicated Make-Up Air • Factory-Built Ductwork **CORE Fire Suppression** • **Pollution Control** 

#### MANUFACTURING FACILITIES:

Redding, CA • West Union, IA • Youngsville, NC Muskogee, OK · Bedford, PA · Groveland, FL

#### Find us nationwide:

- Sales Offices
- Display Centers
- Field Service

#### Learn more online:

www.captiveaire.com















Explore what's possible when Imagination meets Innovation **UniQuad®** - a unitized insulated translucent panel system developed for high-performance building envelopes. This comprehensive system offers exceptional design versatility that allows you to combine the performance you need with the look you want.

- Unitized System Quick, Cost-Effective Install
- Long-Span Capability
- Bi-Color Design Options
- RST Removable Skin Technology
- Energy Savings Superior Thermal Performance
- · Specialized Performance Options
  - Dynamic Shading
  - Forced Entry
  - Sound Reduction

#### CPIDAYLIGHTING.COM

info@cpidaylighting.com

847.816.1060







## ICC PLAN REVIEW SERVICES...

Delivers the Most Detailed and Precise Plan Reviews in the Building Industry

Are you concerned that a specific area of your building plan does not comply with the codes?

The I-Code experts of ICC Plan Review Services can help keep your project on the right path!


We offer Limited Scope Plan Reviews to address your specific issues. Get only the code information you want and need for validation that your project is on the right path. An affordable alternative when a Full Plan Review is not needed.

Learn more. Visit us at <a href="www.iccsafe.org/PLR2">www.iccsafe.org/PLR2</a> or contact: David Hunter – Director of Sales, Technical Services, 888-ICC-SAFE (888-422-7233), ext. 5577, <a href="mailto:dhunter@iccsafe.org">dhunter@iccsafe.org</a>



# LIBRARY

Introducing the Architectural Record CEU App. The only app that allows you to fulfill credits and track your progress without Internet access.




Download free at iTunes.

Sponsored by rethink
WOOD®

# CONTINUING EDUCATION

In this section, you'll find three compelling courses highlighting creative solutions for tomorrow's buildings—brought to you by industry leaders. Read the courses and then go to our Online Continuing Education Center at archrecord.com to take the tests free of charge to earn AIA/CES Learning Units (LUs).



Designing for Extreme Environments

Sponsored by PHIFER Incorporated, Polyisocvanurate Insulation Manufacturers Association (PIMA), Simonton Windows & Doors, and Smart Vent Products, Inc.



CREDIT: 1 HSW. 1 GBCI CE HOUR



Open Sesame: Specifying Top-Hung Sliding Hardware Systems Sponsored by Hawa Americas Inc.



CREDIT: 1 HSW



Creating Healthy Learning Environments

Sponsored by Forbo Flooring Systems

IN PM SU

CREDIT: 1 HSW, 1 GBCI CE HOUR

- CATEGORIES

AC **ACCESSIBILITY** 


INTERIORS

LIFE SAFETY AND CODES

BUILDING ENVELOPE DESIGN

PRODUCTS AND MATERIALS

SUSTAINABILITY



Simonton® Windows & Doors
may only be One part
of your project, but our
performance, efficiency &
aesthetics will enhance
your design for years
to come.

Simonton offers a wide selection of windows and doors that are energy efficient and custom built to your exact specifications for your next light commercial or residential project. Backed by a company with over 65 years of outstanding service, you'll appreciate our industry-leading warranty and dedicated service that will help you during every phase of your project. **Learn more at simonton.com.** 

LIGHT COMMERCIAL • CUSTOM BUILT WINDOWS AND DOORS • AAMA GOLD CERTIFICATION • ENERGY STAR PARTNER






Photo courtesy of Simonton Windows & Doors

# Designing for Extreme Environments

Incorporating resiliency into buildings that are subjected to harsh or damaging conditions

Sponsored by PHIFER Incorporated, Polyisocyanurate Insulation Manufacturers Association (PIMA), Simonton Windows & Doors, and Smart Vent Products, Inc. *By Peter J. Arsenault, FAIA, NCARB, LEED AP* 

ll buildings are subjected to the rigors of the natural environment wherever they are located. Some locations, though, have inherently more extreme conditions than others such as coastal and desert locations that can be subjected to more wind, salt, or sun exposure than inland temperate regions. Further, some building sites are prone to known natural events such as earthquakes along the West Coast or hurricanes along the Southern Atlantic/Gulf of Mexico region. In recent years, all areas across the United States and elsewhere have seen an increase in severe environmental conditions and events that have been linked to measured climate changes. As architects and design professionals, we have always been called

upon to create buildings that can respond to these environmental conditions such that they can reasonably resist the range of normal forces and conditions imposed. More significantly, there is a growing need for buildings to be designed so they can be resilient enough to survive a severe weather or environmental event so the building is still usable and can return to normal operations.

#### THE NEED FOR DESIGN RESILIENCY

Realizing the need to address how buildings and communities respond to extreme weather, the term "resiliency" has become commonly adopted. It is a good term since it fundamentally refers to the ability of a building or community

#### **CONTINUING EDUCATION**



EARN ONE AIA/CES HSW LEARNING UNIT (LU)



EARN ONE GBCI CE HOUR FOR LEED CREDENTIAL MAINTENANCE

#### **Learning Objectives**

After reading this article, you should be able to:

- Identify and recognize the characteristics of resiliency in building design and the role that government, organizations, and design professionals play.
- 2. Investigate the design issues related to creating buildings that can bounce back from extreme environmental conditions.
- 3. Assess design strategies related to wind and rain resistance, sun control, thermal resistance, and flood control in buildings.
- Specify and design buildings that achieve higher degrees of resiliency through available products and systems.

To receive credit, you are required to read the entire article and pass the test. Go to ce.architecturalrecord.com for complete text and to take the test for free.

> AIA/CES COURSE #K1503J GBCI COURSE #920002697

to recover or "bounce back" from a natural weather event such as a hurricane, flood, tornado, or similar severe conditions. In a broader sense, it can also be applied to the long-term ability of a building or community systems to function properly and well under ongoing conditions.

#### Role of the Federal Government

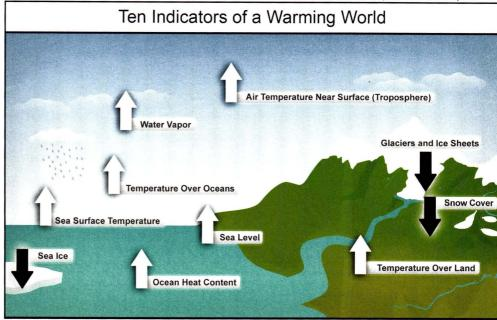
The federal government has recognized that the science of climate study has advanced significantly, leading to increased certainty that we are now seeing impacts associated with climate change (human induced or otherwise) in the United States. The accumulating evidence includes extended records of observed trends in temperature, precipitation, sea level, ice mass, and many other variables recorded by a variety of measuring systems and analyzed by independent research groups from around the world.

In response to this scientific work, the White House initiated a National Climate Assessment to summarize the impacts of climate change on the United States, both now and in the future. A team of more than 300 experts guided by a 60-member Federal Advisory Committee produced the report, which was extensively reviewed by the public and experts, including federal agencies and a panel of the National Academy of Sciences. (See National Climate Assessment, U.S. Global Change Research Program Report, nca2014.globalchange.gov.)

Their conclusion is that "climate change is already affecting the American people in far-reaching ways. Certain types of extreme weather events with links to climate change have become more frequent and/or intense, including prolonged periods of heat, heavy downpours, and, in some regions, floods and droughts. In addition, warming is causing sea level to rise as glaciers and Arctic sea ice melt, and oceans are becoming more acidic as they absorb carbon dioxide. These and other aspects of climate change are disrupting people's lives and damaging some sectors of our economy."

Based on this work, in November 2013, the President of the United States issued Executive Order 1365 "Preparing the United States for the Impacts of Climate Change." This Executive Order establishes a Council on Climate Preparedness and Resilience with a mission to modernize federal programs to support climate resilient investment. While some of the directive deals with information, agency coordination, and public infrastructure issues, there is a recognition that resilient buildings are a key component for allowing people to remain and continue to function in their communities.

Source: NOAA NCDC based on data updated from Kennedy et al. 2010



#### **Role of Professional Organizations**

In response to the growing awareness of the need for resiliency and the leadership of the federal government, the not-for-profit National Institute of Building Sciences convened a broad-based meeting in September 2013 for the purpose of dialogue among government and numerous professional organizations. The forum included representatives from architectural, engineering, planning, green building, environmental, building code, and infrastructure organizations as well as federal agencies such as the Department of Homeland Security (DHS). One of the conclusions of this dialogue is that, while there is a role for government to play, there is a bigger role for the design and construction community to play.

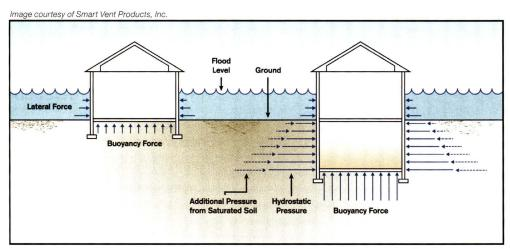
In particular, the group focused considerable attention on the challenges of pre-incident planning versus emergency response. By acknowledging that many of the impacts of weather and climate can be reasonably well predicted in any given community, it follows that planning for those impacts is both possible and desirable. Related to that is the notion that prevention of damage and harm can be facilitated by building codes and standards that recognize the issues relevant to a community and effectively legislate a higher level of performance. There was little doubt that the design community can support any level of performance required, but that a corresponding level of regulatory requirement or other insistence is required to actually move towards a specific basis of design. Hence, it is incumbent on a variety of professional organizations to continue the dialogue to collectively achieve design standards appropriate to different concerns in different locations as well as those that may be universal.

#### Role of Design Professionals

Working with building owners and clients, design professionals of all disciplines need to be attuned to site-specific issues that create environmentally induced demands on buildings and grounds. Part of the basic design program and criteria for a successful project increasingly needs to include measures to address the weather and climate conditions of the building, both current and anticipated. Some of this approach is like buying an insurance policy you hope you never have to use it, but when something occurs, it is essential in order to continue forward. Hence, resilient buildings are designed in the same manner, anticipating the worst-case scenario as a design condition and fully expecting to meet or exceed it.

The Rockefeller Foundation is one of many organizations that have led advanced thinking in the area of resilient building design. Based in New York City, which has seen a fair share of extreme events in recent times, it has engaged design professionals directly in conversations about resiliency. Justin Davidson, architectural critic at New York magazine, commented on the general concept, noting: "A resilient building is a building that rolls with the punches. A resilient building in a flood zone isn't necessarily designed not to get wet—it can get wet, because it's designed not to fall apart." This is a significant distinction. The issue isn't elimination of a condition, it is the ability to design a building to survive that condition and continue to be operational in short order. Davidson provides an example from the lowlying Red Hook portion of Brooklyn, which was pretty heavily battered by floodwaters during Superstorm Sandy in 2012. "The two biggest businesses in Red Hook are Ikea and Fairway





Design professionals who understand the forces at work in an extreme environmental situation, such as flooding, can appropriately create buildings that can tolerate stresses and recover quickly.

[supermarket]. The way Ikea is designed—where they lift everything to the second floor-meant that it could withstand damage, restock, and go back to business immediately. But Fairway is in a Civil War-era warehouse, with no protection, and the entire store was underwater. They had to close, repair, and restock their entire inventory. A smaller business would have been wiped out completely." The basic design and layout of the two buildings made the difference between being able to bounce back quickly compared to a more dramatic, and expensive, effort to recover.

#### **DESIGN CONSIDERATIONS**

The specific forces of weather and climate can take different forms with differing impacts on buildings. Some are indirect impacts like a storm that interrupts electrical service to a building. Others impact a building directly, and those are the considerations we will primarily focus on in four areas: wind and rain resistance, sun control, thermal resistance, and flood water control.

#### Wind and Rain Protection

In severe weather events, wind and rain are usually the most common things to directly impact a building. However, the reality is that buildings are designed to provide wind and water protection all the time. Weather-related events simply increase the amount or intensity of rain and wind that need to be addressed. Techniques to make the opaque portions of a building envelope resistant to wind and rain are fairly well known and straightforward as long as they are detailed properly. However, it is the openings, such as windows and doors, that deserve special attention to prevent intense rain and wind from penetrating a building.

Because of potential vulnerabilities, windows and doors in buildings have been subject to special scrutiny, particularly in areas where severe weather is readily anticipated. The Florida Building Code, for example, has identified design wind loading for all areas of the state and requires windows and doors to demonstrate the ability to withstand the stated wind conditions for the location where they are installed, ranging from 115 to 180 miles per hour. This is obviously more than most building codes require and is indicative of planning and regulation that addresses the hurricane-prone nature of the state of Florida.

Taking it even one step further, the Florida Building Code also identifies the southernmost counties of the state as part of a High Velocity Hurricane Zone (HVHZ). Any building work in this zone must meet additional requirements for wind and water resistance, particularly all types of windows, glazing, and curtain wall assemblies. Products must be tested and shown to comply with these requirements in order to be installed in this zone. Megan Mazur, Director, Channel and Product Management, Simonton Windows & Doors, notes, "Most window

manufacturers recognize that there are extreme conditions that need to be met in order for their products to be accepted for code-compliant use. Hence, as a practical matter, it is common to produce windows that meet the most stringent requirements and offer them throughout the state or region." Using windows that meet the superior performance requirements assures not only code compliance but a greater degree of resiliency in buildings, particularly if code minimum requirements are exceeded.

#### **Sun Control**

Windows and other glazing systems are not only intended to keep things out, but to let things in, like natural daylight and perhaps fresh air. Sunlight in particular is commonly a welcome thing and brings with it many positive attributes. However, too much of a good thing becomes problematic. In buildings that rely on air conditioning for human comfort, direct sunlight is treated as something to reject or control due to problems from solar heat gain, not to mention glare and excessive brightness. In situations where electricity is in fact interrupted and mechanical air conditioning is no longer available, then the issue of heat and light control from the sun becomes all the more significant. Bill Strickland, National Market Manager of Sun Control Products, PHIFER Incorporated, notes, "As architects and designers incorporate more glass into their building designs, the need to manage harsh solar heat and glare becomes essential."

Overall, then, a good building design needs to find the balance between the beneficial properties of sunlight while mitigating or controlling the negative ones. A system that can be adjusted according to the needs of a building across the hours of the day or the times of the year provides the greatest control



Windows and doors are commonly the first line of defense against wind and rain in openings in exterior walls.



A benchmark for all roof insulations, the PIMA QualityMark<sup>cm</sup> certification gives you an easy way to identify insulation that meets or exceeds listed LTTR values.

With the PIMA QualityMark<sup>cm</sup> certification program, participating Polyiso manufacturers certify the Long Term Thermal Resistance values of their Polyiso roof insulation products through an independent, third party.

Polyiso maintains the highest R-value per inch of any rigid foam insulation available in North America.





and management of sunlight. This need for management is true on an ongoing basis and also true in the aftermath of severe events.

#### Thermal Resistance

Opaque surfaces of building envelopes are the key barriers to weather and climatic conditions in all forms. Not the least of these conditions is the flow of heat energy into or out of a building. Properly insulated walls, roofs, and floors are critical to maintaining thermal comfort when a building is occupied. Just as important, in the case of a catastrophic energy failure where mechanical heating or cooling is no longer available, insulation can be vital to maintaining a favorable indoor environment before conditions become unbearably cold or hot.

Jared Blum, President of the Polyisocyanurate Insulation Manufacturers Association (PIMA), has spent considerable time and effort looking at the role insulation plays on a resilient building. He notes, "Resiliency in the building envelope, especially in thermal performance, has both short- and long-term human impact. Whether it is human comfort that needs to be protected during climactic or other events that threaten the integrity of the building, or long-term climate change issues that are addressed through energy efficiency, resiliency in the thermal envelope is important."

#### Flood Water Control

Flooding doesn't only occur during severe weather such as hurricanes; rather it occurs almost daily across the country due to local heavy rainfall, dam failures, land development runoff, drainage problems, inland remnants of storms, and many other conditions. Nationwide,

Photo courtesy of Rielamericano, Buenos Aires Argentina,



Balancing the right amount of beneficial sunlight with solar control to prevent glare and overheating is a significant design concern for all buildings.

flooding is the leading cause of deaths related to severe weather. As such, flood control has become a significant issue with people and programs focused intently on how to be more resilient in the face of flooding.

Most people are familiar with the National Flood Insurance Program (NFIP), which allows flood insurance to be obtained for buildings, whether they are located in established flood zones or not. Any property owner with a building located in a community that participates in the NFIP is eligible to purchase flood insurance. However, due to recent and pending flood insurance reforms, not all flood insurance is subsidized meaning many people may not find it affordable. Those located in a moderate-to-low risk area would most likely opt

to purchase a Preferred Risk Policy to reduce the premium payments. Otherwise they would pay based on the full Actuarial Risk Rating determined for their location. Either way, the intent is to help protect building owners from catastrophic costs associated with flooding, and the NFIP has become the recognized authority on flood-related matters.

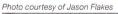
Separate from the government, a private organization known as the Association of State Floodplain Managers (ASFPM www.floods.org) is an organization of professionals involved in floodplain management, flood hazard mitigation, the National Flood Insurance Program, as well as flood preparedness, warning, and recovery. ASFPM has become a respected voice in floodplain management practice and policy in the United States because it represents the flood hazard specialists of local, state, and federal government, the research community, the insurance industry, and the fields of engineering, hydrologic forecasting, emergency response, water resources, and others. It has also established a national program for professional certification of floodplain managers, which recognizes continuing education and professional development that enhance the knowledge and performance of local, state, federal, and private-sector floodplain managers.

Brian Shaw, a Certified Floodplain Manager and Director of Sales and Marketing at Smart Vent Products, Inc., notes that the work of floodplain management can save dramatic amounts of money from damages. He cites an NFIP estimate "that just 1 inch of floodwater that enters the first finished floor will cause about \$21,000 worth of losses." He notes that one proven method to mitigate those losses is the use of self-regulating flood vents which can be used in a "wet floodproofing" condition to prevent structural damage to a building. (For more information about the use of flood vents, see the online version of this course.)

With an understanding of some of the specific issues affecting buildings, we turn our attention to strategies to address them in the interest of greater resilience in buildings.

Continues at ce.architecturalrecord.com

Peter J. Arsenault, FAIA, NCARB, LEED AP, is an architect and green building consultant who has authored over 100 continuing education and technical publications as part of a nationwide practice. www.linkedin.com/in/pjaarch





The opaque areas of a building envelope are the best places to assure full and continuous thermal resistance.










# FLOODPLAIN DESIGNS

**SMART DECISIONS = SMARTER SAVINGS** 





**Dual Function Model 1540-510** Flood Coverage: 200 sq. ft. Air Ventilation: 51 sq. in.

Flood Vents protect houses and buildings in floodplains by preventing hydrostatic pressure buildup that can destroy walls and foundations. This mitigation technique is referred to as Wet Floodproofing.

Smart Vent Products, Inc. offers a line of Dual-Function and Insulated Engineered Flood Vent models and accessories for residential and commercial applications. Ask about our Flood Risk Evaluator™ service for floodplain design compliance checks and to ensure your customer receives the lowest possible NFIP Flood Insurance Rate.

www.smartvent.com

Call 877-441-8368

info@smartvent.com

CIRCLE 76



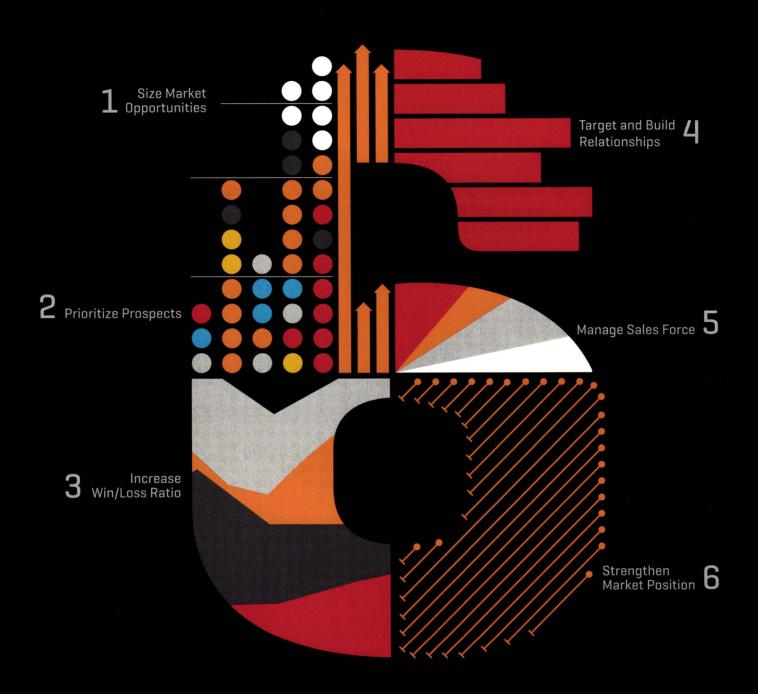








# Six ways Dodge builds your business





Essential intelligence to build on



ADVERTISEMENT 157

# PRODUCT REVIEW

#### Designing for Extreme Environments

#### PHIFER Incorporated



#### **Interior Sun Control Fabrics**

SheerWeave interior sun control fabrics filter and diffuse light while reducing glare and solar heat gain, conserving energy and helping to create a more comfortable environment, all while allowing excellent outward visibility. SheerWeave reduces the fading of interior furnishings and flooring by protecting these surfaces from the sun's harmful effects.

www.phifer.com

Circle 90

Circle 92

#### Polyisocyanurate Insulation Manufacturers Association (PIMA)



#### **Rigid Foam Board Insulation**

Polyiso is a closed-cell, rigid foam board insulation used primarily on the roofs and walls of offices, health facilities, warehouses, retail and industrial manufacturing facilities, and educational institutions. Because of its high thermal performance, it is the product of choice for energy-aware architects, builders, and consumers.

www.polyiso.org

Circle 91

#### Simonton Windows & Doors



#### Storm-Resistant Windows and Doors

For coastal living, StormBreaker Plus windows and doors are designed to help withstand high winds and wind-driven debris without the use of shutter systems. They feature an attractive beveled frame design and reinforced profiles for added strength and provide impressive energy efficiency.

#### Smart Vent Products, Inc.



#### **Foundation Flood Vents**

Smart Vents protect houses and buildings during floods by preventing hydrostatic pressure buildup that can destroy walls and foundations. Dual-function and Insulated models are available for both residential and commercial applications. These ICC-ES certified, FEMA accepted Engineered Flood Vents are made in the USA from Marine Grade 316 stainless steel.

www.smartvent.com

Circle 93



# Open Sesame: Specifying Top-Hung Sliding Hardware Systems

Straight, folding, and stacking door systems offer innovative uses of space and longstanding, durable operations

Sponsored by Hawa Americas Inc. | By C.C. Sullivan

liding hardware systems open doors, both literally and figuratively, to creating more flexible, accessible, space-saving interior architecture. Solutions using top-hung sliding hardware are seemingly unlimited, with options including straight-sliding, curving, folding, and stacking configurations for glass, wood, metal, and other panel materials. Applications include sliding doors, movable walls, hardware for furniture as well as sliding shutters.

All of these applications present a range of benefits for the end-user and for architectural design in general. But to tap into these advantages and make the building more user-friendly and adaptable, savvy architects are educating themselves about the various top-hung sliding hardware types, how they work, and how to create the best possible designs and specifications.

Hardware consultants, manufacturers, and fabricators are helping to illuminate

this challenge while also demonstrating that good working knowledge of top-hung sliding hardware basics will give the design professional a decided advantage. "Using sliding hardware systems adds new dimensions to a building's design and interior functionality," says Keith Duckett, national sales director for Hawa Americas Inc. "While the architectural concept starts with considerations about how the moveable elements will function, the key to success is basic, baseline knowledge of how

to identify and specify the suitable top-hung system for any given application."

With that in mind, this educational article offers a brief overview of benefits of top-hung sliding systems, which can help guide their use in architectural projects. Then we consider the basic components of a top-hung sliding hardware system—including the standard terminology and how they work—and look at their use in basic system types and varied, common applications. Last, we present a straightforward, basic method for identifying the suitable top-hung hardware system for a given architectural need or building application.

"The best way to select a system is by considering the architectural objective or function: Are you trying to divide a room, hide a space or storage, frame or block a view, replace a pivoting door or something else?" Duckett asks. "But before you can match that with the most effective or suitable top-hung system, architects need a working understanding of this family of specialty hardware."

#### A HISTORY OF SLIDING ARCHITECTURAL HARDWARE

Older buildings around the world often have doors that slide on heavy metal tracks, usually flat or angled. These early, top-hung sliding door assemblies, originally developed for use in horse stables, agricultural facilities, and other

#### CONTINUING EDUCATION



#### Learning Objectives

After reading this article, you should be

- 1. Discuss the benefits of top-hung sliding hardware systems for safe, healthy interiors.
- 2. Identify the basic components of a sliding hardware system, and understand the terminology for proper installation and operation.
- 3. Describe the basic system types and application types for top-hung sliding doors and panels, including their benefits for more adaptable, inclusive occupancies.
- 4. Apply the lessons learned to identify the suitable top-hung system for a given architectural need or application to serve the special needs and overall welfare of the building users.

To receive AIA/CES credit, you are required to read the entire article and pass the test. Go to ce.architecturalrecord.com for complete text and to take the test for free.

AIA/CES COURSE #K1503F



high-function, low-design exterior openings, were rudimentary and occasionally dangerous. The door hangers—wheel assemblies also called trolleys or trucks usually held by heavy bolts and attached to the wood or metal doors-would at times unseat from the tracks, with calamitous consequences. To prevent such incidents, in the late 1920s architects began specifying enclosed tracks, also called box tracks, which guided the trolleys better and kept occupants safe.

With a new and safe approach that many manufacturers promoted over the next decades, the popularity of "modern sliding hardware" began to grow. Applications emerged for building interiors—not just in stables and mills but also in schools, office buildings, shops, cultural facilities, and more. Incremental design improvements yielded cleaner, more reliable operations because the tracks did not become a resting place for dirt and dust. The rigid, rectangular steel sections also boosted the weight capacities, leading to more slender, lighter track assemblies.

Interior partitions date back earlier, but they flourished in the modern architecture era of the 1950s and 1960s. Fabricators experimented with lighter steel, aluminum, and other materials for the hardware, and the indoor panels could be made with glass, allowing more light and transparency into building interiors. Industrialization led to a new era of convenience, accessibility, and adaptability in the interiors, thanks to a new generation of sliding hardware systems.

#### THE SYSTEMS APPROACH

For today's architectural applications, sliding hardware can best be considered as a hardware system rather than as assemblies of mix-andmatch components. Still, the architect and project team should be familiar with all the essential components, many of which have survived since the era of the primitive sliding barn door. The key terminology includes the track, the trolley, the suspension that connects the trolley to the door or wall panel, and door guides and door stops. (This terminology is described in detail in the section "Reviewing the Basics" starting on page 161 and continuing online.)

Systems approach thinking also helps illuminate the various benefits of today's tophung sliding hardware systems. The advantages combine both architectural form and function as well as health, efficiency, and sustainability suggesting a number of pragmatic solutions to creating better interior space. In particular, architects describe the following benefits of sliding hardware systems:

#### Architectural Interest

By creating more malleable, integrated spatial arrangements, sliding doors enhance architectural function and meaning. Transitions between rooms, between indoors and out, and between protected areas and those dappled with sunlight, can be created with sliding doors due to a threshold condition that can be closed, fully open, or partially open. Moving walls assist daylight control and privacy, too.



#### Motion

Architecture that moves is not only functional but it's also dramatic and meaningful. This is especially true with top-hung hardware that moves two bi-parting doors simultaneously; move one door, and the door opposite moves in synch. (These symmetric doors, which some architects call "mirror doors," are discussed in more detail in the section "Telescoping and Symmetrical Arrangements" in the online version of this course.)

#### **Space Savings**

Efficiency of floor plan and interior uses can accrue from a single sliding door or wall panel. The relatively narrow tracks save space. The net effect is to make spaces look larger, especially when transparent panels are used.

#### **Eliminates Door Swing**

Also, the sliding door, like a traditional pocket door, needs no space for a swinging leaf or pivoting panel, meaning more floor area is available for programmatic needs. This related benefit is valuable for safety in some circumstances. For interior planning purposes, pivoting doors tend to intrude into occupant room, while sliding panels typically do not.

#### **Cost Savings**

Sliding doors and walls save space both in visual and practical terms. This means interior spaces and rooms generally can achieve as much or more while being more efficient in square footage.

#### Accessibility

Sliding door hardware can be employed to accommodate people with disabilities, such as the mobility impaired. Sliding doors are easy to move and operate with little force, so the door panels move out of the path of travel for people using walkers or wheelchairs. In this way, the sliding door presents no obstruction for most users, and it is an appropriate opening specification that meets the requirements of the Americans with Disabilities Act (ADA).

#### Flexibility in Division of Space

"Beyond space savings, top-hung sliding doors allow new ways to divide up suites, classrooms, conference centers, and any other buildings that serve multiple functions and constituencies," says Duckett. A simple linear door can neatly separate a kitchen from a laundry unit, giving it two uses. Many restaurants use top-hung sliding doors to set aside space for private parties,



Top-hung sliding doors similar to these can be found in numerous hotels including the Marriott Marquis Hotel in Dubai.

#### **TOP-HUNG DOORS IN** DUBAI

More than 2,000 sliding hardware units are operational in the brand-new JW Marriott Marquis Hotel in Dubai, United Arab Emirates. The 77-story structure, comprising two identical twin towers shaped like date palms, contains a new hotel and 18 shops along with varied amenities for guest wellness and conference needs.


The design by Dubai-based Arch Group Consultants with input from another local firm, LWD Interiors, featured a sleek concept that included guestroom designs with full-height sliding restroom doors, which appear visually flush to the ceilings thanks to fully concealed tracks.

With 1,600 rooms and suites, the project required 2,020 top-hung sliding hardware units for the 1,165-foot-tall complex, all carrying large doors made from a rich, deeply grained wood finish to match the paneling used throughout.

Why did the design team select concealed top-hung hardware for these monumental doors? First, the sliding hardware saved space by eliminating a door swing or pivot. Second, the linear (straight path) doors practically disappear into the matching wall paneling when retracted (open). Third, like all the hotel detailing, these easy-tomove, impressively high-quality doors bespeak modern convenience while affording a classic, natural finish.

And there was a fourth reason: the reliable nature of top-hung door systems, says Peter Snellgrove of LWD Interiors. "The hardware is an excellent product," he says. "It has proven itself time and time again."





Hardware for pivot/slide-in systems does not require a bottom guide channel to optimize flexibility and utilization, allowing for "hidden offices" and kitchenette storage and leaving an uncluttered look in the space.

whether intimate or grand. Workplaces and learning environments can "break out" into smaller groups with all the requisite privacy, says Stuart Brodsky, AIA, LEED AP, an associate principal at Cannon Design who has used operable interior glass panels. "This flexibility allows access to shared resources and adapts spaces for small and large groups."

#### Safety

In addition to easing movement between interior areas, sliding doors can reduce the collisions or disruptions of egress associated with traditional pivot doors. (Ever wonder why vision panels are specified in so many swinging doors?) Sliding doors ease the transition, and open the area for occupant movement.

#### **Renovation Uses**

Several benefits specific to top-hung sliding door hardware systems improve the success of renovation projects. First, compare them to bottom-rolling sliding systems that carry the weight of the door panels on the floor: In these cases, uneven or bumpy floors with material transitions must be corrected and completely leveled for the bottom-rolling hardware to work properly. Floor condition in a renovated building becomes critical. But this is less so for top-hung systems, which can tolerate some variations in floor level, conditions, and materials, such as a transition from high-pile carpet to tile or stone.

#### Clean Floor Plane

A related benefit is the visually clean and uncluttered floor expanse allowed with top-hung systems. The bottom-rolling types require a threshold or track on the floor—which not incidentally is also a physical obstacle and impediment, not just a visual obstruction. Top-hung sliding systems may eliminate the thresholds and floor tracks.

#### Clean Door, Jambs, and Ceiling

Above eye level, top-hung sliding hardware is easier to conceal than bottom-rollers and other opening systems. No door-jamb header is needed, and the track can be recessed into the ceiling.

Allowing spaces to be rearranged effortlessly and cleaning up the details of the interior—while also allowing for safer and more functional use—are perhaps the most essential reasons to use top-hung sliding hardware. With more interest in multifunctional interiors as well as indooroutdoor architecture, sliding doors take many residential and commercial applications to new heights of efficiency and visual interest. It's no exaggeration to say that sliding door hardware can be considered integral to a building's environmental and design strategy.

Understanding the numerous ins and outs of sliding hardware systems—

from materials to mounting, and from trolley to track—will help architects not only take advantage of these numerous benefits but also create better experiences for building owners and occupants.

#### REVIEWING THE BASICS

To identify the components of the sliding door hardware systems, one can start with the historical fundamentals and expand from there, adding the new elements introduced in more recent engineering and manufacturing advances. For architects, the following are most important in the design and specification of a project leveraging tophung sliding hardware:

#### Track

Sliding door tracks come in different shapes (sections) that offer varied benefits and lend themselves to certain applications. Box type track, mentioned earlier, holds the door securely and is less prone to contamination than others. By eliminating the potential for trolleys to "jump the track" and because they are easier to keep clean than other types, box sections are generally a solid, economical specification for any need.

Continues at ce.architecturalrecord.com



Hawa Americas Inc. is the U.S. subsidiary of Hawa AG, a Swiss manufacturer of precision sliding hardware systems. Hawa has been manufacturing high-quality sliding hardware for doors, walls, furniture, and exterior shutters for 50 years. Applications include sliding, folding, and stacking systems designed for use with wood, glass, or metal doors. www.hawa.com









Introducing
MODULAR STRIATO
TILES & PLANKS!





# 59 colors. 4 coordinated sizes. endless possibilities.

beautiful. durable. sustainable. hygienic. www.forboflooringNA.com



## Creating Healthy Learning Environments

Identifying and removing toxic hazards from educational buildings

Sponsored by Forbo Flooring Systems | By Peter J. Arsenault, FAIA, NCARB, LEED AP



Photo courtesy of Forbo Flooring Systems

cross the United States it has been documented that there are currently over 100,000 public and private K-12 schools plus over 5,000 colleges and universities that collectively define the education sector of our society and the built environment. These buildings and facilities are central forces in the lives of some 60 million K-12 students, 20 million college students, and 13-15 million faculty members and support staff. Altogether, that represents almost one-third of the U.S. population who spend a significant portion of their waking hours in an educational setting.

We take for granted that these facilities are safe, healthy, and productive environments in which children and adults can learn, grow, and develop. However, solid scientific evidence is increasingly linking the epidemic rise in serious health issues among our nation's youth to exposure to conditions and toxins emitted by what have been considered "standard" school building construction materials, cleaning products, and maintenance practices. The alarming reality is that educational settings may in fact be a hotbed of hazards that are compromising the health of their occupants and children's ability to learn.

#### THE CURRENT STATE OF SCHOOLS

According to the National Center for Education Statistics, the typical American school was built in the 1950s to 1960s and is an average of 50 to 60 years old. They have determined that most have outdated building products and outmoded maintenance procedures. The United States Environmental Protection Agency (EPA) has recognized the potential for problems within an aging inventory of school buildings and conducted a study titled "Indoor Air Quality Tools for Schools: Actions to Improve Indoor Air Quality." They found that up to half of our nation's schools have problems associated with indoor air quality, most notably from the growth of mold and mildew created by damp indoor environments. In related work, other EPA studies confirm indoor levels of pollutants in buildings, including schools, may be over 1,000 times higher than outdoor levels.

Where do those pollutants come from? Experts worldwide confirm that a variety of toxins known as volatile organic compounds, or VOCs, can be emitted from certain building construction materials, cleaning and maintenance products, or school supplies. VOCs include substances such as formaldehyde and glycol ethers as well as plasticized polyvinyl

#### **CONTINUING EDUCATION**



EARN ONE AIA/CES HSW LEARNING UNIT (LU)



EARN ONE GBCI CE HOUR FOR LEED CREDENTIAL MAINTENANCE

#### Learning Objectives

After reading this article, you should be able to:

- Identify and recognize the current state of educational facilities and the issues related to healthy indoor environments.
- 2. Investigate the human impacts of toxins found in common building products used in school and educational buildings.
- 3. Assess the available tools available to help design professionals and others gain transparency into the make-up and toxicity of building products.
- **4.** Specify products for educational facilities that are healthier, more sustainable, and cost effective over the life cycle of the building.

To receive credit, you are required to read the entire article and pass the test. Go to ce.architecturalrecord.com for complete text and to take the test for free.

> AIA/CES COURSE #K1503H GBCI COURSE #920002671

chloride (PVC). PVC is a thermoplastic made of 57 percent chlorine (derived from industrial grade salt) and 43 percent carbon (derived predominantly from oil/gas via ethylene) which is made softer and more flexible by the addition of chemicals known as phthalates. PVC and phthalates are often used in common products such as vinyl flooring, carpets, building materials, floor strippers/finishes, and in school supplies such as binders, backpacks, lunchboxes, and laptops. VOCs and phthalates contain known human toxins that are absorbed through the respiratory system or through skin contact, leading to potential health hazards for those exposed.

In addition, since (and despite) the enactment of the Toxic Substance Control Act of 1976, 84,000 chemicals remain untested for toxicity and are potentially harmful. The overwhelming majority of these chemicals don't require testing and less than five have been regulated or banned under this law. Some are legal in the U.S. based on the quantity present in a given product and their ability to flow from that product to people, i.e. the exposure level. The presence of these hazards is further exacerbated by school buildings that are tightly sealed and/or poorly ventilated—a condition prevalent in both old as well as newly constructed facilities.

When it comes to maintenance in schools, there is also a concern. In 2008 the 21st Century School Fund conducted a study, along with the separate American School & University's 36th Annual Maintenance & Operations Cost Study for Schools that revealed that U.S. public schools spent only about \$5 per square foot per year to maintain and operate a school. At that level, the average school reportedly spent less than half of the money on maintenance, repair, and capital renewals than would be necessary to bring it into a state of good repair and optimal environmental conditions for students. With only this amount to spend on building maintenance, it would seem wise for schools to invest in products that require minimal maintenance and post-installation expenses. However, growing financial pressures and a historic disconnect between capital and operating budgets, especially in the K-12 arena, have often driven less-than optimal investment decisions. Building materials are often selected to satisfy only first-cost, short-term budget issues without understanding the long-term cleaning and maintenance costs associated with cleaning supplies and operations labor.

#### **HUMAN IMPACTS OF SCHOOL ENVIRONMENTS**

With the presence of potentially harmful substances in school buildings, is there any impact on students, staff, or teachers? To answer

#### CAYWOOD ELEMENTARY & TURKEY FOOT MIDDLE SCHOOL, KENTON COUNTY, KENTUCKY

**Owner:** Kenton County School District Architect and Interior Designer: PCA Architects General Contractor at Caywood: Messer Construction Flooring Contractor at Caywood: Spectrum Interiors Construction Manager at Turkey Foot: Turner Construction Flooring Contractor at Turkey Foot: CDI Carpet Decorators, Inc.

A Kentucky school district wins top nationwide honors without losing sight of the bottom line. The district's challenges:

- Addressing the excessive time and expense of floor care, wanting to free busy maintenance staff for more productive tasks
- Using products that reflect a concern for the community's long-term environmental health
- Maximizing environmental performance without exceeding tight construction budgets The solutions used:
- · Linoleum tile and sheet flooring which require no time-consuming stripping and finishing
- 100 percent bio-based products that are naturally antimicrobial and free of allergens and plasticizers. They are completely biodegradable, without the toxicity or disposal issues of PVC-based products.
- From the moment of occupancy, the linoleum tile cost less to own. The advantages continue forward through significantly lower maintenance costs.



For complete case study, see the online version of this course.



Unless carefully selected and understood, building products used in educational settings may contain ingredients and chemical compounds that are known to be harmful to both the environment and to human health.

that question, highly respected medical and scientific organizations worldwide have begun tracking the impact of exposure to some of the toxic chemicals we have described. These organizations include medical organizations such as the U.S. National Institutes of Health, Harvard School for Public Health/Harvard Medical School, and the Asthma Regional Council of New England (ARC). It has also included organizations specifically focused on buildings and the environment such as the Healthy Building Network, the U.S. Green Buildings Council (USGBC), and the Center for Health, Environment & Justice (CHEJ). Even state legislatures in California, New York, and elsewhere have initiated investigations into human impacts from material exposures. These efforts have revealed a number of findings concerning health concerns among children that have been documented to be on the rise.

First of all, some studies have found that children are especially vulnerable to chemical toxins emitted from materials and substances in buildings. In particular, children consume more food, liquid, and air for their size and body weight than adults, making them more susceptible to the absorption of chemicals that can potentially harm their still developing immune systems, brain functions, metabolisms, endocrine systems, etc. Based on their highly

tactile and oral nature (e.g., sitting on, playing with, touching, or even tasting objects or surfaces containing toxic substances), children are at greater risk of breathing in or ingesting toxic chemicals emitted by suspect building materials, maintenance products, and school supplies. Compounding this vulnerability is the fact that children are spending more time in school buildings than ever before. At 35 to 40 hours per week for 9 to 10 months per year, along with an increasing amount of time spent in school settings for after-school activities, daycare, meals, and community events, children are spending the equivalent of two to three years of their formative lives in school buildings with the potential for toxic exposure.

#### Connections to Chemical Compounds

Different studies have shown a link between certain chemical compounds and specific diseases or disorders. Some of these are summarized as follows: (References to studies can be found in the online version of this course.)

Autism. A 2009 study found a statistically significant link between polyvinyl chloride (PVC) and phthalates found in building materials and school/office supplies and the incidence of autism spectrum disorders, concluding that children continuously exposed

to these toxins may be twice as likely to have autism. Cases of autism spectrum disorders have been documented to increase by 78 percent since 2002 and currently affect 1 in 88 children, a number still on the rise.

Asthma. A Healthy Building Network study identified a dozen chemicals commonly used in building products, foam insulation, paints, adhesives, floors, and carpets that can lead to the development of asthma in children, especially the presence of phthalates, which can impair the development of the lungs and immune system. The prevalence of asthma among children nearly doubled between 1980 and 1995 and currently affects 7 million children, or 1 in every 13. Considered the #1 chronic childhood illness, asthma is a leading cause of school absenteeism, with some 14.7 million school days missed each year due to this condition.

Learning disabilities. A recent South Korean study found that children with higher concentrations of two common phthalates in their urine had lower IQ scores than their peers. The number of children classified with learning disabilities increased by 191 percent between 1977 and 1994. Currently, as many as 1 in every 6 children is believed to have a learning or developmental disability of some kind.

#### EDINBORO UNIVERSITY, EDINBORO, PENNSYLVANIA

Owner: Edinboro University

Architect for Earp and Dearborn Dormitories: Weber Murphy Fox

Architect for Cooper Hall: Astorino

Flooring Contractor: Erie Contract Interiors

College facility managers learn that knowledge is power when it comes to beautiful floors. The university's challenges:

- Maintaining attractive floors amidst the exceptional wear and tear of a busy college campus
- Keeping floors attractive in an atmosphere of smaller staffs and tighter budgets
- Coping with unique spills or damage to a facility's flooring
- Creating an environmentally friendly atmosphere that minimizes pathogens and allergens The solutions used:
- Linoleum tile, sheet, and adhesive backed by maintenance knowledge in the manufacturer's Cleaning and Care Certification Program
- Flooring cleans without the need for floor stripping and floor finishes
- A network of technical service specialists, available for phone support, technical training, or on-site assistance
- Antimicrobial, allergy-neutral, and 100 percent bio-based materials



Photo courtesy of Forbo Flooring Systems

For complete case study, see the online version of this course.

Attention deficit. Exposure to phthalates has been linked to the rise in attention deficit hyperactivity disorder (ADHD), which has increased six-fold between 1985 and 2000 and may affect as many as 1 in 6 children today.

Childhood cancers. Leukemia, brain cancer, and other childhood cancers have increased by more than 20 percent since 1975 and early puberty and other signs of endocrine-related disruption is now experienced by 1 in 10 girls, a condition which poses a risk factor for breast cancer later in life.

**Obesity.** Exposure to phthalates has also been linked to obesity, which currently affects

16 to 33 percent of U.S. children and teenagers.

Laurie Stillman of the Asthma Regional Council of New England has summed it up this way: "VOCs may contribute to any of a full range of health effects, including triggering an asthma attack in someone who already has asthma, gradually leading to the development of asthma in someone who doesn't have it, or contributing to health effects ranging from minor irritation to cancer." To add insult to injury, a recent study found childhood health issues caused by environmental hazards such as air pollution and exposure to toxic chemicals cost the U.S. \$76.6 billion in 2008 and have been on the rise.

#### Connections to Mold and Mildew

As noted, the EPA has identified that up to half of our nation's schools have problems associated with the growth of mold and mildew created by damp indoor environments. The Healthy Building Network, an organization dedicated to transforming the market for building materials to advance the best environmental, health, and social outcomes, confirms that the presence of mold and mildew caused by standing water or damp conditions in school environments increases the risk of chronic allergies and asthma among children. They note that this moisture can further accelerate the emission of hazardous chemicals into the air from building materials—all increasing the risk of serious health consequences for the children, teachers, staff, and community members who use these facilities.

#### Connections to Infectious Bacteria

In recent years, there has been an awareness of the need to control the spread of infectious bacteria in many institutional settings, including schools. Staphylococcus aureus, often referred to as "staph," are bacteria commonly found on the skin or in the nose of healthy people. Approximately 25 to 30 percent of the population are colonized with staph bacteria (i.e., carry the bacteria without becoming ill). Sometimes staph causes minor skin infections (e.g., pustules, small boils) that can be treated conservatively, without antibiotics. However, on occasion, staph bacteria can cause much more serious skin infections, as well as bloodstream infections, pneumonia, etc.

Methicillin-resistant Staphylococcus aureus (MRSA) is a type of staph that is resistant to some antibiotics, including the antibiotic methicillin. Infections caused by MRSA have historically been associated with ill persons in healthcare institutions. However, MRSA has now emerged as a common cause of skin and soft tissue infections that may occur in previously healthy adults and children who have not had prior contact with healthcare settings.

Continues at ce.architecturalrecord.com

Peter J. Arsenault, FAIA, NCARB, LEED AP, is an architect and green building consultant who has authored over 100 continuing education and technical publications as part of a nationwide practice. www.linkedin.com/in/pjaarch




Forbo Flooring Systems has been creating better environments with its beautiful, durable flooring products for over 100 years. Forbo is committed to complete transparency in its products and the industry, and has included its eco-toxicity and human health and toxicity impacts in the publication of its EPDs in support of full disclosure and transparency. www.forboflooringNA.com



# HOITO COLD

## AN ODYSSEY OF ARCHITECTURAL ADAPTATION

A NEW EXHIBITION EXPLORING THE GLOBAL DESIGN OF BIG-BJARKE INGELS GROUP. "OBLIGATORY FOR ANYONE WHO CARES ABOUT ARCHITECTURE AND MUSEUMS" - WASHINGTON POST



www.nbm.org

## Advertisers Index

# Get Free Information from our advertisers! Fill out this Reader Service Card and send back toda

or go to ArchRecord.com > Products tab > Reader Service



Reader Service #		Advertiser	Page	Reader Service #		Advertiser	Page	Reader Service #		Advertiser	Page
26		AGC Glass Company North America	50, 51	25	0	Easi-Set Worldwide	49	77		PHIFER Incorporated	151
66	0	AGS, Inc.	114	23	0	Electrolux	40	56	0	Pilkington North America	130
69		AISC	134	29		ELMES	59	78		Polyisocyanurate Insulation	153
47	0	Alcoa Architectural Products	19	71	0	Feeney, Inc.	139			Manufacturers Association (PIMA)	
14	0	ALPOLIC/Mitsubishi Plastics	14	81	0	Forbo Flooring Systems	162	22	0	PPG Industries, Inc.	6-7
		Composites America, Inc.		82	0	Forbo Flooring Systems	163-166	34	0	PPG Metal Coatings	cv3
73	0	Aluflam USA	174	49		Fundermax	31	28	0	PPG Paints	43
38	0	American Hydrotech, Inc.	58	27		Glen Raven	46, 47	54		Precast/Prestressed Concrete Institute	67
		Architectural Record Continuing Education App	146	24		Glen-Gery Brick	68	13		Prodema	137
		Architectural Record Digital Edition	33	30	0	Graham Architectural Products	53	64		Rieder	52
		Architectural Record	20-21	19	0	Guardian Industries Corp.	32	18	0	SAFTI FIRST	17
		Innovation Conference	20-21	83	0	Hawa Americas Inc.	158-161	. 35		SageGlass	133
		Architectural Record	69	72	0	Huntco Supply, LLC	171	79	0	Simonton Windows & Doors	148
		Show Us Your Record Collection		57		International Code Council	145			Skyscraper Museum, The	175
21	0	Armstrong Ceiling & Wall Systems	cv2-1	62	0	Invisible Structures, Inc.	170	76	0	Smart Vent Products, Inc.	155
36	0	ASI	27	40	0	Kawneer	11	74	0	Special-Lite, Inc.	173
52		Behr Pro	54	45		Lutron Electronics Co., Inc.	cv4	16		Steel Institute of New York	10
61	0	C.R. Laurence Co., Inc.	129	51		Marvin Windows & Doors	175	31		TAKTL	8-9
44		CAPTIVEAIRE	143	33		MechoSystems	22	50		ТОТО	36
58		Cast Connex	140	55	0	Modern Fan Co., The	70	59		Tournesol Siteworks	115
32	0	Construction Specialties, Inc.	25	42		modularArts	174	67	0	Underwriters Laboratories Inc.	44
60	0	CPI Daylighting	144			National Building Museum	167	41		Unilock	57
		DODGE	156	53		National Terrazzo & Mosaic Association	34	68	0	View	116
48	0	DORMA	170	15		Oldcastle* Architectural	13	46	0	VT Industries, Inc.	4-5
37		Doug Mockett & Company, Inc.	48	39		Oldcastle BuildingEnvelope®	2-3	43	0	Walker Glass	171
70		Dri-Design	42	17		Ornamental Metal Institute of New York	12	63		Walpole Outdoors	172
65	0	E. Dillon & Company	29	20	0	Petersen Aluminum	38				

#### **■ PRODUCT SPOTLIGHTS**

#### Advertisement

DOORS, WINDOWS

#### **BULLET-RESISTANT DOORS & FRAMES** \$ | GREEN **AMBICO Limited** Bullet-resistant doors and frames secure from ballistic attack. Specialized or stock doors available. Factory-installed bullet-resistant glazing available. **Product Application** · Police, detention, security and courthouses · Government facilities and military bases · Financial and educational institutions **Performance Data** · Bullet-resistant steel doors provide protection UL752 levels 1-10; bullet-resistant steel doors, UL752 levels 1-8, fire rated to 90 min. www.ambico.com 888.423.2224 | specialized@ambico.com Circle 98 Booth: 1021 DHI

#### DOORS, WINDOWS ADJUSTABLE CONCEALED HINGES SIMONSWERK North America, Inc. The TECTUS 3-way adjustable concealed hinge series for doors offers designers and architects an entire range of hinges for different architectural openings. **Product Application** · Hospitality: Armani Hotel, Burj Khalifa, Dubai, UAE · Residential: 2012 Olympic Village, London, UK · Retail: Apple Retail Stores, global **Performance Data** · Maintenance-free slide bearings for doors up to 300 kg/660 lb - designed for high-frequency use (not limited to low-frequency applications) www.simonswerk-usa.com Circle 99 262.472.9500 | info@simonswerk.com

# 2015 CALL FOR ENTRIES RECORD KITCHEN BOTH

The editors of ARCHITECTURAL RECORD are currently accepting submissions for the 2015 Record Kitchen & Bath competition. Entry is open to any registered architect who has completed an innovative residential and/or commercial kitchen or bath project in the last year. We are looking for projects that feature unexpected materials, address unique client needs, or are designed in a manner that allows these utilitarian spaces to be functional, sustainable, and beautiful. Winning projects will be featured in the September 2015 issue.

The fee is US\$50 per entry. Download the official entry form with submission and payment instructions at architecturalrecord.com/call4entries. E-mail questions and submissions to ARCallForEntries@construction.com. (Please indicate Record Kitchen & Bath as the subject of the e-mail.) Submissions are due May 29, 2015.

# 2015 CALL FOR ENTRIES RECORD



The editors of ARCHITECTURAL RECORD are currently inviting submissions for the 2015 Record Interiors issue. All architects registered in the United States or abroad, as well as interior designers working in collaboration with architects, are welcome to submit interiors-only projects that have been completed in the last year. The projects may be new construction, renovation, or adaptive reuse; commercial or residential; domestic or international. Special consideration will be given to works that incorporate innovation in design, program, building technology, sustainability, and/or materials. The winning projects will be featured in the September 2015 issue.

The fee is US\$75 per entry. Download the official entry form with submission and payment instructions at architecturalrecord.com/call4entries. E-mail questions and submissions to ARCallForEntries@construction.com. (Please indicate Record Interiors as the subject of the e-mail.) Submissions are due May 29, 2015.



#### ENABLING BETTER BUILDINGS™

DORMA has been a market leader of innovative access solutions for more than 100 years. DORMA's full range of products and services provides safety, comfort, and convenience to enable better buildings.

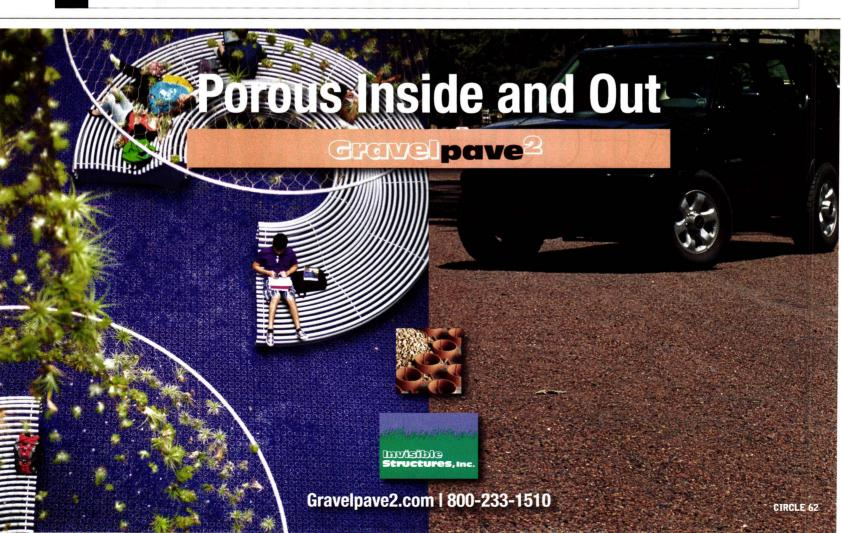
#### **Premium Access Solutions and Services**

Join us for Last Wednesdays at the DORMA Design Center in New York City for AIA Accredited Courses. For our event and continuing education schedule, visit go.dorma.com/designcenter. CIRCLE 48









Walker Presents...

Bird Safe Low-E Coated Acid-etched Glass









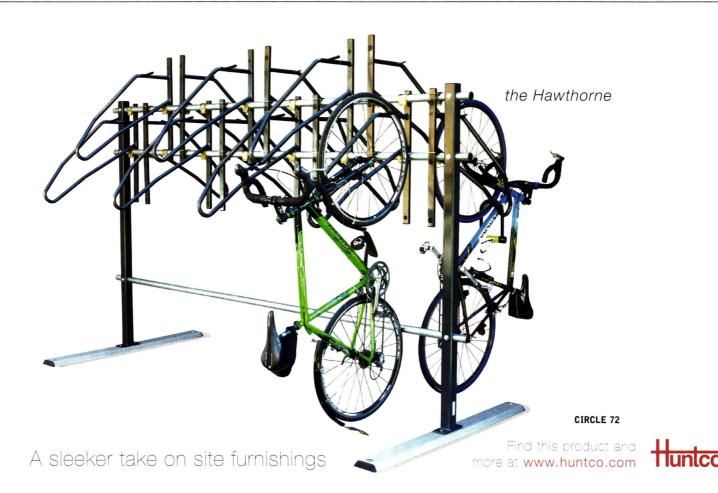
With Visual Markers on Position 1 and High Performance Coatings on 2... Saving Birds' Lives & Energy was Never as Easy!


To order your free samples or for more information walkerglass.com/products/bird-friendly-glass

In collaboration with PPG

CIRCLE 43







#### dates&events

#### **Ongoing Exhibitions**

COOP HIMMELB(L)AU: Dynamischer Raumplan

Los Angeles

Through March 8, 2015

Dynamischer Raumplan is a spatial installation based on the city as a dynamic and complex adaptive system. It displays the creation and use of energy as a critical parameter for urban planning of the 21st century and as a catalyst for a new city morphology. The installation can be read in several scales: a city block, a city district, or an urban region. At SCI-Arc. For more information, visit sciarc.edu.

#### The Way We Live Now, Modernist Ideologies at Work

Cambridge, Massachusetts

Through April 5, 2015

The Way We Live Now is a group exhibition exploring the influences and legacies of modernist visionaries on contemporary art and life through site-specific installations at Le Corbusier's majestic 1963 Carpenter Center. It also features existing work that stands in dialogue with the legacy of figures such as Mies van der Rohe, Eileen Gray, Bruno Taut, Anne Tyng, Adolf Loos, Lilly Reich, and others. The exhibition looks at the aspirations of these modernist architects and how their experiments with architecture and design radically transformed the way we experience the built environment today. At the Carpenter Center for the Visual Arts. For more information, visit ccya.fas.harvard.edu.

## New Territories: Laboratories for Design, Craft and Art in Latin America

New York City

Through April 5, 2015

This exhibition examines the confluence of art, design, and craft in several cities throughout Latin America, where some of the most pertinent new directions are emerging. New Territories explores the collaborations between small manufacturing operations and craftspersons, artists, and designers, and demonstrates how the resulting work addresses not only the issues of commodification and production, but also of urbanization, displacement, and sustainability. The exhibition explores a number of key themes, including the dialogue between contemporary trends and artistic legacies in Latin American art; the use of repurposed materials; the blending of digital and traditional skills; and the reclamation of personal and public space. For more information, visit madmuseum.org.

#### Ways to Modernism: Josef Hoffmann, Adolf Loos, and Their Impact Vienna

Through April 19, 2015

With Ways to Modernism: Josef Hoffmann, Adolf Loos, and Their Impact, at the Museum for the Applied Arts, legendary works of Josef Hoffmann and Adolf Loos offer a portrayal of the development of Viennese modernism into a global brand. The two designers worked out contrary alternatives for modernity in art, architecture, and design; their work is shown in tandem, allowing viewers to make comparisons between their approaches. Ways to Modernism focuses not only on the thinking and key works of these two visionaries, but also the historical background of their ideas, and the continued resonance of their work in architecture and design. In addition to the late œuvres of Hoffmann and Loos, the exhibition features works by Oskar Strnad, Josef Frank, Margarete Schütte-Lihotzky, Atelier Singer-Dicker, and Anna Heringer. For more information, visit mak.at.

#### One Way: Peter Marino

Miami Beach, Florida

Through May 3, 2015

American architect Peter Marino has been celebrated over the past four decades for his forward-thinking work, which exists at the intersection of art, fashion, and architectural design. Curated by Jérôme Sans, this exhibition, at the Bass Museum of Art, explores the interplay between Marino's iconic architectural designs and his personal collection of contemporary art, which includes pieces by Loris Gréaud, Keith Haring, Richard Serra, Rudolf Stingel, and Andy Warhol. A handful of artists, Gregor Hildebrandt and Erwin Wurm among them, will also present new work commissioned for the exhibition. For more information, visit bassmuseum.org.

#### Sink or Swim: Designing for a Sea Change

Los Angeles

Through May 3, 2015

Through the work of a select group of architectural, fine art, and news photographers, *Sink or Swim* casts an eye on both the problem of climate change in densely populated coastal regions and contemporary design as a means to navigate the changing landscapes. It explores the story of resilience, from adaptation for human survival to ambitious infrastructure planning, in some of the world's richest and poorest coastal communities. Curated by architecture writer and radio host Frances Anderton with the Annenberg Space for Photography, *Sink or Swim* features newly commissioned and archival works by photographers Iwan Baan, Stephen Wilkes, Paula Bronstein, Jonas Bendiksen, and Monica Nouwens. Images show highly complex coastal flood mitigation in the Netherlands, controversial sea walls in Japan, and innovative homes and community buildings by leading architects including Thom Mayne, Toyo Ito, and Shigeru Ban. For more information, visit annenbergspaceforphotography.org.

## The Architectural Image, 1920–1950: Prints, Drawings, and Paintings from a Private Collection

Washington, D.C.


Through May 3, 2015

Between 1920 and 1950, architecture changed more profoundly and more rapidly than during any similar timespan in history. The changing tastes, theories, and obsessions of that era were often documented by prominent artists who found architecture and construction to be compelling subject matter. The National Building Museum presents an exhibition of 70 prints, original drawings, and paintings from this period in architectural history, drawn from the collection of David M. Schwarz, a prominent Washington, D.C., architect. The works reveal an enduring fascination with architectural and engineering imagery and offer glimpses into the artists' personal impressions of the built environment. Included are works by artists Howard Cook, Louis Lozowick, and Charles Turzak. For more information, visit nbm.org.

## **Uneven Growth: Tactical Urbanisms for Expanding Megacities**New York City

Through May 10, 2015

As the world's population approaches 8 billion, city authorities, urban planners and designers, economists, and many others will have to join forces to ensure that expanding megacities remain habitable. To engage this international debate, *Uneven Growth* at the Museum of Modern Art showcases the work of six interdisciplinary teams who present new architectural possibilities for global metropolises Hong Kong, Istanbul, Lagos, Mumbai, New York, and Rio de Janeiro. The resulting proposals show how emergent forms of tactical urbanism



All-Aluminum | Aluminum/FRP Hybrid | All-Fiberglass | Fire-Rated

Custom fabricated to match any architecture, Special-Lite® Doors require less maintenance and last longer even in challenging applications. Better design means better performance.

Custom design solutions – combined with state-of-the-art engineering.



CIRCLE 74



#### dates&events

can respond to alterations in the nature of public space, housing, mobility, and other issues in near-future urban contexts. For more information, visit moma.org.

## Provocations: The Architecture and Design of Heatherwick Studio

Los Angeles

Through May 24, 2015

Held at the Hammer Museum, *Provocations* features the imaginative work of British designer Thomas Heatherwick and his London-based studio, established in 1994 and recognized for combining novel engineering with new materials and innovative technology to create unusual, often sculptural, building forms. Heatherwick is known for unique design concepts and for range, from small products to large structures. A selection of projects is on display, including prototypes, scale models, objects, photographs, and film and video footage. For more information, visit hammer.ucla.edu.

#### Competitions

#### **Radical Innovation Competition**


Submission deadline: March 31, 2015
This international design competition, open to students and professionals, challenges the hotel industry to elevate the guest experience using new thinking in design and operations. Three finalists will be flown to New York to present their ideas at an event on September 30. One grand-prize winner will receive a \$10,000 cash prize. All entries require a clear and compelling brief along with realistic renderings, showing how the concept would be brought to life. For more information, visit


#### Robert A.M. Stern Architects Travel Fellowship

radicalinnovationaward.com.

Submission deadline: April 10, 2015
The RAMSA Travel Fellowship is a \$10,000 prize awarded yearly by Robert A. M. Stern Architects for the purpose of travel and research. The prize is intended to nurture emerging talent and will be awarded to an individual who has proven insight and interest in the profession and its future, as well as the ability to carry forth in-depth research. The program is open to students in their penultimate year, pursuing a Master of Architecture degree from one of 18 U.S. and Canadian schools. For more information, visit ramsa.com.

E-mail information two months in advance to recordevents@construction.com.





# ARCHITECTS

ENTER YOUR BEST WORK
IN THE 2014 ARCHITECTS CHALLENGE.

Get the attention of our judges and win top honors in the prestigious Architects Challenge. Submit your favorite project featuring Marvin Windows and Doors, and you could be one of the 10 selected winners. Best in Show will be featured in a national publication.



Show us your work at MARVIN.COM/ARCHITECTSCHALLENGE

CIRCLE 51

© 2014 Marvin Windows and Doors. All rights reserved. ® Registered trademark of Marvin Windows and Doors. 1-800-268-7644

