# ARCHITECTURAL RECORD

Business Design Engineering A McGraw-Hill Publication, Seven Dollars October 1988

1

## NEW CEILING FINISHES

Multitoned, Finely textured. Three finishes. Available on five Artran<sup>®</sup> patterns. For our brochure, call 1 800 233-3823 and ask for Ceiling Finishes.


### ARMSTRONG CONTRACT INTERIORS GELINGS FLOORS WALLS



Circle 1 on inquiry card

## CUSTOM CEILINGS

New 2' x 2' Syllables<sup>®</sup> ceiling system. Seven systems available. Each offers unlimited custom opportunities. For our brochure, call 1 800 233-3823 and ask for Custom Ceilings.



#### Letters

#### Calendar

Upon attending the recent exhibition Deconstructivist Architecture at the Museum of Modern Art in New York City, I was struck with very profound emotions. Although too little space was allotted for the exhibition, the displays were remarkably well presented. I was brought to laughter upon seeing the three-dimensional manifestations of designs I have only seen before in the pages of magazines such as ARCHITECTURAL RECORD. The whimsical colors and idiosyncratic shapes seemingly used at random caused great delight. I am curious to feel the impact of being in these spaces.

One of the main flaws of this exhibition is the mislabeling of Deconstructivist Architecture as "disturbed architecture." When compared with some of the extremes of Russian Constructivism, or the starkness of high Modern, Deconstructivist architecture is infinitely more humane. The forms, while distorted, are not "disturbed," and rarely disturbing. To label them as such suggests that they deviate from true architecture, which they do not. They are a logical progression most definitely inspired by our culture. We have already discarded more architectural styles in the 20th century than in the previous five hundred years.

Our culture also suffers from the trivialization of style, not from a profusion of art. We have gone a long way towards dehumanizing the earth, and the Deconstructivist architects shown in the exhibition seem to be reintroducing individualism and idiosyncracy into architecture. Thank you, Misters Johnson and Wigley, for bringing this collection to our attention. Jeffrey Scott Penn

Huntington, Massachusetts

It seems that the year 1988 marked the victory of the square and the *circle* in house planning, as RECORD HOUSES 1988 shows.

The *square* appeared either as a whole or as a part in the plans of 10 houses of the 14 shown in the mid-April issue, and in elevations as a window boundary, and internally as square-gridded partitions. cabinet divisions, and even in furniture as tables. The circle appeared in the plans of about half of these. Although we are now living in an era of Postmodern dominance, the "purist" spirit of Le Corbusier strongly survives in these "prime geometrical shapes and forms." How about a change? The

triangle for 1989!

And my second remark. I wonder why, after more than a half century since Frank Lloyd Wright's houses integrated the building with its surrounding nature and site, should we see such an *un*integrated house as shown on your mid-April cover, a house completely separated from the surrounding horse farm (nature), like an alien space ship. What this house really misses is an "intermediate space," or transitional elements, that could mediate between it and the nature around, elements that produce a sense of shelter, such as an entry porch, or attracting recessions, a terrace, a balcony ... or even shading devices that could protect the large double-story south windows from the sun. Selim A. Nazerian Teheran

#### Correction

Credits that should have been given for Western Wyoming College (RECORD, January 1988, pages 96-101) include Bruce A. Lutz, interior project manager, and Kenneth P. Scofield, AIA, project architect, both with The BKLH Group, and J. Stanley Schoen, AIA, of Anderson Mason Dale, who was the architect's manager in the field.

#### **Through October 30**

Two exhibits of drawings, photographs, and furniture: 'Saarinen in Finland," organized by the Museum of Finnish Architecture, Helsinki, and "Saarinen at Cranbrook: Designs for Cranbrook and Kingswood Schools," organized by the Cranbrook Academy of Art Museum; at Cranbrook Academy of Art, Bloomfield Hills, Mich. Through mid-December "World Cities and the Future of the Metropolis," the International Exhibition of the Triennale de Milano; in Milan.

#### October 14

"Citiscapes," installations by artists and architects addressing the issues of city life, sponsored by Olympia & York Companies (U.S.A.): at the World Financial Center, New York City. October 19-23

42nd National Preservation

Conference, "Preservation: The People's Choice," and trade show, sponsored by the National Trust for Historic Preservation; in Cincinnati. For information: National Trust for Historic Preservation, 1785 Massachusetts Ave., N. W., Washington, D. C. 20036 (202/673-4100).October 25-28

Conference on court design issues, with exhibit of justice facilities, sponsored by the AIA Committee on Architecture for Justice; in Dallas. For information: Joanna Bache, American Institute of Architects, 1735 New York Ave., N. W., Washington, D. C. 20006 (202/626-7361).

#### November 2-6

32nd annual convention of the Society of American Registered Architects, "Fresh Perspectives and New Directions in Architecture"; at Plaza of the Americas Hotel, Dallas. For information: SARA National Headquarters, 1245 S. Highland Ave., Lombard, Ill. 60148 (312/932-462).

ARCHITECTURAL RECORD (Combined with AMERICAN ARCHITECT, and WESTERN ARCHITECT AND ENGINEER) (ISSN0003-858) October 1988, Vol. 176, No. 12. Title@ reg. in U.S. Patent Office, copyright © 1988 by McGraw-Hill, Inc. All rights reserved. Indexed in Reader's Gui to Periodical Literature, Art Index, Applied Scien and Technology Index, Engineering Index, The Architectural Index and the Architectural Periodicals Index.

Every possible effort will be made to return material submitted for possible publication (if accompanied by stamped, addressed envelope), b the editors and the corporation will not be responsible for loss or damage.

Executive, Editorial, Circulation and Advertising Offices: 1221 Avenue of the America New York, NY 10020.

New York, NY 10020. Officers of McGrau-Hill Information Services Company: President: Walter D. Serwatka. Executive Vice Presidents: Kenneth E. Gazzola, Aerospace and Defense Market Focus Group; Ta-Brian H. Hall, Legal Market Focus Group; Ta-Herenstein, Computers and Communications Market Focus Group; Robert P. McGraw, Healthcare Market Focus Group; Russell C. Wh Construction Market Focus Group; Russell C. Wh Construction Market Focus Group; Russell C. Wh Construction Market Focus Group; Russell C. Wh F. W. Dodge Group; F. J. Jannott, Sweet's Grou and Real Estate Information Services. Vice President-Group Publisher: Ted R. Meredith, Construction Magazines. Senior Vice Presidents Robert D. Daleo, Finance; Peter J. Balestiero, Human Resources. Vice Presidents: George R. Elsinger, Circulation; Julia Lenard, Systems Planning and Technology. Officers of McGraw-Hill. Inc.; Chairman,

Officers of McGraw-Hill, Inc.: Chairman, President and Chief Executive Officer: Joseph Dionne. Executive Vice President, General Co and Secretary: Robert N. Landes, Senior Vice President, Treasury Operations: Frank D. Penglase

Associated Services/McGraw-Hill Information Services Co.: Sweet's Catalog Files (General Building, Engineering, Industrial Construction Renovation, Light Residential Construction, Interiors), Dodge Building Cost Services, Dodg Reports and Bulletins, Dodge/SCAN Microfiln Systems, Dodge Management Control Service, Dodge Construction Statistics, Dodge regiona construction newspapers (Chicago, Denver, Lo Angeles, San Francisco).

Subscription rates for personnel of Architectu Engineering, Interior Design, Design and oth directly related firms and students thereof, ar follows: U.S. and U.S. Possessions \$39.00; Car \$39.00; all other countries \$125.00. Single copy for Domestie and Canadian: \$7.00; for Foreign \$12.00 \$12.00

Change of Address: Forward changes of add cmarge of nauress: rorward changes of add or service letters to Fulfillment Manager. ARCHITECTURAL RECORD, P.O. Box 2025 Mahopac, NY 10541. Provide both old and nev address; include zip code; if possible attach is address label.

Guarantee: Publisher agrees to refund that of subscription price applying to unfilled par subscription if service is unsatisfactory.

subscription if service is unsatistatory. Copyright and Reprinting: Title® reg. in L Patent Office. Copyright (© 1988 by McGraw Inc. All rights reserved. Where necessary, permission is granted by the copyright owne libraries and others registered with the Copy Clearance Center (CCC) to photocopy any ar-herein for the base fee of \$1.50 per copy of t article plus 10 cents per page. Payment shous sent directly to the CCC, 21 Congress Street Salem, MA 01970. Include code with request ISSN0003-8585X (\$1.50 + .10). Written permis must be secured for any other copying. Wri Reprint Manager for such permission at add below, or to obtain quotations on bulk order

Subscription List Usage: Advertisers may list to mail information to readers. To be ex from such mailings, subscribers should sen request to: ARCHTECTURAL RECORD, List Mgr., P.O. Box 555, Hightstown, NJ 08

Publication Office: 1221 Avenue of the Am New York, NY, 10020. ARCHITECTURAL RECORD (ISSN0003-858X) published mont additional issues in April and September by McGraw-Hill, Inc. Second-class postage pai New York, NY and additional mailing office Postage paid at Windsor, Ontario, Canada. Registration Number 9617.

Postmaster: Please send address changes Postmaster: Please send address changes Fulfillment Manager, ARCHITECTURAL RECORD, P.O. Box 2025, Mahopac, NY 10. THIS ISSUE is published in national and s editions. Additional pages or separate editi numbered or allowed for as follows: Eastern Section 32Ea through 32Ef. Sunbelt Section 32Sa through 32Sb.

### Beauty that knows no barriers.

This new barrier-free cooler is one beautiful example of how Elkay is bringing coolers for the disabled out into the open.

It's stylish enough to belong in any public lobby. Yet sports the technology and features for which Elkay is known.

The Light Touch <sup>™</sup> pressbar technology is an example. The wrap-around bar enhances the cooler's design aesthetics. Yet it makes drinking less difficult for many people, particularly the disabled, since it's easy to operate from any direction.

Just as importantly, the Light Touch technology helps reduce maintenance difficulties. It uses

© 1986 Elkay Manufacturing Company

simple mechanical levers instead of complex electronics. Like all our coolers, this new barrier-free design comes with the exclusive Flexi-Guard™ safety bubbler to help prevent accidental mouth injuries. And the cooler meets every known state and federal building code.

For more information about Elkay's new barrier-free cooler and the rest of our complete line of barrierfree coolers, contact your Elkay representative, or write Elkay Manufacturing Company, 2222 Camden Court, Oak Brook, IL 60521. You'll find out why Elkay presents no barriers to beautiful designs.



Where Great Ideas Flow.

## Clear Advantage

*Profile*<sup>™</sup> *Shower.* To get a shower into better shape, look for a better angle. The Profile Shower by Kohler. It gives a bath a spacious, modern look. A clear-cut solution because it can work as a one, two or three-sided shower, in a corner or against a single wall. Profile Shower's heavy tempered-glass doors come in a variety of sizes, with posts and receptor in decorator colors, and all-black gloss hardware. Versatile. Elegant. From all sides, the Profile Shower is a clear improvement.



See your plumbing contractor, Kohler<sup>®</sup> distributor or write: Kohler Co., Dept.**TBO**, Kohler, WI 53044. © 1988 by Kohler Co.



#### Architectural Record / October 1988

Editor Mildred F. Schmertz, FAIA

Managing editor Carolyn De Witt Koenig

Executive editor Douglas Brenner

Editor-at-large Herbert L. Smith, Jr., FAIA

Senior editors Grace M. Anderson Margaret F. Gaskie Paul M. Sachner Charles K. Hoyt, AIA Darl Rastorfer Deborah K. Dietsch

ssociate editors Karen D. Stein ames S. Russell, AIA

ssistant editor oan F. Blatterman, new products

esign director Iberto Bucchianeri nna Egger-Schlesinger, senior associate luriel Cuttrell, illustration Dyck Fledderus, illustration

esign consultant assimo Vignelli

litorial production manager nnette K. Netburn

litorial consultants corge A. Christie, Jr. pathan Barnett, FAIA, AICP

Graw-Hill World News ter Gall, director

oup circulation director chard H. Di Vecchio

culation manager yllis Josselsohn

ector of business production eph R. Wunk

ector of marketing nille H. Padula

istant to publisher abeth Hayman

ociate publisher coe C. Smith III

lisher R. Meredith

iries and submissions of work for ication may be addressed to any r, though the editors listed below a special responsibility for the ct areas named:

rah K. Dietsch, houses n D. Stein, interior design s S. Russell, design news and npetitions les K. Hoyt, business Rastorfer, engineering F. Blatterman, new products and duct literature

#### **Business**

News, 35 Legal perspectives: Who should decide client-contractor disputes?, 37 Construction finance: Strains threaten economic expansion, 39 Construction costs: Should we say inflation?, 41

#### Design

News, 53 Design awards/competitions, 66 Observations/books, 71 Phyllis Lambert: Peripatetic heroine of architecture, 73

In this issue, 81

Summit Green, Greensboro, North Carolina, 82 Gwathmey Siegel & Associates, Architects

Five projects, 88 Antoine Predock, Architect

**Two museum exhibits for children, 98** Architects design to teach art and architecture

Building Types Study 659: Industrial buildings, 104 Talbots Distribution Center, Lakeville, Massachusetts, 106 Symmes Maini & McKee Associates, Inc., Architects and Engineers City of Edmond Water Treatment Plant, Arcadia, Oklahoma, 108 HTB Inc., Architects and Engineers Technical Center, Franklin Township, New Jersey, 112 Beckhard Richlan/Brandt-Kubida, Joint Venture Architects

Michelin House, London, 114 Conran Roche and YRM Architects & Planners

National Gallery of Canada, Ottawa, Ontario, 120 Moshe Safdie, Design Architect Parkin/Safdie, Architects and Planners

#### Engineering

A flexible approach to fire-code compliance, 130 By Clifford S. Harvey

New products, 140, 143

**Computers: Technology, 145** Software reviews for architects, *by Steven S. Ross* 

Letters/calendar, 4 Product literature, 152 Manufacturer sources, 167 Classified advertising, 174 Advertising index, 188 Reader service card, 191 Cover: National Gallery of Canada, Ottawa, Ontario Moshe Safdie, Design Architect Parkin/Safdie, Architects and Planners Photographer: ©Timothy Hursley

·Logix

#### It works ....

An expansive modular seating system that works in public areas . . . without great expense.

- Interchangeable seating, table, planter, waste receptacle and display case components.
- · Available in a wide array of sizes and shapes.
- · Colorful standard or custom finishes and upholstery.

Put Logix to work for you. Call KI at 414/468-8100 or write KI at P.O. Box 8100, Green Bay, WI 54308-8100 for brochures.

Circle 5 on inquiry card





g/Science Library Center, of New Mexico, ie, New Mexico

Interior Designers: ger and Associates, Incorporated e, New Mexico

# At Last An Indo Worth Weaving

# Outdoor Fabric to Your Designs.

<u>It's The First Flame-Retardant Canvas You Can Warm Up To.</u> Inside and out, there's nothing like awnings and decorative fabric treatments to interest to commercial settings. The only problem is finding fabric that can measure up to your extations as well as it does to fire codes. That's because most flame-retardant materials are coated with ns or made out of vinyl, making them shiny or stiff or both. Which is why Sunbrella Firesist<sup>®</sup> is such eakthrough for designers.

Dur material is woven entirely from self-extinguishing fibers — woven so it has the look and feel of itional canvas. And yet its fibers are made of color-pigmented modacrylic. So they last much longer an any duck or cotton. And they provide rich, saturated hues, too. Hues that are colorfast so they can't be faded or washed out.

In addition, Sunbrella Firesist won't crack, peel, harden, mildew or rot. And it's highly soil resistant. In fact, we're so sure Sunbrella Firesist will live up to these promises, it comes with a 5-year limited warranty. And it has another advantage, too: It's highly breathable, making it very energy efficient.

Of course, Sunbrella Firesist meets the toughest codes like the requirements of the National Fire Protection Association and the California Fire Marshal's test. Which means you can specify canvas treatments such as awnings, canopies or decorative panels just about anywhere. And finally get the results you want. So find out about our wide

selection of solids and patterns. Contact your local fabricator or Glen Raven Mills, Inc., Glen Raven, NC 27215,



919/227-6211. \*Sunbrella Firesist is a registered trademark of Glen Raven Mills, Inc. \*SEF-PLUS is a registered trademark of Monsanto Chemical Company.

Circle 7 on inquiry card

Sunbrella Firesist



#### Versatility you never thought possible with exterior insulation systems.

Creating a stunning surface that intrigues the eye with its form and color while providing optimum building protection demands exceptional materials. STO Exterior Insula-

STO Exterior Insulation Systems and Coatings envelope the outside of your building like a protective shield that insulates and resists moisture, yet remains flexible even in extreme or changeable conditions. And STO Wall Systems may be sculpted and scored into shapes you never thought possible.

With over 350 colors and 30 textures, the widest range available, freedom of design is truly at your fingertips.



STO INDUSTRIES, INC. Quality Lane, Box 219 Rutland, VT 05701 Toll Free: (800) 851-5533

A subsidiary of STO Corp., the Systems Technology Organiza

Tegelerhafen Berlin, West Germany Architect: Moore Ruble Yudell, Architecture and Planning

Recognized for its design excellence, Phase 1 of the Tegel Harbor Housing Complex was completed in 1987 for the International Building Exhibition in Berlin. Masterplanned by Charles Moore, FAIA, and Moore Ruble Yudell, winners of the design competition, it represents classic Post Modernism at its best.

Tegel Harbor also exemplifies the extraordinary quality and versatility of STO materials through the project's magnitude and award-winning design. Based on STO's theories of Applied Color Use in Architecture, extensive color analysis and renderings were produced by the STO Color Studio. The final colors and forms of Tegel lend each new housing complex its exquisite appeal and accomplish its playful yet dignified integration into the surrounding environment of old Berlin.









# Now, Pella doubles your choice of window colors.

Pella<sup>®</sup> introduces Tan and Gray colors to their standard brown and white offerings to meet your need for greater design flexibility.

re always listened to what features architects and lers want in windows and doors. Today, owners lemanding a greater color selection. That's why offering new tan and gray clad finishes an accelerated availability—to coment our already popular standard and brown clad colors.

#### s color your thinking.

ese are the same high quality tectural finishes for which Clad Colors are famous. re baked-on, electrostatiapplied finishes that off the many ills that igs are heir to: , chipping, crackeeling, blistering nalking. Not to on their resistance corrosive action of in, salt spray, airborne polluind corrosive chemicals. All m to AAMA spec 603.8ssurance that these winendure and endure.

#### Accept no limitations.

Of course, we still offer dozens of Pella Custom Clad

Colors. If you have a specific color in mind, we'll match most any sample. But even on these custom orders you'll marvel at our fast turnaround time.

You can obtain information on these new colors and free samples from your Pella distributor. Look in your Yellow Pages under "Windows", call Sweet's BUYLINE or consult Sweet's General Building File. Or send us


#### the coupon below. Bring your designs to Pella.

Please send me the Pella Clad Colors.	current literature on new
Name	
Firm	
Address	
City	
	Zip
Telephone	

Pella Windows and Doors, Commercial Division Dept. T31J8, 100 Main Street, Pella, Iowa 50219 Also available throughout Canada.

© 1988 Rolscreen Company





# A BAD ROOF CAN BE THE RUIN OF A GREAT IDEA.

Consider the Parthenon. Then imagine its beauty today if the roof had stood the test of time. HOW HYPALON\* HELPS

#### PUT YOUR BRIGHT IDEAS ON TOP.

With roofing systems based on HYPALON<sup>®</sup> synthetic rubber, imaginative colors and inventive design can make the roof an integral part of your architectural statement. Roofing systems based on HYPALON are easy to install, even over complex shapes. They're simply unrolled, secured in place, and heat or solvent welded—all at competitive installed costs. And even when systems are fully cured, additions and repairs are easy to do.

#### WHY NOTHING UNDER THE SUN-OR RAIN-IS BETTER THAN HYPALON.

With HYPALON, design versatility does not diminish roofing integrity. The sunlight that can weaken other roofs actually strengthens roofing systems based on HYPALON. When installed, these roofing systems exhibit high strength and flexibility—and resist attack from snow, ozone, acid rain, corrosive chemicals and temperature extremes.

Also, the chlorine in the molecular makeup of HYPALON gives these roofing systems a flame propagation resistance that can qualify them for UL Class A and FM Class 1 fire ratings.

Circle 11 on inquiry card

#### SPECIFY HYPALON AND PROTECT YOUR CLIENTS' MONUMENTAL INVESTMENTS

For over 20 years, HYPALON synthetic rubber for single-ply roofing systems has been provin itself in hundreds of installations throughout the world. To give you self and your clients the security and value of a long-lasting roof, specify roofing systems based or HYPALON. To learn more just call 1-800-441-7111.


\*Du Pont's registered trademark for its synthetic rubber. Du Pont manufactures HYPALON, not single-ply roofing membr or systems.



#### Design and performance. Hardware classics by Sargent.

This is what you're looking for in exit hardware: timeless design and exacting craftsmanship. Complete security. Reliable, long-lived performance. Backed by responsive service and on-time delivery.

For enduring qualities in exit devices, locks and door closers, choose the complete Sargent line. And get classic architectural hardware.





Sargent, New Haven, Connecticut 06511 Sargent of Canada Ltd.

Circle 12 on inquiry card


## GE IS THE LIGHT THAT WILL RESHAPE THE WA



GE BIAX lamps make everybody and everything, including operating costs, look better. It won't take you long to discover that v GE BIAX<sup>™</sup>40-watt lamps, the design possi ties are endless.

Because they're only 22.5 inches long, deliver all the light of standard four-foot rescents, you can design with smaller fixt And that means more attractive ceilings.

And because BIAX lamps make colors richer and more vibrant than standard f



can, the lighting you design will make the inment and the people who work in it attractive.

ally attractive is the amount your clients we on operating costs. GE BIAX 40-watt you see, last up to 8,000 hours longer onventional U-shaped tubes. And 13 onger than incandescents. t your imagination on the endless possibilities of the GE BIAX family of lamps. For more product or application information, call your local GE Specification Area Manager. Or call the GE Lighting Information

**GE** Lighting

Center at 1-800-523-5520.

ge)

GE is Light.

Circle 13 on inquiry card

## EUROPEAN DESIGN HAS FOUND ITS PLACE I

Our remarkable new line of Hostess" kitchen sinks gives you the best of both continents.

Designed and crafted in Europe, these sinks have sleek, elegant curves made of the finest fire-clay ceramic for the look and feel of luxurious china.

And their design features reflect the sophistication of American lifestyles. With contoured shapes, custom-fitted utility baskets and optional cutting boards that offer more room for creativity.

In addition, all four distinctive models are available exclusively in Champagne or Pearl White.

The American Standard Hostess kitchen sinks. Where European design and American ingenuity come together.

To find out how successful our Hostess sinks can be for you, see your local American Standard wholesaler or call 1-800-821-7700 (ext. 4023) for your local showroom.

For our Luxury Products Brochure, write to American Standard, PO Box 6820, Piscataway, NJ 08855-6820.


## HE AMERICAN KITCHEN.



PURELUXURY

it our Showplaces: Chicago (III Crossroads of Commerce, Suite 100, Rolling Meadows) 312-506-0800; Dallas (12344 Inwood Rd.) 214-991-0841; Los Angeles (116 N. Robertson Blvd.) 213-657-7600; New York (40 W. 40th St.) 212-703-5484; Pittsburgh (100 Ross St.) 412-471-8200.

4444




#### Stage presence.

Two years ago, Dave Jenkins, seating design manager for Stow & Davis, neede a design for a new chair. One that would show a high degree of craftsmar ship, and make a unique statement.

So, while in New York for Designer' Saturday, Dave called the most unique person he knew—Calvin Morgan.

Former professor of literature, drama and theater design. Rebuilder and director of Juilliard's stage departmen Internationally acclaimed set designer. Master woodworker. Now doing commercial and residential interiors as well as furniture.



alvin, are you working on anything esting?" Dave asked. ey got together for lunch at Calvin's nouse in the Dakota. Calvin ed Dave the Acanthus<sup>™</sup> prototypes, old him this story:

I reached an impasse, struggling the idea of a square chair. On I loved the look of the flat-sided tette. But the back kept ending uare, and a square-backed chair on't sit. Then I remembered trdo's drawing of a man standing quared circle. I started working vire, plaster, and foam, and at 3 A.M. the chair came out as if I'd discovered it, not created it. And once the chair arrived, the table concept evolved. Sometimes art seems to be pre-existent, and the artist the lightning rod who finds the means to express it."

The Acanthus collection. A chair, and a table in three sizes. As much craftsmanship as anyone can manufacture. Something to behold.



For more information, call 1-800-333-9939

A Division of Steelcase Inc. The Office Environment Company"

### An architect, a statement...and Terne

- [-

"Imaginative new conceptions in architecture can frequently trace their origin to a basically simple idea. One of the oldest types of roofing, terne metal, thus lends itself to many dramatic new applications in the contemporary idiom. Because of its inherent adaptability in both form and color, Follansbee Terne permits the visible roof

area to become a significant part of structural design. Thus by re-discovering and re-interpreting a time-tested material, we make out of the very old the very new. I have furthermore found terne superior to other roofing metals in economy, coloradherence, heat-reflection, permanence, workability, and low coefficient of expansion." Frank Lloyd Wright

#### FOLLANSBEE STEEL • FOLLANSBEE, WEST VIRGINIA

FRANK LLOYD WRIGHT

# We're jumping up and down over impact noise reduction.

Actually, we've been pounding away at the subject of noise reduction for about eighty years. That's why our 440 CarpetBoard is the sound solution to the problem.

Easily applied over ordinary plywood or concrete, 440 Carpet-Board provides a resilient, sound-

deadening layer between floors. More sound isolating than plywood alone. It's been proven an effective part of the flooring system for carpet, tile, wood parquet or hardwood strip flooring in thousands of applications—residential, commercial and institutional.

Homasote 440 CarpetBoard virtually assures you a higher STC for a quieter structure.

APPLICATION	ACOUSTIC RATING WITH 440 CARPETBOARD
FLOORING SYSTEM	IIC 70
OVER CONCRETE SLAB	STC 49
WOOD SUBFLOOR/	IIC 65
CEILING ASSEMBLY	STC 48

When you specify it, you'll end up with a

unique selling feature and happi clients. Which is something to jump up and down about.

Whenever you have a proble with noise—impact or otherwi —Homasote has the answer ve

can build on. For a free sample

Homasote 440 CarpetBoard, technical spe fications and application details, call our tol free number: **1-800-257-9491**, Ext. 88

We're here by design. Write: 440 CarpetBoard, Box 7240, Trenton, NJ 08628-0

Homasote 440 CarpetBoard

26 Architectural Record October 1988

Circle 17 on inquiry card









At first glance, it's difficult to imagine how these six different buildings are related. But if you take a closer look at their histories, you'll find they all share a common theme: the washrooms in all six buildings have been refitted with Sloan flushometers.

True, these buildings don't look old enough to need major plumbing repairs. But the fact is, the original flushometers that were installed just didn't hold up. Even after repeated servicing, they continued to malfunction. They didn't shut off properly. They leaked at the stops. In some cases, they even flooded the washrooms. In short, they weren't Sloan flushometers.

Unlike substitutes, Sloan flushometers offer proven, reliable service. With built-in quality at an affordable price. That's why today more buildings are equipped with Sloan flushometers than with any other brand.

Only Sloan's rugged, tamper-proof design can assure the quiet, dependable operation so critical in buildings like these. Plus, Sloan flushometers are built to last for years with only minimal, routine maintenance an important consideration for specifiers who value time and money.

The next time you consider specifying a substitute, think about these six buildings. Then specify Sloan. The first time.

## <u>Another</u> six reasons to specify Sloan...

## the first time.



 Valley Forge Park Place, King of Prussia, PA
 Virginia Mason Hospital, Seattle, WA
 Swedish Hospital, Seattle, WA
 Heartthrob Cafe, Orland Park, IL
 Spruance Hall, Embry Riddle University, Daytona Beach, FL
 Foster Plaza Building No. 6, Pittsburgh, PA



SLOAN VALVE COMPANY 10500 Seymour Avenue, Franklin Park, IL 60131 A Tradition of Quality and Pride

Circle 18 on inquiry card

### WE MAKE WINDOWS WHERE MONEY'S NO OBJECT.



#### AND WHERE MONEY'S PRECISELY THE POINT.

Over the years, we here at Marvin have built something of a reputation for ourselves. We've become the company to call when the plans call for a dazzling, one-of-a-kind masterpiece.

But there's another side to Marvin. A more practical, down-to-earth side. In addition to difficult, one-of-a-kind windows, we make the industry's broadest and most versatile line of standard shapes and sizes.


As a result, you can probably maintain the basic integrity of your design at practically any budget level.

You see, we make windows to order. Which means you can specify the features you want us to build in. And you can specify the features you want us to leave out.

For more information call 1-800-346-5128 (in Minnesota, 1-800-552-1167; in Canada, 1-800-263-6161) or write, Marvin Windows, Warroad, MN 56763.

Sometimes money's no object. Sometimes money's precisely the point. Which is precisely why Marvin Windows are always a smart choice.





# JLY CARPETS OF ANTRON PRECEDENT SURVIVE THIS BEAUTIFULLY.


good looks that last longer. Antron Precedent" Pont. Antron Precedent" has superior soil in resistance along with unsurpassed texture n, so it retains its new look up to two times han most commercial carpet. ien you specify contract carpet, make sure for Antron Precedent, and enjoy a carpet

N

whose beauty will stand the test of time. Find out more about Antron Precedent" in the Du Pont Antron Specifiers Guide. For your free copy, call 1-800-448-9835

THE ANSWERS COME EASY WITH ANTRON: **OUPOND** 

Circle 20 on inquiry card



## LANDSCAPE FORMS

The Plexus<sup>®</sup> Collection is strong and comfortable, graceful and durable. The design and construction make it ideal for interior applications and it transitions easily to exterior environments as well. Complete Plexus Collection specifications upon request.

LFI/Landscape Forms 431 Lawndale Avenue Kalamazoo, MI 49001 616/381-0396 800/521-2546 616/381-3455 FAX

THE PUBLIC SPACE FURNITURE COMPANY

How many ways to use cedar shingles? How many trees in a forest



### Beware of misleading fire rating data

Ambiguous and potentially misleading information on glass block fire resistance has been disseminated to architects, interior designers, owners, builders and national code bodies by a U.S. distributor of a foreignmanufactured glass block.

Get the facts before you specify any glass block for fire-rated applications!

All UL fire-rated glass block on the market are tested in accordance with UL9, "Fire Test of Window Assemblies," for a 45-minute period in openings not to exceed 120 ft<sup>2</sup> in area.

All national building code bodies recognize nothing longer. The UL window assembly tests performed on the imported glass block **do not** qualify these glass block products for use as **wall** assemblies. **Presently, no glass block are qualified as fire-rated wall assemblies** as no glass block presently can pass the UL wall assembly test.

Don't be misled by incomplete information. Get the facts about glass block fire rating. Ask for the free brochure, "GLASS BLOCK FIRE RATING FACTS," by calling our Architectural Products Hotline at 800-992-5769; or write Pittsburgh Corning Corporation, Technical Systems, 800 Presque Isle Drive, Pittsburgh, PA 15239.



PITTSBURGH

CORNING

The possibilities are as infinite as your own imagination. Because the enduring beauty of red cedar shakes and shingles adds striking warmth to any design you create. To learn why red cedar shingles and

solution, send for your free cedar singles and solution, send for your free copy of our Architect's Cedar Library. It offers everything you need to know about cedar shake and shingles.



of the burbles of Red Cedar shingles and shakes are you guarantee of Bureau-grader quality. Insist on them.

Red Cedar Shingle Handsplit Shake B

Suite 275, 515-116th Ave. NE, Bellevu

Circle 23 on inquiry card

Circle 22 on inquiry card

## DISCOVER **NEW MARBLE AND GRANITE THIN TILES**

IGM continues to add new varieties of different colored Marble and Granite to its already extensive selection. Thin Tiles are a high quality, economical and convenient product for residential and commercial applications.

Available in more than 80 varieties of color, Thin Tiles have excellent flatness and tight sizing. Standardized measurements allows quick and easy installation. Packed in polystyrene cases for easy shipping, storing and handling, Thin Tiles increase profitability by lowering the cost of purchasing, transportation and installation.

FINISHING: Marble - Polished or honed.

Granite — Polished, honed or flamed. SIZES:  $\frac{1}{2}$ " Thin and  $\frac{1}{2}$ " Thin in Sizes 12" x 12", 12" x 24", 18" x 18", 24" x 24".

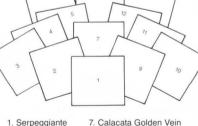
Marble and Granite Thin Tiles are in stock at the six IGM distribution centers and at independent distributors across the country. Special orders on request.

#### North Bergen

(Corporate Headquarters) 2038-83 St. North Bergen, N.J. 07047 Phone: 301-265-6770 Fax: 301-265-6225 Phone: 201-869-5200 N.Y. 212-697-7230 Watts 800-446-2677 Telex 125868 Fax 201-869-9403

#### Baltimore 2020 Lord Baltimore Drive Baltimore, Md. 21207

Atlanta 590 Travis St. PO Box 93286 Atlanta, Ga. 30318 Phone: 404-681-3715 Fax: 404-524-8608



- Serpeggiante
   Crystalline Rose
- 3. Tunas Green 4. Juparano Rose
- Itasul Brown
- 6. Rosso Levanto 13. Ochavo

Hialeah 885 W. 18 St. PO Box 911 Hialeah, Fl. 33010 Phone: 305-885-2718 Fax: 305-888-3084

- 8. New Imperial Red 9. Aqua Blue 10. Hematite
- Mondariz 12. Violetta

Chicago 1400 Nicholas Boulevard Elk Grove Village, II. 60007 Phone: 312-593-7560 Fax: 312-593-7904



Houston

1118-A Pleasantville Drive Houston, Tx. 77213 Phone: 713-675-9140 Fax: 713-675-1620

# YOUR lomali The Reason You Must Attend

Whether you design, engineer, manage or build, you need the right automation tools to maintain your com-

petitive edge. computer-aided



New For 1988...

• Enhancement Center For AutoCAD\* Users

 Microstation Mall Featuring Intergraph **Plus 25 Developers** 



technologies in graphics & marketing, business managemaintenance & operations, system integration, and more.

The AEC EXPO Show helps power your business with new

It's not just CAD. It's everything you need to build edge. Interact with the experts during three days "Super Sessions." They'll tell you how to

your automation of Conference

use and inte-

grate the latest AEC technologies. Get super-practical advice. Debate current trends with your peers. Discover proven-successful strategies for implementing ideas that work-right away... ideas like high-tech marketing, advanced 3-D CAD, total business management, and networking. Free Show Tickets & Prod-

uct Catalog



Call for free show tickets, conference

programs, and a preview of



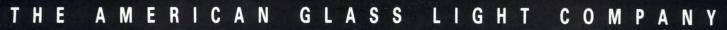


the latest auto-

mation systems. Just a glimpse of the thousands of automation solutions you'll find when you attend the AEC EXPO.



#### Javits Convention Center · New York City · December 6-8, 1988







Ulysses Uplight 26" wide













Winston Uplight 22", 32" & 48" wide



Alexandra Uplight 17" & 22" wide

'Details are everything.'' It's what we believe in and it's why our customers believe in us. Designed by architect Sandy Littman, the new American Glass Light collections uniquely combine fine etailing with glamorous and classic comosition. All fixtures are manufactured to the ighest technical standards and most are vailable in fluorescent.

All of our fixtures are UL listed. Some are even available in up to 3 foot and 4 foot widths.

Using only the finest materials, our products are executed by our own team of engineers and manufactured in our own factories-here in America.

Call for our new and complete catalog, or for an appointment to visit our showroom. Custom projects are welcome.

A Littman Group Company

Circle 26 on inquiry card

SHOWROOM: 49 West 27th Street, New York, New York 10001 (212) 213-1200

© 1988 The American Glass Light Company All rights reserved. All Designs protected by

the

merican

ight

## FREE ADMISSION! Save \$5! Preregister NOW for the 1st Annual Mid-Atlantic Construct # on Expo & Conference

FREE ADMISSION <u>ONLY</u> IF YOU PREREGISTER BY NOVEMBER 1. AFTER NOVEMBER 1, BRING THIS AD TO SAVE \$5.



## Break away from this sort of thing!

EKKI timbers don't do this sort of thing. EKKI (Bongossi/Azobe) hardwood as the characteristics you associate vith steel and concrete. Strength and lurability.

EKKI also has one thing neither steel or concrete will ever have: The enuring beauty of natural hardwood. And, KKI has durability that soft pines or ther wood simply cannot offer.

EKKI is so strong, so durable, it needs o chemical treatment. None whatsover. EKKI also fends off insects, decay, andalism — even fire!

Environmentally, EKKI is perfect. It resents no hazards at all. Think what a oon that is to installation crews, the cople who erect bridges, build docks, ers, and fender systems.

HWH Corporation is an affiliate of The GWZ Group, The Netherlands, which has 90 years of experience working with this wonderful wood. We can design, engineer or fabricate your hardwood structure. We can and we will

Make a break away from the way certain projects are always done at your place. Call Dave Harkins, our Director of Marketing at 215-661-2000. Tell him about your next project. Discover the benefits you get when you opt for EKKI.

One will almost surely be cost effectiveness.

Working with EKKI frequently reduces the amount of material you need by one-third.

Not bad. Not bad at all!

Please send litera	ture on:
<ul> <li>EKKI Hardwood</li> <li>Bridges</li> <li>Design &amp; Material Services</li> </ul>	<ul> <li>Landscape Applications</li> <li>Marine Construction</li> <li>Other Applications</li> </ul>
Name	
Title	
Company	
Address	
Phone	
□ Please call ASAP to dise	cuss an immediate requirement.

EKKI does what you never thought wood could!



## The greatest apartment salesman of our time

To most of us, William Shakespeare is the quintessential playwright.

But when the Ballard Realty Company of Montgomery, Alabama, needed tenants for a new apartment complex, Mr. Shakespeare proved to be a top-notch salesman as well. With every signed lease, Ballard Realty offered free membership subscriptions to the nearby Alabama Shakespeare Festival. In no time, over 80% of the company's units were leased before construction was even completed.

Throughout the country, small and mediumsized businesses, like Ballard Realty, are discovering what blue chippers have known for years: that the arts can help create a positive public image, increase a company's visibility and improve sales. All this while reducing taxable income.

If you would like information on how your company — no matter what its size — can benefit through a partnership with the arts, contact the Business Committee for the Arts, Inc., 1775 Broadway, Suite 510, New York, New York 10019, or call (212) 664-0600.

It may just be the factor that decides whether this year's sales goals


BUSINESS COMMITTEE FOR THE ARTS, INC.

This advertisement prepared as a public service by Ogilvy & Mather.

are to be or not to be.



## **STANDS OUT IN THE CLASSROOM BECAUSE WE'VE DONE OUR HOMEWORK**



ESTEEL modular classrooms are constructed with rigid steel frames and structural components all designed to withstand the stress of time and relocation. Our non-combustible buildings meet the most stringent state requirements, yet are cost-effective and relatively maintenance free.

BESTEEL modular classroom is the fast track, high quality solution to student overcrowding and rising construction costs. Ask hundreds of school board members, school administrative officials, architects, principals, teachers and students nationwide. For over 30 years, as one of the nation's leading manufacturers of modular building systems, we've done our homework and built our reputation on research, design, development and installation of classrooms which provide a "permanent" solution to population REPORT CARD surges yet are relocatable for flexibility. Whether your present need is for a single classroom or a complete campus, we understand education-the needs and the problems-and can work best with GRADE you to provide on-time delivery to meet your schedule. BESTEEL structures can be ready in as little as 30 to 45 days from the day permits are granted.

SUBJEC

DURABILITY AESTHETICS


RELOCATABILITY QUICK DELIVERY LOW MAINTENANCE

NATIONWIDE

COST EFFECTIVE

4.0

SERVICE



ompared to traditional buildings of conventional construction methods, our classrooms have more structural steel combined with concrete and glass which provides a longer lifecycle for a safe, quiet and comfortable educational environment. For more information including lease and finance assistance, mail the coupon below today or call 1-800-BESTEEL.

COMPLETION DATE IS A		I AM AM NOT INTERESTED IN LEASING	à.
NAME	TITLE	SCHOOL/SYSTEM	
ADDRESS		CITY/STATE/ZIP	AIN
FELEPHONE ( )			BESTEE
MAIL TO: BESTEEL / 119	99 SOUTH FULLERTON ROA	AD / INDUSTRY, CA 91748	$\langle \langle 1 \rangle \rangle$

## 1-800-BESTEEL

Circle 28 on inquiry card

# REPRINTS OF ARCHITECTURAI RECORD ARTICLES


Reprints of articles that have appeared in Architectural Record over the past five years are available for use in mailings and presentations. These custom promotion brochures reproduce the article exactly as it appeared in Record—if the article was published in color, the minimum order is 500 copies; if published in black-and-white, the minimum order is 100 copies.

For more information, cost estimates, and help with the layout and design of your reprints, call: Janice Austin 609-426-5494





## oll Down Shutters ood or Extruded Aluminum curity, Storm Protection, Energy Savings











## THEIRS: \$5,280

Want to avoid taking a bath on shower room costs?

Then compare the expense of individual privacy showers to

Bradley multi-station privacy showers.

The facts add up. The total installed cost of a six-person Bradley column shower with partitions is only \$3,500, compared to \$5,280 for six individual showers with partitions.\*

That's a savings of \$1,780.

OURS: \$3,500

Now, consider the total number of heads needed in a typical shower room.

In a 12-showerhead room, Bradley multi-station privacy showers will save you \$3,560.

In an 18-showerhead room, \$5,340. And you save even more because a Bradley multi-station shower gives you the sanitary benefits of a trough drain without the expense.

And since we have a

broad line of multi-station showers and privacy options, Bradley can help you handle a shower room design challenge more efficiently.

9

To find out more, send for a free price comparison data sheet, shower design guide an layout book by circling the reader service number, or call your Bradley representative.



We get the job done bette P.O. Box 309, Menomonee Falls, WI 53051 1 414 251-6000

\*(Based on 1987 National Mechanical and Electrical cost data. Copy available upon request.)

**HOW COLUMN** 

PRIVACY SHOWERS AVE MONEY.

Only one set of supply connections is required

for up to six stations. • Easy accessibility to supply piping means easy maintenance.

• Water wear on existing walls is virtually

Remodeling is easier

because worn out valves and piping can be bypassed without costly wall repair.

eliminated.

P

## Engineers fight limitations on their practice of architecture

## ATRA gets its way on tort reform in the Republican platform

## Senate bill would expand architects' responsibility to on-site safety

The American Consulting Engineers Council is assisting the Pennsylvania chapter in its lawsuit against that state's architectural licensing board. The suit challenges the board's proposed regulations limiting practice to design firms owned by at least one-third registered architects. Although the ACEC legal defense fund committee rarely involves itself in cases until they reach the appellate level, the Pennsylvania regulations are seen as encouraging similar ones in other states and the national organization is jumping in early. ACEC president Jim Poirot explains that, in many cases, members will not be able to operate under the regulations. And, of course, architects, looking at the issue from the other side of the fence, will indeed watch the proceedings in Pennsylvania with interest.

chools across the nation (and

heir architect and engineer

ostponement of an October

andatory to devise asbestos-

spection procedures and

velop management plans.

nder the provisions of a bill

ssed by Congress in early

mmer and signed by President

agan July 18, local education

ocedures and plans under the

bestos Hazard Emergency

t. But the date for actually

plementing school asbestos

ograms is still unchanged:

encies now have until May

89 to come up with these

eadline that would have made it

onsultants) received



Citing his testimony before the Republican platform committee as the basis, Blair Childs (photo), executive director of the American Tort Reform Association, applauded language that calls for "a reasonable state and federal liability standard that will be fair to small businesses, including professionals [and] return the fault-based standard to the civiljustice system." He says such a standard would save jobs, encourage useful and sometimes lifesaving products, and stimulate the nation's ability to compete, as well as lower costs in general.

July 9, 1989, as written in the

sufficiently trained inspectors

and engineers has hampered

implementation, according to Ed

R. Bajer, director of energy and

interprofessional programs for

Engineers Council. "We would

Bajer. "It's good for the schools.

They were under pressure, and

deadline." But he warns schools

they just couldn't meet their

must have applied for the

rather take the extra time to

have qualified people," said

engineers welcome the

postponement. A lack of

the American Consulting

By and large, architects and

original act.

All of this helps work being done by ATRA at the state level around the country. To date, 39 states have passed tort reform laws of some kind, but much must still be done, says Childs. One of ATRA's prime goals is the elimination of joint-andseveral liability in which all parties even remotely connected to a case can be named as defendants, and plaintiff awards imposed on not the most guilty, but the richest. Other goals include limits on noneconomic and punitive damages, the elimination of double recoveries, limits on lawyers' contingency fees, and sanctions on frivolous suits.

ATRA is a coalition of some 400 organizations and claims to represent 35-million people. As to the Democratic position, "We weren't asked and there isn't one," said ATRA spokeswoman Libby Dolvin.



In a seeming contradiction to his own party's position that would lower professionals' liability exposure (see article at left). Senator Lowell Weicker, Jr. (R-Conn.) has sponsored S. 2518. the Construction and Health Improvement Act of 1988, which would require architects and engineers to not just check that a project is being built according to plans and specifications but to physically supervise it. In what observers regard as a wellmeaning reaction to muchpublicized structural collapses and faults in his state, the senator's bill would blur longstanding distinctions between design professionals and contractors that have made what gets built the former's responsibility and how it gets built the latter's.

The bill reads: "Work on a construction project shall be performed only when the engineer-architect or his certified representative is present at the site," and, "[He] shall be liable to the same extent the supervisor is liable for applicable provisions of this act." Those provisions, of course, include job safetyan issue that architects and engineers are particularly warned to steer clear of in these litigious times. "Call the owner but don't even talk to the contractor about dangerous conditions," advises one lawyer.

## Asbestos abatement gets a reprieve

extension by October 12, 1988, the original deadline for filing the plans. It is not automatic.

The Environmental Protection Agency, in its July announcement of the deadline change, warned that a deferral request can be granted only when it "is accepted [by the state] as complete and acknowledged in writing."

In introducing the bill on the House floor, Representative Thomas A. Luken, chairman of the House transportation, tourism, and hazardous-materials subcommittee, said that EPA estimates there are some 31,000 school buildings across the country that contain some form of asbestos. As many as 15million school children-almost one-third of the nation's school population—and some 1.4 million school employees may be studying and working in buildings with asbestos. Peter Hoffmann, World News, Washington, D. C.



ADD YEARS OF BEAUTY TO YOUR CERAMIC TILE WITH THE NEW

## interior tile backer system

UROCK





1

Install strong, lightweight DUROCK Interior Tile Backer Board quickly and easily over wood or steel framing. This versatile cement board attaches readily with DUROCK screws or roofing nails.

use =

DUROCK

Treat joints between boards. Open weave of DUROCK Type P glass fiber tape helps tile-setting mortar or mastic provide a better bond through to the board, reinforcing the ioint.

Install ceramic tile with either DUROCK Latex Fortified Mortar OR DUROCK Type I Ceramic Tile Mastic, as you prefer. Each of these high performance systems assures optimum results when used as recommended.

3

DUROCK Interior Tile Backer Board has been tested and shown to resist deterioration for a period of 20 to 25 years. You can be assured that your bath or floor will retain its lasting beauty when you protect it with the DUROCK Tile-Setting System.

Write to **United States Gypsum Company** or **Durabond Professional Products**, DAP Inc., 101 S. Wacker Dr., Chicago, IL 60606-4385, Dept. AR108

© 1988 United States Gypsum Company

New reinforced edge for superior joints!

### egal perspectives: hould you decline to be the decisionnaker in client-contractor disputes?

y Arthur T. Kornblut, Esq.



he architect's role as the initial cision-maker is a time-honored e when disputes or claims ise between the owner and ntractor. In the First Standard lition of the AIA General onditions, published in 1911, a ause gave the architect the rht to make "the final decision all questions arising under is Contract," with the decision ing a "condition precedent to y right of legal action by ther Owner or Contractor." ne concept embodied in those nple words has evolved into a ndamentally important rolet with a potentially risky posure.

The logic behind the architect ng the initial decision-maker ms from the architect's imate knowledge of the project 1 its design requirements, and m the architect's general olvement in constructiontract administration. If the hitect were not available to ide the inevitable questions t arise during the construction cess, the owner and contractor ıld be left to their own ices-with the potential for y more claims and disputes to som into full-blown legal eedings. The protection to the owner and contractor 1 an architect who might act

Kornblut is a registered itect, a practicing attorney e firm of Kornblut & love in Washington, D. C., former chairman of the rican Bar Association's m Committee on the truction Industry. improperly in this decisionmaking role is the mechanism within the contract that makes all such decisions (except those involving esthetics) "appealable" to arbitration. If both parties are satisfied with the architect's decision, it stands. If either or both are dissatisfied, they can resort to arbitration for a further and final determination.

The law historically has given architects immunity from liability when acting in the decision-making role. In the 1962 case of Lundgren v. Freeman, (307 F.2d 104), the court said: "If their decisions can thereafter be questioned in suits brought against them by either party, there is a real possibility that their decisions will be governed more by the fear of such suits than by their own unfettered judgment as to the merits of the matter they must decide."

What can happen when the architect fails or refuses to act? Under the current AIA contract documents, the architect, as a basic service, "shall interpret and decide matters concerning performance of the Owner and Contractor under the requirements of the Contract Documents..." (B141, 2.6.15). Under the general conditions, the architect is required to play a pivotal role at the outset of a highly complex procedure for dealing with claims and disputes (A201, 4.3 and 4.4). These contract clauses are appropriate and sensible when the architect is presented with straightforward technical questions arising during the course of construction. They create a potential trap, however, when the architect is asked by the owner or contractor to decide a single claim involving millions of dollars in delay damages at or near the conclusion of a project that has suffered serious setbacks in its schedule for completion; when claims involve highly complex equipment

AIA contract documents require architects to act as quasiarbitrators and render decisions on these disputes as a basic service. But there are ways to protect yourself from any resulting undue liability exposures and/or excessive amounts of time spent in the process.

systems for which the design team has relied heavily on the manufacturer's expertise representations; or when the owner and contractor have engaged in extensive claim negotiations with minimal involvement by the architect and then one or the other demands the architect's decision as a tactic to gain bargaining leverage.

To further illustrate the problem, scheduling experts are paid significant fees to document, prepare, and present delay claims, often hired at the outset and then taking the entire duration of construction to assemble their data. Yet, the architect is required to analyze and make a decision on the claim within a limited time. (The architect cannot simply make any decision to get off the hook. The decision must be based on the supporting data presented by the parties. If he acts arbitrarily or capriciously, the immunity articulated by the court in the Lundgren decision can be lost.) If the architect fails to make a rational decision, the parties can claim he breached his contractual obligation-thus forcing them to expend considerable sums on the formal legal process.

To avoid dilemma, the architect should have options when very complex claims are presented For one, the architect's role in dispute resolution should be an additional service, not a basic service. (Under B141, it is an additional service only when the architect is required to evaluate "an extensive number of claims submitted by the Contractor or others." It is unclear whether "others" includes the owner, and "extensive number" certainly does not include a single delay or other type of claim that may be a blockbuster.) If relatively simple or minor issues must be decided, the architect always can elect *not* to bill for the time required to deal with them, but he at least should have the option to do so.

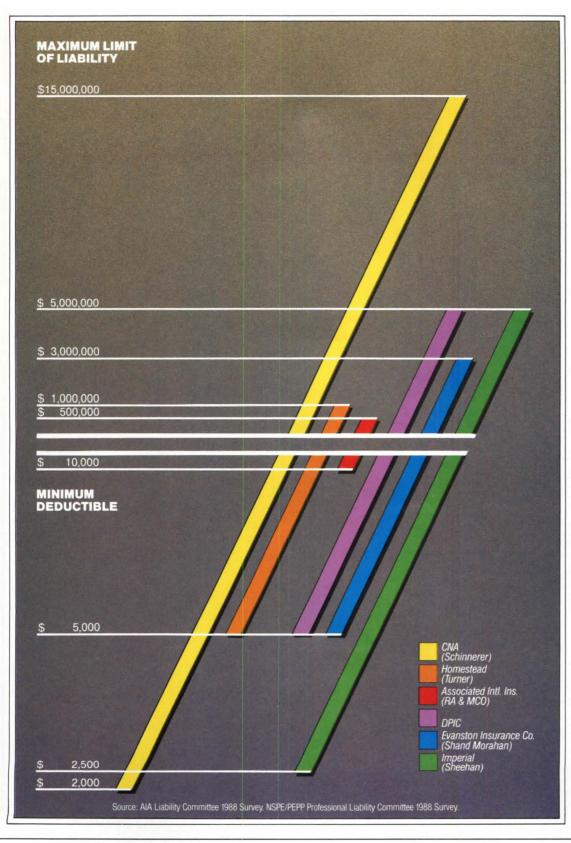
To accomplish this, a clause could be added to Article 12 in B141: "If the services set forth in Subparagraphs 2.6.15 through 2.6.19 of this Agreement are required, they shall be Additional Services and shall be paid for in accordance with Paragraph 11.3." Alternatively, if the owner is unwilling to agree to this, a basicservice time limit (10 hours, for example) for dispute resolution might be offered.

The other major change that is needed is an opt-out clause to give the architect an absolute right to decline to make a decision. Consider these possible additions to B141 and the Supplementary Conditions to the construction contract:

"In the event a claim, dispute or other matter in question is presented by the Owner, Contractor, or any other party to the Architect for an interpretation or decision, the Architect shall endeavor to provide such interpretation or decision as required by this Contract. However, if the Architect determines that an interpretation or decision would be impractical under the circumstance, that the issues presented are beyond his knowledge or expertise, that there is insufficient time for him to evaluate the issues, or that satisfactory arrangements have not been made for his compensation for the services necessary to evaluate the supporting data and issues presented, he shall have the absolute right to elect not to make the interpretation or decision being requested. In such event the Owner, Contractor, and such other party shall be so notified, and they shall proceed to arbitration or take such other course of action as they may mutually agree."

An opt-out clause is far preferable to claiming an implied waiver of the obligation to serve as the initial decision-maker when declining to decide is the appropriate course.

# It pays to look high and low for your liability protection.



No professional liability insurer offers you a broader range of coverage choices than the CNA Insurance Companies and Victor O. Schinnerer & Company, Inc. These choices give you great control over your insurance costs by letting you more precisely match your coverage to your needs.

The chart shows two examples of the flexibility you have with CNA coverage offered through Victor O. Schinnerer & Company, Inc CNA's flexibility accommodates all sizes of firms by providing the lowest deductible of \$2,000, minimum liability limits as low as \$100,000 an maximum liability limits as high as \$15 million.

The stability of the CNA Schinnerer program is unsurpassed. We've offered co erage to architects and engi neers continuously since 1957.\* Your future stability can be assured by our finan cial strength and by CNA's A financial rating from the A. Best Company.

We also offer extensive loss prevention seminars, newsletters and other guid lines to help you minimize claims. But, if one should arise, we maintain claims offices throughout the cou to help you.

Look high and low. Yo won't find a better quality professional liability progr than ours. To learn more, have your independent ag contact Schinnerer.

CNA/Schinnerer is proud to hav earned the commendation of th AIA and NSPE/PEPP.



Underwriting Manager Two Wisconsin Circle Chevy Chase, MD 20815-7003 (301) 961-9800, Telex 892340 Chicago, (312) 565-2424 New York, (212) 344-1000 San Francisco, (415) 495-3444



Coverage for this program is provided by Continental Casualty Company, one of the CNA Insurance Companies.

Circle 32 on inquiry card

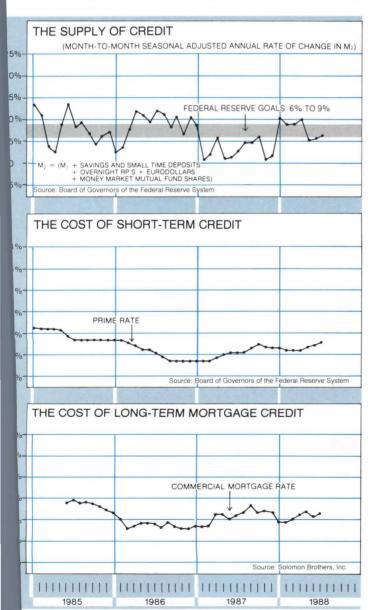
### Construction finance: Strains threaten economic expansion

#### By Phillip E. Kidd

As the economic expansion approaches its sixth anniversary, unmistakable signs of strain are apparent. Consumers have esumed borrowing to spend. Hortages in manufacturing mployment, materials, and roduction are appearing. Inflationary pressures are bounting. And interest rates are limbing. With less and less ack in the economy, something as to give.

Starting in 1987, rapidly cpanding domestic and overseas emand for U. S. goods enerated a resurgence in U. S. manufacturing and exporting. Earlier this year, those sectors took over from consumer spending as the driving force propelling our economic growth.

Initially, there were surpluses of skilled and semiskilled labor, materials, and production capacity. Manufacturers eagerly drew on them to boost output. Equally important, starting in 1987, industrial concerns steadily increased investment. Into early 1988, however, most of those expenditures went to purchase equipment, which, when integrated into current facilities,



Fewer consumer purchases on debt, a move recommended by the author to control upward inflationary pressures and rising constructionfinancing costs, would take some time to be felt. Accordingly, expect more interest-rate hikes, hampering construction activity.

lifted output. Meanwhile, outlays for new plants, or for additions or rehabilitation of existing structures, dawdled.

Conditions changed in the spring. The dollar, whose plunge in the previous 2 1/2 years had eventually triggered the revival in industrial production, firmed and even gained in value. Still, overseas and domestic orders flowed in. Capacity-utilization rates edged even closer to optimum production levels in many industries. In turn, manufacturers accelerated spending on structures.

Unfortunately, it will be months before those growing expenditures turn into additional operating capacity. Consequently, inflationary pressures in the industrial sector will intensify and spread through the economy—unless there is some slowing in the consumer sector.

Instead of building up their savings, consumers, who had moderated expenditures and credit use in 1986 and 1987, have revived their spending and have borrowed more to do it. A continuation of those trends could soon have several negative impacts on the economy.

Larger household purchases would fuel demand for business output, straining production capacity even more. That would fan inflationary pressures. Expanded borrowings would compete with business for increasingly more costly and tighter supplies of money. Unchecked, relentlessly rising interest rates would eventually undermine economic growth and tumble the economy into a recession.

In the coming months, fiscal policy will offer no relief. The federal deficit is no longer shrinking, having stabilized around \$150 billion. Thus, the government will remain a substantial competitor for funds.

In contrast, the Federal Reserve will persistently firm monetary policy to counter inflationary tendencies. Since the spring, it has forced short-term rates up twice as fast as longterm rates.

One result of these movements is that longer-term funds have remained available for business investment at acceptable prices: whereas shorter-term loans have become more costly for consumers. By now, consumers with outstanding adjustable-rate debt (mortgages, equity lines of credit, charge cards, and other consumer loans) have felt the first pinches of the run-up in short-term rates. With less to spend from current income because of higher interest payments and with new credit more expensive, consumer borrowings will ease this quarter.

Nevertheless, the growing competition for funds among businesses, consumers, and governments will push the yield curve up another 50 to 75 basis points (one-hundredth of a percent) by year-end. Rates on quality assets will fluctuate from 8 to 9 percent for shortterm instruments; 10 to 11 percent for seven- to 10-year governments; and 12.5 to 13.5 percent for mortgages.

Such rate hikes will inhibit construction activity. Industrial building will advance, but housing, retail, and office building will slip below their third-quarter pace.

Dr. Kidd is a prominent economic consultant and former director of economic research for the McGraw-Hill Information Systems Company

Do it right.

# Do it once.

The warmth of traditional stucco without the worry of doing it over. DUROCK system-matched components help you **do it right.** DUROCK Exterior Cement Board, attaching screws, joint treatment, and DUROCK Exterior Basecoat and Finish are all designed together, to work together. To give you solid, strong attachment. To speed construction. To give you quality assurance from the leader in construction technology—United States Gypsum Company.

**Do it once,** because the substrate resists dents and penetration. While the basecoat and elastomeric finish system withstand minor building movement, thermal expansion, and moisture.

Enduring beauty in stucco-looks or textures in a spectrum of creative colors. Do it all, once and for all with DUROCK Exterior Finish Systems. Write us at 101 S. Wacker Drive, Chicago, IL 60606-4385. Dept. AR1088

#### United States Gynsum Comnany

DUROCK System-Matched Components

\_ water barrier \_\_\_\_\_

- DUROCK exterior
- cement board
- DUROCK exterior basecoat -
- DUROCK exterior finish
- DUROCK screws
- DUROCK exterior tape

DUROCK Exter



## Construction costs: Should we say inflation?

of metro areas 7 Eastern U. S. Metro NY-NJ	4/88 to 7/88 1.24 0.66 0.89 0.84 0.87	7/87 to 7/88 3.78 2.78 1.57 1.30 1.76	1977* to 7/88 1917.76 1825.84 1724.48 1761.54
areas 7 Eastern U. S. Metro NY-NJ	1.24 0.66 0.89 0.84	7/88 3.78 2.78 1.57 1.30	7/88 1917.76 1825.84 1724.48 1761.54
Metro NY-NJ	0.66 0.89 0.84	2.78 1.57 1.30	1825.84 1724.48 1761.54
Southeastern States	0.66 0.89 0.84	2.78 1.57 1.30	1825.84 1724.48 1761.54
Northeastern and North Central States 120 Southeastern States 106	0.89 0.84	1.57 1.30	1724.48 1761.54
Southeastern States	0.84	1.30	1761.54
Average Eastern U. S 277	0.87	1.76	
			1763.30
Western U.S.			
Mississippi River and West Central States	0.57	1.30	1710.95
Pacific Coast and Rocky	0.70	1.00	1005 05
Mountain States	0.73 0.65	$1.30 \\ 1.30$	1775.65 1741.03
United States Average 505	0.77	1.55	1753.25

What else would account for continued strong rises in the cost of construction in the face of slackening demand? Costs in the second quarter of 1988 rose by 0.77 percent and almost matched those in the first, when the greatest rise since 1984 was hoped to be only an aberration.

While, in the opinion of Marshall & Swift analyst Frank Benz, inflation did indeed play some role in the continued runup, that run-up can be seen to be heavily influenced by activities in just one section of the nation metropolitan New York and New Jersey where costs rose 1.24 percent.

In the past few years, costs in both that region and the New England states have tended to drag the national averages up substantially, rising even when all the rest of the regions' costs were falling (as they did in the fourth quarter of last year). In this second-quarter report, New York and New Jersey pulled ahead of New England to almost double that region's performance. Cost increases in the remaining regions ranged from a high of 0.89 percent in

erage of all Nonresidential

the other northeastern states to a low of 0.57 in the west-central states. So how much you got depended on where you were.

Why the wide geographic cost variations? Because the old law of supply and demand may still be at play-along with any incipient inflation. Demand has wide geographic variations. While all building construction for the first half of this year was off by 4 percent from last, according to the McGraw-Hill Information Systems Company, the value of residential construction in New England rose by almost \$125 million, in New York-New Jersey, by over \$200 million, and by some \$130 million in the Pacific Northwest. And the value of nonresidential building, beleaguered nationally because of offices, rose by some \$560 million in New England.

Most material costs rose modestly. Only such rises as lumber's 0.25 percent and gypsum board's 0.047 percent were noticeable—leaving the probable repeat culprit, labor.

1977 average for each city = 1000.0

Dodge Cost Systems Marshall & Swift

Historical Bi	uilding	, Cosi	is Ind	exes		Buil	ding Ty	pes, 21	Cities					1000.0
Metropolitan														S-1002.54
														3rd
Atlanta Baltimore Birmingham Boston Chicago	1171.5 1018.4 1029.7 1028.4 1007.7	1712.6 1107.7 1142.4 0998.6 1032.8	1925.6 1304.5 1329.9 1236.0 1199.7	$\begin{array}{c} 2098.6 \\ 1446.5 \\ 1407.2 \\ 1283.7 \\ 1323.6 \end{array}$	$\begin{array}{c} 2078.0 \\ 1544.9 \\ 1469.9 \\ 1432.5 \\ 1344.7 \end{array}$	$\begin{array}{c} 2360.6 \\ 1639.5 \\ 1468.1 \\ 1502.0 \\ 1425.8 \end{array}$	$\begin{array}{c} 2456.7 \\ 1689.7 \\ 1535.7 \\ 1569.9 \\ 1439.5 \end{array}$	$\begin{array}{c} 2448.7 \\ 1703.7 \\ 1594.7 \\ 1646.0 \\ 1476.7 \end{array}$	$\begin{array}{c} 2518.3 \\ 1743.8 \\ 1565.7 \\ 1721.0 \\ 1528.0 \end{array}$	2561.9 1765.2 1587.4 1773.6 1599.9	$\begin{array}{c} 2580.9 \\ 1780.2 \\ 1542.6 \\ 1883.0 \\ 1591.4 \end{array}$	$\begin{array}{c} 2606.8 \\ 1823.8 \\ 1555.5 \\ 1945.5 \\ 1616.6 \end{array}$	$\begin{array}{r} 2694.7 \\ 1859.8 \\ 1591.2 \\ 1947.1 \\ 1636.8 \end{array}$	
Cincinnati Cleveland Dallas Denver Detroit	0848.9 1034.4 1042.4 1038.8 1018.1	$\begin{array}{c} 0991.0 \\ 1040.8 \\ 1130.6 \\ 1100.4 \\ 1087.3 \end{array}$	$\begin{array}{c} 1323.9 \\ 1287.5 \\ 1431.9 \\ 1495.6 \\ 1275.3 \end{array}$	$1385.2 \\1388.2 \\1481.9 \\1487.4 \\1447.4$	$\begin{array}{c} 1350.4 \\ 1459.5 \\ 1750.6 \\ 1632.2 \\ 1580.3 \end{array}$	$\begin{array}{c} 1362.6 \\ 1511.4 \\ 1834.3 \\ 1679.1 \\ 1638.0 \end{array}$	$1430.8 \\ 1475.9 \\ 1925.9 \\ 1800.1 \\ 1672.1$	1484.5 1464.0 1958.0 1824.3 1697.9	$\begin{array}{c} 1486.6 \\ 1474.1 \\ 1963.3 \\ 1821.8 \\ 1692.6 \end{array}$	1499.4 1525.7 1973.9 1795.8 1696.6	$\begin{array}{c} 1510.9 \\ 1541.8 \\ 1947.2 \\ 1732.7 \\ 1689.3 \end{array}$	$\begin{array}{c} 1523.1 \\ 1537.8 \\ 1983.4 \\ 1741.1 \\ 1688.2 \end{array}$	$\begin{array}{c} 1527.2 \\ 1557.3 \\ 1980.0 \\ 1764.6 \\ 1714.8 \end{array}$	
Kansas City Los Angeles Miami Minneapolis New Orleans	$\begin{array}{c} 1023.5\\ 1022.5\\ 1004.5\\ 1060.2\\ 1001.3\end{array}$	0951.5 1111.0 1080.9 1196.8 1138.8	1125.8 1255.3 1330.1 1286.9 1291.9	$\begin{array}{c} 1233.2 \\ 1387.5 \\ 1380.6 \\ 1327.7 \\ 1505.7 \end{array}$	$1323.4 \\ 1474.3 \\ 1369.1 \\ 1442.6 \\ 1572.7$	$1381.8 \\ 1503.3 \\ 1392.1 \\ 1576.8 \\ 1616.9$	$\begin{array}{c} 1407.5\\ 1523.9\\ 1467.6\\ 1624.6\\ 1650.5\end{array}$	$1447.1 \\1555.1 \\1522.2 \\1640.4 \\1691.4$	$\begin{array}{c} 1472.5\\ 1571.0\\ 1540.6\\ 1661.0\\ 1762.5\end{array}$	$\begin{array}{c} 1484.7 \\ 1609.7 \\ 1566.2 \\ 1674.0 \\ 1760.2 \end{array}$	$\begin{array}{c} 1493.7 \\ 1675.1 \\ 1589.2 \\ 1677.0 \\ 1699.8 \end{array}$	$\begin{array}{c} 1504.2 \\ 1713.9 \\ 1602.0 \\ 1698.4 \\ 1706.3 \end{array}$	$\begin{array}{c} 1517.8 \\ 1770.1 \\ 1594.9 \\ 1702.5 \\ 1726.4 \end{array}$	
New York Philadelphia Pittsburgh St. Louis San Francisco Seattle	$1005.4 \\1013.8 \\1016.1 \\1039.1 \\1083.2 \\1142.5$	1043.0 1074.2 1015.0 1198.8 1326.8 1137.9	$\begin{array}{c} 1247.1 \\ 1487.5 \\ 1227.0 \\ 1275.9 \\ 1473.4 \\ 1373.4 \end{array}$	$\begin{array}{c} 1319.4 \\ 1539.5 \\ 1341.7 \\ 1320.0 \\ 1644.8 \\ 1616.8 \end{array}$	1419.2 1660.7 1493.2 1397.3 1776.4 1814.9	1491.8 1769.4 1479.5 1451.2 1810.1 1962.7	$\begin{array}{c} 1672.5\\ 1819.5\\ 1497.2\\ 1524.9\\ 1856.8\\ 1979.0 \end{array}$	$\begin{array}{c} 1747.2 \\ 1922.1 \\ 1576.1 \\ 1625.5 \\ 1935.3 \\ 1948.9 \end{array}$	1806.7 1967.9 1611.0 1641.8 1961.8 1937.9	$\begin{array}{c} 1899.9\\ 1992.7\\ 1665.8\\ 1647.4\\ 1995.5\\ 1925.3 \end{array}$	$1980.9 \\ 2023.5 \\ 1647.3 \\ 1653.5 \\ 1992.0 \\ 1874.7$	2027.2 2085.0 1662.7 1661.7 2007.6 1898.8	$\begin{array}{c} 2062.7\\ 2147.5\\ 1696.2\\ 1699.4\\ 2042.5\\ 1932.2 \end{array}$	

is in a given city for a certain period may be compared with costs in another period by dividing one index into the other; if the index for a city for one period (200.) divided by the index for a second period (150.0) equals 133%, the costs in the period are 33% higher than the costs in the other. Also, second period costs are 75% of those in the first period (150.0 divided by 200.0 = 75%) or they are 25% lower in the second period.

#### Architectural Record October 1988 41



# Another Hardheaded Dover Breakthrough On The Three Basic Elevator Functions.

The World's First Totally Integrated Microprocessor Control System For Hydraulic Elevators.

We're particular, actually stubborn, about refinements in state-of-the-art technology for hydraulic elevators. Remember, we invented them.

Other manufacturers have made a lot of noise with assorted bells and whistles. Dover has been quietly and patiently perfecting the greatest advance in hydraulic elevators since we invented them 51 years ago. DMC-I<sup>®</sup> — the first totally integrated microprocessor control system.

Our new DMC-I elevator closes the doors more reliably. Moves the car to the next floor more efficiently. Opens the doors more dependably. What else is an elevator for? Other brands have offered add-on microprocessor functions on a onesy, twosy basis, like bandages. Only Dover has taken the years and millions of dollars necessary to perfect a total, built-in system. Because only Dover's volume as the industry leader made it feasible for us to invest such vast resources in its development.



Dover F.A.S.T. unit gives instant performance analysis.

DMC-I has a unique new hand-held F.A.S.T. unit that is literally a "window" into the microprocessor controls. It allows us to reprogram up to 40 elevator functions in minutes. It provides instant analysis of existing performance, permitting faster, more thorough preventive maintenance.

If you're buying or specifying elevators for low or mid-rise buildings, you need to see what DMC-I can do. Call your local Dover office or write Dover Elevator Systems, Inc., P.O. Box 2177, Memphis, TN 38101.



Weather Shield's cost-effective, Extruded Aluminum "Panning System" was the perfect choice for the Edgewater Psychiatric Center.

— Harrisburg, PA —





**Edgewater Psychiatric Center** 

## At Last! A Cost-Effective, Extruded Aluminum Panning System

Building renovation is an important segment of the market. And in the past it was difficult to locate retrofit wood windows that were functional in design, easy to install and cost efficient. But not any longer.

Weather Shield's aluminum panning system offers the following advantages: (A) Minimal expenditure of labor; (B) Installation is accomplished from inside of the structure; (C) Existing perimeter wood frames can remain intact; and (D) All cutting, drilling and punching is done at the factory to speed assembly in the field.

Consider the additional benefits of Weather Shield's energy efficient wood windows:

- Extruded aluminum panning of .072 thickness, for strength and paint durability, is available in three colors White, Adobe and Desert Tan.
- Units are available up to 11/2" triple insul glazing with optional hard coat Low "E" glass.
- Architecturally styled extruded aluminum clad sash interlocked to wood sash interior.

Contact Weather Shield for complete details on how our extruded aluminum panning system combined with our energy efficient aluminum clad wood windows can provide for the easy window replacement in both commercial and residential applications. (heat

Weather Shield products are available with SUNGLAS HRp (heat reflective) Low "E" glass. A product of Glass Division.





"Better Ideas In Wood Windows!"

# Our Bicentennial is only a hundred year: away.

In this, our hundredth year, we pause briefly I celebrate past achievements. And to consider the exciting pportunities ahead.

In the past two decades, the Information svolution has changed the way people live and work. In raittime, a new McGraw-Hill has taken shape.

Today we are a multi-media publicherand formation cerviced company, creating a vast array of not, coftware and on-line it formation produces to meet le changing needs of the markets we serve.

Ab vie poktoste future, viedee new informan rednologiegenerging and new Vietnew-Hill on sectoregenergenergenergenerging and methods of the sectore and the s

Meren 2000 Contractor Contractor Contents 1000 - Content Contractor Contractor Content Content Content Contractor Contractor Contractor Contractor Content Content Contractor Content Content

 $\frac{1 \cdot 8 \cdot 8 \cdot 8}{777}$ 

## THE TRUE TEST OF GREATNESS IS THE TEST OF TIME.

It took more than 100,000 men, 2 million blocks of stone and 30 years to complete the great pyramids of Giza. Forty-six hundred years later, they still tower in the Cairo desert, representing perhaps the world's grandest structures.

At Dow Corning we also help build structures with monumental results. We manufacture an extensive line of high-performance silicone sealants with unmatched service life.

Case in point: The New York Hall of Science. It was one of the first buildings to be caulked with a Dow Corning silicone construction sealant. More than 20 years later, the sealant is still in place, as rubbery and tight-sealing as the day it was installed.

In another case, Dow Corning silicone rubber sealant was used to caulk Chicago's Northern Trust Bank. After 20 years of Chicago's icy winters and boiling summers, there's still no evidence of the sealant pulling away, cracking, hardening or crumbling.


Time after time, Dow Corning sealants work where other materials won't. The J.C. Penney Headquarters in New York City is a classic example. Originally caulked with a polysulfide sealant in 1964, this 46-story building had curtain-wall leak problems from the start. In 1980, the entire building was recaulked with Dow Corning silicone construction sealants. Since then, there hasn't been one wall or window leak reported. Not one.

From concept through construction, nobody is better prepared to analyze and solve your sealant problems than Dow Corning. For specification information and technical literature call toll-free **1-800-346-9882 ext 8209.** Or write Dow Corning, Department 4025, Midland MI 48640. We'll help you build a great structure that will pass the test of time.

DOW CORNING

Dow Corning Corporation 1988. DOW CORNING is a registered trademark of Dow Corporation Corporation.

Cool		
a		
warm		
day	the	
	way	
	you	
	warm	
	a	
	cool	
	one.	Today, a new generation of advanced gas cooling equipment brings to commercial
		air conditioning the same economy and reliability that gas brings to heating. Before you design your
		next project, let your gas company show you how right gas cooling can be. Gas. America's best energy value.
		Circle 37 on inquiry card



### With Andersen Windersen Windersen Windersen THE LAST HING to ask of Andersen windows? Simply and to ask of Andersen windows? Simply and emphatically no. Not with Andersen Perma-Shield" Flexiframe" windows. Is RUNNING INOD For with this wisatile window A BRICK WALL. benefits of designing buildings with an attractive stick window system.

You can create curtain walls, trapezoids, pentagons, octagons, whatever you fancy. In whatever size and combination you wish.


With our crisp, clean Andersen lines and smooth, tight Andersen corners.

In a style to complement any building facade, any pattern, any texture.

Unlimited design potential? Let's just say that with Perma-Shield Flexiframe windows even running into a brick wall can be a beautiful experience.

Call 1-800-635-7500 for the name of your local Andersen commercial representative. Or write Andersen Commercial Group, P.O. Box 12, Bayport, MN 55003.

Circle 38 on inquiry card



## Your Duro-Last Roof Will Be Known By The Company It Keeps.




ith a Duro-Last single-ply roofing system, you're joining some pretty good company . . . like CBS Television City, The Wall Street Journal, Con-Rail, Transwestern Property Company, Lake County Village Shopping Center, just to name a few.

These satisfied customers know Duro-Last is the top single-ply performer. And for a variety of reasons:

- Duro-Last custom fabrication to your specifications gives you a roofing system big on performance and low on waste.
- A Duro-Last roof goes down quick and that means a savings of time and money.
- Duro-Last means durability with our exclusively designed Celanese Fortrel<sup>™</sup> polyester high tenacity fabric, coated on each side with a specially formulated thermoplastic polymer.
- Duro-Last gives you double protection with a 20-year warranty and \$6,000,000 liability insurance policy.

Those are just a few reasons why more and more Duro-Last roofs are being seen in some pretty good company. Shouldn't you join the long list of satisfied Duro-Last customers who are buying the ''system'' and not just roll goods?



**Call today.** It's your first step to putting . . . and keeping . . . your roof in some pretty good company.

1-800-248-0280 1-800-356-6646 (West of the Mississippi)



1 11 · 1D 10 · 1 / / / / / / /

o: 1 oo 1 i i i i

## Tigerman's pictures at an exhibition

After opening in Paris [RECORD, November 1987, page 69] and traveling to Frankfurt, "Chicago Architecture 1872-1922: Birth of a Metropolis" returned briefly to its origin, The Art Institute of Chicago, in a lavish new installation designed by Stanley Tigerman of Tigerman McCurry. Beginning with a model representing the Chicago fire (right), Tigerman chose to present "pictures of architecture within architecture." Archways were styled to match the periods presented, and trellises enclosed thematically discrete spaces. Curator John Zukowsky did not require Tigerman to eschew didacticism, and so, for example, the European-academic roots of late 19th-century Chicago architecture were presented in columniated spaces in enfilade. The famous Tribune Tower competition occupied a room populated by street lights and benches, a reference to the Parisian-inspired planning of Burnham that prevailed as Modernism struggled to take hold (below right). The setting for Frank Lloyd Wright's work recalled the Coonley playhouse. Exhibition themes were reprised in four aediculae (containing books for sale) in the styles of Burnham, Sullivan, Wright, and Mies (below left).





Bruce Van Inwegen



The palette: Bluebell, Cameo, Lavande, Robin's Egg, Wisteria.



### GYM DANDY

The assignment: design an audiovisual fitness center for a large insurance company in Hartford, Connecticut.

The media: WILSONART Color Quest<sup>®</sup> Decorative Laminates.

The design team: Laura Bordeaux, AFF, IBD and Mike Bartalotta, both of Hartford, Connecticut.

Bordeaux comments: "I wanted the center to be a complete departure from anything institutional; a playful environment, designed to motivate employees past the door and through their workouts. WILSONART Color Quest proved to be the perfect vehicle. It gave me the selection I needed. And the palette to color coordinate everything from the carpet to the clock's secondhand."

The result: A happy, healthy insurance company.

### HOTLINE

If you have a project you think belongs in this space, please call us.

For design details, and immediate delivery (within 24 hours) of product or literature, call toll-free (within the continental U.S.A.):

1-800-433-3222 In Texas: 1-800-792-6000



BRAND DECORATIVE LAMINATE Bringing new solutions to the surface<sup>TH</sup>


### ews briefs

**Along the Arno** 

e San Francisco Museum of dern Art has narrowed its rch for the architect of its v headquarters to three: mmond, Beeby, and Babka, of cago; Mario Botta, of itzerland; and Frank O. Gehry Associates, of Santa Monica. e finalists will prepare a ign proposal for the site, part the Yerba Buena Gardens nmercial development in the th of Market area. A decision expected later this fall. e Coney Island Cyclone, "a vity ride of the wood-track ster type, with six fan turns l nine drops,"—i. e., a roller ster—has been designated a

toric landmark by the City of w York. Historian Gary riazi has written that "New kers should consider the 1927 e [designed by engineer non Keenan] as valuable as Statue of Liberty or the pire State Building." ele Naude Santos's design a 40-unit multifamily low-cost ising prototype has won an ted competition sponsored tly by The Museum of temporary Art and the nmunity Redevelopment ency in Los Angeles. The test was inspired, in part, by Case Study Houses, erimental residences structed between 1945 and ; and designed by architects 1 as Richard Neutra, Craig rood, and Charles Eames. A ospective exhibition of the 2 Study program will be on at MOCA late in 1989; the CA/CRA housing will be pleted in 1990.


XVII Triennale di Milano present (until December 18) 'ld Cities and the Future of fetropolis," a thematic sition exploring how urban , particularly in the third l, are being rapidly formed. (What will it mean, cample, if the population of to City grows to a projected llion people by the year



Aimed at restoring the neglected Arno River to a more vital role in the life of Florence, the Tuscan city has approved plans for a five-mile linear promenade, designed by Richard Rogers and Partners, of London, and Claudio Cantella, of Florence, that will serve as a focal point for outdoor recreational and cultural events, and a link to nearby suburbs. The river's unpredictable flow has been a deterrent to revitalization of what was once a primary commercial and industrial artery (memories of the catastrophic 1966 flood are still vivid). By analyzing the effects of 15 years of seasonal crests, the designers determined a height for new riverside promenades that should keep them above water more than two thirds of the year. Food concessions, cafés, and tourist and cultural information services will either be cut into the bank beneath a street-level quay or erected on floating platforms moored along the walkways. Demountable lightweight stairs will provide new access at key points along the quays; existing stairs, ramps, and retaining walls will be rebuilt with Pietra Serena, the characteristic gray building stone of Florence. *Claire Schiffman* 


### What do you give an octogenarian architect?

Early this year, Barton Simon, a real-estate developer in Eastlake, Ohio, discovered damaged drawings that his 81-year-old father had produced as a student at Yale-a design for a symphony hall which, though delineated in a meticulous Beaux-Arts style, failed to win Sanford Simon the Rome Prize in 1933. Simon fils had the drawings restored, and a model constructed from them. He reports that his father (who recently resumed his graduate studies in architecture) was thrilled to receive the resurrected project as a surprise 82nd-birthday gift, but less impressed by the forgotten grandeur of his scheme or the intricate construction of the model than with the steadiness of his own youthful hand.





# The new surface anodized can't match.



What you see here is a brand new building material. Commcoat<sup>™</sup> Flurodize<sup>®</sup> Coil.

The remarkable finish is made by bonding a Flurodize coating to our finest aluminum substrate, right in our rolling mill.

Commcoat looks a lot like anodized aluminum. Only better. And it comes in seven exciting colors. (Extrusions, too.)

For a price no higher than anodized.

But the difference is, Commcoat Flurodize Coil keeps on looking good year after year. With far less weathering, fading or staining that anodized.

Nor does its color vary from panel to panel. Or crack when sharply bent.

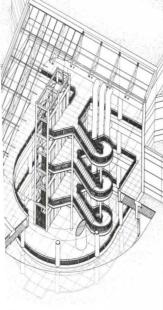
To get your hands on some, call any of these distributors: Petersen Aluminum Corporation, Wrisco Industries or Idéal Me Inc. Laminated panels are produce

COMMONWEALTH ALUNINUM

by Alucobond Technologies. Or call us at 1 (800) 556-1234, Ext In California, 1 (800) 441-2345, Ext

Circle 41 on inquiry card

News briefs




191 Peachtree Tower (1) appears to be a slender granite-clad shaft from the street sides of its downtown Atlanta location. Contending with a long, narrow, through-block site, John Burgee Architects (Philip Johnson, consultant) with Kendall/Heaton Associates have configured the long sides of the 50-story building as twin towers, reminiscent of New York's Waldorf Astoria. Construction will be completed late in 1990. Domino's Pizza (2) is analyzing a new prototype freestanding store, designed by Gunnar Birkerts. While the keystonecum-pizza-slice is intended as an iconic image for the chain, the structure is also seen by Domino's officials as evoking farmhouse imagery ("natural goodness"). If it passes muster, the design is likely to become ubiquitous: Domino's has 4,600 stores in operation worldwide. U.S. Space Camp (3) in Huntsville, Ala., is a 4-story, 53,000-sq-ft "habitat" that will offer its youthful participants six-person sleeping modules with built-in exercise equipment and computer workstations. A series of metallic tubes, inspired by projected space-station designs, will be organized around an atrium. Several aerospace firms are contributing to the \$3.65million project which is being designed by Tom Fricker of the Space and Rocket Center and Design Compendium, Architect; it will open this year. The Applied Technology and Training Center (4) in Michigan focuses on a five-story atrium that provides an opportunity for casual interaction of users. Architect Perkins & Will has made the internal workings of the center visible, where possible, to the students, faculty, and visiting experts from industry who will use the Grand

**Rapids Junior College facility** 

expanding midwestern high-

technology industries.

to train and retrain workers for




Many of the entries in Formica Corporation's From Table to Tablescape competition were nominally domestic items: lamps, tables, chairs. As interpreted by the likes of Mark Mack, Billie Tsien, and others in the 2000X line of surfacing material, the results were, to say the least, unfettered. One lamp both glows and heats incense (Patrick Elie Naggar); another appears to be blowing in the wind (Mark Simon); a picket fence supports a glass tabletop (Brian Murphy); a serving tray becomes an extension of clothing (Karen Van Lengen & Joel Saunders). Fountain, by Dan Friedman,

**Practical**, poetic

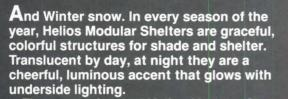
## Competition calendar

"Competition Diomede" seeks ideas to unite the U. S. with Soviet islands across the Bering Strait. Write to PS #1, 46-01 21st Street, Long Island City, N. Y. 11101. Entries are due February 15, 1989.
Expressions of interest are being solicited from architects (above) suggests a liquid solidity. Eric Owen Moss, on the other hand, has carved out the hinged, gridded cube of *One Wilshire* with organic curves (it lights when opened, below).



who would like to compete for the design of the U.S. pavilion at the 1992 Universal World's Fair in Seville. Submissions must reach the United States Information Agency by December 1. Additional information: (202/485-6414). •Work that has been completed since January 1, 1982, is eligible for the American Institute of Architects 41st Honor Awards Program. The registration deadline is October 31, and forms can be obtained from Maria Murray, c/o Honor Awards Program, 1735 New York Avenue N. W., Washington, D. C. 20006 (202/626-7360).

# Spring Rain...Summer Sun.



The pre-engineered Helios Modular Shelter is versatile. It can stand alone, or be joined and clustered in any formation that adapts to the requirements of your space. Hexagonal or square configurations in umbrella or inverted tulip shapes are standard.

More than just a pretty parasol, the Modular Shelter is the ultimate in practicality. It has a durable, ten-year-warranty membrane that can be left up through the year or demounted easily. The sturdy steel framework and membrane are engineered for heavy wind and snow loading, meeting many model building codes, and are shipped ready to install in less than a day.

Explore the many possibilities of the Helios Modular Shelter. Our literature tells all.

Helios is a leading fabricator of custom designed soft shell structures, used around the world for their flamboyant, curvilinear shapes, light weight and long life. Send us your idea sketch, we'll help turn it into reality. Helios Modular Shelters at Saddlebrook, Wesley Chapel, Florida U.S.A.



### HELIOS INDUSTRIES, INC. Soft Shell Structures Division

Helios Industries, Inc. 20303 Mack Street Hayward, California 94545, U.S.A. Telephone (415) 887-4800 Telex 176226 Facsimile 4158870134



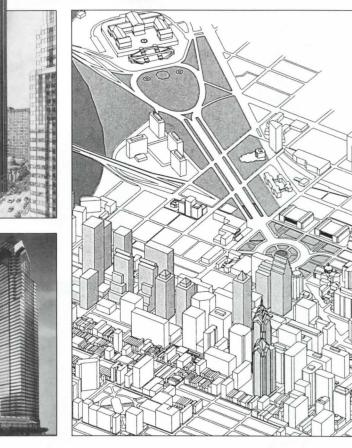
Helios Modular Shelters at Lighthouse Cove, Pompano Beach, Florida U.

## New plan for Philadelphia: trying o do more with less

he recently unveiled Plan for enter City in Philadelphia mbodies many current trends in oth planning and urban design, ut it is the clarity of this articular city's physical form nherited from past pioneering fforts—that throws urban trategies applied elsewhere into harp relief. Overlaid on William enn's park-block-studded 17thentury grid is the diagonal enjamin Franklin Parkway, a laussmannesque tree-lined oulevard that radiates from the econd-Empire City Hall (at the enter of Penn's plan) to the leoclassical Museum of Art. rom the 1940s into the '70s, ommercial growth at the core vas guided by the ambitious hysical redevelopment strategy ormulated by Edmund Bacon. to longer limited by a lethargic conomy and a so-called gentleman's agreement" on eight, Philadelphia is now eeing a spate of 50-or-moretory buildings—the previous verage had been a modest 30 tories-produced by aggressive at-of-town developers. oordinating this expansion ecame the impetus for the plan.

Many of the greatest hievements of the Bacon years nerged from the search for a rm for Philadelphia, with ideas ntributed by the likes of omaldo Giurgola and Louis ahn. Though widely admired d imitated in other cities, the sult-an enormous remaking Center City (which embraces e commercial business district well as close-in residential eas)—has always been ntroversial within Philadelphia. d Bacon thought that a great n could be a beacon that uld survive the messy here-1-now," asserts Denise Scott own of Venturi, Rauch and tt Brown. As she recalls, "We iguard planners of the social nning movement at the iversity of Pennsylvania were king equity in dealing with poor, while architecture and

Growth under Philadelphia's new plan will extend the commercial core to the west, south of the diagonal Benjamin Franklin Parkway. Indicative of remaining problems, the Bell Atlantic headquarters (1 and center on map) avoids a height limit zone with a northfacing plaza (Kling-Lindquist Partnership, architect). The 58story 2 Liberty Place, designed by Murphy/Jahn with Zeidler Roberts, interrupts low-rise Chestnut Street (right-facing facade in 2; low center on map).




[Bacon-style planning] were going another way, clearing sites and rebuilding." In many parts of the country communityoriented plans did not produce the kinds of results that made headlines, however, and "concept" urban master plans, many of them simplistically derived from early European Modernism, were-like some of Bacon's efforts-shouted down. "Even [Bacon] might now admit that the vision and the reality were quite different things,' notes Scott Brown. As it turned out, declining local tax revenues and federal budget cutbacks decimated the resources all planners customarily relied on, reflecting society's dwindling commitment to the city.

Barbara Kaplan, Executive Director of the Planning Commission says, "We've evolved since 25 years ago. Then you really needed the city to assemble sites and write down [the value of] the land in order to get private investment. Happily, because of that activity and changes in the city's economic fortunes, you have a lot of private investment now. But we're not looking at government as the major agent of change as we were in 1964, when you had millions of dollars of urbanrenewal money and you had public acceptance of the use of eminent domain on a wide scale. We are going to spend public money, but the investment will be strategic, to stimulate or respond to private-sector actions." In some ways, however, the new plan is actually more ambitious than Bacon's. It calls for sweeping changes in areas the untutored may not consider *planning*: new services such as job training, and a unified effort by virtually all city agencies to improve poorly delivered existing services (most obviously, sanitation and street maintenance). Critics have called Kaplan's broad approach a grab

bag of disparate ideas, lacking a coordinated set of priorities. "No matter how beautiful or appropriate buildings are, these kinds of management issues get in the way of really being a great city," replies Kaplan. (A new document, *Implementing the Plan*, organizes the concepts into categories, emphasizing those items that can be accomplished soon; i.e., with little money.)

The plan also specifies detailed proposals that will affect the physical configuration of the city but at a different scale. "The '63 plan rightly emphasized structure," explains architect Robert Geddes, of Geddes Brecher Qualls Cunningham, who is a consultant to the city. "We have emphasized the fabric, which means carrying ideas to the scale of zoning, historic preservation, even signs and doorways." Yet it is at this scale that problems with the plan Continued on page 63





It is the nature of leaders to break new ground. At BASF Fibers, that's just what we've done. We've created an unparalleled legacy of industry firsts in fiber design. In 1970, we introduced the advantages of solution dyeing to the contract market with our Zeftron® nylon fibers. We were first with a 10 year colorfast warranty. First with conductive carpets. First with contract carpet consultants. And first, more than 20 years ago, with a performance certification program guaranteeing the quality of every carpet that bears the Zeftron label from BASF. Like every other leader, we've been followed. But we haven't been caught. When you want to lead, remember the legacy of BASF and tap into the spirit of innovation. Call 1-800-446-8953 today for a free brochure and the name of the BASF Consultant in your area.

Like Mackintosh

Zeftron nylon

BASF Corporation Fibers Division



## The Best Industrial Buildings Deserve Aluma Shield® Insulated Panels



Nissan Auto Assembly Plant-5,500,000 Square Feet of Roof and Wall Panels.

Choose Aluma Shield wall and roof panels and choose the most cost efficient high quality system money can buy. We offer a full line of panels insulated with foamed-inplace polyurethane to fit any temperature requirement for any industrial and commercial building design.

## New Panel Products For Roofs, Walls and Partitions

Aluma Shield offers a new high rib panel for wall or roof application, and is available with a choice of metals including copper. Also new is our flat exterior wall panel with concealed fasteners, and our exposed fastener partition panel for interior or exterior applications.

When compared to existing field assembled metal wall and roof systems, Aluma Shield panels provide a far superior system built in less time, with lower installation cost, and lower insurance premiums.

## New For North America - Proven In Europe

While Aluma Shield has operated a fully automated continuous line panel manufacturing system since 1983, the technology and equipment for producing our new line of panels is even better. Over 300 million square feet of complete buildings have been constructed in Europe utilizing this system... a system which is totally state-of-the-art and gives us the capacity to supply over 15 million square feet of panels per year.

This means you get the panels you need, when you need them with an assurance that our factory controlled quality and product expertise will result in a building that looks great, is energy efficient and highly affordable.

Call or write today for more information on the full line of Aluma Shield insulated panel products.



INDUSTRIES, INC.

405 Fentress Blvd., Daytona Beach, FL 32014 904/255-5391 • TELEX 808-631 • FACS 904/258-169 Design news continued from page 59become evident. While officialsasclaim that the plan is "in place"sh(as a blueprint it requires noscenactment, but also has no legalstforce), zoning changes thatdeimplement its most criticalaspects are still beingdeformulated.st

For example, height limits established for the Parkway and around the venerable City Hall (still the city's most potent symbol) will be extended to prevent erection of structures that would diminish the prominence of City Hall tower from certain vantage points. But in one case, a tower avoids the height-limit zone by stepping back behind a north-facing plaza, though new rules favor extension of street walls (figure 1, page 59). At another critical juncture, high-rises are allowed to abut three- to five-story landmarks on small-scale service streets. The 58-story 2 Liberty Place (2), for example, would not be affected by a 50-foot-high recession plane that restricts bulk on the opposite side of Chestnut Street. It is in these situations where, ironically, the lack of the kind of architectural vision Philadelphia has historically had seems most telling.

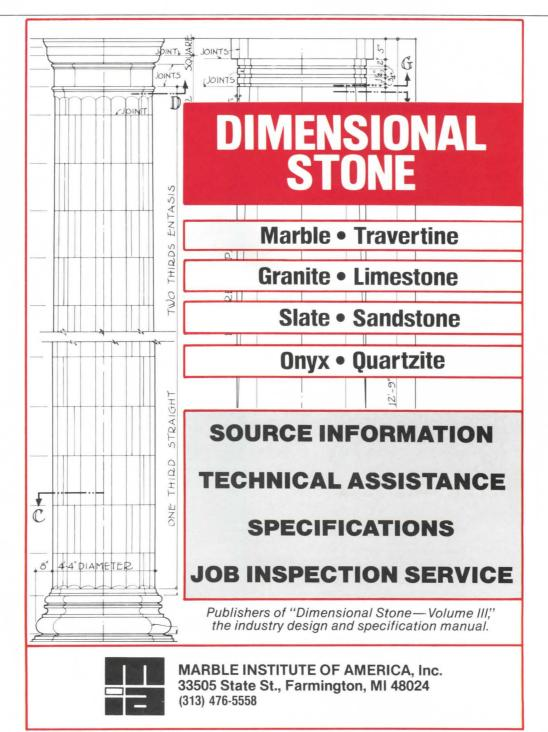
In devising guidelines to improve the street-level quality of commercial projects, Kaplan and her staff are caught between the Scylla of possibly oothless as-of-right equirements for bonus-eligible ublic amenities and the harybdis of negotiating each roject through an excessively omplex process. (New York ity, a pioneer in zoning-inspired ublic amenities, has repealed hany rules enacted in the 1970s ecause of the meagerness of he "amenity" usually supplied exchange for bonus square otage granted.) Philadelphia's anners have yet to come up ith a list of amenities that are th genuine and comprehensible the average code-review ficial. "There's some risk in is approach," admits Kaplan's puty, David Baldinger, yet it so reflects an effort to put me distance between their plan d that of San Francisco other difference is that iladelphia, although a pioneer design review, will not extend review board's powers to any

aspect of the new plan). While it shares San Francisco's smallscale emphasis, "This is a plan to *stimulate* growth," Kaplan

declares. It may, though, be too developer-oriented. Philadelphia streets are, with few exceptions, narrow, and yet contemplated zoning lot density is as high as in much more open cities (the maximum allowable floor area ratio, at 24, is even greater than that in overbuilt New York City, at 21). Many of the city's attractive streets, already dark much of the time, are likely to become Wall Street-like canyons. Presumably to avoid conflict

within an often-contentious city council, miscellaneous actions that are either underway or were devised apart from the planners' effort have been incorporated boosterishly and uncritically, as if they had evolved in some coherent fashion-when, in truth, the city was asked to create the plan because redevelopment had been occurring in a vacuum. The plan does not tackle disconnected piecemeal development on the waterfront or in Franklintown (a privately owned 1960s urbanrenewal area). And critics have questioned the location of the city's proposed convention center

on a site selected by a developer rather than the city. That the plan is not very courageous about controversial issues does not surprise Scott Brown: "American planners have never had the power of their counterparts in, say, England. And look at the money that has gone *out* of planning since the '60s. It is just being realistic to say, as this plan does, that you should deal with the immediate. But something very sad has happened. This document is responding to the will of society, which is not to depart from business as usual." James S. Russell



# Specify the vent with certified performance



When you specify a Bilco Automatic Fire Vent you call for an insulated, gasketed, heavygauge product that is built to last... a vent equipped with the Bilco Thermolatch® positive hold/release mechanism. It is quality that assures your client of dependability, long service life and complete satisfaction.

Our new long form specifications include the requirement for a product performance certification and spell out clearly the quality and reliability you want for your clients. May we send you a copy?

Just write "Fire Vent Performance Specifications" on your letterhead and mail to: The Bilco Company, Dept. FS-115, P.O. Box 1203, New Haven, CT 06505.



The Thermolatch® positive hold/release mechanism assures prompt release when activated in an emergency.





And, just as important, it prevents accidental opening at other times due to wind uplift forces or vibrations.

Product Performance Certification

The Bilco Company certifies that it has manufactured and sold its automatic fire vents for a period longer than 25 years with no knowledge of failure of such vents to open in a knowledge of failure of such vents to open ing due to building.

The Bilco Company will repair or replace any vent or vents, not damaged or abused, which fail to open when tested following installation.

\* Oly



The Bilco Company, P.O. Box 1203 Dept. FS-115, New Haven, CT 06505

Circle 46 on inquiry card

# Sensor Operated Another first from Haws.



Envision the possibilities!



Haws Drinking Faucet Company PO. Box 1999, Berkeley, CA 94701 (415) 525-5801 Telex: 33-6358 Haws AG

Kirchberg/Bern Switzerland For more information on Haws' new "Hands-Off" water coolers, contact your local Haws representative, see Sweets section 15.7C, or phone the Sweets Buyline.



### The First Water Coolers To Offer TOUCH-FREE Operation

Introducing "Hands-Off" water coolers from Haws. "Hands-Off" coolers feature a patented electronic sensor that activates the water stream as soon as a user comes within range. A built-in timer stops the water flow automatically if the sensor is blocked for more than 30 seconds, thus discouraging tampering and preventing damage to the sensor itself. Another protective feature – a time-delay mechanism – prevents accidental activation by passers-by. Now health care facilities, office complexes and all indoor public areas can be designed with the ultimate in barrier-free convenience.

#### "Hands-Off," the "Smart" Water Coolers

#### Models HWCF8HO, HWCF8-2HO, HWDFS8HO, HWDFS8-2HO and HWCT8HO

These sleek, wall-mounted units each feature a receptor, backplate and grille constructed of heavy-gauge stainless steel with #4 Satin finish. They're also available in Stainless Steel with a Sienna Bronze™ finish.


#### **Model HCBF7H0**

This handsome wall-mounted model is manufactured of heavy-gauge steel and finished in Kenyan Beige Enamel. Optional finishes include: Alabaster Enamel; Expresso Enamel; Metallic Bronze Enamel; Cork Vinyl; Stainless Steel; and Stainless Steel with Autumn Bronze.™



© 1986 Haws Drinking Faucet Company

**Design awards/competitions: Building Stone Institute 1988 Tucker Architectural Awards Program**  Five of the eleven buildings the Institute recognized for excellence in the use of natural stone were restoration or renovation projects, testifying to the continuing importance of this construction sector. Projects in the categories of nonresidential building, residential building, and interiors were also selected by jury chairman Philip W. Dinsmore, of Tucson, and his fellow panelists Bruce S. Fowle and James A. Kingsland, both of New York.



1. Fuller House, Pinnacle Peak, Ariz.; Antoine Predock, Architect. Perched on the edge of a mesa in the Sonoran desert. program spaces in this residence allude to indigenous land forms. The kitchen and dining areas are seen as boulders, the pyramidal den (shown) as a mountain. Predock's use of stucco trimmed with native adoquin stone and his "sculptural interplay of forms" were praised by the jury as "ingenious."

2. The Solow Townhouses, New York City; Eli Attia Architects. Panelists commended "the subtle forms and detailing" of alternate bowed and flat rose-toned



organized inside around a sculpturally dramatic 50-ft-high skylighted living space. 3. 61 Broadway, New York City; Skidmore, Owings & Merrill, Architect. Post-World-War-II renovations were undone and a lower-level lobby was removed in this renovation of the entrance to an office building, originally designed by Francis Kimball in 1914. The restored limestone facade and the lobby of black


granite and white marble are "very much in the character of the original building and of many older buildings in New York's Wall Street area."

4. New Museum and Research **Complex for the Smithsonian** Institution, Washington, D. C.; Shepley Bulfinch Richardson and Abbott, Architect [RECORD, September 1987, pages 112-121]. Exhibit and support spaces are underground, but finely worked granite is prominent above ground on entrance pavilions and in garden elements. "No other material could have been used to achieve the delicate strength of the design," declared the jury.

Tim Shee

5. Arthur K. Watson Hall, Yal University, New Haven, Conn Roth and Moore Architects. Masonry exterior walls were retained in this adaptive reuse an 1894 structure on campus, though the interior structure was entirely rebuilt to house Yale's Department of Compute Science. At street level, a podi of bluestone panels "creates a new base for the building and makes it a much stronger statement than it originally was."

6. Field Museum of Natural History, Chicago; Harry Wee & Associates, Architect. An \$ million exterior conservation







ffort is only part of a longange modernization of this hicago landmark, completed in 921 to designs of Daniel urnham. "The jury is impressed ith the craftsmanship involved this project . . . . It is a true storation in its finest detail." St. Louis Union Station; ellmuth, Obata & Kassabaum, rchitect. Formerly one of the isiest train stations in the untry, the 1891 terminal heodore C. Link, original chitect) now houses a 160,000--ft festival market and 550om hotel, a combination of new nstruction and restoration. he architects were able to

maintain what was there and create space for entirely different activities; they seem perfectly at home."

8. IBM Corporate Office Building, Purchase, N. Y.; I. M. Pei and Partners, Architects. Detailing of this 450,000-sq-ft

corporate center is "very subtly but finely resolved," according to the jury, "allowing the richness of the stone itself to prevail." Travertine cladding was selected to convey solidity and a continuity with nearby masonry residences.

9. Robeck House, New Canaan, Conn.; Herbert Beckhard Frank Richlan & Associates, Architect.




A 1945 Marcel Breuer design had been altered both by subsequent owners and by progressive failure of cantilevered elements. The present architect restored the residence, added a wing, and as Breuer had, shored the sagging cantilevered walls with fieldstone piers. This work, the jury concluded, "was very sensitively handled."

10. 1615 L Street, Washington, D. C.; Jung/Brannen Associates, Architect. New technology was used to bond 3/4-in-thick pieces of marble to a backing, making possible a mosaic effect without requiring mortar joints. Jurors called the project—a six-story ©Jeff Goldberg/ESTO Photographics atrium lobby in a 13-story speculative office building— "exuberant" with "an uplifting quality."

#### 11. Riverside Convention

**Center, Rochester, N. Y.;** James Stewart Polshek and Partners, Architect. A granite-based, glassclad galleria links a newly developed river promenade in this revitalizing city center to a 50,000-sq-ft column-free exhibition hall. Commented the jury: "The alternating bands of granite are a unifying and enriching element to the otherwise very simple glassenclosed components of the project."





### Cool should whisper.

We don't think you should hear it. It's just meant to be felt. To us, noise is more than a mere annoyance. In fact, we have an entire research group that does nothing but look for ways to cut noise in the things we make. So when our Carrier division set out to design the quietest room air conditioner in existence, all of our engineers took note. You see, whether it's in buildings, planes or cars, silence is more than golden. It's good engineering.

The companies of United Technologies are working together to make the world a quieter place. From the ride of a Sikorsky helicopter to the elevators of Otis, from a Pratt & Whitney jet engine to UT Automotive components, we're turning down the volume.



# Great minds don't think alike.



No. 1 in a series. Max Pack data-entry stations designed by Mike Tatum, The HOK Interiors Group, Dallas.

> This isn't exactly what we had in mind when we created PLACES.<sup>™</sup> But it is what Mike Tatum had in mind.

Mike thought people in 36-squarefoot workstations shouldn't feel like sardines. And he wanted their computers sitting within reach. But not on their laps.

He also wanted something no one had ever seen before.

With everything from fanlights to fabrics, wood to glass, PLACES gives you the freedom to create the spaces you always wanted to.

No matter what you have in mind. For more information call 1-800-344-2600.



## Books

cruce Goff: Toward Absolute rchitecture, by David G. DeLong. New York and ambridge: The Architectural listory Foundation with MIT press, 1988, \$50.

#### eviewed by Ellen Posner?

n his lifetime Bruce Goff was iciously criticized, lavishly raised, the subject of myth, and n object of curiosity. He was alled "The Michelangelo of itsch" by Charles Jencks; Ada ouise Huxtable, on the other and, assessed his work as othing less than "one of the nost provocative manifestations f the American architectural enius." Although never ormally associated with the aliesin Fellowship, he often was escribed as having been a isciple of Frank Lloyd Wright whom he did know well and who as an important influence on is work (Goff, in turn, was strumental in securing the rice Tower commission for <sup>7</sup>right). Though Goff actively acticed for some 60 years, and any of his exceedingly strange signs were widely published id exhibited, he built primarily remote heartland locations klahoma, Kansas, Kentucky, exas, Missouri). When he rived at Yale to teach a design minar in 1976, it seemed to him at he had come to be regarded 10re as an odd survivor from other time than as a practicing chitect with new ideas." In 1987, however, five years er Goff's death, the AIA arded his spiraling, oblestone-clad Bavinger House 5-Year Award. Last month, ff's Pavilion for Japanese Art the Los Angeles County seum of Art (completed by mer associate Bart Prince CORD, September 1988, pages 99]) was formally opened. The thumous debut of Goff's

n Posner is the architecture ic for the Wall Street Journal last work and largest public project is being marked by a retrospective exhibition, and by publication of Bruce Goff: Toward Absolute Architecture. The book's subtitle was used by Goff to describe his own work, but, according to David DeLong, he never gave it a precise definition. "Absolute architecture," as DeLong understands it, was really an "evolving ideal" and was meant to suggest an architecture that would not be dependent upon function or symbolism but that would be generated by the architect's own individualistic exploration of spatial possibilities.

Frank Gehry was an interesting choice as author of a short forward, perhaps because some of Goff's designs-the 1939 Cole House, for one, with its symbolic, angled, trellislike extension of the wood framingshow an affinity with Gehry's work. Gehry explains that he dismissed Bruce Goff and his "personal investigation" of form and space at the beginning of his own career, when he was preoccupied by "matters of social relevance." Now Gehry finds himself, as he says, "castigated for similar reasons by today's young 'socially responsible architects, as though the artful manipulation of space, form, and materials in an individual's search for expression was in conflict with . . . social ideals."

David DeLong's text is an encomium, but it is also a thoughtful and careful documentation of Goff's "search." Goff came to architecture early and was turning out precocious drawings while still a teenager in Oklahoma. Largely but not purely imitative, his early designs particularly showed the influence of Wright, but also of Sullivan. DeLong indicates that ultimately a wide range of architects and styles were important: Gaudì, the Viennese Secession, Art

Nouveau, German Expressionism,

Russian Constructivism, even orthodox Modernism and the Medieval tradition. As Goff began to come into his own, from the late 1930s through the '40s, he explored complicated, irregular, and unconventional geometries, and incorporated found objects. (The owners of the 1947 Ford House, which was at once domed, spired, and based on the structure of a Quonset hut, installed a sign in their yard that read "We don't like your house either.") In the years that followed, Goff designed small, wood-framed craftsmanlike houses, as well as unbuilt projects that took the American roadside esthetic to zany heights: a triangular all-glass chapel set over a hexagonal pool of water, the horseshoe-shaped Cowboy Hall of Fame, and the swirling concrete-framed Viva Hotel for Las Vegas.

Goff's remarkably expressive plans are reproduced here with great clarity as are his delicate perspective drawings. Photographs of built work are not all they might be (perhaps better ones just do not exist). Since many of the schemes are "internally focused," it is unfortunate that documentation of interiors, with their podlike spaces, conversation pits, and the ritualistic placement of primitivistic fountains, pools, and plants, is frustratingly minimal.

DeLong also moves lightly over Goff's material esthetic, which ranged from goose feathers to purple-tinted mirrors and gold lamé. (In a house for a couple with a turkey farm, he employed plastic syringesintended for poultry insemination-as sly decorative elements at the entrance.) There are few illustrations of these materials and virtually no comment by DeLong until the conclusion, at which point he volunteers that Goff "manipulated materials and finishes with a freedom that in itself constituted a kind of innovation, however brassy and unsophisticated the end result might seem."

DeLong knew Bruce Goff and was authorized to go through his papers and drawings after his death. He acknowledges that this book is just a beginning. Meticulous as it is (with extremely clear dating and indexes), it leaves critical interpretation still to come, but paves the way for it.



"I have listened to all the theories about communal and social values. What I want to know is this: when it comes down to actually designing, why do we always end up with a bunch of pointy skyscrapers scattered around a couple acres of grass?"

# DENS-SHIELD TILE BACKER FROM G-P. It's not just light... It's water-tight.

The lightweight, water-resistant properties of the common duck feather make it one of nature's most perfect designs. At Georgia-Pacific, these same features served as our inspiration in the development of Dens-Shield<sup>™</sup> tile backer.

### Easier To Handle And Less Expensive Than Cement Board.

Dens-Shield is a full 33% lighter than Durock or Wonder-Board -and far less expensive than cement board, as well. Because it's lightweight and easier to cut, Dens-Shield is easier to handle and easier to install. Dens-Shield gives the same 1 and 2-hour fire rating as cement board, yet saves you installation time, effort and cost-and no special cutting or drilling tools are required. Dens-Shield is also less brittle than cement board, so it's less likely to chip or breakespecially at the corners.

### Tougher On Moisture Than Conventional Gypsum Board.

Dens-Shield's revolutionary core consists of a unique gypsum material that provides greater waterresistance and dimensional stability. Fiberglass mats on the front and back add even more protection, and an exclusive water and moistureresistant coating makes the face practically waterproof. Properly installed, Dens-Shield requires no additional water or vapor barriers to prevent moisture from entering the

wall cavity.

Dens-Śhield is ideal for use as a backer board for walls or ceilings in tile baths, showers, locker rooms, or other high-moisture areas. It can be tiled, painted or papered and is available either  $4' \times 8' \times 1/2$ or  $4' \times 5' \times 1/2''$ Check out the light-weight, tough-performing alternative to conventional tile

backer. Specify Dens-Shield-the revolutionary material inspired by one of nature's most perfect design For more information and the

For more information and the location of the Georgia-Pacific Distribution Center or Sales Office nearest you, call 1-800-447-2882, ask for operator #1.

Georgia-Pacific

Dens-Shield and MORE POWER TO YOU! are trademarks of Georgia-Pacific Corporation. Durock is a registered trademark of United States Gypsum Company. Wonder-Board is a registered trademark of Modulars, Inc. 91988 Georgia-Pacific Corporation. All rights reserved.

Circle 50 on inquiry card for literature

Circle 51 on inquiry card to speak with a Sales Rej

## Phyllis Lambert: Peripatetic heroine of architecture



Laurels rest uneasily on Phyllis Lambert's brow. Although, at 61, the eminent Canadian architect has the noble, close-cropped head of an ancient Roman senator or Picasso's Gertrude Stein, she still confronts the world and all its honors with the wary frown of a precocious child unsure of being taken seriously. Marching down the streets of Montreal in denim overalls and running shoes, Lambert is ready enough to chortle over the nicknames "Joan of Architecture" and "Notre Dame de la Restauration," which she has earned at home and broad as scholar-activist, hampion of urban civility, and rusader for historic reservation. But mention the cclaim she has also won for hilanthropy at every level of the uilt environment, and her earty laughter turns staccato nd dismissive. As an heiress to he fortune amassed by her ather. the self-made distillery agnate Samuel Bronfman, and strong-willed loner in her own ght, Lambert has always ristled at the merest hint that er wealth and access to power ight somehow diminish the thenticity of her complishments. "I don't nsider myself rich," she once torted in a television interview. hat's meaningless. The reality what you do every day." The daily rigors of her selfposed agenda, and the zeal th which she attacks them, are rmidable. Active in the ternational Confederation of chitectural Museums,

chairman of the board of Columbia University's Temple Hoyne Buell Center for the Study of American Architecture, an advisor to the National Gallery of Canada, and a consultant to many other institutions, Lambert presides at a continuous cycle of symposia, serves as a juror for architectural competitions, lectures, and intermittently resumes research on a history of Montreal's original walled city. For the moment, though, her supreme priority is the opening next May of the permanent headquarters of the Canadian Centre for Architecture, an international museum and research complex in Montreal that she founded in 1979.

The C. C. A.'s collections of books, prints, drawings, and photographs already rival-and in some areas surpass-those of the Royal Institute of British Architects, Avery Library, and the J. Paul Getty Museum. The aim of the C. C. A., Lambert has declared, is to "make a case for architecture," to help remedy what she decries as deplorably widespread ignorance about an essential art. Lambert remains the Centre's director and chief benefactor, having singlehandedly purchased its downtown headquarters site, donated more than \$10 million (beyond the \$8 million pledged by government agencies) towards construction of the new building designed by Montrealer Peter Rose, paid the salaries of a fulltime staff that now numbers 100, and contributed the bulk of an undisclosed acquisitions budget (the value of current holdings is estimated to exceed \$50 million). Nevertheless, Lambert is indignant at suggestions that the C. C. A. is her personal monument. Even without this crowning triumph, or the slim portfolio of buildings she herself has designed, Phyllis Lambert would rank among architecture's few acknowledged heroines.

Phyllis Lambert's first foray into the world of architecture was as a 28-year-old sculptor, called to assist her father in the selection of an architect for his company's headquarters, the now-classic Seagram Building in New York. Architecture has since become a magnificent obsession for Lambert, whose crowning achievement, the Canadian Centre for Architecture, will soon be installed in its first permanent home. RECORD's Douglas Brenner profiles this remarkable woman and her work.

"Phyllis's greatest contribution has been as a catalyst," observes architect Robert A. M. Stern, a long-time friend and now colleague at Columbia University's Buell Center. "What did Henry James say about Isabella Stewart Gardner-that she was a force, 'a locomotive-with a Pullman car attached'? Phyllis is that person, only more so. She believes there are things that ought to happen in the world, and she makes them happen. Her passion and directness can offend, but boy, can she be on the mark." Phyllis Bronfman Lambert's vision and fortitude were tested early by a domineering father, the immigrant "rum-runner" she is often said to resemble in her drive and volatile temper, if not in her esthetic sensibility. Studies at Vassar and marriage to French financier Jean Lambert briefly promised deliverance from an opulently stifling background, although, ironically, it was yet another clash with her father that confirmed the young woman's ultimate vocation.

A glimmering interest in architecture sparked by her college studies suddenly flared up in 1954 when Phyllis Lambert, then living alone in a Paris studio, read reports of a New York skyscraper to be erected for Joseph E. Seagram and Sons, crown jewel of Sam Bronfman's commercial empire. As Lambert recalls, "One article about this very mediocre building so horrified me that I just bashed along and wrote to my father: 'You can't do that!' I was in the midst of getting a divorce and Father was nervous about me. 'All right,' he said, 'you can come back and choose the marble for my building.' I was enraged. I told my mother 'I'm not coming back.' Mother said to Father, 'Dearie, maybe you should give her a chance . . . .' " In a historic leap of faith (or coup of paternal cunning) Bronfman offered his

daughter the opportunity to advise him on the selection of a new architect. The 28-year-old Lambert plunged into her task with characteristic fervor. petitioning the counsel of renowned authorities and making pilgrimages to landmarks by the foremost living masters. A confessed tyro, she nonetheless bravely judged the great form-givers by her own lights. Of Frank Lloyd Wright she wrote to a friend: "His is not the statement that is needed now. America has grown up a bit and . . . Wright has expressed what it was when its energies were unharnessed . . . ." Of Le Corbusier: "One is fascinated by his spaces, his sculptural forms, but are not people likely to be blinded by these and skip over the surface only?" The man of the hour, she concluded, was Ludwig Mies van der Rohe: "Mies forces you in. You have to go deeper. You might think this austere strength, this ugly beauty, is terribly severe. It is, and all the more beauty in it." Her final recommendation of Mies was so compelling that Sam Bronfman not only agreed to hire him, but appointed Lambert director of planning for his bronze-clad tower.

Philip Johnson, who joined the Seagram Building project as Mies's associate, recalls that "Phyllis's pepperiness, fieriness, and lack of tact were profits for us. Of course, she was younger then, less obdurate, even indecisive. All she knew was, 'Damn it, I'm going to build the best building anyone can build.' Her father would send people over to check on what she was doing and tell her what to do, and every one of them met bloody defeat at her hands. This little girl, slight and short, could walk into a room with eight powerful men, and if she said 'Mies wants this,' it was done. Things like that don't happen in the real world, but they Continued on page 75

# WHEN YOU CAN'T AFFORD TO NICKEL AND DIME IT.


Acid rain, chemicals, sun and severe temperature swings can shortchange any roof. But Robertson has found a way to control those problems with our Total Performance Roof. Protected by Versacor<sup>®</sup> PF. A coating system that combines our Versacor<sup>®</sup> epoxy base coat with a PPG Duranar<sup>®</sup> finish. And creates what is simply the most durable metal roof available.

SOD

Best of all, the Versacor PF Coating System is affordable. In fact, it costs only about 15 cents more per square foot than ordinary thin-film paints. So you can include it in your specs and still keep a lid on costs. If all that sounds a little too good to be true, write H.H. Robertson Company, Department A10, 400 Holiday Drive, Pittsburgh, PA 15220. Or call (412) 928-7500. We'll send you a free copy of our Independent Test Results brochure. And show you what a little spare change can do for your roof.







ppened in her world." While sisting in the creation of a asterpiece, Lambert came to lieve that she could best play active role in the real world becoming an architect herself. ies remained her mentor, both head of the architecture school the Illinois Institute of echnology, from which she aduated in 1963, and after she tered private practice. Lambert's most noteworthy sign, the Saidye Bronfman entre-YM-YWHA, in Montreal, mpleted in 1968, is a instaking exercise in orthodox iesiana. Her subsequent entures—as consultant to ajor Canadian development ms, and as independent chitect-developer in California, here she supervised the novation of the Los Angeles ltmore Hotel-showed no vious formal debt to Mies, though Lambert continued to nulate the critical "logic beyond gic" of her teacher. The focus r this relentless analysis shifted amatically around the time that mbert moved back to Montreal, ortly after her father's death in 71. Having rediscovered a ildhood love of the city's nerable graystone buildings, e was appalled by the olesale demolition of historic uctures being carried out in name of progress: 'atching one building after other come down, I thought, 'If 3 disappears, you've : the city, that whole rvelous network that forms medium of urban life.' nbert soon mounted the parts of urban conservation, , vocal leader of citizen-activist ups, organizer of housing peratives to save low-income hborhoods ("without trification," she stresses), and yist. In one skirmish over the iging streetscape, she icly opposed the interests of llac-Fairview, a mammoth

lopment firm backed by her

family trust.



The C. C. A. (in construction), by Peter Rose, Architect; Shaughnessy House at center

Increasingly, the actual practice of architecture came to seem less fulfilling than other avenues for her interest in pressing urban issues. "I never liked selling myself, personally or as a designer," she explained recently. "In England there's something known as 'voluntary services.' You become like a person in a religious order; you don't have to go out and make a buck. I like that idea. There needs to be a philosophy of architecture. When there's a body of discourse, something else happens. You can pull back and be an advocate rather than be in it for yourself." While heeding the call of her conscience, Lambert also orchestrated exhibitions, supervised a Bicentennial pictorial survey of American courthouses, and systematically photographed Montreal graystones, including the former peanut warehouse she converted into her home and office. The interiors of the loft-dwelling are a self-portrait in vignettes: spartan, almost monastic, whitewalled rooms; an industrial reading lamp clamped to the finger of a Rodin bronze, at the head of a mattress on the floor; books heaped on sawhorse tables beside Mies chairs; a construction worker's hard hat; a snapshot of the owner bearing a placard inscribed "Retraite obligé." Lambert's possessions have always reflected her abiding passions, and have in part provided a nucleus for the holdings of the Canadian Centre for Architecture. Similarly, her conviction that the wealth of

architectural documents she had collected ought somehow to "count," in a way they might not in a conventional art museum, helped formulate the very idea of a multifaceted study center.

'The concept of the precious object is actively repugnant to Phyllis," one C. C. A. colleague observes. "Her favorite pronouncement is: 'We collect things which show the process of architecture.' " Even when Lambert ran the C. C. A. from her Montreal house, she and her fellow-curators mounted fullscale traveling exhibitions, as impressive for their variety of subject matter as they were for ambitious themes that appealed to scholar and layman alike. Photography and Architecture: 1839-1939, an exhibition-cumbook produced collaboratively in 1984 with curator Richard Pare, drew universal attention to one of the C. C. A.'s unparalleled strengths. Now comprising some 45,000 items, this assemblage of architectural photographs at the Centre is the finest resource of its kind anywhere. Images range in scope from tiny daguerreotypes to vast compendia on the scale of a 600picture sequence chronicling the erection of Scotland's Forth Bridge. Phyllis Lambert's fascination with building technology-be it fortress engineering or the hydraulics of Mannerist fountain design—is also apparent in the C. C. A.'s collections of books and graphics. Above all, however, it is the abundance, diversity, and richness of the whole enterprise that dazzles the visitor. The

120,000-volume library encompasses the historical spectrum from incunabula scribed in the 15th century (among them one of the first Renaissance editions of Vitruvius) to ephemera of the 20th-century avant garde. Arguably less comprehensive, the treasury of prints and drawings is equally catholic in its intended reach.

The largest object in the entire collection is the Shaughnessy House, a mansion built in 1874, rescued a century later by Phyllis Lambert, and now restored as part of Peter Rose's handsome ensemble. More than six times the size of the Victorian relic, the new 130,000square-foot structure adroitly defers both to its elder partner and to other venerable buildings in surrounding streets. Rose and Lambert (who is consulting architect as well as client for the project) agreed that the addition should sustain the local tradition of graystone facades, exquisite craftsmanship, and essentially classical proportions without sacrificing modern technology or resorting to stylistic pastiche. "Arguments over Modern versus Postmodern are meaningless," Lambert declares. "Most architects today are just packagers anyhow-including Philip [Johnson]. The only difference between them is that some are clever and some are not. We don't need more 'symbolism.' We need to ask how does a building approach its neighbors? How can we reconstruct the city, take it back?" Lambert pursues this inquiry more vigorously than ever as the C. C. A. prepares for its new home. She has yet to address other vexing questions that echo through the unfinished halls: having dedicated a forum to her own high ideals, how generously will she endow its future-and how graciously yield the floor when others rise to speak? Douglas Brenner

# EIFS AND 100 THE PAST, PRESENT AN

.....

CHATEAU LAKE LOUISE, Lake Louise, Canada Originally constructed 1890, now a Canadian Pacific Hotel

> Times change. Brick, stucco and p concrete aren't the age-old answe anymore. Because high-quality EI with 100% acrylic-based coatings deliver excellent resistance to ulti degradation, moisture and envirc pollutants. Plus, greater design fl

Today, thousands of buildings and new, use EIFS. It's a lightwei

# CRYLICS. UTURE OF EXTERIORS.



SAND LAKE IV, Orlando, Florida Completed by Pizzuti Development, Inc. May 1987





FULTON COUNTY JAIL, Fulton County, Georgia Now under construction Ova, Daniels, Bushy — Architects

vall system that can keep the out and the colors in. And Rohm 100% acrylic polymers offer lasting adhesion and mechanical properties for coatings, to help itain its performance and appeal for years to come. There's no time like the present to see what it can mean to your future building projects. For more information on the durability of Rohm and Haas 100% acrylic polymers, write to our Marketing Services. Department, Independence **ROHM** Mall West, Phila., PA 19105. **HRAS** 

## ND 100% ACRYLICS. FOR BEAUTY THAT ENDURES.



At the pinnacle of the Opryland Hotel Conservatory's lush indoor Victorian garden are angle bay windows, custom built for the hotel.

# When Opryland Hotel asked Norco to design some special windows, the results were gran



Some would call it a tall order...building windows for Opryland Hotel that are in per harmony with their Conservatory suites.

But Norco measured up and built cust windows, fine tuned on both the exterior and interior to capture the Conservatory's lush mood. The Conservatory is over two a of architectural wonder – Victorian garden with winding trails, bubbling brooks and tumbling waterfalls.

Crowning the Conservatory's elegance are Norco's custom Angle Bay Windows,

Norco's sweeping angle bays complement the southern elegance at Opryland Hotel Conservatory suites and give guests a breathtaking view of the Conservatory. esigned with authentic True Divided Lites, voking the rustic charm of the Old South.

### high note for each suite.

ach upper level suite is graced with one r more Norco Angle Bay Window, blending with the romantic appointments, giving ach guest the impression he is staying in a tately Southern mansion. And each Norco ngle Bay Window was designed to create a oor-to-ceiling wall of windows, set precisely t the right angle to give a glorious view of he Conservatory.

### rand results brought Norco back or an encore.

pryland Hotel's newest expansion, the ascades, is set for completion in 1988. It is nother major, skylighted interior space even rger than the Conservatory. Its 839 additional oms will enlarge the hotel to 1,896 rooms.

Norco's Custom Angle Bay Casement indows will again be center-stage in e addition.

Norco's performance on the original nstruction phase was so impressive that pryland Hotel brought Norco back for encore.

Uncompromising quality, on-time delivery d Norco's capability to build windows to oryland Hotel's exacting standards (at a rprisingly affordable price) are some of the isons Norco windows are again at the top. Norco can make your imaginative window signs a reality.

For more information, see Sweet's File nber 08610/NOR. Or, call or write us today.




Besides meeting all the practical maintenance requirements of a modern hotel, the windows had to fit perfectly into the Conservatory's lush setting.

# OPRYLAND HOTEL

Architects: Earl Swensson Associates Nashville, TN Windows: Norco Windows, Inc. Hawkins, WI

# Masterpieces in wood windows and doors.



© 1987 Norco Windows, Inc.

# REFLECTIONS OF THE FUTURE

TABLE DESIGNED BY CONSTANTIN BOYM.

Our spirit of innovation takes you even further into the future with the Design Concepts Collection 2. The collection that revolutionized laminate by combining gloss and matte finishes now introduces two new patterns, "Flip" and "Rock," and a range of exciting new colors. Because Design Concepts Collection 2 is the leading edge of design, the future is now.



For additional information, call 1-800-524-0159: in NJ 1-800-624-1914: in Canada 1-800-363-1405


Circle 55 on inquiry card

# In this issue

We are all over the map this month, so to speak, in a wide-ranging spirit personified by the well-traveled architect Antoine Predock, delineator of the sketch below and subject of a portfolio on pages 88-97. RECORD's thematic range may not stretch as far as Predock's—whose sources include music, dance, archaeology, and science fiction—but we are just as committed to exploring the diversity of our field. The journey encompassed in the following pages begins in familiar territory, a Modernist office building for IBM by Gwathmey Siegel & Associates (see pages 82-87). This project's exquisite pragmatism is a noteworthy reminder that sometimes the most successful solution to a given problem is the one that confidently honors recognized esthetic and technical boundaries, rather than straining after far-fetched allusions and special effects. The former may not proclaim its ingenuity as boldly as the latter, but may be all the more satisfying for its subtlety.

A very different perspective on the pleasure of rediscovering things we *think* we know inside and out comes with an excursion to two children's-museum installations designed by architects (pages 98-103). The respective subjects of these exhibits are the basic elements of art and architecture, charmingly devoid of capital "A"s and more fun than a Bauhaus full of monkeys. It's back to the grownup realm of corporate culture and bottom lines in a Building Types Study on design for industry (pages 104-113). A clothing distribution center, a water treatment facility, and a plant/office/warehouse are not exotic assignments, and the finished products are not glossily high-tech. Nevertheless, the architects behind our examples have all refused to turn out assembly-line structures. Efficient and economical, their buildings also respect the people who work in them and the sites they occupy; in short, they exemplify what one architect calls "industrial politeness."

Joie de vivre is not a common term in the architectural lexicon, but it's the phrase that best describes another building in this issue, the restored and expanded Michelin House (pages 114-119). Though located in London, this eccentric edifice fairly sparkles with Gallic wit. "Worth a detour," as the Michelin guidebooks say. Future guides, no doubt, will shower stars on Canada's newest landmark, the National Gallery in Ottawa, designed by Moshe Safdie as nothing less than a monument among monuments. The tour begins on page 120.



Northwest Housing, UCLA, Antoine Predock, Architect

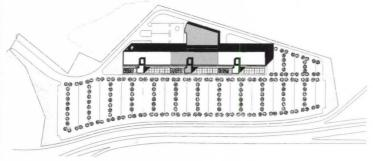
Regional offices for IBM and tenants successfully integrate big-city refinement into the suburban spec-office landscape.

# **Face value**

© Richard Bryant photos







If ever there were an architect-client relationship made in heaven, it is the marriage of Gwathmey Siegel & Associates and IBM. Both artist and patron have adopted a stock in trade of functional logic and formal understatement—Gwathmey Siegel through a straightforward manipulation of materials and space-planning principals that has consistently reinforced the validity of architectural Modernism, and IBM through a corporate ethic that tempers profit-motivated impulses with the detached eye of a research scientist. Given the two firms' affinity for the poetic potential of common sense, it is altogether fitting that the computer giant turned to the New York architects for the regional offices of its marketing and national service divisions, located on a rolling 21-acre site formerly occupied by a golf course just north of downtown Greensboro, North Carolina.

Although Gwathmey Siegel has compiled an impressive portfolio of suburban office buildings over the past decade [see RECORD, July 1985, pages 100-115], Summit Green, as the Greensboro project is dubbed, presented the architects with a number of new challenges. For one thing, it was the firm's first work in poured-in-place concrete, which for reasons of climate and cost is traditionally preferred over steel-frame construction in the Southeast. Second, the 145,000-square-foot building is only the initial phase of a projected 385,000-square-foot complex, requiring the architects, in Charles Gwathmey's words, "to design something that could stand alone yet not lose its integrity" when future additions are built to the east and west (site plan left). Then, too, Gwathmey Siegel had to deal with an idiosyncratic program: five floors of offices and an attached one-story warehouse for IBM's parts-distribution component. Finally, even though IBM was the principal driving force behind Summit Green, Big Blue occupies only 70 percent of the completed first phase; the remaining space is speculatively leased. In order to attract prospective tenants, the architects had to devise a flexible interior with as many perimeter offices as possible, keeping in mind that IBM's presence, and financial backing, also demanded higher level of design than this building type normally delivers.

Robert Siegel aptly characterizes the results as "architecture with a capital A." In response to Summit Green's setting alongside heavily trafficked Wendover Avenue, Gwathmey Siege elected to configure the building as a linear, almost twodimensional architectural graphic meant to be easily read from the highway. The architects exploited the building's structural system by positioning the glass-walled south-facing facade five feet behind a reinforced-concrete brise-soleil, and they successfully utilized the volumetric device of a full-height entrance tower-articulated by a four-story bay window, glass block, and a clear-glass curtain wall-as a vertical counterpoint to the building's overriding horizontality (top left and opposite). In contrast to the sculptured elegance of this street-facing faca the northern elevation exhibits a far more utilitarian demeanor, shaped not only by the warehouselike character of IBM's service and parts-storage wing but also by a tripartite storefront glazi system on the office block that comprises reflective, clear, and white spandrel glass panels set between the building's concrete floor slabs (bottom left). In real-estate terms, the payoff for Gwathmey Siegel's meticulous architecture has been 100-percent occupancy from opening day at Greensboro's highest commerc rents; for IBM's public image, however, the value of Summit Green's handsome face is incalculable. Paul M. Sachner

Summit Green Greensboro, North Carolina Gwathmey Siegel & Associates, Architects


Ŧ

and other

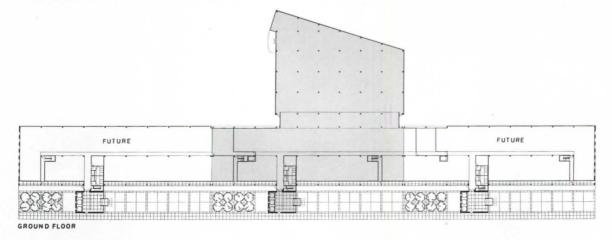
-

.....

"In all our work," notes Charles Gwathmey, "we try to make materials a direct proposition in the design." Summit Green's material palette of gleaming white ceramic tile, porcelain-enamel panels, glass block, clear-glass curtain wall, and exposed reinforced concrete reflects the architects' decidedly Modernist roots. In addition to breaking down the scale of Summit Green's south elevation, the five-story tower housing the project's atrium lobby, elevator banks, restrooms, and fire stair

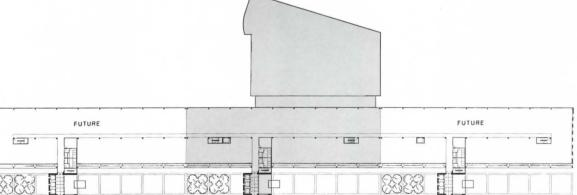






allowed Gwathmey Siegel to plan an uninterrupted interior of 35-foot-deep offices flanking double-loaded corridors. Elevator passengers enjoy momentary glimpses of the North Carolina countryside through two-foot-square windows punched into the tower's western wall (opposite left). Three-foot-wide metal grating set between a concrete brise-soleil and the glass window wall diffuses sunlight entering south-facing offices and serves as a convenient platform for window washers (opposite right).





TYPICAL FLOOR

Gwathmey Siegel softened the jarring juxtaposition of building and parking lot that often mars suburban commercial developments by setting the office block of Summit Green behind a landscaped forecourt whose definition will be clearer once the project's phase-two entrance tower is completed. The architects brought the outdoors into the five-story atrium lobby by sheathing the tower's eastern facade in a full-height clearglass curtain wall (below) and its southern flank in translucent, 12-inch-square





glass blocks (opposite). Building occupants emerging from the elevators onto atrium balconies have striking views of Summit Green's concrete sunshade through crisply layered grids formed by white-painted steel balcony rails and the mullions and frame of the curtain wall. Two-sided bay windows terminate each balcony (below) and were designed, according to Charles Gwathmey, to allow people waiting for elevators "to step beyond the building facade" and enjoy a panorama of the surrounding countryside and downtown Greensboro.



immit Green reensboro, North Carolina wner: reen Valley Associates rchitect: vathmey Siegel & sociates—Thomas Phifer, sociate-in-charge; Richard lsor, associate; Philippe rdai, Thomas Levering, pject team Engineers: Sedri & Russ (structural); Jones, Nall & Davis (mechanical) Consultants: Jan Lorenc (signage); CHA Designs, Inc. (lighting) General contractor: McDevitt & Street

# Out of Albuquerque

"You're a regionalist if you can't get a job out of state," quips Albuquerque-based Antoine Predock, who is quick to dissociate himself from the label by pointing to a group of recent commissions all comfortably outside New Mexico state lines (opposite through page 97). A transplanted Missourian who responded to the "lure of the West" 34 years ago, Predock has been identified with his adopted home-until recently, at least-not only as the geographic location of his built work but also as the formal and material source of his inspiration. Now, however, having successfully established his territory, Predock is eager to extend his reach. The eventual completion of the five projects shown here-all currently in late phases of design development or early stages of construction—will physically secure this wider stronghold, even though the architect's theories have already acquired an international reputation. A recent profile in *Time* magazine, for example, hailed Predock as the "first great New Age architect"—a local guru with a global perspective.

That unusual perspective is a result of Predock's diverse preoccupations. In a single bound, he is apt to leap from discussing his views on the sociological mission of architects ("Testing theoretical boundaries . . . as well as being a closet anthropologist" is only part of Predock's self-imposed mandate) to commenting on his own athletic prowess (he looks forward to skiing his Wyoming building). Although he has been a prolific sketcher since childhood (this month, the John Nichols Gallery in New York will mount a show of recent drawings and models), his insatiable urge to document his surroundings did not immediately suggest a career in the arts. In fact, Predock had no particular field in mind when he entered the University of New Mexico in the early 1960s; he enrolled in his first design course because he admired the professional commitment of the professor. Once seized by the prospect of becoming an architect, however, Predock attacked his new-found field of interest from many angles, supplementing requisite studios with painting classes and office apprenticeships. Awed by the architectural heroes of the day, especially Frank Lloyd Wright, whose "maniacal intensity thrilled and inspired me," Predock set out to emulate the master's attention to detail. Following a final year of schooling at Columbia University and a postgraduate traveling grant to Spain, Predock settled briefly in San Francisco where he absorbed the lessons of a diverse group of artists, including the choreographer Anna Halprin. Fascinated by her attempts at blurring distinctions between random and planned movements, Predock strove to create similarly "organic" compositions. After returning to Albuquerque, such methodologies continued to absorb Predock, who now attributes his own deliberate lack of a signature style to the models of indeterminacy set by Halprin and the composer John Cage. Beyond providing a forum for his own research, such extradisciplinary studies also helped Predock distance himself from the historicizing of many of his colleagues, a detachment he sums up in the assertion "I have always been more interested in Ray Bradbury than in Andrea Palladio."

Although Predock is often typecast as an architect of singlefamily houses, he has maintained a steady flow of commercial and institutional projects in his 21 years of practice. But it was only after returning from a one-year fellowship at the American Academy in Rome in 1985 that Predock devoted his energies to securing larger commissions, his medium being several major "do or die" competitions. In quick succession he won the Fine Arts Complex at Arizona State University (page 94), the University of


99 Anabitastum Descend Ostahan 1000

Long-distance commuting can be a chore, but for Antoine Predock, of Albuquerque, projects outside New Mexico are a welcome opportunity to prove that he has outgrown the epithet of "regionalist."

Wyoming American Heritage Center and Art Museum (pages 92-93), the Las Vegas Library and Children's Museum (not shown), and the Classroom/Laboratory/Administration Building at the California State Polytechnic University in Pomona (CLA; page 95). Predock's definition of architecture as "a surrogate land form" became more evident through the expanded scale of these projects, as did his ability to tailor his helter-skelter symbolic references to the specifics of a given location. His scrutiny of what he loosely refers to as "urban patterns" transcends the city grid to include geological formations and subcultural obsessions, providing him a vast thematic umbrella for his designs. In dismissing conventional notions of context in favor of more cosmic ones, Predock argues that "In the immense conceptual cross section, with geology at the bottom and UFOs at the top, the grid is a barely discernible event."

A scenographic assessment of place is Predock's prologue to choreographing a program. His design for the Forum Theater for the University of California in San Diego (pages 96-97), for example, relies on an almost literal assessment of the universal rituals of theatergoing overlaid with particular characteristics of the given site. Predock partially masked the main hall and adjacen practice studios with a 230-foot-long wall of mirrors intended to enhance any public spectacle. Embellished rituals also figure prominently at Pomona. There Predock devised a tripartite configuration by sorting out components of the program and identifying imagery-potent points of reference: a historic building, the flight pattern into nearby Los Angeles airport, student traffic through a rose garden. He then submitted his social musings to the pattern of archetypal forms by fitting the various pieces into chamfered triangle set atop a mesa (for all his worldly references Predock still depends heavily on the motifs of his region). Several of the projects are different incarnations of the same metaphor. Like CLA, the ASU Fine Arts Complex and the American Heritag Center and Art Museum are meant to be conceptual gateways between the desert and academic enclaves. Configured like an abstract sphinx, ASU exhibits Predock's flair for the dramatic. According to his design, one of the dance theater's facades will b elongated by a fascia that can serve as a screen for outdoor film festivals. (Predock had hoped to further his drive-in theater imagery by mounting speakers in the parking lot, but the client objected.) Shielded by rows of topiary that contrast with the overgrown foliage of a nearby cemetery, the apparently hermetic Heritage Center conjures up the domain of some James Bond for The masonry dome will contain a maze of archives and reading rooms that form what Predock calls "a volcano of knowledge," whose crater will literally smoke with the exhaust of a central hearth. Programmatically his most prosiac scheme is a dormitory for the Los Angeles campus of the University of California (pag 89-91), which Predock shaped into a pyramidal block to create an instant monument for the hillside.

A telling example of Predock's eagerness to capture and synthes every possibly significant aspect of site and program is his purchas of a portable video camera before departing for his stint at the Academy, in hopes of replacing his pencil and sketch pad with mor up-to-date equipment. Once in Rome, shooting from the hip like a 1980s cowboy, Predock recorded some 1,000 minutes of video besides making 500 drawings and filling 70 rolls of slide film. The effort to bring every culturally relevant form of inspiration to bean on architecture continues and Predock cheerfully confesses, "Sometimes I don't know where to stop." *Karen D. Stein* 



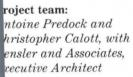
Northwest Housing University of California, Los Angeles

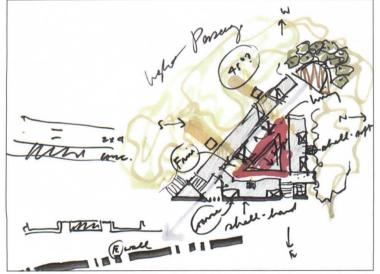
Antoine Predock's office is one of three firms currently designing 400-bed dormitories for the northwest sector of the University of California's Los Angeles campus (the other firms are Esherick Homsey Dodge and Davis and Barton Myers Associates; Gensler and Associates is the coordinating architect). In addition to housing, Predock's commission comprises assorted "infill," including an auditorium and a variety of student service offices, to be appended to a 1960s building (plan opposite). Hoping to enhance a vehicular passageway and cul-de-sac, Predock fronted

the existing building with a projecting canopy that will demarcate an outdoor gathering place (drawing previous page). He likewise exploited the contours of the site by setting his triangular dormitory into the hillside. The building has eight subsections, each with its own entrance; accommodations for 50 people; and a common doubleheight living room that faces the heavily trafficked stairwell. While the repetitive aspect of the individual suites could not be overcome by a modest budget, the 10-foot change in grade will afford each room a different view. K. D. S.


Morne Preshout 188







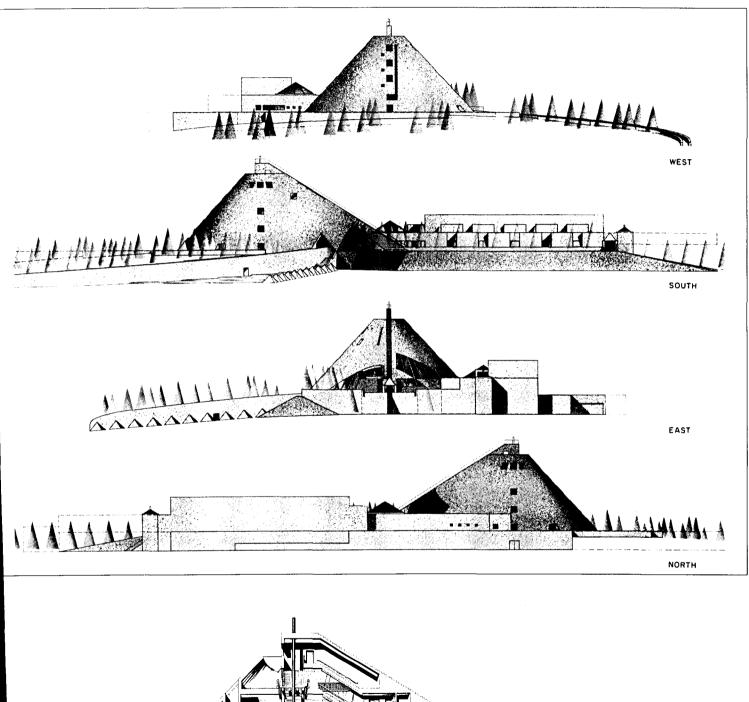
University of Wyoming American Heritage Center and Art Museum

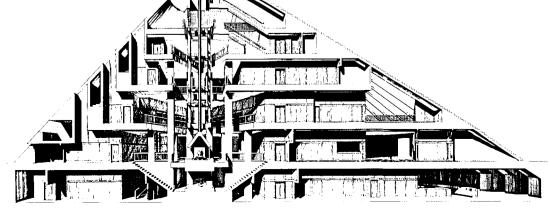


Like Native Americans and early settlers before him, Antoine Predock looked to the surrounding mountains to site his American Heritage Center and Art Museum on a parcel of land on the outskirts of Laramie, Wyoming. Predock aligned the focal point of the 125,000-squarefoot research and exhibition facility with the east-west line between Medicine Bow Peak and Pilot's Knob summits, which he dubbed the "rendez-vous axis." Centered on this axis, which also parallels the city grid, Predock placed the domed American Heritage Center atop a "mesa" of manuscript and artifact

vaults, its cross-axis determined by the city stadium to the south. The inward-looking building will be constructed of concentric circles of brick laid on a concrete substrate, giving the exterior a serrated edge, while the more inviting wood-paneled interior, focused on a central woodburning hearth, will recall a rustic retreat. A field of shaggy conifers and allées of sculpted topiary will funnel visiting scholars to a curved ramp that leads to the shared lobby of the Center and adjacent Art Museum. A sculpture garden will flank south-facing exhibition rooms. K. D. S.

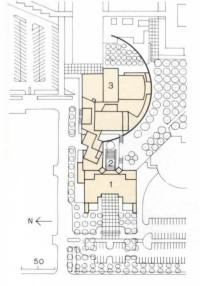
Although local building codes will most likely limit access to the stair climbing the domed Center, Predock included it in his scheme for symbolic reasons. Leading to an observation deck, it signals the complex's exploratory program. **Project team:** Antoine Predock, Geoffrey Beebe, Ronald Jacob, and Eileen Devereux





## Fine Arts Complex Arizona State University





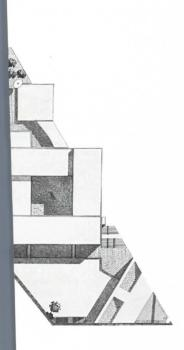
Antoine Predock conceived his Arizona State University Fine Arts Complex in Tempe as a "desert temple of the arts." Inspired by early Egyptian monuments, he organized the various program elements to resemble, on entry, an abstract sphinx, with low, pawlike galleries flanking the stacked volumes of the more massive "body" of the complex's art museum (1). The latter also includes subterranean exhibition spaces lit from above by glazed risers in a pyramidal bleacher (2). Within an inner courtyard, which will serve as a performance space, Predock overlapped the

compendium of desert icons with allusions to a more site-specific theme: the frontier town. A villagelike assemblage, connected by a semicircular arcade, contains studios, classrooms, and the 500-seat dance theater. Predock extended one facade of the theater (3) like a Western false front, to compose a screen for alfresco film festivals. K. D. S.

#### Project team:

Antoine Predock, Geoffrey Beebe, Jon Anderson, and Ronald Jacob

## Multiuse Building California State Polytechnic University



The threefold composition of Antoine Predock's proposed building at California State Polytechnic University consists of a partially subterranean laboratory base; a hollow square block of classrooms, or "the motel," as Predock calls it; and an administrative office tower. Together, the disparate functions and shapes comprise a chamfered triangle, a form echoed in the sawtooth cut-out of the tower's "sky theater." Grassy rooftop terraces (where Predock hopes sheep will graze in acknowledgment of the region's agricultural origins) will straddle various zones. The

seemingly random fenestration of the tower actually indicates the varied sizes and functions of rooms contained within (for example, each matrix of tiny windows represents a secretarial pool). The "motel" will be on pilotis, enabling students to pass beneath the complex on their way to nearby campus haunts such as the barbecue pit. K. D. S.

#### **Project team:**

Intom Predec

Antoine Predock, Geoffrey Beebe, Jon Anderson, and Jon Bass with Gensler and Associates, Associate Architect Star in section of the

## Mandell Weiss Forum Theater University of California, San Diego

The location for Antoine Predock's 32,000-square-foot Mandell Weiss Forum Theater is a plateau at the southwest corner of the University of California's San Diego campus, overlooking Louis Kahn's Salk Institute. Set in a gravel-covered clearing in a eucalyptus forest, the building is fronted by a 13foot-high, 230-foot-long mirror intended to emphasize the dramatic spectacles of arriving theatergoers and of the site itself. After passing through a doorway cut through the glass wall and crossing what Predock refers to as the "threshold

between dream and reality," visitors arrive in a semienclosed courtyard, which is intended for outdoor performances. A curved ramp leading into the 400-seat theater provides additional entertainment for spectators, who can look back toward the grove through the one-way mirror and observe late arrivals. On the second-floor of the theater, a balcony pierces the glass wall. Connected to the backstage is a horizontal slab containing a variety of rehearsal spaces, classrooms, and faculty offices joined by an arcade. K. D. S.

Marini A

a little the

Predock hopes to construct the Forum Theater's 13 1/2-foothigh, 230-foot-long mirror wall in such a manner that it will appear, on approach, to be a mullionless reflective plane. From the interior courtyard, however, the wall will be transparent. **Project team:** Antoine Predock and John Fleming with CLEO, Associate Architect

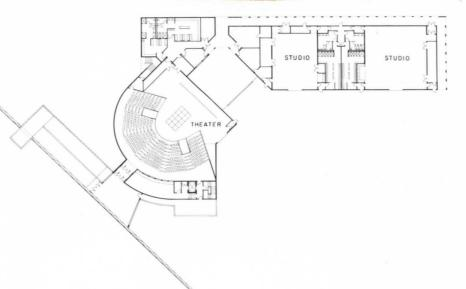
Half State

These Second State

13018181.85

tome Predict 88

6. dune tand til



Children's museums must nourish prodigious amounts of physical and intellectual energy a daunting assignment that the architects of these two exhibits clearly relished.

# Hands on, heads up







Children's museums do not offer ruminative contemplation but rather engage all the senses, muscles, and intellect. At the Brooklyn Children's Museum, the exhibition "Dr. Dimension and the Rulers of the Universe' encourages kids to measure time and distance with such deliberately wacky devices as retractable tongues of various lengths, egg timers and other gadgets, and lightweight columns of assorted heights (from top to bottom above). At the Mississippi Museum of Art (opposite), a girl watches the silhouette of a capering friend on a Tannenbaum screen, to which a computer transmits a delayed colored picture.

How does one reach the mind of a child? Through the eye? The ear? Words? Numbers? The stride? The grasp? The poking finger? Color? Rhythm? Smell? Logic? The spirit?

All okay, but still not enough.

According to Linda Trobaugh, architect, art teacher, and designer of one of the children's exhibits shown here, the ideal design team for a children's museum comprises "the perfect educator, the perfect architect, and a lot of money." According to Lee Skolnick, architect, sometime teacher of grade-school pupils, and designer of the other exhibit here, only when you've finished designing do you realize all you *might* have done, and will do the next time.


The increasing number and growing popularity of children's museums seems more than just a fad. In part, the phenomenon may be demographic, the need of many working mothers for supervised after-school activity, or the need of numerous divorced fathers for children's indoor entertainment. In any case, the form occurs nationwide and encompasses an enormous range of size, from big, old institutions like those in Boston, Brooklyn, and Indianapolis, with their large, museumlike collections of valuable artifacts, to small, almost ad hoc facilities like those in Pawtucket, Rhode Island, located in a former mansion, and Oak Ridge, Tennessee, in an adapted school building. (An astonishing number of these institutions are instigated by local Junior Leagues, whose young women members perceive a genuine community need.) And the groups designed for vary, too-most children's museums serve young people up to the age of 12 (adolescents tend to lose interest), who generally arrive in large school groups but who may, at some museums, come in by ones and twos after school. At the same time, the very names Kidspace (Pasadena, California) and Please Touch (Philadelphia) suggest sensitivity to the needs of preschoolers.

And one must not forget the grown-ups who drift in on their own—after they've taken the children home. On its press release the Children's Museum of Indianapolis prints, almost as a motto, "... where children grow up and adults don't have to."

The design of children's museums requires more than ordinary architectural skills and more than art-display expertise. Though complex, both disciplines are far too simple. What's more, the most sophisticated knowledge of child development is not enougl either; the architect's three-dimensional thought processes are essential to these designs, which must allow for the active physical participation of youthful users.

A number of key words recur when insiders talk about children's museums, among them *hands-on* and *interaction*. Th vocabulary reflects not only the educational philosophy of learning-by-doing but the indisputable fact that the museum use share an abundance—some might say a plethora—of physical energy. Educators of course welcome this energy, which they hope to put at the service of the mind. But it is the architect wh is technically best equipped to channel it. Because so many peop today concentrate on architectural style, they sometimes forget that a basic architectural skill is the accommodation of space to physical use. The architect is accustomed to arranging space as pre-ordained route, freeing the user's mind for more important concerns than ambulation and orientation.

Most wonderfully, though, these designers speak of the funthe joy—of working with sizes and shapes and ideas that just don't arise in conventional commissions. *Grace Anderson* 



# Playing around with art works

The Impressions Gallery, a children's exhibit within a larger conventional art museum, deliberately repeals the don'ttouch rules that apply elsewhere. Architect Linda Trobaugh's design actively demonstrates the elements of art—color, line, shape, light, and texture—with stationary and moving examples.

The exhibit itself occupies pavilions colored and shaped according to the theories of Bauhaus master Johannes Itten, whose writings discuss the interaction of color, shape, and visual and emotional effects. Visitors here learn not only about artistic theory but also about the physical consequences of manipulating textures and light. (Did you know that if you stand in a red light you cast a green shadow?) In the purple Line pavilion, visitors shape string on plastic pegs to learn about both two and three dimensions, while in the green Texture pavilion clear plastic columns filled with assorted materials show the visual aspects of texture. The gallery also houses active exhibits with names like Tannenbaum's screen, Benham's wheel, and laser pinball.

Pavilion axes, marked by colored neon tubes overhead, converge at a circular black hands-on work area. G. A.

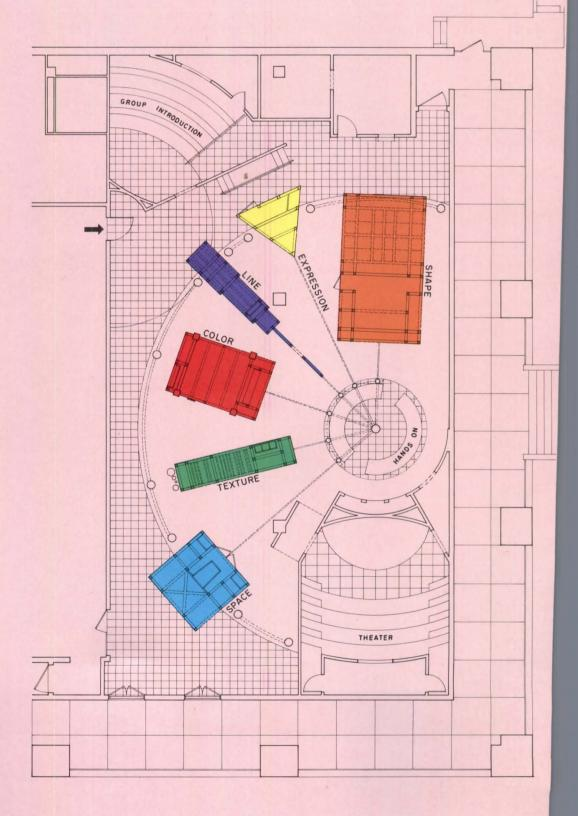
### Impressions Gallery Jackson, Mississippi **Owner:**

Mississippi Museum of Art, Jackson, Mississippi—Janice Andry, director of education Architect:

The Joint Venture Firm of Linda S. Trobaugh, Architect/ Samuel Mockbee, Architect— Linda S. Trobaugh, principalin-charge; Michael Barranco, Al Lawson, Jr., Marliene D. Taylor, assistants

### **Contractors:**

Dunn Construction Co., Inc. (general construction); Freeman Design Display Company (exhibit fabrication)





oynt photos

# The many faces of architecture


Perhaps no architect can truly gauge the manifold complexity of his art/craft until he tries to see it through the eyes of a child. But before designing this exhibit, Lee Skolnick spent seven years as a volunteer teacher of architecture (grades 2 through 7), and had ample opportunity to think of ways to convey at least part of what he knew.

At the Staten Island Children's Museum, the visitor to the Building Buildings exhibit first sees four columns at the Entrance (tree trunk, Ionic, I-beam, steel truss), and then enters a make-believe house with blueprint facade and breakaway interiors that show a balloon frame and plumbing. After learning in Where Do We Build that we don't build igloos in the desert, the viewer gets some tough lessons about the way Buildings Speak-models and silhouettes illustrating composition and visual rhythm, as well as such ornamental artifacts as a Wright window and a Chinese roof tile. Then, after passing The Colossus with models of wiring and hvac, the visitor learns How Buildings Stand Up, and is enticed to build and balance structures with hinged wood domes, arches, and buttresses (devised by Philadelphia's Franklin Institute). And after meetings with architects and the trades in "office" and "field," there is finally an encyclopedic burst of historical buildings and events. G. A.

### "Building Buildings" Exhibit Snug Harbor, Staten Island **Owner:**

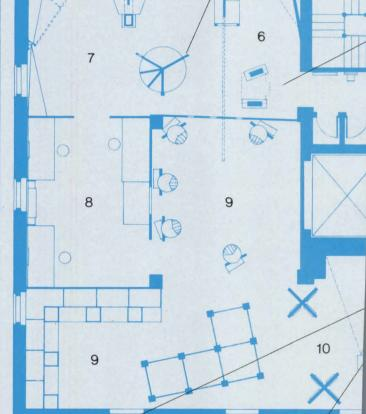
Staten Island Children's Museum, New York City Architect:

Lee H. Skolnick, Architecture + Design—Lee H. Skolnick, project architect; Jessica Dobrin, design assistant; Robert Bunkin, exhibit coordinator; Jo Ann Secor, project director Mick Hales photos except as noted






- 1. Entrance with Columns 2. Orientation/The Unbuilt
- House
- 3. Where Do We Build?
- 4. How Do Buildings Speak To Us?
- 5. What Goes On Inside?
- 6. How Do Buildings Make Us Feel Comfortable?
- 7. How Do Buildings Stand Up?
- 8. Who Builds Buildings?
- 9. The Construction Site
- 10. Amazing Facts and Feats

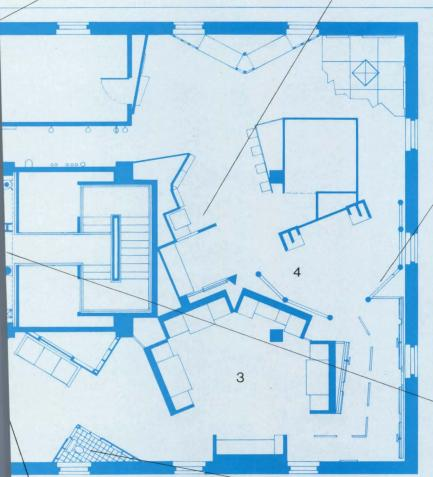






















# **Productive politesse**

Just yesterday the pundits were consigning not only our wheezing "smokestack" industries but most American manufacturing to the bin where the Model T and the vacuum tube gather dust and nostalgia, passing the country's economic keys along to wave-of-the-future technology and a burgeoning service sector. Today, they watch an industrial machine fast churning its way toward full capacity. The resulting demand for capital expansion is reflected in spending forecasts that see manufacturing buildings, and related facilities for warehousing and distribution, as one of the few still-vital spots in a generally static or sagging construction economy.

The renewed drive for industrial growth is necessarily yoked to gains in productivity, which managers increasingly perceive as interdependent with factors more encompassing than efficiencies of physical operation alone. Those who have moved toward computerintegrated manufacture, for example, have made the unsettling discovery that highly computerized operations tend to demand of the people employed by them higher skills and/or better training than before. Attracting and holding an able workforce being crucial, plant managers are beginning to appreciate, as their home offices did before, the importance of a positive company "image" backed by a congenial work environment. Even on the more superficial level of public appearances, the image conveyed by quality (read good design), or its lack, is no frivolous consideration for land-hungry industrial enterprises that must compete with such other, traditionally higher, uses as farming and housing for favorable sites. Once the town bullies, the factory and its gang of related facilities are learning that politeness pays. Margaret Gaskie



© Otto Baitz



©Richard Mandelkorn

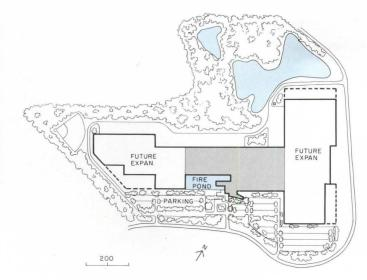
Talbots Distribution Center Lakeville, Massachusetts Symmes Maini & McKee Associates, Inc., Architects and Engineers

## As handsome does

© Richard Mandelkorn photos








When Talbots, which markets upscale womenswear through both catalogs and shops, decided to move its distribution and fulfilment center to a semirural area 50 commuting miles from the existing facility, holding old workers and attracting new ones rose high on the corporate agenda. Accordingly, the brief given Symmes Maini & McKee Associates called not only for a suitably stylish public face and up-to-the-minute plant, but for a work climate notably more congenial than the industrial norm.

SMMA's initial charge was actually master planning for a projected 1.3 million enclosed square feet on the 88.5-acre site. But to meet a do-it-yesterday construction schedule, the A/E firm at the same time began rough studies for the 360,000-square-foot first-phase facility-reversing the more common practice of limiting the late-arriving architect to wrapping a pretty shell around a prefixed plan. Working with CAD, the designers settled on a rolled-section and bar-joist framing system with over-sized bays to maximize flexibility, and suggested a basic scheme for plant layout. "There's no mystery about these operations," says project architect Robert McNair. "The industrial experts are great at figuring out what comes in, what you do with it, and how you get it out, but they tend to forget about people." Agreeing, Talbots not only gave SMMA unusual design control, but upped the budget enough to include in the processing areas such amenities as natural lighting and (unheard of!) air conditioning. SMMA, in turn, set an example for architectconsultant collaboration by fine-tuning the plant's column spacing, configuration, and mechanical/electrical systems in close coordination with the industrial engineer responsible for the plant's highly sophisticated computerized conveyance systems.

The key layout determinant was the client's need for the abilit to expand or rearrange both the retail distribution and catalog fulfilment operations according to demand. So the solution reject conventional straight-line processing, with receiving at one end and shipping at the other, in favor of a central receiving area with distribution and fulfilment on either side and shipping at both ends. To maintain flexibility for space trade-offs despite the considerably higher bays required for fulfilment, ceiling heights are kept constant, and "waste" height in retail areas recovered through structurally independent mezzanine floors (bottom opposite). For the same reason, ceiling ducts were obviated by circulating conditioned air through vertical air rotation units.

Despite its generous overall height and L-shaped footprint, th plant's three-quarter-mile length gives its profile all the verve, McNair observes ruefully, of a pancake. The first step in leavening it was the attention-focusing entry element containing offices, meeting rooms, and employee dining facilities overlookir a reflecting pool. The themes of concrete-trimmed brick and bro expanses of glazing, with mullions in a bright red-and-white tattersall pattern, were then chorused over the full facade. Risi from a continuous brick base, white metal walls with accent lin at two levels are punctuated by pairs of familiarly proportioned colorfully framed windows, and accented with precast sills and coping, to temper the building's relentless expanse.

The 10- by 12-foot windows, with punched "attic" openings above, bring daylight deep into the plant, while offering glimps of sky and weather almost as welcome to employees as the benign inner climate provided by the air conditioning. But then such courtesies are perhaps to be expected from a company the refers to its largely unskilled workers as "associates." *M. F. G.*  Tying the large reflecting pool—an ingeniously transformed fire pond—to the employee dining room (opposite top), rather than the executive suite, mirrors the company culture as well as the surrounding scene. So, if only symbolically, does the employee entrance (opposite center), appropriately placed at the head of a wedge-shaped court between the curving wing that houses top executives, and the plant itself. The devices used to animate the building's endless facades are prefigured in the administrative unit's sprightly overlapping planes: brick faces brightened by precast-concrete arcades and trim, white metal panels with "spandrels" and "lintels" suggested by recessed accent lines, and variously sized sheets of glazing framed in alternating grids of "Talbots red" and white.






Talbots Distribution Center Lakeville, Massachusetts **Owner:** Talbots Architect and engineer: Symmes Maini & McKee Associates, Inc. — Michael K. Powers, principal-in-charge; Robert McNair, project architect; Reynold Boselli, project manager **Consultant:** Joseph A. Sedlak Corporation (industrial engineering) **General contractor:** Algonquin Builders

City of Edmond Water Treatment Plant Arcadia, Oklahoma HTB Inc., Architects and Engineers

## Hush! The neighbors ...

Jon B. Peterson photos



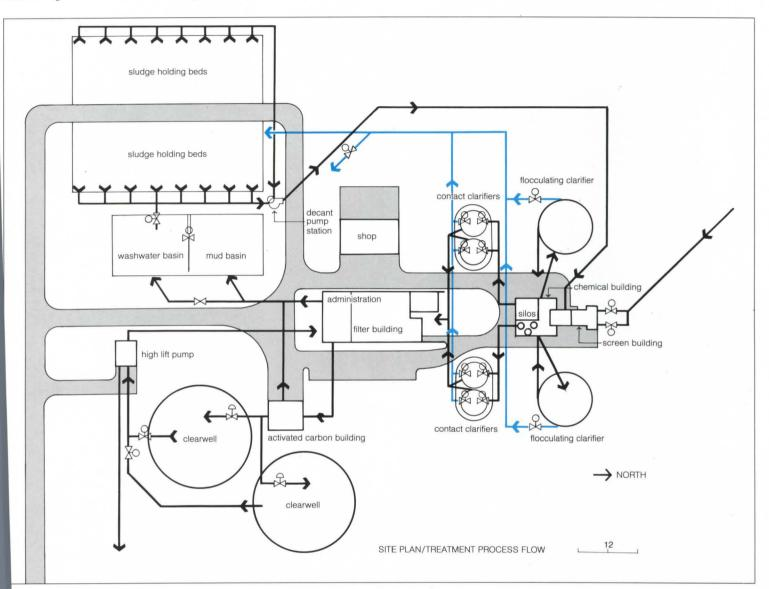


Such inescapably industrial elements as chemical silos and flocculation tanks (top foreground), and the tidy maze of pipes below the filtration gallery (above), are softened by buildings with buff brick cladding and houseform shed roofs of standing-seam metal. Early in the century, when cities began to replace scattered individual wells powered by hand pumps with central systems for treating and distributing water, the water works, no less than a post office or bank, was considered a structure of high public importance—often prominently located, and cloaked in architectural fashion befitting its status as a civic institution. (The third-graders' tour of the local water plant is no come-lately custom.) As new sources were sought, and treatment methods became more sophisticated (and space-consuming), the water works moved farther from the heart of town, but the tradition of treating such plants as community commodities, as well as merely utilitarian necessities, continues.

Motives beyond tradition, however, prompted the careful design of recently completed treatment facilities for the city of Edmond. a fast-growing bedroom community in the lightly wooded rolling meadowlands on the "good"-i.e., verdant-side of Oklahoma City. Anticipating that continued expansion would outstrip the water supply it could draw from existing wells (rationing was, in fact, required before the new plant came on line), the city established an additional source by damming a nearby creek. The resulting reservoir, Lake Arcadia, and associated recreational offerings already in place, are expected to stimulate a surge of residential development, within which the water-treatment plant and its 40-acre site will be inescapably prominent. Moreover, the facility is a recognized technological showpiece for its use of ozonation to purify the water, a state-of-the-art process pioneered in Europe but until now virtually untried in this country. (Predictably, the plant's register of visitors reads like a who's who of prominent figures in the water utility industry.)

As is all too common-and despite HTB's responsibility for both architecture and engineering-project designer Edward Riley confronted the fait accompli of a site plan that stretches the plant across the face of the dam in an arrangement based almost solely on a straight-line process flow-as though the plant were exempt from the third dimension. Yet massing was particularly important in light of the client's insistence that the facility be compatible with the housing-to-come, despite such distinctly unhouselike features as towering chemical silos and four-milliongallon water-storage domes. Rejecting a high-tech glorification o process, Riley aimed instead for "industrial politeness," deployin a strong geometry of outsize houseforms to link the plant's disparate components into a coherent profile. The buff brick, ubiquitous in the community's residential neighborhoods, contributes a subtler domestic note, reinforced by a brown-brick soldier-course that establishes a unifying one-story band across vari-sized elements, as well as an ordering frame for their assorted, irregularly dispersed openings.

In the main building (center left in photo opposite), which combines the filtration gallery and a smaller unit housing administrative spaces and laboratories, the overlap of facing sheds permits insertion of a tall clerestory to light the lobby between them. Unusually large in keeping with the anticipated flow of visitors, the lobby opposes rugged, angled, split-block walls against a slick black terrazzo floor that joins an arced podium rising to the gallery. The juncture is a portal of gridframed glass penetrated by immense glass-block columns—a dramatic foil for the gallery itself, which reverts from the over plant's neighborly reticence to the spare purity and drama of a set from a Fritz Lang film. M. F. G. Following its process flow (diagram below), the plant layout is basically linear. For visual variety as well as containment, however, the sloped shed roofs of the ancillary units—e.g., chemicalfeed and ozone building, shops, and storage—all orient to the central structure housing the filtration gallery and laboratory/administration wing. Such massive unenclosed facilities as two 4-milliongallon domed storage tanks (bottom photo, far left) and extensive sludge-holding beds flank the plant's core.






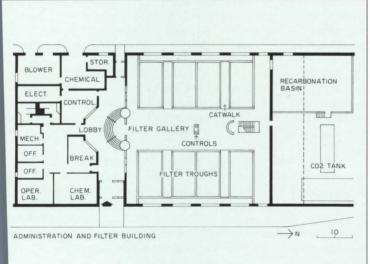
When the raw red Oklahoma earth gives way to meadow, Edmond's domesticated plant, seen from the vantage of the main road, will (save for the beacons of its silos) retreat into its landscape. All the greater, then, the impact of the main building's lobby (opposite far left), the ceremonial greeting area for visitors. Rough-hewn split-block walls against a gleaming black floor set off the grid-framed glazing of clerestory, side openings, and filtration gallery wall, while huge sparkling glass-block columns link the lobby with the

10

gallery proper, where rows of filtration beds lie between gleaming white floor and ceiling planes (opposite near left). Glass-block also fills the windows, and fences the stair to the pipe-filled undergallery with a backdrop for the central computer's "altar."







ity of Edmond ater Treatment Plant rcadia, Oklahoma wner: ity of Edmond rchitect and engineer: TB, Inc.—Larry J. Keller, rporate director of design; lward J. Riley, project signer; Bob Marx, project anager; Paul Lewis and Essy lmaghani, project team; ark Hughes, project engineer; Jim Slade, project liaison; Rex M. Ball, principal-in-charge; Rick Garner, resident engineer Consulting engineer: Collins & Soter (mechanical/ electrical) General contractor: Lippert Brothers



Technical Center Franklin Township, New Jersey Beckhard Richlan/Brandt-Kubida, Joint Venture Architects

# **Industrial rowhousing**

© Otto Baitz photos

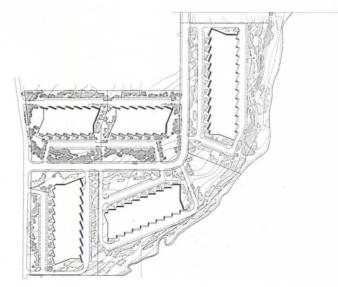




The sawtooth configuration that makes trucking activity more efficient and less spaceconsuming also lends visual variety to the buildings' street facades by breaking their repetitive modules into clearly defined entities livened with deeply molded precast panels. "There was nothing arbitrary or frivolous about it." Designers Herbert Beckhard and Frank Richlan ascribe the sawtooth configuration and boldly modeled facades of the structures comprising the Franklin Township Technical Center not to indulgence in pure form but to rational evolution from specifics of program and site. In addition, though, the buildings hold promise of wider applicability as a protogeneric facility combining offices with warehouse and industrial space—a flexible mix with particular appeal for the small manufacturers and distributors often neglected by conventional industrial and office parks.

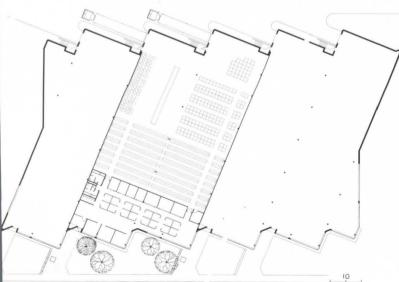
Like many areas no longer content to watch complacently while open farmlands (and the water supplies that often depend on them) vanish in a tide of development, the township has imposed stringent limits on the permissible extent of building and paving in relation to land left permeable. Since the division of the 40-acre site into five separate development parcels (site plan below) meant an extensive-and irreducible-network of access roads, achieving a profitable building volume hinged on minimizing such other impermeable surfaces as parking lots, drives, and walkways. The ratio of 20 percent office space to 80 percent industrial space, for example, was set by the relative amounts of parking each required. But the decisive ploy was offsetting the repeated 9,000-square-foot long-span modules in a sawtooth configuration. By allowing trailer truck movement to be handled with a one-way traffic system and minimal maneuvering space, the zig-zag plan cuts paved areas by a third, at the same time making loading-dock activity less conspicuous by tucking truck parking tight against the building. Carried through to the street elevations, the sawtooth configuration improves on the usual slat faced industrial box by shaping a well-defined individual entrance for each 50-foot-wide bay.

Similar esthetic advantage wrung from a pragmatic solution gives the precast-concrete facades their strong sculptural quality Exaggerated for horizontal emphasis, the projecting ribs that stiffen the panels during handling double as an integrated decorative element, enhanced by their continuation around curve or chamfered corners. On site, the self-supporting units, cast wit integral window openings to eliminate added sills and lintels, nee only be stacked, fastened, and sealed. *M. F. G.* 



Technical Center Franklin Township, New Jersey Owner: C. L. D. Associates Joint venture architects: Beckhard Richlan/Brandt-Kubida—Herbert Beckhard, Frank Richlan, design; Steven Ting, associate; Louis Brandt, production; Robert Strebi, Stephen Carrozza, project team Engineers: Paul Beck & Associates (structural); Design/Built (mechanical) Contractor: C. L. D. Associates





# **Rubber soul**



Michelin House London Conran Roche and YRM Architects & Planners

1

8

NUMBER

-

K)

Once the London branch of a French tire company, historic Michelin House has been rejuvenated, expanded, and converted to new uses. A meticulous restoration preserved or recreated every eccentric detail.




A comparison of Michelin House as it appeared in 1911, complete with the company's promotion van (top), and today (above) reveals how accurately Conran Roche and YRM restored the exterior to its original tire-studded splendor. The present architects respectfully stepped back their metal-paneled addition behind the older structure, bridging a former loading dock with a screen of butt-jointed glass (page 114).

Any traveler in search of haute cuisine and local lore will instantly recognize the corpulent fellow on the front of this London landmark. He is Bibendum, the merry cartoon character of stacked pneumatic tires who emblazons every Michelin tourist guide. Conceived in 1898 by Edouard and André Michelin as a logo for their tire distribution firm, the "Michelin man" quickly grew into an internationally recognized emblem of motoring and gastronomy. By 1911, the Michelin Tire Company had expanded its operations to include a headquarters in London, designed by the architect of its Paris offices, François Espinasse. One of the first reinforced-concrete structures built in Britain, Michelin House was exuberantly decorated with polychromatic brick, scenic tiles, stained-glass windows, and illuminated glass cupolas. A year after it opened, a three-story garage was constructed at the rear of the site, followed by a four-story addition a decade later. In 1985, the Michelin Company decided to move its Chelsea premises to a London suburb and sold the building to housewares and design magnate Terence Conran and publisher Paul Hamlyn, who commissioned the joint venture of Conran Roche (an architectural offshoot of the Conran organization) and YRM Architects & Planners to convert the historic complex for their own commercial enterprises. The architects increased the existing 90,000 square feet to 118,000 square feet by lacing a steel framework within the older structure to support four levels of office space and a curved penthouse, which projects above the original roofline. The original building, transformed into a showcase restaurant, serves as a frontispiece to a ground-floor Conran shop (inserted into a former loading dock) and upper-stor offices, primarily used by Hamlyn's Octopus Publishing Company. Clad in buff-colored, powder-coated aluminum paneling to match the adjacent brick stringcourses, the sleek, stepped volumes of the new addition serve as a minimalist foil to the unabashed decoration of the Michelin building's facades.

Conran Roche and YRM restored the 1911 landmark to its former glory by painstakingly repairing and replacing all its original features after scholarly research. Exterior brickwork wa repointed and lightly sandblasted to remove layers of silicone sealants, and faience tiles were consolidated with pigmented resins (opposite, bottom left). Although the 34 ceramic panels depicting victorious racing cars equipped with Michelin tires required few repairs (opposite, bottom right), the damaged tilework surrounding them demanded complete replication. The most complicated preservation task was the reconstruction of tw glass cupolas and three stained-glass windows on the front faca (left and opposite, top), which had been removed during World War II and subsequently lost. Designed to resemble stacks of tires, the domes were reconstructed from double-curved sections of sandblasted glass and internally lit by sodium fixtures to simulate the yellow glow of gaslights. Cartoons for the stainedglass windows were redrawn from early black-and-white photographs and posters, and their color scheme derived from Espinasse's tilework for Michelin's Paris headquarters, which s stands intact. Within the porte-cochère, which now serves as a generous entrance lobby, wrought-iron gates, chandeliers, and mosaic floor spelling out the tire company's motto "Nunc est Bibendum" ("Now is the time to drink") were reinstated. Raising his glass to the shoppers, office workers, diners, and curious visitors who flock to the building, the Michelin man now happil toasts a four-star restoration. Deborah K. Dietsch

 $\textcircled{\sc c}Richard$  Bryant photos, except as noted



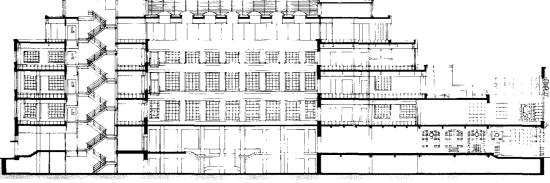
The 1911 Michelin building houses a lobby with refurbished pendant fixtures (opposite, bottom right), the Bibendum restaurant (opposite, top), and an oyster bar (opposite, bottom left). In the new addition, offices are arranged around an atrium.

### Michelin House, London Architects:

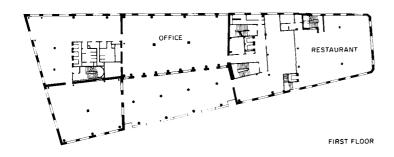
Conran Roche—Stuart Mosscrop, project director; YRM Architects & Planners— Brian Hardcastle, project director Interior designers: Conran Design Group (restaurants/shop); YRM Interiors (offices) Engineers: Felix J. Samuely & Partners (structural); YRM Engineers (mechanical/electrical) Cost estimator: Wakeman Trower

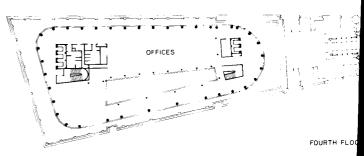
### Wakeman Trower Partnership

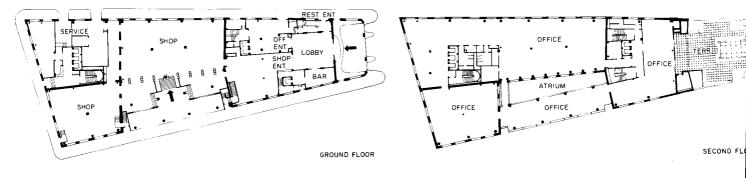
### General contractor: Bovis Construction Ltd. Subcontractors: Art Tile Co., Cole Brand (tiles); Marriott & Price (mosaic); T. & W. Ide (cupolas); Godard & Gibbs (stained glass); Kensington Art Metal, Acmex Doors (metalwork)




SECTION THROUGH ATRIUM










The ground floor was originally a Michelin guide salesroom.








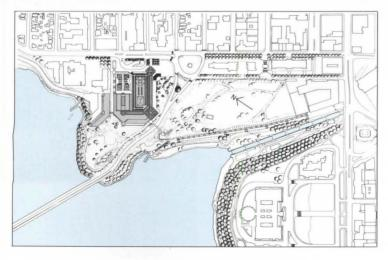


National Gallery of Canada Ottawa, Ontario Moshe Safdie, Design Architect Parkin/Safdie, Architects and Planners

# **Collective** significance


© Timothy Hursley photos





The collection of monuments near the escarpments of the Ottaw River (photo above) commands the skyline of Canada's capital as it is seen from the city of Hull on the opposite bank. Taken in turn (left to right in photo), the Ottawa buildings celebrate art, worship, language, and governance. The newcomer to this iconic ensemble is the building for art, the recently completed Nationa Gallery of Canada by Moshe Safdie, whose crystalline Great Ha he designed as a tribute to the building for language, the Parliamentary Library, which is itself a Victorian reinterpretation of a polygonal Gothic chapter house. Safdie could not have selected a more prominent symbol to evoke. The library and adjoining Parliament Buildings are sufficiently eminent to have been engraved on the Canadian dollar bill. (Tim Hursley shot of photo from the same vantage point used by the engraver, but denies having taken a cue from the Royal Canadian Mint.)

It took nerve on Safdie's part to choose a great work so close by as his inspiration, thereby running the risk that his spunky upstart in concrete, steel, and glass would suffer invidious comparison with its august predecessor decked out in stone Moshe Safdie designed Ottawa's immense new showcase for art to be a monument among monuments on the skyline, with a network of noble spaces connecting relaxed and friendly galleries conceived as a series of small museums.



nnacles and finials. Safdie has nerve to spare, however—and so, turned out, did his client, art historian Jean Sutherland Boggs, en head of the Canada Museums Construction Corporation Inc., crown corporation specially created to recommend sites and chitects and to supervise design and construction of the ational Gallery as well as the National Museum of Man, now aring completion.

"The relationship with the Parliament Buildings was the most litical idea I had," admits Safdie, "and the one that Jean was ost concerned about. When I first proposed it she was very rigued, but worried that the politicians would find it acceptable, an inappropriate affront to the Parliamentary orary. Even though the Great Hall is smaller and lower both in vation and absolute height, and in effect takes second place, it I has an enormous presence on the skyline. Yet, when we sented the sketches to the Cabinet, the ministers fell in love h the idea, so we went ahead with it. Pierre Trudeau recalled er that, at the time, none of us realized that we had made an nitive move that would allow Ottawa to become one of the few capitals in the world where an institution of culture shares symbolic prominence with government. And no capital that he or I could think of has art, almost equal to governance, as a symbolic element on the skyline."

The Great Hall is the National Gallery's principal public ceremonial space, located where the major galleries converge; in these functions, if not in shape or placement, it is akin to the classical domed rotunda at the cross axis of Karl Friedrich Schinkel's Altes Museum in Berlin, or the similarly centered and domed foyer of John Russell Pope's National Gallery of Art in Washington, D. C. Such spaces are analogous to plazas in a townscape, nodes intersected by avenues and streets. Safdie's singular gesture was to place the Great Hall on an outside corner of his building, projected into the small park overlooking the water toward the Parliament Buildings. Too far away from the edge of the downtown street system to serve as the entrance foyer, it is replicated in form but at smaller scale by the actual entrance pavilion, located at the corner where the building touches the city. Linking the two is a 278-foot-long granite ramp

The gallery has two public faces. The more dramatic and fanciful (photo below) consists of two pavilions, connected by a 278-foot-long ramped colonnade, all constructed in concrete, steel, and glass. The principal entrance is located in the smaller pavilion. Ceremonial, community, and festive functions, an important adjunct to today's museums and galleries, take place in the larger. Pavilions and colonnade overlook a public park and newly created plaza. The other public face (opposite bottom) presents the L-shaped




within a 62-foot-high poured concrete colonnade.

Although there are short cuts to the galleries, Safdie hopes that visitors will elect to use the ramp, a walk of one minute or longer depending upon eagerness and energy. Offering views of the park and the Parliament Buildings along its route, the ramp still strikes some as a needlessly long and steep approach to the art. (The architect counters this criticism by pointing out that the leg of Bernini's colonnade in St. Peter's Square that leads to the steps of the Scala Regia and thence to the Vatican Museum within the Pontifical Palace, is also a long route to the art—and by coincidence, Safdie claims, has the same slope he devised for Ottawa.)

Behind this processional approach, the galleries form an Lshape enclosed by solid walls and penetrated by three skylit courts, so placed as to subdivide 132,700 square feet of exhibition space into smaller areas, rather like a sequence of compact museums. Safdie prefers galleries scaled to provide a sense of intimacy and simultaneously allow the visitor to comprehend the whole complex of which they are a part. He particularly likes, among other museums, New York City's Frick Collection, by Carrère and Hastings, and Fort Worth's Kimbell, by Louis Kahn "The big museums," he asserts, "partly because they are built piecemeal like the Met, tend to be totally chaotic and disorientin There are some exceptions like Washington's National Gallery which, though a big building has a clear sense of order, orientation, and circulation—a public series of spaces which really make it easy to find your way through. I was very much preoccupied with making an enormous building, with a gross ar of 600,000 square feet, legible and friendly. I tried to achieve these qualities by establishing a series of public spaces that would serve as streets and squares with different buildings entered from them. I have ended up with *five* Fricks or Kimbells—all the same size. These read as buildings you enter go through, and come out again."

The National Gallery is Safdie's best built work, and its creation was a rich experience for him. Generously, though, he attributes his ultimate success with this project to his client, Je Boggs. "Jean developed a good program—and it works. She nfiguration of the galleries, hich are sheathed in rose adoussac granite. To the right the gallery, across a ndscaped plaza, is the ndmark Canadian War useum. The honeycombed ome forms (below left and ght), a gesture toward the conical shape and spiky surfaces of the Victorian Gothic Parliamentary Library, have little to do with Gothic Revival, but are derived instead from the muqarnas vaults found in the early Islamic architecture of Iran, a long-time interest of Safdie's.





w, for example, that too many museums put the curators in basement. So, in Ottawa, the curators have the right kind of ce in their own wing oriented toward the river. Too many seums mix food and art, but in Canada's new gallery patrons e spaces to party outside the exhibition areas. Even though construction was fast-tracked, we looked and relooked at rything together, and Jean kept the project from being nibbled y by cost cutters. I had only one big argument with her. I had wn the Great Hall stepped down to the river—the upper level to be circulation, the lower where parties and ceremonies ld happen—and she kept saying that a great room shouldn't tepped. She overruled me and said it should be flat. Now I at the results and think she was right. It would have been complicated. The architect's search for perfection is supported client who is after it too."

grateful Canada would do well to honor this search and its tiful result. Perhaps the Royal Canadian Mint might issue a y engraved dollar bill that includes this remarkable new iment in the celebrated vista. *Mildred F. Schmertz* 

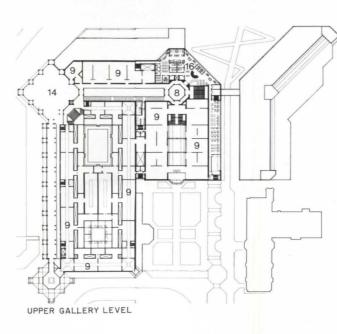




Major public and ceremonial spaces are on the museum's perimeter and consist of three interior plazas or nodes connected by multistory skylit passages (opposite). These spaces are not required to meet the standards of humidity and temperature control maintained within the gallery proper, the latter being enclosed by masonry walls with vapor barriers and every opening glazed. Exhibition rooms surround skylit courts, and rectangular slots in the upper gallery-level floor admit natural light to the main gallery level below. The curatorial wing connects with the gallery by means of a bridge spanning a path to the riverfront. The L-shape of the gallery defines a public garden to the south, a new setting for the old War Museum. Day and night, the Great Hall cupola identifies the gallery from vantage points within the city as well as from across the river in Quebec.



124 Architectural Record October 1988



- MAIN GALLERY LEVEL

- 1. Photography studio
- 2. Workroom
- 3. Conservation studio
- 4. Art storage
- 5. Offices
- 6. Study
- 7. Restaurant
- 8. Rotunda
- 9. Galleries
- 10. Court
- 11. Special exhibitions
- 12. Chapel
- 13. Rest area
- 14. Great Hall
- 15. Entrance pavilion
- 16. Library
- 17. Parking
- 18. Auditorium
- 19. Library stacks
- 20. Administration



The Great Hall (top right and opposite) is 143 feet high at its interior peak. Fabric panels, operated by remote control, modulate light. Each vertical support of the Great Hall dome and the colonnade is a cluster of four poured-in-place concrete columns 30 feet high, tied together at the top with concrete beams. The steel frames above this concrete cornice are wrapped in an aluminum-and-glass "blanket," which is separated from the steel by thermal breaks in the form of gaskets. Safdie calls the system a blanket because it sustains appropriate indoor temperatures with 50-percent humidity, and without condensation, in Ottawa, the coldest capital in the world. Concrete columns aligned with the curtain wall are divided between inside and outside by neoprene inserts that also receive the glass, contributing  $another \ mode \ of \ thermal$ separation. The courts (bottom left and right), in deliberate contrast to the Great Hall and colonnade, are of a scale and character typical of smaller, more intimate museums.









National Gallery of Canada Ottawa, Ontario Architects:

Moshe Safdie, design architect; Parkin/Safdie, architects and planners:

Philip Matthews (Safdie office), Jack Mar (Parkin office), project managers; Rainer Goeller, Gaston Korulis, project architects; Kent Duffy, Michael Guran, Uri Shetrit, Steve Kersey, Gary Hoyt, Hazel Wong, Deborah Fennick, design team Consultants: Parkin/Halsall (structural); H. H. Angus & Associates, Ltd.



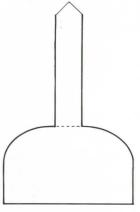
displaying traditional works (photos opposite). The curators of contemporary art, however, agreed only reluctantly to introduce even a limited degree of natural illumination to their collections (photos this page). As soon as he knew that the museum was to be two stories high, Safdie began working with lighting consultant Paul Marantz to research ways to bring controlled daylight through the upper gallery level downward to the main gallery level. Unlike conventional skylight and laylight combinations, which use more glass surface than the floor areas of the rooms they illuminate, Safdie's system limits skylights to a width of six feet, owing to Ottawa's cold climate. Safdie and Marantz keyed these openings to six-footwide shafts lined with mirrored acetate, extending from the skylights through the upper floors to the lower-floor ceilings. At first, Safdie recalls, the proposed two-story light-shaft system was greeted with skepticism. "The people with the slide rules accused us of wasting precious square feet of floor area in the pursuit of an idea that wouldn't work. They all warned that light wouldn't carry more than 25 feet down." Even after a model was built and successfully tested (opposite bottom right), the clients announced that they were not going to build a lighting system based on a model. Safdie and his consultants finally won their case by creating a full-size mockup with the mirrored acetate in place. "We refined all our details in that mockup," notes Safdie. "In fact, I don't know how to do that without a full-size mockup. It also helps us with the contractors: you can hold them to it. Just as important, though, it brings up the unforeseen.'

The curators found controlled daylight desirable in the rooms

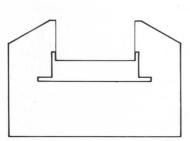
(mechanical); The ECE Group, Ltd. (electrical and audio-visual); Jules Fisher & Paul Marantz, Inc. (lighting); Cornelia Hahn Oberlander (landscape); Gary Banks (specifications); McRostie, Genest & Middlemiss (geotechnical); Valcoustics Canada Ltd. (acoustical); Tudhope Associates, Inc. (graphics); Rolf Jensen & Associates, Inc. (fire protection) **Construction manager:** Ellis-Don Ltd.








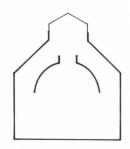
CANADIAN ART GALLERY



CONTEMPORARY ART GALLERY



EUROPEAN AND AMERICAN ART GALLERY



CANADIAN ART GALLERY



## A flexible approach to fire-code compliance

### By Clifford S. Harvey

It is possible to design any building or other large project with nearly total control over your own creative process, and at the same time meet the intent of any nationally recognized building, fire, or life-safety codes. Sound too good to be true? In Boulder, Colorado, we have found that this seemingly unattainable goal can be met in virtually every case when designers, architects, developers, planners, building officials, and fire marshals get together and agree to abide by the Measurement of Building Fire Safety concept, which has been in active use in Boulder for eight years. The key to this cooperation is equivalency, a principle that the nationally recognized codes allow wherever it is accepted by authorities with local jurisdiction.

#### The equivalency process

Codes were not originally written to be flexible. They established design conventions and expected buildings to be built in the manner specified. Today, however, all codes have an equivalency section which generally states that nothing in the code is intended to prevent the use of any system, device, or method equivalent or superior in quality, effectiveness, or safety to those prescribed by the code. The only stipulation is that technical documentation be submitted to the Authority Having Jurisdiction (AHJ) over that code, and that the AHJ approve of that alternative method.

Additionally, some codes say that requirements for existing buildings may be altered as long as the alteration will ensure as nearly equivalent safety to the

Clifford S. Harvey is the chief fire marshal for the city of Boulder, Colorado, and has been the principal of his own fire-protection and -prevention consulting firm.

occupants as practical. Clearly, it is up to the AHJ to determine this, but architects and designers can assist the process by knowing how to make necessary evaluations of the alternative they are trying to get approved. For example, you might like to design a building with lots of plate glass walls in the corridors, whereas the code requires wire glass. Or perhaps you would want approval for a large, open atrium or flowing, open stairways which the code will not allow. Recognizing that the code has reasons for not allowing these configurations, you need only understand the intent of the code in these instances, and provide some alternative to ensure equivalency with that intent.

If, for example, you propose an automatic sprinkler system to control a fire where the code does not require one, instead of the rated walls or other enclosures required by the codes, your substitution should be allowed. Once you have gained a firm understanding of the various aspects of fire, its growth and control, it will be easy to determine what alternatives are indeed equivalent, and you will be able to present them to the AHJ in a precise, intelligent manner.

It is important to mention the negotiations that must go hand in hand with the use of the Measurement concept. Part of this interchange, perhaps the most important part, is educating your local code officials in the application of the Measurement concept after they have been exposed to its various elements. The utility of this concept is not "cut and dried"; it takes ongoing practice, and it must be finetuned on every project because Equivalency is the key to maintaining design freedom while complying with fire codes. Clifford S. Harvey explains how to demonstrate graphically the safety equivalence of a building with the Measurement of Building Safety concept he has developed.

every project is different.

All building, fire, and lifesafety codes have one specific goal in mind: limiting the spread of a fire in a building to some level where the fire department can fight it successfully. This critical level is usually expressed as some maximum square footage, or occupant load based on square footage. Stated differently, the fire has to be limited to a specific area. As long as the method used accomplishes this end, it can be considered equivalent to the prescriptive sections of the codes, and should be allowed.

Any fire will go out in one or more of only three ways. First, it might go out by itself, a probability that can be presented in graphic form using something called an "I-curve" (see page 131). Second, if the fire continues to grow and does not go out by itself, it might be extinguished by automatic means (automatic sprinklers). The probability of sprinkler-system fire control can also be presented graphically, in the form of an "A-curve" (page 132). Finally, if the fire has not gone out by itself, and the sprinkler system (if present) has not extinguished it, then manual attack (the fire department) enters the picture and adds its probability of success, plotted as the "M-curve" (page 133).

Because all three of these probabilities are working at the same time, they can be combined into a cumulative limit-of-flame spread, referred to as the "L-curve" (page 134). Remember that as long as the fire has a high probability of being terminated within certain allowable floor areas, it meets the criteria the codes have established. Applying the concept referred to above, one is able not only to graph the potential success of code requirements, but also to graph

any alternatives that the designer might find desirable. When comparing the two, if the alternative is at least as strong as the code requirement, the AHJ should have no reason not to accept it.

### Self extinguishment: the I–Value

All fires go out sooner or later. But we are really most concerned with terminating the fire shortly after ignition, or as soon as possible after "established burning." Established burning is generally considered to be a flame 10 in. high-once this level of burning has been reached, it is highly probable the fire will continue to grow. If the fire is not interrupted soon after established burning occurs, the fire will reach the ceiling and progress very rapidly throughout the room where it originated. When only the I-value is considered, this "ceiling phenomenon" will happen every time, regardless o the size of the room of origin.

The fire growth hazard in a room is the natural combustion characteristic of the fuel in the space. The ease with which a fir can develop or terminate within space depends on the type and arrangement of the fuel in the room, the air supply to and in t room, and the configuration of the space itself. Configuration takes into account ceiling heigh room shape and volume, and ho well the space is insulated.

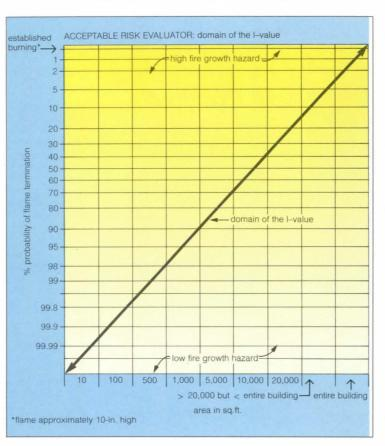
In order to create a strong I-value, the amount, type, and configuration of the fuel in the room must be carefully monitored. "Fuel packs" anything that will burn obviously must be kept away When a graph is created for the "domain of the I-value," which represents an I-value for any specific space, that domain might be found anywhere over the entire spectrum of the graph. When the area being evaluated has a high fire-growth hazard the I-value will be found at the top of the graph, while a lowhazard area will be found toward the left side and bottom of the graph. Notice that the chart allows the user to illustrate a specific probability of success (flame termination) at some predetermined area, represented in square feet.

from other fuel packs, so that when one ignites the others will not.

The lower the ceiling, the nigher the probability that a small fire will grow into a big one. Once a fire begins to spread out across a ceiling, all the other fuel packs will be preheated and, very quickly, begin to burn on heir own. If the room of fire origin is tightly built and well nsulated, and the doors and windows are tightly shut during he fire event, the fire may run out of oxygen before it gets very arge. The fire will therefore probably not advance to a langerous level, and can ensure high probability of flame ermination, and provide a high -value.

Fire growth potential is lesigned into the room, either consciously or unconsciously. Paying attention to a few basic principles can reduce that hazard vithin any room. For example, mall fires self-terminate more eadily and easily than do large ires. When designing a space, ttempt to select materials that ncourage small, slow fire evelopment and spread, and rrange possible fuel in a pattern nat will also serve as a etardant.

Wherever you can, interrupt ie continuity of fuel in the pace. This can be accomplished y using noncombustible ements, such as metal cabinets, separate combustible urnishings. Or, simply provide me space between the fuel icks. Any fire in the space of igin will then have a greater ndency to stay small, and will more likely to self-terminate. any event, avoid large fuel cks, as they act as continuous el, allowing fire to spread by ect flame contact alone. Seek out energy-absorbing ther than energy-generating terials when deciding on erior finishes and furnishings.



(Remember that furnishings also include any goods the occupants put into the room.) This might mean specifying concrete or decorative brick walls, or gypsum-board walls, instead of wood or nonrated paneling. It might also mean metal furniture rather than wood or (worse yet, much worse) plastic. If it becomes necessary to use energy-generating materials for esthetics or livability, be certain to place them in such a way that it will be as difficult as possible for a fire in one to spread to the next. Probably the two most significant factors affecting fire spread are the wall coverings and the ceilings. You should avoid any combustible material in both parts of the enclosure if you are to obtain anything close to an effective I-curve.

Do not despair if, by this time, you are convinced that the I-curve is impossible to generate with any degree of lasting integrity. There are so many variables to generating an accurate I-curve that such a graph will, at best, represent only a very rough estimate. You will see later on that other curves must be strengthened to compensate for the relative impossibility of ensuring an acceptable I-curve.

The uninitiated continually tell me that their building is "noncombustible," and therefore will not burn. This statement, taken alone, is true. Most large buildings today are built of materials that are indeed noncombustible, and few of these buildings will collapse during the fire. It is the contents that burn. A fire some years back in São Paulo, Brazil, demonstrated this quite clearly. Everything in the 32-story building was destroyed, even though the structure itself remained intact. Cleaned out and refurbished, the building stands today.

### Going out automatically the A-curve

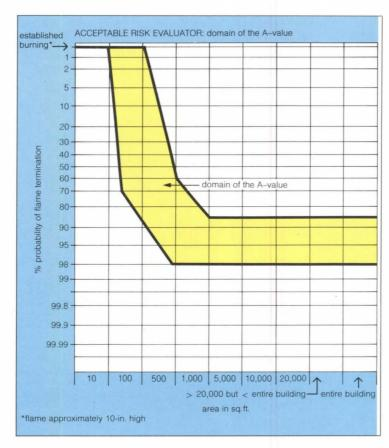
If a fire has not already gone out on its own, and established burning (a 10-in. flame) has grown to a fire about 5 to 6 ft tall, the next thing that comes into action, assuming it is present, is the sprinkler system in the room. As noted above, that system's probability of success can be shown as an "A-curve." Before we discuss A-curves, however, it is important to understand some basics about sprinkler systems in general.

Sprinkler systems are designed to stop a fire from reaching the ceiling of a space. Although this was probably an unconscious effort on the part of the designers, it is a fact, and one that has a *very* positive effect on the life-safety levels of the building.

Sprinkler systems have an inherent reluctance to go off at all. In a room with a normal ceiling height, say 8 to 10 ft, a sprinkler system will activate when a fire in that space is about 5 to 6 ft tall. A smaller fire would present an opportunity for the occupant of the room to extinguish the fire himself.

Automatic sprinkler systems are the most effective method of controlling fire. They are over 90-percent effective at controlling or extinguishing the fire before the fire department arrives—and those statistics are even better (somewhere over 95 percent) in countries such as Australia where all sprinkler discharges are required by law to be reported.

More importantly, there has never been a multiple loss of life caused by fire in a building provided with a complete sprinkler system that was properly designed, properly When the A-value is charted, nothing happens for the first 10 to 100 sq ft. This is because a sprinkler head takes a certain amount of time to open, and during that time there is no probability of success. Notice also however, that when the sprinkler system does react, that reaction results in an extremely high probability of flame termination, at or below the 500-sq-ft level.



installed, and in service at the time the fire occurred. There is no other form of fire "protection" that can boast a record nearly as good as that, especially when the allowance for flexibility of design is also considered.

Since automatic extinguishment can be accomplished most efficiently within the room of fire origin, sprinklers have proven extremely effective in controlling the fire in compartmentalized buildings. In much larger, unseparated spaces, the sprinkler system is imperative in keeping a fire from becoming completely unmanageable by the fire department. For these reasons, and others discussed below, the use of voluntarily installed sprinkler systems and trade-offs is becoming increasingly acceptable for proper building protection.

In order to create a strong A-curve, a sprinkler system must do several things. The system must be geared specifically to the space it is protecting, to ensure that water will, in fact, reach and discharge from the sprinkler heads. Equally important, the system must be designed for the hazard it is to protect. A sprinkler system originally designed to protect a low-hazard space will have a very low probability of success if that space now stores flammable liquids or other highly flammable material. The architect needs to consider this variable not only when a building is first being designed and built, but also when major renovation takes place for a new tenant.

Even with convincing statistics relative to the success of sprinkler systems, some designers are reluctant to install them. Their concerns usually focus on appearance, fear of water damage, and anxiety over accidental operation of the system.

The appearance of sprinkler heads has improved substantially over the past few years, mostly in an attempt to overcome designers' esthetic reservations. Fear of water damage almost always arises from a misunderstanding of how a sprinkler system actually works; in fact, only the head or heads nearest the fire actually discharge water. When one compares the water discharged from one or two heads, to the water discharged by fire department hose lines, the former is clearly less damaging. Unnecessary discharge of a system head "just going off" happens so rarely that its discussion is unwarranted; that sort of discharge usually results from a weeping head, which can be recognized by building maintenance staff and quickly repaired. In our experience, when the

cost of a sprinkler system is coupled with the cost savings from trade-offs which are allowed in sprinklered buildings, it can actually result in a net saving in the total cost of the building. Also, many times insurance companies will quote lower premiums for sprinklered buildings than for nonsprinklered buildings, resulting in a substantial cost saving over the life of the building.

When sprinkler systems do fail, it is usually due to a control valve being closed, or a change in the configuration of the space served or in the type of fuel being protected. The former problem can be addressed simply by chaining the valves open and having both tamper and flow switches monitored by an approved central receiving station; and the latter by always being aware of what the system was designed to protect.

### Additional benefits of sprinkler systems

A sprinkler system is by far the strongest component of the building's entire fire-safety system, and sprinklers' proven success has made them generally accepted in lieu of many code requirements, allowing the designer much greater flexibility.

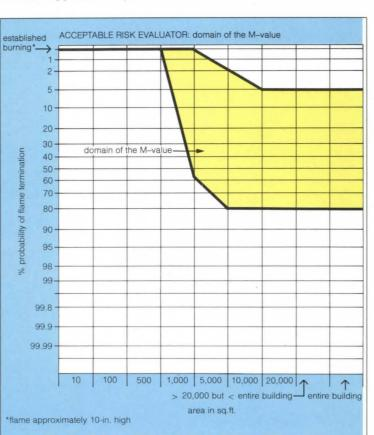
Sprinkler systems are also less easily compromised than most building code requirements. Once a sprinkler system has been properly designed, installed, and inspected, and once steps are taken to ensure that the system will always be in service, it really doesn't matter whether provisions of the building code are met. An A-curve is much stronger than even the most stringent building code for building occupant safety. The fact that it takes about two seconds of unconscious effort to prop open a required fire door with a wedge, thereby eliminating the function that door was intended to perform, illustrates my point. The larger the building, the lower the probability that it meets the building code, even immediately after it has received its final inspection. Even small plumbing access holes left open in a rated wall destroy that rating, which therefore allows a false sense o security. Sprinkler systems, on the other hand, are usually out of sight and out of mind, and an hence much less easily disabled

### The role of the fire departmen the M-Curve

The fire department's effect on the fire (the M-curve or value, page 133) is the last factor to consider when generating the L-curve. Having been a membe of the fire service for 20 years, recognize perhaps more than most how hard the firefighters of this country wor to do their jobs as well as is When the M-value is applied in graphic form, a relatively long delay precedes any effective action by the fire department. This is because it takes a fair amount of time, under the best of conditions, before the proper extinguishing agent (usually water) is applied, therefore beginning the effect of the manual attack. A comparison of this chart to the one on page 131 shows that the M-value really represents a medium-tohigh fire growth hazard; i.e., of limited fire-suppression value, especially for the costs involved.

umanly possible. That is the ey to the strength of the I-value: firefighters are only uman, and they are able to do nly so much to extinguish a re. I don't make many friends the fire service by saying this, ut this method of flame ermination is by far the least ffective. When one considers all ne aspects of the manual uppression effort which must ork in order for it to succeed, it a small wonder that epartments around the country o as well as they do. The best re department in the world, egardless of its level of edication, is capable of xtinguishing a maximum of bout 5,000 sq ft of structure re. As you read this, you may e thinking of a large fire eported on the nightly news, a laze that the fire department eemed to put out, and that far xceeded 5,000 sq ft. Not true. he actual event saw the fire epartment protecting a barrier · series of barriers long enough r the fire to consume most of e fuel contained within, after hich the fire department wet wn the remaining fuel with the sources it had. It therefore oked as though the firefighters tinguished the fire, when they ally only helped it go out by elf. All manual suppression es is hold the fire to some size tated by construction or nfiguration.

In evaluating this human bect of fire control, one must sider three crucial phases. st, someone must notify the department. For this to ppen, the fire must be ected in some manner, a ision must be made to contact fire department, and then ed upon, and department sonnel must receive the



message accurately when they are notified. Think of all that can go wrong with just this one small subsystem of manual firefighting! There may be no one around to discover the fire. If there is, he may decide to try and fight the fire instead of first reporting it. He may decide to report it, only to find that the phones are down, or he cannot find one. He may get a line to the fire department, only to find he is too excited to give an accurate description of what is wrong and where it is.

Assuming the fire department has been notified adequately enough to respond to the fire, there are variable probabilities of success associated with getting to the scene of the fire: time of day (for traffic purposes), day of the week, weather conditions, etc. The "response time" of the fire department and its status as a volunteer or paid force both affect the M-value. Finally, given that the squad arrives at the fire, it still has to lay out hose lines, find the room (or rooms) of fire involvement, stretch those hose lines to those rooms, and apply the proper amount of water to extinguish the fire.

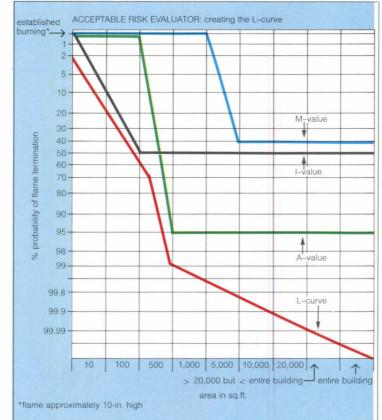
When evaluating the entire fire-protection system of a community, it is interesting to note that the very subsystem that we have seen to be the weakest is also, by far, the most expensive to provide and maintain. To keep personnel and equipment available for even small communities costs millions of dollars each year, whether or not they ever fight a fire. It is becoming clear that the costs of providing manual fire protection to a community cannot be allowed to increase year after year. In fact, many communities have actually had to reduce the amount of funding they allow their fire departments, but they have not increased other areas of fire protection to make up for

that reduction. This means that those communities believe they still have the same levels of fire protection when, in fact, they do not. This fact alone should be enough to convince local governments to allow alternatives to the codes. With the recognition that: 1) the I-value is fragile and generally impossible to predict for any period of time; 2) the M-value is, due to its large number of subsystems, very weak and of limited value; 3) strict adherence to the adopted building code is unlikely; and, 4) the A-value, when present, is by far the strongest of all, the authority having jurisdiction who is seriously concerned with overall fire and life safety has no real choice but to determine how best to protect his community through equivalency utilizing the A-value.

### Putting it all together the L-curve

We have discussed the three elements of a building (or any space) evaluation. These three elements-the I-, A-, and Mvalues-all work together to give some measurable probability of successful flame termination. Given that a fire has some small probability of going out by itself, and that automatic sprinklers are attacking the fire, and manual suppression is attacking the same fire, all these strengths and weaknesses can be combined mathematically to create a graph that shows the cumulative limit of flame spread, an L-curve (page 134).

Keep in mind that the requirements of an adopted building code can also be graphed to show its acceptable levels of flame spread. The building code graph can be compared to your L-curve and, as long as the L-curve, which is generated by alternatives, is equal to or greater in safety When the I-, A-, and M-values are combined, and the L-curve is generated, the L-curve is always more effective than the other three, because more than one of the values is working to make the fire go out. This specific L-curve reads as follows: Given established burning, this fire has a 70-percent chance of being extinguished at about 300 sq ft in size. Should it not be extinguished at that point, it has about a 99-percent chance of being extinguished at just under 500 sq ft, and so on. Conclusion: this is a relatively safe space.



than the "code-generated" graph, that requested alternative is at least equivalent to the code, and should be allowed.

In theory, adoption of this philosophy would permit virtually unlimited flexibility in the design process, and would allow architects and owners to determine their own equivalency. All they would have to show the authorities would be the graphs created by the adopted code and the graphs generated by evaluating the various alternatives. As long as the alternatives were at least as strong as the code, the authorities could give an approval.

The process works, and has been used in my jurisdiction and other communities around this area to create a harmonious working relationship between the city and the developers, as well as slowly building a city that is actually safer than the nationally recognized, locally adopted codes would require. Further, the projects built using this concept are usually less expensive than those built strictly to code.

### Considering trade-offs with equivalency: the key to L-curve success

With all the codes architects are asked to meet, it is increasingly difficult to meet them all. It is clearly in everyone's best interest to begin looking at all new and existing buildings as systems, and to address their use and protection using a systems approach. In essence, what you create by doing this is a city where not one building meets all the codes, but every building meets the intent of all those codes. No building would meet the same identical requirements of any other building in that city, but all would meet the intent! I believe that, regardless of whether or

not your AHJ buys into this concept at this time, the evaluation process described in this article will be put into place throughout this country anyway, because we as a society simply cannot afford to continue paying the costs of building strictly to code.

What sorts of trade-offs are allowed when a person agrees to provide a sprinkler system that is not required by code? Certainly the most widely accepted trade-off is a reduction in rated separations. Most jurisdictions will allow at least one hour of required separation to be eliminated, while others allow even more. Where a onehour rated wall is required, that wall may be traded off, and be nonrated. Wire glass no longer becomes necessary, and plate glass may be substituted. Other trade-offs include lifting requirements that stairways and other vertical openings be enclosed, sometimes within any

five floor levels. Reductions in the severity of interior finish requirements are already seen written into the codes, when buildings are sprinklered throughout. Openings on property lines, where none are allowed, are also seen more often these days. Some jurisdictions even allow conduit to be eliminated in certain occupancies and sizes of buildings, when the building is provided throughout with a complete sprinkler system. This one alone goes a long way toward paying for the sprinkler system.

What is, or might be, allowed to be traded off in a building that is also required to be sprinklered? Those who have seen the L-curve concept work still allow many of those tradeoffs, even though the system is required. They do so because the sprinkler system will, statistically, limit the size of the fire to a manageable range. By providing a well-designed,

properly installed and monitored system, those other requirements are simply not necessary, even though they are written into the code. This is what I mean when I urge cities to begin looking at all building projects as systems, instead of structures that must be built to minimally acceptable national standards. By evaluating the relative strengths and weaknesses of all code requirements (that is, assigning each some sort of relative numerical value), authorities could require projected buildings to meet some total numerical value. Clearly the value would be heavily dependent on a strong A-value but, given that, all the other values would be easy to meet, even with greatly increased design flexibility allowances.

### What the future must hold: development review teams and beyond

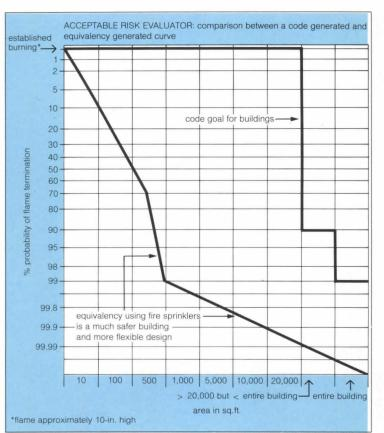
How can you begin to implement a review process such as this? The most important first step would be to include a member of your local fire department on your design team for specific projects, and get his input from the very beginning. Clearly that person should be at a level when his input can be counted on for acceptance. This person's contribution can be invaluable a this early stage, not only in pointing out concerns that the fire department might have, but also in suggesting alternatives within the design which may be more attractive to you, the designer.

Approximately every two weeks, sit down as a team with that member of the fire department, and be sure to include a responsible member of the building department as wel preferably the chief building official. Discuss your coming projects with them. With this The code-generated curve allows an unseparated area of as much as 20,000-sq-ft before an area separation wall needs to be built. The long vertical line represents that barrier. The curve indicates that, if the building is built to code, no probability of success is necessary prior to the first 20,000 sq ft—a dismal approach. The other curve represents not only a much safer building, but one that can reflect much greater flexibility in the design process.

simple process, you will be amazed at how much more cooperation you receive from them in the overall acceptance of your project. And if alternatives are discussed and agreed to at this early stage of development, think how many thousands of dollars might be saved.

See if the following sounds familiar. Most communities afford their architects and developers almost no time for consultation and review until the nitial set of building plans is submitted. At that time, each lepartment gets to go over those lans, and make any necessary omments, suggestions, dditions, deletions, or changes. Iany creative design features ave been erased, replaced with ode requirements and estrictions. The architect isn't appy and the members of the ty organization who reviewed is plans aren't happy either, ecause they had to spend time hanging plans to meet their pecific codes, codes they feel e designer should already now! How can this interchange e friendlier, less adversarial, nd more productive? One ssibility follows.

About five years ago, the city Boulder noticed a marked lack coordination not only between chitects and developers and the rious city departments, but o among the city departments emselves. A committee was med of representatives from city departments with a say in velopments proposed in ulder. It was called the velopment Review Committee RC), and its success was given priority by both the city nager and the city council. he DRC meets every week to ilitate scheduling. presentatives from over a en city departments attend. fire, building, water and te water utilities. sportation, real estate and



open space, city attorney, parks and recreation, public service, telephone and cable TV utilities, and the planning departments all send representatives. After a two-week period within which to review individual or series of plans, the entire team sits down to discuss each one. It is at this point that inconsistencies in the various codes surface and are ironed out.

The planning director or his designee often takes the position of devil's advocate, attempting to weed out supposed code requirements that might actually be nothing more than desires of a specific department, instead of genuine code requirements.

When this elimination is completed, any remaining conflicts are taken to the city manager for review and determination of policy. This is all done before the applicant has seen any response, so the city can present a clear, concise plan for approaching the specific project. The applicant is then given a specific period of time in which to respond to the concerns expressed in the city's report, and to make necessary changes. When that has been done, the proposed design is sent to the planning board for review and, ultimately, it is hoped, approval.

#### A final thought

I believe the next logical step in revising code policies is for cities to adopt a minimum value for acceptance, rather than minimum codes that need to be met. The decision process for such a review would have to start with assigning values to the concerns of both the fire and building departments. The applicant for a project would answer a series of questions-every possible answer having had a value assigned to it by the community's governing body. The system would be constructed numerically to weed out those projects that do not meet the intent of the code through some form of equivalency, but would still allow the virtually unlimited flexibility I have referred to above. At some time in the future, all departments would supply their input through their own lists of questions, all of which had been assigned values.

I believe that the L-curve concept is the beginning of a total review process, and that sometime, perhaps even within the next 10 years, a computer program allowing even greater sophistication will become a reality. Boulder has already generated such a program where fire department issues are concerned, and we feel comfortable with its operation. There is no reason why the same sort of program could not be developed with other city departments in mind, and make the construction of any community a safe, flexible, and enjoyable process.



### Before you look at another insulated door, just look at one of the places Tri-Core has insulat

The Eagle River, Alaska, Municipal Building has to work in extremes that can range fifty degrees on either side of freezing.

That's why you see Raynor Tri-Core doors on it. Every Raynor Tri-Core comes with a unique, three-inch thick insulated core of polystyrene that retains its insulating properties over time. A patented mechanically interlocked thermal break for maximum thermal performance. And perimeter seals to reduce air infiltration. It's as close as you can come to keeping weather just like Spring on the inside. No matter v the weather is like on the outside.

For free design manual, call 1-800-545-045 look in the Yellow Pages under "Doors".

### **RAYNOR GARAGE DOOI**

which hage, massachusetts 02138

Telephone 617 492-4000 Telex 951650

Make it or break it

When it comes to outdoor seating, a lot of different manufacturers make it. And a lot of use usually breaks it. However, that's not the case with Kroin Garden and Park Furniture.

This collection of chairs, tables, bench seating and lounges is built to last. Through weather and heavy traffic abuse, it holds up and stands up to any extreme. Because no one makes seating with the kind of heavy tubular steel and fused synthetic coating that we do. And it's appropriate for just about any site you can think of; from indoor malls, to outdoor plazas, to hotels and restaurants.

So, remember Kroin Garden and Park Furniture. It's the outdoor seating that could make or break the success of your next site.

Circle 6 on information card.

Seattle, Washington, D.C.




© 1986, Kroin Incorporated

# UMMITVILLE QUARRY. N'T WASTE YOUR MIND ON ANYTHING LESS. 11



4"x 8"x 1/2"

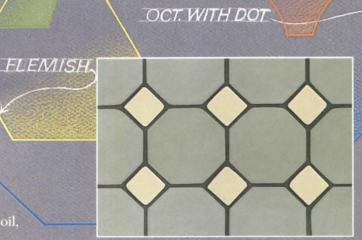
ELORENTINE



LAVINCHY

Summitville Quarry. Don't waste your mind on anything less. Our Quarry has earned its reputation for the way it performs, for the way it's made. For the quality that goes into every Quarry Tile. When we talk about Summitville quality we mean reliability service ear

When we talk about Summitville quality, we mean reliability, service, ease of maintenance, consistency, and durability.
Summitville Quarry quality gives a sense of freedom, a sureness and trust, so you can experi-ment and explore different color combinations and patterns with confidence. Knowing each one resists oil, acid and detergent stains.
Wu can be free with Summitville Quarry, because it doesn't restrict your design possibilities. It doesn't have the limitations of lesser quality quarry tiles. Our 11 standard colors, 9 shapes and all the trim you need gives your inagination the broadest palette of choices available.
Mumitville Quarry is really the tool that will let you build a floor of beauty, grace and certainty.
Find out the complete Summitville Story from your nearest summitville Distributor.
See how Summitville Quarry can improve the outlook of your floor plan. On any level.



VIKING

2

Summitville Summitville Tiles Inc. • Summitville, Ohio 43962

**Glick/Boehm uncovers** normally-hidden appeal of steel joists in new "power" shopping center.

Developer: Lincoln Developers, Inc. Raleigh, N.C. Architect: Glick/Boehm & Assoc, Charleston, S.C. Engineer: T. G. Padgett & Assoc. Charleston, S.C. Structural Fabricator: Palmetto Steel Co. Charleston, S.C.

Steel joists, colorfully painted, will replace the traditional ceiling in North Charleston's new Festival Centre. "Not only will this add interest," said the architect, Gary J. Boehm, A.I.A., "but it will help us achieve the open, gutsy feeling we and the owner want.

A combination strip shopping center and enclosed mall, known more popularly now as a "power center," Festival Centre will initially include 350,000 sq. ft., with 80,000 enclosed. An additional 250,000 is planned.

Eye appeal was a bonus feature. The primary reasons for choosing steel joist construction were typical. It was the most economical way to meet the needs, and the availability of steel joists helped meet occupancy dates - critical in shopping centers.

But it also made possible construction features important to the major "anchor" tenants-wide spans and a minimal number of columns, allowing the "wide-open" feeling the big stores want. In every important way, steel joists "looked good!"

Send the coupon for your copy of New Specifications, Load Tables and Weight Tables and 50 Year Digest.





\$8.50 (\$9.50 outside U.S.).

No. of copies 50 years of Steel Joists. 220 pages of specs and load tables from 1928 to 1978 to help you determine load capacities in existing structures; plus time saving tips \$34.00 (\$44.00 outside U.S.). No. of copies

Total enclosed.

(Remittance with order, please)

Managing Director Steel Joist Institute Chamber A 1205 48th Avenue North Myrtle Beach, SC 29577

UUI

and

Firm Street City

State

Circle 58 on inquiry card

### New products: Frit glass more than decorative

A colored ceramic coating—frit—is used on two surfaces of skylight glazing to create glass that is decorative, diffuses daylight to reduce glare, and directs the sun's rays into the interior in a precisely controlled pattern.

Ceramic-enamel coated frit glass is made by applying a pigmented ground-glass powder to a sheet of float glass. One can flood-coat the powdered frit to produce a solid color, or screen-print it in a standard or custom pattern, such as dots, stripes, or holes. The "painted" glass is then placed in an oven and heated until the glass almost softens. Once the powder melts, it becomes permanently fused to the glass surface. The sheet is then carefully cooled to heat-strengthen the glass. Fritcoated glass must be made in the size to be installed; it cannot be cut after heat strengthening.

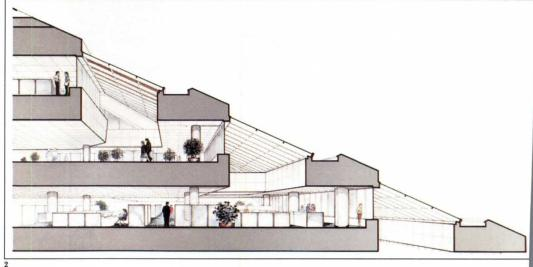
Both the pattern and the color of the frit act to control daylight, glare, and heat transmission through the glass, without affecting the quality of the light. Patterned glass is, therefore, particularly suitable for the sloped glazing of atriums, skylights, and other overhead structures.

Light frit colors, such as white, peach, or pastels, are translucent, and more effective in diffusing and even amplifying usable daylight, according to Peter McQuillin, product manager for commercial products of PPG Industries' Glass Group. Dark colored or black frit is better at reducing glare, and cannot be read as easily from the interior, producing a clearer view out. Of course, the total amount of frit, and its spacing in relation to the clear areas, also affects the amount of light transmitted.

For example, architects Murphy/Jahn used frit glass extensively for the United Airlines Terminal at O'Hare International Airport, in Chicago. There, a white frit applied in a grid pattern diffuses daylight from the westfacing vaulted concourse, and creates a sense of enclosure at night when the frit reflects light from interior sources [RECORD, November 1987, pages 148-154].

The WBDC Group of Grand Rapids, architects for the Steelcase Corporate Development Center in Gaines Township,



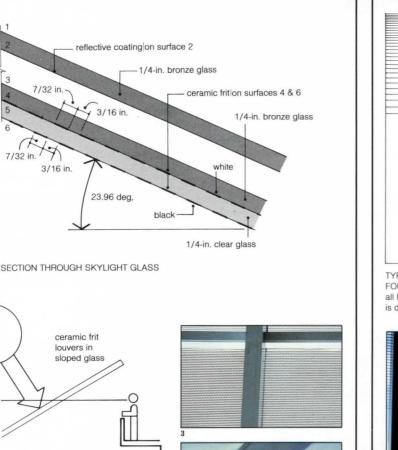


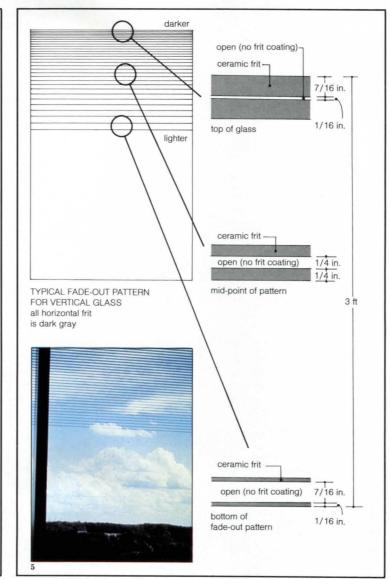
Michigan, had to work with a fasttrack program that included a number of seemingly contradictory requirements: a light-filled and airy space that would take maximum advantage of the views of the surrounding Michigan countryside, as well as a comfortable, low-glare environment for the designers working at light-sensitive CAD workstation CRT screens. The building itself, a 7-story, 500-ft-sqpyramid, has 31 skylights with a total of 50,000 sq ft of glass (1). The interior is a series of setback mezzanines, with each ascending level containing open-plan drafting stations lit directly by overhead

sloped skylights. (elevation, 2). And the client did not want any mechanical screening devices used to control sunlight, or obscure the clean lines of the building from the outside. (Months before occupancy, the dramatic shape of the Center has already made it a landmark for airplane passengers into and out of the nearby Grand Rapids airport.) Consequently, Donald J. Koster, AIA, designer of the building for WBDC, had to focus on glass detailing. His elegant solution: horizontal lines of ceramic frit (Patternlite Glass from PPG Industries) alternating on two surfaces of the inboard, laminated glass light.

Koster started with a handmade mockup, using masking ta on small glass panes placed at t 23.96-deg angle of the skylights be. Analysis of solar azimuths throughout the year on the southern-facing half of the building determined that the fri louvers should be positioned to most effective against the most severe sun load: overhead on th 21st of June. At that time, dire rays of the sun are completely blocked by the 7/32-in.-wide line of frit. The width of the frit lin was the most important factor determining the shading effect, with the bending of light throu the glass taken into account. T

Black frit on surface 6 is staggered with white frit on surface 4, each 7/16-in.-wide line separated by a 3/16-in. clear space. The frit-glass lights (one bronze-tinted, one clear) are then laminated into a 9/16in.-thick sandwich. Dark gray frit was used as an integral solar shade to screen low-angle sunlight on the clear glass of the vertical windows surrounding the terraces. For more information, circle item numbers on Reader Service Card





d-crafted mockup was then one in paint, and tracked ugh CAD studies to confirm degree of sun control possible various combinations of lines spaces. After the frit solution approved by Steelcase, PPG e up full-scale production ples of the glass, with icular attention to the precise llel alignment of the frit to ent a moiré effect.

the building is sited 15 deg ue north, the lower angles of arly morning and evening vould be difficult to block ely. Therefore, the white frit on the top horizontal tier of skylight were replaced by a white laminating interlayer between the two panes of the inboard glass light. A coppertoned reflective coating was specified on the inboard surface of the single-pane exterior light for additional energy savings, and a uniform exterior appearance.

The precisely spaced lines act as fixed louvers, letting people standing directly opposite (and about 25 ft away from) the sloped skylight see out clearly (photo 4), while appearing as a lightdiffusing surface to workers seated below (photo 3). There is still some "view" through the glass for the CAD-based Steelcase designers, as passing clouds, birds—and airplanes—are seen from below. The low-glare, diffuse light through the skylights does not read as a monolithic, luminous ceiling.

The dual-surface frit is obviously most useful for solar control on sloped glass of over 15 deg, where the different viewing angles can exploit the lookingthrough-the-slot effect of lines placed on two surfaces. But the Steelcase building makes extensive use of vertical glass as well, especially surrounding inset terraces on three levels of each side. There, the Patternlite frit on the upper portion of each window acts as a shading overhang. Dark gray frit is used in horizontal lines 7/16 in. wide at the top, separated by a 1/16-in. space, with the frit lines getting narrower and the spaces getting wider as the pattern fades out in the bottommost patterned section. (Photo, 5, shows a view out through the sun-shaded vertical glass).

An extra benefit of Patternlite frit on sloped glazing: it hides the dirt. Joan F. Blatterman

PPG Industries, Inc., Pittsburgh. Circle 300 on reader service card More products on page 143

# New... SuperProject Software What The Experts Have To Say:

Aerospace: "SuperProject is the best. Earned Value Reporting and Work Breakdown Summarization give me complete project control and the graphics make impressive presentations." Barry Feeley, Technical Manager, Ford Aerospace.

Construction: "The familiar SuperCalc<sup>®</sup> and 1-2-3 menu system makes it really easy to learn and use. It handles multiple projects, networking and flexible report writing. The multiple resource calendars and histograms manage resources very efficiently." **Ted Ritter**, CEO, O'Connor Construction Co.

Data Processing: "The Outliner allows me to quickly sketch critical schedules from the top down. Expert is way ahead of the pack." D.W. Nesper, Regional Consulting Manager, Wang Labs.

The SuperProject<sup>®</sup> Family—Plus, Expert and Expert/2—is the most advanced PC project management software available. The smallest to the largest and most complex projects imaginable are easily handled thanks to its virtual memory management skills.

Newly released SuperProject Expert/2 running under OS/2, gives you true multitasking. For example, this enables you to enter data in the foreground while outputting a report in the background.

And only Computer Associates gives you PC and mainframe project management. Develop your project planning on a PC and then upload to a

mainframe with CA-PLANLINKS<sup>™</sup>. You can then consolidate that project with others via CA-TELLAPLAN<sup>™</sup> and take advantage of its resource pooling and presentation graphics.

#### The SuperProject Series

	SUPERPROJECT		
FEATURES	PLUS	EXPERT	EXPERT/2
PERT, Gantt Diagram w/CPM	Yes	Yes	Yes
Outline/Work Breakdown Chart	Yes	Yes	Yes
Resource Histogram	Yes	Yes	Yes
Resource Leveling	Yes	Yes	Yes
Tasks Per Project (Max)	1,560	1,560	Unlimited
Mainframe Link	Yes	Yes	Yes
Calendars	Yes	Yes	Yes
Export/Import (Partial or All)	Yes1	Yes	Yes
Multi-Project Resource Pooling		Yes	Yes
Built-In Graphics Output		Yes	Yes
Networking		Yes	Yes2
Plotter Support	ALC: NO	Yes	Yes
Malatandatad	2000 200	Contract of the local data	32

<sup>1</sup>Exporting only <sup>2</sup>When LAN Mgr is available For your free demo diskette or more information, call 800-533-2070 (Ad 57310). In Canada: 1-800-663-6904

Computer Associates 1240 McKay Drive, San Jose, CA 95131 © 1988 Computer Associates International, Inc.



SUPER PROJECT EXPERT

- World's leading independent software company.
- Broad range of integrated business and data processing software for mainframe, mid-range and micro computers.
- Worldwide service and support network of more than 70 offices.

Accounting • Spreadsheets • RDBMS • Graphics • Project Management • Resource & Operations Management

Circle 59 on inquiry card

#### New products continued


For more information, circle item numbers on Reader Service Card

. High-density filing systems pacesaver has introduced a line f high-density mobile storage/ ling systems said to provide naximum performance at ninimum cost. The S/2-MA and-crank-operated file, shown ere installed in a Colorado ospital, contains three years of ctive medical files in the same pace used to hold only six nonth's data in standard units. offered in carriage lengths up to 1 ft, the file's supporting T-rails t flush with the floor to prevent ripping, and have tongue-androove splices to distribute heel point loads to the floor venly. Spacesaver Corp., Fort tkinson, Wis.

fircle 301 on reader service card . Seismic-activated gas shut-off he Quake Master valve, in sizes or both residential and ommercial natural gas and LP ervice, is said to minimize the otential for fire and explosion om broken and leaking gas nes due to major earthquakes. istalled where the gas line iters the structure, the gravityperated valve is just sensitive nough to activate at the udder of a major earthquake. ien a machined stainless steel Ill is tripped inside the valve, opping into the line to mpletely block the incoming s supply. Once the hazard has ssed, a reset plunger or key readed into the valve body shes the seated ball from the e and repositions it on the lve race. The seismic valve ceeds UL, Los Angeles, and lifornia State Architect ndards for this type of device. ake Master, Anaheim, Calif. cle 302 on reader service card Contract chair

de of solid beech or ash, John s's Atlantis Chair may be ered in a number of natural of finishes, as well as white, s, or black paint. John Boos, ngham, Ill.

:le 303 on reader service card



#### 4. Wood/laminate office

The freestanding Stratum Desk System uses bridges, display shelves, and cabinets, such as this credenza-mounted unit, to provide the flexibility and vertical storage space of panelhung components. GF Office Furniture, Youngstown, Ohio. Circle 304 on reader service card 5. Computerized shade control PC-based software can position motorized roll-type window shades, awnings, louvers, and blinds in response to real-time solar angles and intensity. Automatic adjustment of these sun-control devices is said to reduce glare and heat gain, and improve the building's esthetics. Tait Solar Co., Tempe, Ariz. Circle 305 on reader service card 6. Classical clock Architect Michael Graves describes the design of his mantel clock, made of ebonized wood and maple veneer by Alessi, as incorporating

proportional divisions which can be seen as both allegorical and miniaturized versions of a larger architecture: the clock as cabinet, the clock as architecture, and finally, the clock as clock. The Markuse Corp., Woburn, Mass. Circle 306 on reader service card 7. Surfacing materials A new laminate profile intended for larger spaces and trim, Large Half Rounds from the **Contours Collection include** laminates in gray and black, a natural unfinished wood suitable for staining, and Pewter, a matte-finish metallic. Nevamar Corp., Odenton, Md. Circle 307 on reader service card More products on page 157

Architectural Record October 1988 143

# *It only looks like a pen plotter.*

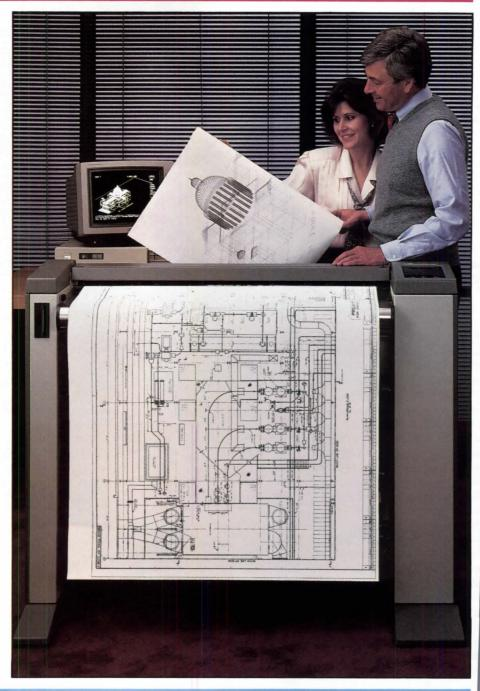
But look again. It emulates pen plotters, reading popular 906/907 and HPGL data formats. It comes in pen plotter widths – 24 and 36 inches. And you can use it with your favorite CAD packages, such as AutoCAD, VersaCAD, or MICRO CADAM.

But the Versatec 8500 series is like no pen plotter made. It is more reliable, because it plots with electrons, not pens. It's faster, plotting D or E size drawings in less than a minute. It can plot an unlimited number of vectors, variable line widths (to ½ inch wide), dashed lines, or text without reducing speed.

A built-in rasterizer and fullpage buffer enable fast output at a constant rate for outstanding quality. Plot an original in fifty seconds. Make copies without retransmitting data. And plot over one hundred drawings without changing paper.

So fast you can share one plotter among several users. So quiet you can run this plotter at your desk. So reliable you can plot unattended at remote sites. This is the revolutionary new 8500 series of electrostatic plotters. Prices start at under \$20,000.

Circle our readers' service number or call toll-free 800/538-6477\* for a free product application brochure.



\*In California, call toll-free 800/341-6060

HPGL is a trademark of Hewlett-Packard. 906/907 is a trademark of CalComp. AutoCAD is a trademark of Autodesk. MICRO CADAM is a trademark of CADAM Inc. VersaCAD is a trademark of Versacad Corporation. Versatec is a trademark of Versatec, Inc. Xerox is a trademark of Xerox Corporation.

Plot data courtesy of Autodesk.



Circle 60 on inquiry card

#### Software reviews for architects

By Steven S. Ross

#### VersaCAD/ Macintosh 1.11

2- to 2.5-D CADD program with bill-of-materials processing or the Macintosh. It offers full le compatibility with VersaCAD or MS-DOS and UNIX systems, nd with DXF and IGES files roduced by other software. The urrent version is not as ersatile as VersaCAD 5.3 for IS-DOS computers, but mprovements are promised. And he choice of a Macintosh rogram, HyperCard, to carry dd-on programs assures that nany third parties will find it asy to create and offer such nhancements. Version 2.0, eleased as we went to press, nhances 3-D capabilities. Vendor: VersaCAD Corp., 2124 Iain St., Huntington Beach, calif. 92648. 714-960-7720. Price: \$1,995. Deeply discounted ite licenses available. Equipment required: Apple facintosh Plus or SE with 1 legabyte of memory, or lacintosh II (highly ecommended) with 2 megabytes. ard disk. HyperCard software vailable free with new acintosh computers). oprocessor, standard in the acintosh II, highly commended. Macintosh Finder 5 or later. Works with acintosh Multifinder (4 egabytes of random-access emory recommended). pports digitizers, but only in ouse mode, not with absolute ritizer coordinates. Supports a de range of printers and tters; can "plot" on a serWriter or ImageWriter.

#### mmary


*nual:* Terrific. The separate d well-done) tutorial manual, ile not aimed at architects, ces users to explore most of

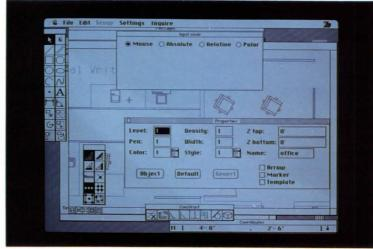
Ross is a prominent uputer consultant and a ular contributor to RECORD.

the drawing tools. Ease of use: Remarkable. Makes excellent use of the Macintosh interface (the software is completely rewritten for the Mac; it is not a DOS adaptation). This version is the first to allow on-screen viewing of symbols from a symbol library (earlier versions, released through the spring of 1988, showed only index numbers on-screen). The standard Macintosh mouse works better than expected; palettes of drawing "tools" can be moved to convenient positions on the screen for easy mouse access. Sometimes, objects are initially drawn in pale yellow, difficult to see on a Macintosh II color monitor. This configuration can be changed. Seasoned Macintosh users may find the technique for defining multipoint objects (click on the point, move the mouse, click at new location) unusual. The norm for the Mac is click-drag-click. The VersaCAD method allows users to redefine settings in the middle of a move-a useful feature. Error-trapping: Good. The Macintosh is a tough taskmaster for software developers, generally leading to more unintentional freezes or crashes than would be expected on an MS-DOS computer. This is especially so when using the new Multifinder on the Macintosh II (the Multifinder allows more than one program to be running at once). VersaCAD proved to be way above average in its stability, however. We were able to crash the system by intentionally doing stupid things such as continually offsetting and placing a plane in an isometric image, over and over. Restarting the Mac from the

restarting the Mac from the initial SETTINGS menu generally worked in such cases. VersaCAD, like its DOS cousin, saves changes to a temporary workfile on disk as each is entered on-screen.

Most of the reviews published about VersaCAD for the





#### Choose the desired symbol from the VersaCAD library with the Mac mouse (right in top photo).

Macintosh since it was released (without HyperCard interface) in February 1988 compare itfavorably-to other Macintosh CADD software. But the true comparison is with mainframe and MS-DOS alternatives. This is especially so because the Macintosh II with color monitor, 4 megabytes of random-access memory, and a 40-megabyte hard disk can cost \$8,000 or more. That's more than twice the price of an MS-DOS or PC-DOS computer based on the 80286 chip-a computer offering about the same on-screen resolution and redrawing speed. VersaCAD helps by selling its Mac version

#### Some of the settings can remain active while other work is being done (bottom).

at about \$1,000 less than most full-featured DOS CADD software.

VersaCAD/Macintosh, nevertheless, offers enough in the way of features, flexibility, and future promise to make it a worthy competitor indeed-in both the DOS and the Macintosh worlds. The VersaCAD/ Macintosh package actually contains two full versions: one for the Macintosh Plus and SE without coprocessor chip, and one for the Mac II and earlier Macs with coprocessor. Running the Plus/SE version may be necessary in a pinch, to show off Continued on page 147

# To keep your root from coming apart, go to pieces.

WARRANTY

Our 15-year, 70 m.p.h. warranty covers all

We'd like to assume something for a minute. You put a roof over your head so you can stay dry. And warm. (Or cool, for those of you in more tropical climates.)

Now, if a roof is going to do all this, it has to be put together with all the right pieces. In all the right places. By all the right people.

Introducing the Stevens Hi-Tuff Plus™ Total Roofing System.

Hi-Tuff Plus is a fullyintegrated roofing system. We started with the membrane itself. (45 mils of white scrim-reinforced Hypalon\*.) We included the most popular

Our color-coordinated fascia has the edge in fighting high winds.

insulations. (100% UL labeled.) The fasteners. (Stainless steel and ceramic coated.) And the

roof-edge fascia. (In a variety of metals and colors.)

And that's not all, folks.

Once we got all the right pieces together, we made sure only the best applicators would be allowed

to put them together. So we picked our most experienced contractors and made them authorized Hi-Tuff Plus

applicators. They, in turn, make sure your roof meets our inspectors tough standards. For at least 15 years.

Corrosion-resistant fasteners. What goes down won't come up.

We'll back it into the

21st century.

O.K., so a 15-year warranty's nothing new in the roofing business. What is new is what it covers.

system components. Our warranty doesn't just cover the membrane. It covers the insulation. The fasteners and plates. The adhesives. The fascia. And the workmanship. In short, every part of the system. Even against winds up to 70 m.p.h. And if, within 15 years, your roof leaks, we'll fix it. Period. Our Sweets brochure can tell you more. Ask for it at 1-800-848-4400, ext. 163.

> All insulation is UL labeled.

© 1988 JPS Elastomerics Corp., Roofing Systems Division, 395 Pleasant Street, Northampton, MA 01060

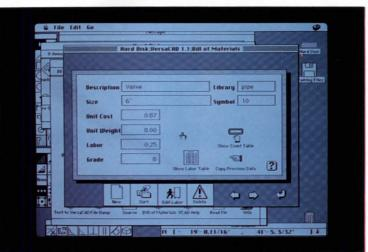
\*Hypalon is a registered trademark of Du Pont.


Circle 61 on inquiry card

The "construct palette" in VersaCAD's Mac version can create parallel lines, cap them in various ways (great for walls), trim unwanted lines, and create lines tangent to existing ones.

design at a remote site or to do ome quick work at home, but no CADD software can be seriously onsidered a professional tool on hese smaller computers. For hat you need the color, speed, and extra memory of the Mac II r upgraded SE. The Macintosh I also allows easy use of the new Apple Multifinder. That, in urn, allows users to keep the HyperCard program running at he same time as VersaCAD. And that, finally, allows users to ccess HyperCard "stacks" ontaining such goodies as a billf-materials processor, superb elp files, and other add-ons sure o come.

Installation is easy. Create a new empty "folder," then copy Il the relevant files (Mac II or Plus/SE versions) into it. The older is roughly equivalent to a OOS subdirectory. But there is ne difference. In DOS, there is "pathmand" that allows ubdirectories to be linked. In he Macintosh world, users have o "open" several folders and ctivate software within them. ne cannot activate a folder com another folder. Thus, when ersaCAD is first activated, it oes looking for HyperCard only the VersaCAD folder, and Ils the user to put a copy of yperCard there-even if it ready exists in another folder a hard disk. The help stack orks well, although it is not ntext-sensitive. That is, the lp software does not "sense" nat is being done on-screen, en give the right "help' tomatically, as does, say, tus 1-2-3. Instead, type in a y word and have the software urch the stack for relevant ormation. Or move through stack by choosing topics in cession of menus that tinually narrow the focus il homing in on what is ght. At the beginning, the cessive menus are best. As program and its terminology earned, key words would bably be faster.





Editing descriptions in the bill-ofmaterials processor is intuitive, due to HyperCard (top). The BOM

In operation, VersaCAD has all the standard drawing tools, and then some. The "tool palette," which is always onscreen when a drawing is started, offers Bezier and spline curves and a "multiline" option that can draw up to 255 parallel lines at once. The "construct palette," which can be switched on and off (with the settings menu), allows the user to create parallel lines, cap them in various ways (great for walls), trim unwanted lines (necessary when one wants to draw lines parallel to an existing one that's snapped to an object), insert fillets and chamfers, and create

#### processor can calculate length of walls, wiring, etc. even if items were not in the library (bottom).

lines tangent to existing ones. Items and groups can be copied, rotated, mirrored, or exploded. The break-up even works with symbols pulled from a library of common objects created by the user.

The construct palette also allows users to break an existing object apart. A quasi 3-D isometric image can be pulled together using the palette's "isometric" tool, modified while an isometric, then "un-isoed" with the modifications still intact. The "constraints palette," which can also be switched on and off, allows users to snap new elements to a grid, spaces

between the grid lines, grid intersections, objects, and so forth. Double-clicking on a palette tool generally opens a dialogue box that allows setting up defaults for each tool. Dialogue boxes often open up when a menu choice is selected as well. Some of the dialogue boxes can be kept open for switching between options. That leads to the downside of not requiring users to wade through a rigid hierarchical menu system to perform a function: moving to the keyboard to change settings or write text in a dialogue box, a user can end up typing what VersaCAD interprets as an entirely different command. One quickly learns to check that a box is active, or simply to click the mouse over the field in the box to be changed.

VersaCAD (like most microcomputer CADD software) is a layer-based system, with 250 separate layers available for, say, putting nonbearing walls on one layer, structural elements on one, electrical systems on another, and so forth.

What is seen on-screen is not necessarily what can get printed or plotted-again, necessary because of the wide range of printers and plotters that can be used with VersaCAD. The onscreen font is a clean Leroy-ish, Hershey-ish character set. There's only one line width on screen as well. The Apple LaserWriter, a Postscript printer, can produce an almost unlimited variety of fonts. however. As with DOS VersaCAD, there's an "undo" option (on the Mac, it is in the Edit menu), and a "crunch" option. Crunch removes all the deletions made on-screen from the file itself. This saves disk space but, of course, no longer can a deletion be undone.

The bill-of-materials processor benefits from the flexibility built into HyperCard (a free-form database program), but suffers *Continued on page 149*  Multiple 3D viewports let you work in up to 16 views at once. Programmable template available for automated architectural design.

- 1. Everything you need. VersaCAD<sup>®</sup> DESIGN integrates 2D drafting, true 3D with color shading on any screen, bill of materials and universal translators. No need to buy extra-cost add-ons.
- 2. Aggressive pricing. VersaCAD value includes affordable site licenses that grow with your company. Quantity discounts. Low-cost upgrades. They stretch your design power, not your budget.
- **3.** Total support. The industry's most respected technical support staff is just a phone call away. You can always get direct help from the experts, no matter what your question.

"Top Value Rating" — Infoworld

- 4. Fast productivity. VersaCAD is consistently ranked the easiest to learn of the full-scale CAD systems. And our CAD programming language works just like BASIC. So you can do it yourself.
- 5. Use all your computers. VersaCAD runs on MS-DOS, Macintosh and UNIX platforms, with complete drawing transfer. Plus proven 2D/3D IGES and DXF translators, all built into the system.

And every VersaCAD system is backed by the strength of Prime Computer, Inc., one of the two largest CAD companies in the world.

Find out why 60,000 users have committed to VersaCAD value. See your authorized dealer today, or call Customer Service at (714) 960-7720.



Versacad Corporation, 2124 Main Street, Huntington Beach, CA 92648 A Company of Prime Computer, Inc.

#### Circle 62 on inquiry card

from HyperCard's current lack of good ways to ensure absolute file integrity. That is, it is easy to inadvertently change "cards" in a HyperCard "stack."

The VersaCAD manual contains good advice in this regard. The BOM works by counting the number of symbols used in a drawing. Thus, the symbols have to be predrawn and entered into a library first. There are any number of libraries, and up to 1,000 symbols per library. Users of the BOM associate a description (including labor costs) with each symbol. The BOM processor then counts the symbols, associates the correct descriptions, and adds everything up. Even the total length of objects, such as piping and shelving, or the lines that make up wall plans can be calculated. The output reports are easy to customize. But beware, not everything on a

trawing is normally a symbol. Version 2.0 supports 3-D visualization—not designing in -D but taking an existing 2-D rawing and extruding it for resentation and visualization urposes. A floor plan, for istance, can be extruded pward along the Z-axis to isualize walls. Once in 3-D, the splay can show isometric, erspective, wire frame, and dden line views with up to four ews on-screen at once. ne capabilities come from haca Software's HOOPS utines. Version 2.0, like rsaCAD 5.3 for the DOS orld, has light-source shading ith up to 256 colors on the Mac . Users can't really change ta, however, while in 3-D. Frue 3-D design capabilities, if y're really needed, can be l if VersaCAD is run in junction with Visual ormation's Dimensions tware. Visual's erpreter/VersaCADlink between the programsromised for this fall at \$295.

#### Draw it again, Sam..., 2.04

An easy-to-use painting and drawing program for the Macintosh. It allows pixel-based art (like those created by a "paint" program) and objects (like those created by CADD software) in the same drawing. This software supports up to 10 drawing layers and eight "QuickDraw" colors. Zooms and screen redraws are very fast. Equipment required: Macintosh 512 Enhanced, Plus, SE, or II with one 3.5-inch drive. Supports color monitor for the Macintosh II. Supports the usual Macintosh printers, such as the ImageWriter dot-matrix and LaserWriter laser printer. Works with MultiFinder. Vendor: Aba Software, Inc., P. O. Box 850, Frazer, Pa. 19355. 800-234-0230. Price: \$150 (Version 2.1, due soon, will cost \$195).

#### Summary

Manual: Good. Well-organized, clearly written, and indexed. As with many Macintosh manuals, installation is so easy that it is not mentioned at all. Simply start up the Macintosh with the Draw it again, Sam . . . disk in the drive. With a hard disk, start with the 3.5-inch drive empty, get the initial Macintosh screen, and slip Sam in. The Sam disk's menu should appear on-screen. Ease of use: Excellent. Despite some minor quirks, such as the inability to precisely specify values for zooming in and out (image magnification doubles or halves each time a zoom option is selected), users can start creating Sam drawings approximately 30 seconds after loading the disk. Error-trapping: Good. The software warns about leaving without saving drawings. There's the standard undo-last-command feature. Contrary to user expectations for the Mac, what

you see is not always what you get. On a standard Postscript printer (and most laser printers for the Mac are), drawing layers obscure one another. The less expensive (and much, much less fast) dot-matrix ImageWriter does, however, produce the printed image that's expected. We managed to crash the program by selecting too many fill patterns for one object, then zooming in the maximum five times (for 32 times original image magnification).

What can Draw it again, Sam... do for you? Well, now that you've made the plunge and bought an expensive Macintosh II CADD system for the office, you may want to do some musing at home, too, on an older and cheaper Mac. Or you've discovered that the super-capable CADD program won't produce nice shading—only crosshatching that can be plotted, but that doesn't suit the style demands of a rendering.

If so, Sam may be for you. The best thing about Sam (and other inexpensive programs that use the Apple Macintosh QuickDraw routines) is speed. Those lines go up on the screen as fast as you can move your mouse. Sam also uses the wide variety of fill patterns available with QuickDraw. There's the ability to try a pattern, then almost instantly change it (by moving to the menu at the bottom of the screen, clicking the pattern display, then selecting a different pattern). Everything happens faster than with similar "paint" programs for IBMcompatible computers.

Sam has some features that seem to have been added with architects in mind, too building unlimited numbers of "libraries" with up to 250 images in each, for instance, or creating a drawing pixel-by-pixel (that is, as a "painted" or "bit-mapped" image), then converting it to "objects" that are easily stored. In short, Sam combines most of the features of a "paint" program like MacPaint, and a "draw" program like MacDraw or MacDraft. And one can work on 10 layers at once—numerous office layouts can be overlaid onto the office plan itself, for instance.

Sam has its own file structure, and can also save images in the PICT format that is to the Macintosh world what DXF is to DOS. You can save each layer in a multilayer drawing separately. That's useful, because changing to the PICT format collapses all the layers into one. Current CADD software for the Macintosh can usually throw off a PICT file for Sam to chew on, but can't always receive one in return. MacDraw and MacPaint exchange files freely back and forth with Sam, however.

The QuickDraw fill patterns are a bit quirky. Fill a wall with a brick-like pattern, for instance, then zoom in. The wall is magnified but the bricks are not! Thus, some experimenting is necessary to get an acceptable rendering.

# PLOT FASTER, LONGER, EASIER!

The JDL 850 GL+ Plotter/Printer makes plotting more productive in every way

#### Plot faster than pen plotters -

The 850 GL+ combines a one megabyte plot buffer with new high speed parallel plotting to produce plot output speeds up to five times faster than a pen plotter. Quick check plots save time and increase your system productivity. And the unrivaled plot speed comes with no loss in quality. You get D and E-size readability at C-size. Mini check sets are easier to handle and save on media costs too.

#### Plot as long as you like -

The 850's new long axis, "free size", plotting lets you plot up to 78 inches long. Or, with the new plot-append feature create unlimited length plots. Ideal for mapping, project management or any design that requires an extra-long plot.

Automatic cut sheet feed and roll feed mean reliable, unattended, continuous plot production. Plot over lunch, plot all night long or plot remote on your network.

#### Plot easier than ever -

The 850 GL+ can be automatically configured to run with many popular CAD and graphics packages. The new,

- Compatible with PCs, Macintosh, workstations, mainframes and LANs
- HP-GL compatibility: 7585, 7580, 7550, 7475
- High speed plot file transmission over serial or parallel ports
- Standard 1.0 MB or optional 2.5 MB plot spool buffer
- Long axis, "free size", plotting
- Continuous, unattended plotting with automatic cut sheet and roll feed
- ♦ AutoShade<sup>™</sup> compatible

simplified menu provides for quick set-up and flexible image control, including enlargement and reduction and a multiple copy selection. The 850's proven technology gives you color hardcopy in 14 colors with crisp consistent lines, without the bother of pens and special media, or the worry of running out of ink or constant pen maintenance. You can plot for weeks without so much as a thought to anything more than changing the paper.

#### Plus added value – 3D rendering and text printing

The 850 GL+ doesn't limit your design or business potential. Full color, 3D rendering compatible with AutoShade<sup>™</sup>, VersaCAD Design<sup>™</sup>, CADkey<sup>™</sup> and others, it can produce over 2000 colors, the only low cost C-size plotter capable of true shaded output.

For your business needs the 850 GL+ quietly delivers letter quality text at 144 cps and draft printing at 360 cps for bills of material, estimating, word processing and spreadsheets. No need to spend money on a separate printer.

Find out why more design professionals are specifying the 850 GL+ as their workstation plotter/printer of choice. Call us for specs, plot samples or a demo.


#### See us at COMDEX Booth 2826



2649 Townsgate Road, Suite 600 Westlake Village, CA 91361

WEST: (805) 495-3451 • EAST: (704) 541-6352

DataCAD drawing courtesy of the Gleason Partnership. HP-GL, AutoShade, VersaCAD, CADkey and Macintosh, are registered trademarks of Hewlett-Packard Co., Autodesk, Inc., VersaCAD Corp., Micro Control Systems, Inc. and Apple Computer Corp. Nationwide service by **ERUNING** 



Project: Grand Hilton Hotel Owner: The Sausman Hotel Group Architect: John Nichols & Associates

General Contractor: Hardin Construction Co. Roofing Contractor: Roth Bros. of Florida Color: Terra Cotta



erra Cotta PAC-CLAD was selected for installation on the Grand Hilton Hotel in Deerfield Beach, Florida. The architect, John Nichols & Associates, responded to the owners desire for use of vivid color and post-modernist form in their design. The roofing panels were roll-formed on-site by Roth Brothers of Florida, Inc.

PAC-CLAD is a full Kynar 500<sup>®</sup> finish ideally suited for use in tropical climates. PAC-CLAD is available with a non-prorated warranty covering finish fade, peeling and chalking. Terra Cotta is one of sixteen standard colors available on steel and aluminum.

For complete information regarding the Petersen product line, please call for specifier's service toll-free, **1-800-PAC-CLAD**.



955 Estes Avenue • Elk Grove Village, IL 60007 • 1-312-228-7150 1-800-PAC-CLAD • FAX: 1-312-956-7968 Other Plant Locations: 8735 Bollman Place • Savage, MD 20763 4295 Hays Drive • Tyler, TX 75703 See our catalog in Sweet's: file numbers 07610/PET, 07715/PET and 10440/CHC.

Circle 64 on inquiry card

### **Product literature**

For more information, circle item numbers on Reader Service Card













Engineered roof system A brochure explains how roof design must consider each building's specific environment, including roof traffic, wind, temperature, and atmospheric contaminants. WatPro Roofing Systems, Manasquan, N. J.

Circle 400 on reader service card

Laminated paneling An 8-page brochure explains the performance benefits, application versatility, and cost economies claimed for Permalam decorative panels, offered in fire-rated and standard forms. American Laminators Assn., Seattle. *Circle 401 on reader service card* 


Hydraulic door closer A bulletin describes how the TS 93 surface-mounted closer's cam and roller mechanism makes door opening easier, with a low-profile housing that blends well with its surroundings. Dorma Door Controls, Inc., Reamstown, Pa. *Circle 402 on reader service card* 

**Pre-finished metal roofing** A 16-page architectural catalog shows how PAC-CLAD roofs and fascias work in a variety of building applications; detail drawings and finish options are included. Petersen Aluminum Corp., Elk Grove Village, Ill. *Circle 403 on reader service card* 

Interior/exterior cladding Flexible Una-Fab honeycomb core panels are described as providing exceptional flatness, flexibility in edge depth, shape, and design, and custom-painted and anodized finishes. Copper Sales, Inc., Minneapolis. *Circle 404 on reader service card* 

CCTV security system A design kit helps the architect select a functional security management/CCTV system, including security hardware, data signals, power needs, and mounting options. Javelin Electronics, Torrance, Calif. *Circle 405 on reader service card* 














Lighting/energy management The PC-based INCOM system is said to be a cost-effective means of controlling both the consumption and peak-demand components of electric power usage. Westinghouse Electric Corp., Pittsburgh. *Circle 406 on reader service card* 

**Built-up sloped roofing systems** Technical brochures introduce aggregate- and smooth-surface asphalt systems designed for roofs with a slope of up to 6 in. per ft. Drawings of each roof type are included. Koppers Co., Inc., Pittsburgh.

Circle 407 on reader service card

#### Site furnishings

A 4-page brochure highlights cast-iron tree grates, tree guards, wood and cast-iron benches, receptacles, and bicycl racks—all part of a complete lin of site-improvement products. Trystan, Ayr, Ont. *Circle 408 on reader service car* 

#### **Outdoor lighting**

Technical literature on Infiniround luminaires includes full fixture specifications, photometrics, and mounting options. EMCO Environmental Lighting, Milan, Ill. *Circle 409 on reader service car* 

#### Standing-seam metal roofs

A booklet presents a life-cycle cost and energy analysis done 8 types of roof assemblies, and explains how standing-seam metal roofs can lower such cos American Iron & Steel Institu Washington, D. C. *Circle 410 on reader service ca* 

#### Lighting publications

A directory lists brochures the explain what a lighting system does and describes techniques enhance the value of correct design. National Lighting Bureau, Washington, D. C. *Circle 411 on reader service co More literature on page 154* 





# There's a New Global Leader in ABS Resins...

# It's Also the World's Leading S

With the recent acquisition of Borg-Warner Chemicals, GE Plastics can now supply worldwide markets with the broadest line of ABS resins in the industry. Combined with our total resources in high-performance engineering polymers, this expansion forms a global product offering that is unmatched in its scope and versatility –a product range totally supported by the technologies which made these ABS resins and engineering polymers the world leaders in sales.

# **GE** Plastics

Now designers and manufacturers all over the world have one source for a wider choice of products and properties to fit specific application needs—products that provide a new dimension of design possibilities and manufacturing efficiencies. LEXAN® resin, NORYL® resin, VALOX® resin, XENOY® thermoplastic alloys, CYCOLAC® ABS,

# rce of Engineering Polymers.

PREVEX<sup>®</sup> polymer, ULTEM<sup>®</sup>, SUPEC<sup>™</sup> and GELOY<sup>®</sup> resins, and many more.

With a network of technical, R&D and manufacturing facilities and sales offices spanning the globe, GE Plastics customers get fast response, dependable supply and delivery, and hands-on support from the industry's largest technical staff and market development team.

GÉ Plastics: creating more options, more opportunities—all over the world.

For information on LEXAN, NORYL, VALOX, ULTEM, SUPEC and GELOY resins and XENOY thermoplastic alloys, call (800) 845-0600.

For information on CYCOLAC ABS and alloys and PREVEX polymer, call (800) 624-2611 (In Canada, call 416/372-6801).





For information on LEXAN, NORYL, VALOX, ULTEM, SUPEC and GELOY resins and XENOY thermoplastic alloys, call (800) 845-0600. For information on CYCOLAC ABS and alloys and PREVEX polymer, call (800) 624-2611 (In Canada, call 416/372-6801).





# HEAVY-DUTY DOESN'T HAVE TO MEAN HEAVY-HANDED.

Style. Commercial faucet manufacturers don't usually talk about it. And no wonder. Most heavy-duty commercial faucets are real lightweights when it comes to design.

But Delta HDF<sup>™</sup> is different. The **Delta HDF** line withstands the demands of commercial and institutional usage, without looking institutional. Take the sleek, continental styling of our widespread, two-handle lever models, for example.

And the good looks are backed up by a reputation for reliability and durability. In fact, **Delta HDF** faucet standards always surpass those established by the plumbing industry. Our designs undergo a punishing series of tests, in the industry's most sophisticated testing laboratory. Life-cycle testing regularly exceeds a million cycles—the equivalent to a twenty-year life span in lavatory usage. And we insist that our faucets stringently adhere to energy conservation codes.


The result: **Delta HDF** faucets perform— beautifully.

Which is important. Whether your application demands a commercial quality faucet, or you simply appreciate the value of a product that not only works better but looks better doing it.




### Product literature continued

For more information, circle item numbers on Reader Service Card













Thermal/acoustic insulation Fiberglass insulation products for residential and commercial buildings are covered in an architectural catalog. Fire and sound ratings for typical wall assemblies are given. CertainTeed Corp., Valley Forge, Pa. *Circle 412 on reader service card* 

#### Cedar shingles

Decorative uses of cedar shingles and panels, such as chimneys, side-wall accents, entryways, window treatments, gable ends, and interiors, are shown in a brochure. Shakertown Corp., Winlock, Wash. *Circle 413 on reader service card* 

#### Spanish stone

Marbles, granites, and other stones from quarries in Spain and elsewhere are highlighted in an 8-page brochure, illustrated with close-up color photos of individual stones. Ingemar Corp., Dallas. *Circle 414 on reader service card* 

#### **Colored concrete paving**

A color chart provides samples of 25 standard colors available in imprinted concrete paving, including 13 new colors ranging from dark tones to pastels. Bomanite Corp., Palo Alto, Calif. *Circle 415 on reader service card* 

#### Materials testing

A publications guide describes 27 booklets from an independent laboratory, covering topics such as materials evaluation, textile flammability, and paints and coatings testing. United States Testing Co., Hoboken, N. J. *Circle 416 on reader service card* 

**Plotter/computer connections** An 8-page brochure explains how to connect Versatec plotters to IBM computers of all sizes from mainframe to micro, including on-line, off-line, and LAN processing applications. Versatec, A Xerox Co., Santa Clara, Calif. *Circle 417 on reader service card* 













#### Wood construction connectors

A 48-page timber connector catalog features 16 new products, including a field-slopeand-skew-adjustable hanger and a nonwelded truss hip/jack connector. Simpson Strong-Tie Co., Inc., San Leandro, Calif. *Circle 418 on reader service card* 

#### **Aluminum panels**

A color brochure provides design and product data for the Formacore noncombustible laminated composite panel. Span/load figures are listed on a structural capacity chart. H. H. Robertson Co., Pittsburgh. *Circle 419 on reader service card* 

#### Life-safety insulations

A 15-page catalog covers a full line of Thermafiber insulation products, said to provide effective fire and sound protection in commercial and residential high-rise constructio USG Interiors, Inc., Chicago. *Circle 420 on reader service car* 

#### Glass-fiber nonwoven sheets

A brochure explains building a construction uses for glass-fibe nonwovens, such as a flame barrier used in UL-listed roofin systems and liners that preven degrading of ductwork insulatio Lydall, Inc., Troy, N. Y. *Circle 421 on reader service car* 

#### **Firestop** systems

Two brochures, "Questions an answers about fire barrier systems" and "Fire barrier penetration sealing systems," supply UL and other code dat on a line of penetration firesto 3M Electrical Products, St. Pa *Circle 422 on reader service ca* 

#### **Compact fluorescent fixtures**

Recessed and wall-mounted fixtures specifically designed make the best use of the PL compact fluorescent lamp are illustrated in a 38-page techni catalog. Marco/Marvin Elect Los Angeles.

Circle 423 on reader service c

# est Drive the New "Quatro"...

v SolidFeel™ II access floor system, with Quatro Strength, will drive your business toward increased productivity. eck these features:

r-on-the-Floor...Unique 4-in-1 support structure significantly increases rolling load capacity. • • at in high traffic areas!

et and Comfortable...Advanced cementitious fill and increased welds provide quiet comfort and solid feel underfoot. Derior cornering with fully drawn corners.

e**pendent Suspension...**New FreeStanding understructure allows quick, easy changes in wiring and furniture layouts. ional Cornerloc<sup>®</sup> understructure.

**Road Capabilities...**Stronger bottom pan provides improved resistance to concened loads—files, desks—in non-traffic areas.


sh Tested...Higher compression fill, coupled with a hardened steel top sheet and und construction, provides superior impact load resistance.

uzingly Affordable...Our exclusive DesignAid<sup>™</sup> cost analysis *proves* access floors can our most cost-effective wire management system.

't lock yourself into a wire management system that 't grow with your business. Ask USG Interiors for a drive" in the new high-performance SolidFeel II m...the only one with Quatro Strength.

riors from every angle.

### **G Interiors, Inc.**



### Introducing

# The Unbroken View

### New Astro-Glass \* Automatic Sliding Door Package From Dor-O-Matic

The Astro-Glass<sup>®</sup> automatic sliding door package is unique in what it includes. And what it doesn't. First, the package comes **complete** with ½" clear tempered glass in doors and sidelights. Yet the ensemble of glass doors and sidelights has **no vertical stiles** to intrude on the panoramic view! All Astro-Glass packages come complete with safety reversing and two horizontal safety beams. To meet exit code requirements, the two sliding glass doors can be opened to 90° in an emergency from any position in their cycle thus complying with N.F.P.A. #101.

A manual lock in the bottom door rails is available for night security.


For information, call toll free 1-800-543-4635 or write for our new Astro-Glass Package Brochure.



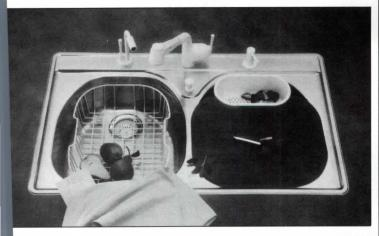
7350 West Wilson Avenue Chicago, Illinois 60656-4786 Attn: Sales Mgr.–Auto Division (312) 867-7400 • Telex 317607 Fax (312) 867-0291

Circle 68 on inquiry card

Products continued from page 143

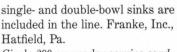


Vinyl-covered wall panel Mirage is a new texture in the Durasan line of vinyl-surfaced gypsum wall panels. The prefinished wall treatment, offered in tan-gray, plum-beige, and soft gray tones, has a pattern of embossed diagonals and crossing filaments that seem to shimmer as viewing angles change. Gold Bond Building Products, Charlotte, N. C. *Circle 308 on reader service card* 



ainless-steel sink

he Nobel kitchen sink features curved bowl shape, said to ovide the largest capacity thin a given overall dimension: is 38- by 22-in. unit will fit a 36-in. sink cabinet. Both



Circle 309 on reader service card

#### **Roof fastener**

Made of Zytel hard nylon, the Rawlite fastener is said to install quickly in lightweight roof decks with excellent holding power and backout torque. The steel plate used for insulation or single-ply membrane has a one-way rachet that allows the locking tabs of the fastener to rotate clockwise only. The Rawlplug Co., Inc., New Rochelle, N. Y. *Circle 310 on reader service card More products on page 158* 

### Innovative Marble and Tile, inc.



The Stone Specifier®

New York

470 Smith Street

Farmingdale, NY 11735 (516) 752-0318

Fax# (516) 752-0411

1-800-62 STONE



#### Produces results.

To find out more about Innovative Marble and Tile and our patented stone specifier program, or to sample our library featuring the largest selection of marble, granite and man-made dimensional stone, quarried worldwide, contact our New York headquarters.

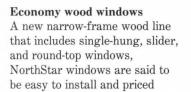


California 8436 West Third Street Los Angeles, Calif. 9004 (213) 653-5533 Fax# (213) 653-6072 1-800-62 STONE

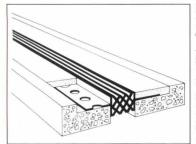
Circle 69 on inquiry card

Products continued from page 157






competitively. The lowmaintenance, factory-applied exterior finish comes in white, beige, earth-tone, or bronze. WENCO, Mount Vernon, Ohio. *Circle 311 on reader service card* 



Deck expansion joint

For traffic-bearing decks, the Therma-Flex Polycrete joint has perforated flanges capable of being permanently embedded in nosing mortar and a flexible standard web compression seal. Emseal Joint Systems, Ltd., Stamford, Conn. *Circle 312 on reader service card* 



#### **Concrete roof tiles**

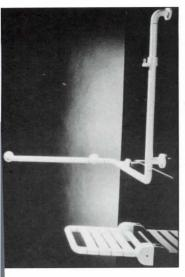
Monarch roof tiles are made of integrally colored concrete, in blended shades of red, gray, and brown. Tiles within each color range are randomly sorted at the factory to eliminate color shading problems on the installed roof. Available in the Western states, Monarch concrete tiles carry a 50-year performance warranty. Marley Roof Tile Corp., Hollister, Calif. *Circle 313 on reader service card* 

#### Low-voltage track lighting

The Light Rayl system consists of field-cuttable rails that carry 12-volt current from a remote transformer to MR-16 lamps set on telescoping arms. Each light can be adjusted to within 18 in. of the ceiling, can be moved to any point on the rail, and can be rotated over 360 deg. Geo International, New York City. *Circle 314 on reader service card* 

# Get a grip on your filing problems.





#### Folding shower seat

Part of this German maker's new "support program" for the lderly and handicapped, a foldp shower seat made of steeleinforced tubular nylon comes n 12 colors, which coordinate rith textured-nylon grab bars. Iormbau, Inc., Addison, Ill. *lircle 315 on reader service card* 



Loveseat/settee Furniture designer Randy Culler describes his new upholstered piece for Thayer Coggin Institutional as an updated version of the Victorian settee. Appropriately called "Tete-a-




Tete", the wood-framed sofa back can be slid easily from a closed, sofa position to a doublesided, loveseat configuration. RCR Development Corp., High Point, N. C. *Circle 316 on reader service card* 



Electronic sensor faucet Built for high-volume commercial use in transportation, restaurant, and health-care facilities, the Hands Free faucet has an infrared-activated solenoid valve that dispenses a flow of presettemperature water as needed. Central Brass Mfg. Co., Cleveland. Circle 317 on reader service card

Low-brightness fluorescent Described as an especially shallow luminaire ideal for minimal-depth plenums, the Designer VDT-CF-15 specular aluminum louver is said to eliminate glare in VDT environments, while delivering 66 fc at 1.4W psf. It is available in static, heat-transfer, and supply/return models. Day-Brite Lighting Co., Tupelo, Miss. *Circle 318 on reader service card More products on page 160* 



Ve've got a handle on how to make your filing faster and neater. In 40% less space. Wrinkle free. For a FREE catalog, give us a call. 1-800-854-6868\*




#### The Originator of Vertical Plan Filing

Circle 70 on inquiry card

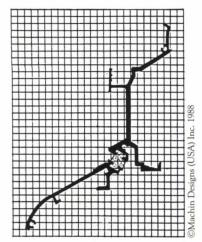
\*In California: 1-800-432-7486 • 17421 Von Karman Avenue, Irvine, CA 92714 • Fax No: 714-474-8076







In 1986 we created this fantasy in glass and aluminum



We also designed extrusion MD6

One of fifteen new extrusions created in 1986 used in Machin Conservatories. Fifteen out of 2000 different components each designed with the enthusiasm, innovation and refinement that distinguish the extraordinary from the commonplace and take our architecture into the next century.


Every day we are exploring and developing new technologies and principles with the same uncompromising commitment to excellence and the continuity of an outstanding style.

#### Whether you want to build a fantasy or a future (or both) there are over 2000 ways we can help you.

For Brochure send \$10 to: MACHIN DESIGNS (USA), INC. Dept. AR10-88 557 Danbury Road, Wilton, Connecticut 06897 (203) 834-9566

SEE SWEET'S FILE # 13123/MAC

Circle 71 on inquiry card



#### Acoustic ceiling

The Sonex acoustical ceiling, made of flame-resistant melamine resin foam that meets all Class 1 codes, is available in a new alternating anechoic-wedge design. Ceiling tiles in white, beige, or gray come in a 24- by 24-in. size that fits all standard and fine-line suspension grids. Illbruck, Minneapolis. *Circle 319 on reader service card* 



High-back sled-base Peter Buhk has designed a pullup version of his 100 Series seating, with 9 finish options for its aluminum frame. The chair comes in high- and low-back styles. Allsteel Inc., Aurora, Ill. *Circle 320 on reader service card* 



Maximum-security light The optical design and low-glare lens of the Maxim task light provide a 20-fc light level with only two fluorescent lamps. The compact fixture comes in ceiling-(shown), wall-, or corner-mount models; all components are durable enough for close-custody detention units. Holophane Div., Manville, Newark, Ohio. *Circle 321 on reader service card More products on page 163* 

#### Architect John Minden on sound control with laminated glass.

"W e knew this site had a severe traffic noise problem. But we wanted this to be a quality development. So did our client.

"We considered a triple glazing system. But

it just didn't have enough sound control. Our glazier recommended laminated glass, so



I called Monsanto to get more information.

"They sent me their Acoustical Glazing Design Guide, and the software to go with it. That helped me get the configuration I wanted.



that are very leasable ... and that makes our clients happy.

"In fact, the only complaint I've heard so far is that the installers can't hear each other through the windows."

John Minden, AIA GMS Architectural Group Bellevue, Washington



Architect's rendering of Victorian Apartments in Seattle, Washington

Circle 72 on inquiry cord



### Laminated glass. Because Victorian Apartments wanted high style, not high decibels.

t's an increasingly common problem. A site so noisy you're not sure you can make it habitable. Let alone marketable. So you're stuck, between the need for sound control on one hand and the need or good architecture on the other.

The solution: windows of laminated architectural glass with Saflex<sup>®</sup> plastic interlayer, like these being stalled in the Victorian Apartments.

Laminated glass lets you put in the windows you want, and ep out the sounds you don't. All at a cost that makes sense. Find out more. Send in the coupon and we'll send you a free py of our Acoustical Glazing Design Guide, plus IBM\* PC-

mpatible software to help you with the cifications. For more information

technical assistance, call

00-325-4330.

trademark of International Business Machine Corporation. to Company 1988. ®Trademark of Monsanto Company.


Send the Acoustical Glazing Design Guide.	☐ Send the computer disk
NAME	
TITLE	
COMPANY	
ADDRESS	
CITY	
STATE	ZIP
PHONE ()	Last in the second

Laminated glass. Making a clear difference.




Circle 72 on inquiry card

## WHY DOES THIS FIRE STATION LOOK GREAT?



Architect: Dillard Architects, Inc., Dallas, Texas Project: Fire Station #2, Coppell, Texas





Metal! With metal, you have the choice of colors and shapes that work with your design.

When you specify an MBCI roof system, we want you to be satisfied. We will work with your design team to insure the proper product selection for your project.


For a copy of the MBCI design manual, call or write the nearest MBCI plant. Metal is our only business and we want you satisfied.



METAL BUILDING COMPONENTS, INC. Houston 713/445-8555 Lubbock 806/747-4291 Oklahoma City 405/672-7676 San Antonio 512/661-2409 Dallas 214/988-3300 Atlanta 404/948-7568 Tampa 813/752-3474 Richmond 804/526-3375 Indianapolis 317/398-4400

Circle 73 on inquiry card

roducts continued from page 160




**Low-profile heat enclosures** The Thinvector perimeter eating enclosure consists of 3/4n. copper tubing and 2- by 3 1/4n. aluminum fins in a lowrofile, wall-mounted steel xture. The enclosure is vailable with eight different aked enamel finishes. Dunham-Bush, Inc., Commercial Products Division, Harrisonburg, Va. *Varcle 322 reader service card* 



ccess control

he manufacturer has troduced the Series 8800 Slimem Operator, a smaller version its electronic-access control stem. The controller is ailable in 1 1/4-, 1 1/2-, and 3/4-in. sizes for installation on llow metal or wood door umes. Architectural Control stems, Inc., St. Louis *rcle 323 on reader service card* 



Shade for a greenhouse Sol-R-Veil, Inc., which makes screens, and Somfy Systems, Inc., which make controls for automated windows, jointly


produced a shading system for the Brooklyn Botanical Garden's new greenhouse. Somfy Systems, Inc., Edison, N. J. *Circle 324 on reader service card* 



#### Easy chairs

The Salon Series, designed by Gary Lee, comprises three upholstered club chairs, including one detailed with embossing and woven stitching. Niedermaier Contract Furniture, Chicago.

Circle 325 on reader service card More products on page 165





## WHAT'S BEHIND THE DOOR?

To visitors and customers, a Stanley Magic-Door system is a welcome convenience. After all, busy people appreciate the hands-free operation of automated entrances. And they see their presence as a sign of a successful and thriving business.

To you, an architect, owner, or manager, that same system is your best assurance of the quietest, most dependable, trouble-free entrance you can buy.

What makes our door systems so reliable? While other manufacturers may promise dependable operation, none can match Stanley for design, manufacturing and service innovations. Innovations *proven*, both in the lab and in the field, to increase the ownership convenience of automated entrances.

Stanley Magic-Door employs new computer-aided design and manufacturing techniques. New, state-of-theart computerized testing and quality control. We've made exciting, costand time-saving advances in microprocessor circuitry as well as fieldprogramming. And we have a new, centralized training center. All these innovations give Stanley Magic-Door systems reliability you can count on. Day after day, year in and year out.

Choose Stanley Magic-Door for automated swinging or sliding entrance systems, operators, controls and accessories. For custom colors, bronze or aluminum finishes. For standard entrances or interior app cations, or systems custom-designe fit your style. Whatever your requi ments in automated door systems, up to Stanley Magic-Door. And ge behind the leader.

See our Sweet's catalog 08720/STA or for mo information, call 1-800-232-3663 (in Conne (203) 677-2861).




The People Who Help You Do Things Rig Stanley Magic-Door<sup>®</sup> Division of The Stanley Works, Farmington, CT


ontinued from page 163



#### ater-based fire caulk

eveloped to be used with this naker's Ceramic Fiber to seal enetrations in fire-barrier walls and floors according to UL ystem 176, cementlike Fire Seal 000 comes ready-mixed, and can e poured, gunned, or troweled. he sealant is nontoxic and leans up with water. Protective reatments, Inc., Dayton, Ohio. *Tircle 326 on reader service card* 





#### 'DM roof membrane

e single-ply Syenergy Sunset of is described by its developer the most oil- and chemicalistant roofing membrane ilable. The material, a corusion of Santoprene rubber h a polypropylene backing, is pletely heat-weldable (bottom to), and needs no adhesives, lks, or lap sealants. Its igation of over 500 percent it conform to roof contours resist tears at the covered eners. Syenergy Methods, Danielson, Conn.

le 327 on reader service card

# THE BEST


### The APA Awards for Design & Manufacturing Excellence



One Boca Place Boca Raton, Florida Smallwood, Reynolds, Stewart, Stewart & Associates



1275 Peachtree at the Circle Atlanta, Georgia Thompson, Ventulett, Stainback & Associates



Duke Power College Street Center Charlotte, North Carolina J.N. Pease & Associates



Hyatt on Capitol Square Columbus, Ohio Patrick & Associates



Park Plaza Condominiums Wilmington, Delaware Salkin Group, Inc.



Carter Presidential Library Atlanta, Georgia Jova, Daniels & Busby Architects

### **CALL FOR ENTRIES**

Each year a jury of your peers selects **THE BEST** designs utilizing architectural precast concrete. They look for designs that display a highly animated use of precast which gives life and vitality to the building surface. Other considerations include good control of medium, consistent color and textural control, and a design that exploits the potential of architectural precast.

Those that are selected as **THE BEST** will be announced in the April issue of this magazine. They will also be featured in other prestigious magazines as part of the APA promotion of **Quality with Architectural Precast Concrete**.

The 1989 search for **THE BEST** is now open to all design professionals submitting designs utilizing Architectural Precast Concrete produced by an APA member and completed since January 1, 1987. Entries must be received by January 31, 1989. For an entry kit, call or write APA, or circle #76 on the readership service card.



Architectural Precast Association 825 East 64th Street Indianapolis, IN 46220 317/251-1214

#### **APA-THE ASSOCIATION OF PROFESSIONALS**

# Russwin products are the talk of the industry.

4

"Russwin is my first choice when I want both the security and beauty today's market demands." Arvil Thompson Director of Physical Plant Berry College

Mt. Berry, GA

"When I need a problem solved, I turn to Russwin's distributor network. They really come through."

Gary Bertish Lowe Development Corp. Los Angeles, CA

"Only Russwin offers product attributes that have the customer in mind. Easy installation, little or no maintenance." Ralph Murphy Kilroy Industries Los Angeles, CA

"Only Russwin offers me a specifying guide. It makes my job a lot easier." William F. Kiel, CSI, CCS Chicago, IL

And for good reason. In fact, for many good reasons. More and more architects, contractors and builders across the country are turning to Russwin for beautiful, well engineered door hardware.

Whether it's the time-tested Uniloc, the state-ofthe-art Security Bolt, or the rugged, new 3400 Series Cylindrical Lock, we supply you with the products and the tools – our one-of-a-kind Specifying Manual – to make your job go more smoothly. After all, the only way to be the talk of the indust is to listen to your needs. We'd like to hear yours. C: at 1-203-225-7411 or write

to Emhart Russwin, Russwin Division, 225 Episcopal Road, Berlin, Connecticut 06037-0503. And let's talk.





## Manufacturer sources

For your convenience in locating uilding materials and other products shown in this month's feature articles, RECORD has tasked the architects to identify he products specified

### Pages 82-87 Summit Green

Gwathmey Siegel & Associates Architects

Aluminum-framed curtain wall, torefront windows, and entrance: Vistawall Architectural Products. Reflective, clear, and white spandrel glazing: Ballenger Glass. Ceramic tile: Gail International Corp. Panel system: David Allen Co. Glass block: Pittsburgh Corning Corp. (Vue; Decora). Porcelain enamel panels: Miller Clatterton. Membrane EPDM roofing: Carlisle SynTec Systems. Exterior luminaires: Stonco Lighting.

### Pages 106-107

**Calbots Distribution Center** Symmes Maini & McKee Associates, Inc., Architects Ietal cladding panels: E. G. Smith Foamwall). Curtainwall/ torefronts: PPG Industries, Inc. eflective glazing: Libbey-Owensord Co. (MirrorPane). Pavers: leal Concrete Block. Metal strance doors: custom by owner, bricated by Centco. Bollard shting: Hubbell Lighting Div. Iagnaform II). Pond fountain: tterbane Barebo Inc. (Rocket). and liner: Staff Industries. ige 107-(bottom) High-bay hting: Sylvania Lighting oducts. Conveyor/pick system: gan. Mezzanine systems: erlake. Trusses/web joists: nam Steel Corp. Paints: Devoe Raynolds Co.

### ges 108-111

y of Edmond ter Treatment Plant B, Inc. hitects Engineers Planners al roofing: Zip-Rib, Inc. rces continued on page 176

## What is a Best Western?



### The right place at the right price.

Make reservations at any Best Western, see your travel agent, or call toll-free **1-800-528-1234**  Best Western INDEPENDENT WORLDWIDE LODGING

"World's largest chain of independently owned and operated hotels, motor inns and resorts"

## Need Research That Utilizes Computer-Assisted Telephone Data Gathering?

Want to gather information rapidly using state-of-the-art computer-assisted telephone interviewing? Need fast access to tabulated results? Require integrated graphics with sophisticated analysis? Are you seeking real-time information?

## Call *Rבובאקבואפד* at McGraw-Hill Research

ResearchNet is the leading edge approach to research that integrates study design, computer-assisted telephone interviewing, on-line tabulation, and report analysis capabilities as well as real-time data gathering. ResearchNet links together McGraw-Hill Research project teams, interviewers' terminals, respondent input, and *you*—to produce timely, accurate and meaningful study results. For a quote or proposal call Sheryl R. Fox (609) 426-5946 (Information Data Gathering) or Joseph T. Collins (212) 512-3264 (Full-Service Research) or write David P. Forsyth at McGraw-Hill Research, 1221 Avenue of the Americas, NY, NY 10020



If it's a marketing research problem, we probably pioneered the solution.

# Take any book for only \$2.89 (values up to \$92.50!) as a premium with your first selection when you join the Architects' Book Club®



## Keep well informed and creatively sharp with the newest and best information in your field...with books from a wide range of publishers!

TIME-SAVER STANDARDS FOR RESIDENTIAL DEVELOPMENT By J. DeCHIARA. 992 pp., 1,300 illus., outsized 8½ x 11 format. Save research time and make speedier decisions with this vart collection of the basis data time and make speedier decisions with this vast collection of the basic data, criteria, and standards you need to develop preliminary designs for resi-dential planning. Covers community fa-cilities, apartment building amenities, as well as rehabilitation, conversions, and biotric precentions. and historic preservations

162/174 Pub. Pr., \$88.50 Club Pr., \$65.50

## CAD DRAWING, DESIGN, AND DATA MANAGEMENT

By E.L. KENNEDY. 176 pp., 120 illus. Step by easy step, this straightforward guide shows you how to implement computer-aided drawing and make it pay off big in your firm. 583757-9 Pub. Pr., \$29.95 Club Pr., \$23.50

## MASONRY DESIGN AND DETAILING For Architects, Engineers, and

Builders Builders By C. BEALL. 2nd Ed., 491 pp., 323 illus, outsized 8-1/2 x 11 format. An ideal on-the-job design and detailing tool for professionals, this updated Sec-ond Edition assembles and correlates the latest industry information available on brick, stone, concrete, and glass masonry in one convenient, easy-touse volume.

042/233 Pub. Pr., \$49.50 Club Pr., \$34.50

### STRUCTURAL DETAILS FOR STEEL CONCRETE, AND MASONRY CONSTRUCTION

By M. NEWMAN. 595 total pp., 376 total illus., outsized 81/2 x 11 format, spiral-bound, softbound. This handy threevolume set of workbooks for preparing and checking structural drawings covers the steel, concrete, and masonry structural details used most frequently in the design and construction of buildings. All are carefully drawn to scale and fully explained so you can select the best for your design purposes 583888-5 Pub. Pr., \$48.95 Club Pr., \$34,95

TIME-SAVER STANDARDS FOR LANDSCAPE ARCHITECTURE By C.W. HARRIS and N.T. DINES. 864 pp., 1,138 illus., outsized 8½×11 for-mat. The professional's sourcebook of design and construction data for effectively and responsibly modifying the landscape. Whether you need advice on the best utilization of existing natural systems or proven site-specific and equipment-specific design and con-struction techniques, this easy-to-use reference has it all. 267/251 Club Pr., \$67.50

Pub. Pr., \$89.50

DON GRAP

## THE PROFESSIONAL HANDBOOK OF ARCHITECTURAL WORKING DRAWINGS

By O.A. WAKITA and R.M. LINDE. 530 pp., more than 700 illus., outsized  $8^{i}x$  x 11 format. Promising to become the standard reference for every profes-sional who must take a design concept and evolve it into final construction documents, this comprehensive handbook covers architectural drafting from beginning to end – attitudes, equip-ment, skills, concepts, techniques, and more. With numerous illustrations and practical case studies. 583211-9 Club Pr., \$37.25

Pub. Pr., \$49.95

BASIC BUILDING DATA Third Edition By DON GRAF;

revised by S. BLACKWELL DUNCAN 730 pages, fully illustrated,

compact 43/8 x 71/4 format, softbound

A \$23.95 Value - Yours ABSOLUTELY FREE

For over 40 years, this "goes-everywhere, answers-everything" book has been the authoritative source of accurate, up-to-date construction information. Now fully revised and expanded to include state-of-the-art discussions of the new plastics, advances in floor finishes, the latest building code standards, and modern lumber terminology, you'll find this peerless volume more valuable than ever

Pub. Pr., \$23.95

583335-2

Revised by S. Blackurdi

Club Pr., \$17.95

MEANS GRAPHIC CONSTR STANDARDS

Edited by F.W. HORSLEY. 1,000 illus., outsized 81/2 x This first-of-its-kind book give ability to analyze and selec assemblies visually. You'll fi assemblies here – all graph tailed through clear illustration 583786-2 Pub. Pr., \$87.95 Ch

### DESIGN COMMUNICATION ing Promotional Material for Professionals

By E. BURDEN. 224 pp., 1 This indispensable sourcebo cessful marketing, promotion sentation strategies provid thing you need to develop promotional print material. instant access to proven spe pieces, fliers, newsletters, self-mailers, campaign piec ics, charts, and posters 089/329 Pub. Pr., \$39.95 089/329

### PHOTOGRAPHING BUILD

SIDE AND OUT By N. McGRATH. 176 pp., 22 photographs, 20 b & w ph outsized 81/4 x 11 format. In tacular how-to guide, a note tural photographer gives y step guidance and practica creating the most artistic p of buildings imaginable – and out.

583912-1 Pub. Pr., \$32.50

BUILDING CONSTRUCT rials and Types of Constr By D.C. ELLISON, W.C. TON, and R.E. MICKADE 434 pp., 336 illus, outsize format. Now updated and the Sixth Edition of the ard is reference on constru sic reference on construct clature and technology latest information on constr rials, methods, and sys organized in Constructio tions Institute (CSI) format job easier. 583904-0 Pub. Pr., \$49.95

### MODERN FURNITURE Sourcebook of Styles, and Manufacturers fr

By M. STIMPSON. 208 p outsized 91/4 x 91/4 formal to the strong and growi classic modern furniture. and informative book wi select the optimum de clients 583902-4 Pub. Pr., \$32,50

### ARCHITECTS' BOOK CLUB" MEMBERSHIP ORDER CARD

Please enroll me as a member and send me the two books indicated, plus the *Basic Building Data*. I am to receive one book for just \$2.89, the other at the discounted member's price, plus local tax, shipping and handling charges. I agree to purchase a minimum of two additional books during my first year of membership as outlined under the Club plan described in this ad. I understand that a shipping and handling charge is added to all shipments.

	Your FREE	Handbook	
	5833	35-2	
	ode No. of the election here	Write Code No First selection	
gnature			
Briatare		_	
ame			
ddress/Apt.#			
ity, State, Zip			
o change with	bject to acceptance b hout notice. Offer go trance subject to spe	od only to new me	prices subject embers. Foreign
NINTEO	ARCHITECTURA	AL RECORD	A36598

### ARCHITECTS' BOOK CLUB® MEMBERSHIP ORDER CARD

Please enroll me as a member and send me the two books indicated, plus the *Basic Building Data*. I am to receive one book for just \$2.89, the other at the discounted member's price, plus local tax, shipping and handling charges. I agree to purchase a minimum of two additional books during my first year of membership as outlined under the Club plan described in this ad. I understand that a shipping and handling charge is added to all shipments.

NameAddress/Apt.#		5833	35-2	
Address/Apt.#	0			
City, State, Zip	Address/Apt.#			
This order subject to acceptance by McGraw-Hill. All prices s to change without notice. Offer good only to new members. I member acceptance subject to special conditions.		to acceptance	by McGraw-Hill. Al bod only to new m	ll prices sul embers. For





### POSTAGE WILL BE PAID BY ADDRESSEE

McGraw-Hill Book Clubs P.O. Box 582 Hightstown, NJ 08520-9959

Որովորդիրորդիրություններությո






POSTAGE WILL BE PAID BY ADDRESSEE

McGraw-Hill Book Clubs P.O. Box 582 Hightstown, NJ 08520-9959



NO POSTAGE NECESSARY IF MAILED IN THE UNITED STATES

ՄիսիսիվուիՄիսիսիվուիիվումիվ



### OPEDIA OF 20TH-CEN-RCHITECTURE

Editor, V.M. LAMPUGNANI. 475 illus. Prepared with the ore than 60 experts from three s, this lavishly illustrated referers 20th-century architecture twide scale. Its more than 350 lude biographies of influential and firms as well as descrip ajor styles – from Art Nouveau odernism - and recent buildtions Pub. Pr., \$24.95 Club Pr., \$18.75

ER STANDARDS FOR SITE

DeCHIARA and L.E. KOP-864 pp., 1,037 illus., outsized format. Your complete, fully source of basic design critestruction details for good site nd land development. All mam preliminary site analysis, ntal considerations, and sofactors to the design of facilities – follows the acprocess sequence Club Pr., \$59.00 Pub Pr \$79.00

DAYLIGHTING: Design and Analysis By CLAUDE L. ROBBINS. 964 pp., 356 illus., outsized 81/2 x 11 format. Based on the latest research and most advanced technologies, this outstanding book provides both the data and the methods you need to exploit the design advan-tages of using natural light as a primary source of illumination. Presents a thor-ough analysis of all major daylighting concepts, including sidelighting... roof and top lighting ... angled, beam, and indirect lighting... and atriums. 583740-4 Pub. Pr., \$84.95 Club Pr., \$59.95

### AUDITORIA: Designing for the Per-

forming Arts By M. FORSYTH. 220 pp., 325 illus. Whether you design major concert halls or elementary school multiple-use halls, this guide offers more than forty imaginative solutions to a variety of situations. 584611-X

Pub. Pr., \$49.95 Club Pr \$38.95

## E'S HOW THE CLUB RKS TO SERVE YOU:

### ANT INFORMATION ... WE MAKE IT EASY TO GET!

idly changing world, those who perform best are those who are best Designed exclusively for the practicing engineer, the Architects' Book des you with information that is relevant, reliable, and specific enough ur needs. Each Club bulletin comes your way 12 times a year and offers than 20 books to choose from-the best and newest books from all

### ABLE SERVICE ... WE'RE HERE TO HELP!

ou want information about a book or have a question about your ip, our qualified staff is here to help. Just call us toll-free or write to our Service. We also make sure you get only the books you want. All you ly tell us your choice on the Reply Card and return it to us by the ate. If you want the Main Selection, simply do nothing -- it will be sent matically. (A small shipping and handling charge is added to each

### NVENIENCE... WE DO THE WORK!

benefit of timely information, Club membership offers many other or example, you get a wide choice of books that simply cannot be any bookstore - anywhere. And all your books are conveniently ght to your door. You also get the luxury of 10 full days to decide want the Main Selection. If you should ever receive a Main Selection ant because the Club bulletin came late, we'll take responsibility. Just bredit at our expense

### TIAL SAVINGS... AND A BONUS PROGRAM TOO!

with our goal to provide you with the best information at the greatest vings, you will enjoy substantial discounts - up to 40% - on every ou buy. Plus, you're automatically eligible for our Bonus Book Plan s you savings up to 70% on an even wider selection of professional interest books.

### MBERSHIP TERMS...IT'S WORTHWHILE TO BELONG!

bligation is to purchase 2 more books - at handsome discounts ext 12 months, after which you enjoy the benefits of membership with pligation. Either you or the Club may cancel membership anytime

AMERICAN VERNACULAR: Re-AMERICAN VERNACULAR: He-gional Influences in Architecture and Interior Design By J. KEMP. 256 pp., 225 photos, 10/4 × 10/4 format. Illustrates over fifty regional styles, and shows how contem-

porary architects have reinterpreted many of them to create comfortable yet spirited homes

Pub. Pr., \$40.00 Club Pr. \$31.95 584581-4

### TIME-SAVER STANDARDS FOR BUILDING TYPES

Edited by J. DeCHIARA and J.H. CALL-ENDER. 2nd Ed., 1,277 pp., 1,500 illus., outsized 8½ x 11 format. This huge volume is still the architectural profession's one-of-a-kind prime source of technical data for a wide range of design problems encountered in all kinds of building types. 162/654 Pub. Pr., \$88.50 Club Pr., \$65.50

Be sure to consider these important titles as well...

INTELLIGENT DRAWINGS: CAD and Infor-mation Systems in the Design Office, by T.G. Schilling & PM. Schilling 553/173 Pub. Pr., \$37,50 Club Pr., \$27,50

TRANSITION TO CADD: A Practical Guide For Architects, Engineers and Designers, by G. Gerlach 230/722 Pub. Pr., \$34.95 Club Pr., \$26.95

ARCHITECTURAL RECORD HOUSES FOR 1988, by Architectural Record Magazine Club Pt., \$9.95 024/545 Pub. Pr., \$12,95 MECHANICAL AND ELECTRICAL EQUIP-MENT FOR BUILDINGS, 7/e, by B. Stein, J.S. Revnolds & W. J. McGuinness 583667-X Pub. Pr., \$49.95 Club Pr., \$38.75

DICTIONARY OF ARCHITECTURE AND CONSTRUCTION, by C.M. Harris 268/193 Pub. Pr., \$19.50 Club Pr., \$14.95

DESIGNING THE INTERIOR LANDSCAPE,

by R.L. Austin 583327-1 Pub. Pr., \$36.95 Club Pt. \$24.45

## By D.E. BREYER. 2nd Ed., 704 pp., 432 illus. This revised and updated

Second Edition of step-by-step design procedures for wood-framed structures puts at your fingertips the latest relevant code requirements, along with compre-hensive coverage of every aspect of wood framing – from the analysis of vertical and lateral design loads to connection design.

Pub. Pr., \$54.50 076/758 Club Pr., \$39,50

TIME-SAVER STANDARDS FOR ARCHITECTURAL DESIGN DATA J.H. CALLENDER, Editor in Chief. 6th Ed., 1,184 pp., 1,300 illus, outsized 8<sup>1/2</sup> x 11 format. Save yourself untold hours and days on every project with this giant time-saver classic. This updated edition includes own toorbing data own does includes new technical data, new standards, new illustrations, and such new topics as energy conservations, and Such new topics as energy conservation, solar energy, design loads, insulation, daylighting, HVAC, sound systems, and modular coordination. 096/635 Pub. Pr. \$88.50 Club Pr 561 50

INTERIOR DESIGN ILLUSTRATED, by ED.K China 584545-8 Club Pr., \$17.95 Pub. Pt. \$22.95 TECHNIQUES OF STAIRCASE CON-STRUCTION, by W. Mannes 583709-9 Pub. Pr., \$34.95 Club Pr., \$24.50 THE PROFESSIONAL PRACTICE OF AR-CHITECTURAL DETAILING, by O.A. Wakita & R.M. Linde Pub. Pr., \$49.95 583853-2 Club Pr S36 95 ARCHITECTURAL COLOR: A Design Guide to Using Color on Buildings, by T. Porter 583828-1 Pub. Pr., \$19.95 Club Pr., \$15,50 SUPERINSULATED DESIGN AND CON-STRUCTION: A Guide for Building Energy-Efficient Homes, by T. Lenchek, J. Raabe & C. Mattock 583799-4 Pub. Pr. \$34.95 Club Pr \$25.50

ARCHITECTURE: Drafting and Design, 5 e. by D.E. Hepler & Pl 283 184 Pub. Pr., \$31.40 Club Pr. \$23.95

### Mail this coupon today or - for even faster service call toll-free 1-800-2-MCGRAW




### McGraw-Hill Book Clubs Architects' Book Club® P.O. Box 582, Hightstown, NJ 08520-9959

Please enroll me as a member and send me the two books indicated, plus the BASIC BUILDING DATA sourcebook. I am to receive one book for just \$2.89, the other at the discounted member's price, plus local tax, shipping and handling charges. I agree to purchase a minimum of two additional books during my first year of membership as outlined under the Club plan described in this ad. A shipping and handling charge is added to all shipments

Your FREE Handbook	Write Code No. of the \$2.89 selection here	Write Code No. of the First Selection here
583335-2		
Signature		
Name		
Address/Apt. #		
City State Zin		

illy, Slale, Zip

This order subject to acceptance by McGraw-Hill. All prices subject to change without notice. Offer good only to new members. A36597



# Before your specs are down in black and white let us show you coatings of a different color.

When you need a high performance glazing but you also want an exclusive hue to set your project apart, specify an Interpane glass coating.

Each of our unique multi-function coatings, for example, combines an attractive color and low-emissivity characteristics into one, single-surface coating. The process is based on our advanced European technology. We call these products IPASOL

PLUS. You'll call them amazingly flexible. An IPASOL PLUS coating can help retain cooled or heated inside air while promoting the desired solar control. The net result is a very favorable Energy Balance.

Interpane's total line of proven coatings offers you high or low light transmission and reflectance, superior shading, neutral appearance, the finest in Low-E glass, and a rainbow of colors from a readily available rich blue to a 24K gold.

To reflect your unique sense of architecture, specify an Interpa

coating. For more information contact us at 2 Interpane Lane, Deerfield, WI 53531. Or pho 608 764-5461. You'll receive a colorful respons



Glass that works.

Circle 79 on inquiry card

## FEW REASONS WHY A 350 TUFFLINE ENTRANCE LIVES UP TO ITS NAME.



## AND A FEW REASONS WHY IT HAS TO.

**350 Tuffline.** Educational tool for the 80's. And beyond. For new and replacement doors at schools, college campuses, and in other high traffic and abuse-prone installations. Tuffline entrances are all their name says they are. Tested in the educational market, Tuffline is offered as single-acting entrances in both singles and pairs to 8' heights. With durable butts, pivots, closers and panics to resist vulnerability and increase security when school's out. And design options such as Paneline<sup>®</sup> to customize without compromise. Tuffline. At the head of the class.



For technical specifications contact: Kawneer Company, Inc. Department C, Technology Park-Atlanta, 555 Guthridge Court, Norcross, GA 30092

Circle 80 on inquiry card

### **POSITIONS VACANT**

### **POSITIONS VACANT**

### CONSULTANT ARCHITECTS, ENGINEERS, CONSTRUCTION MANAGERS

The Division of Design and Construction Management (DDCM) of the NYC Department of General Services (DGS) requests applications from qualified consulting architects, landscape architects, engineers, construction managers, surveyors, value engineers, cost estimators, and asbestos investigators who are interested in performing services for this Municipal Government Agency. The Agency is aiming for excellent quality in developing studies and performing design work and construction management services for the Public Buildings of New York City.

Consultants are invited to submit a Federal Form 254 and an illustrated brochure describing their professional experience. They are to include resumes of key personnel, and three client references with contact persons and telephone numbers. Qualified respondents will be called in for an interview to determine areas of expertise and placement on appropriate categorized list(s). Also noted on these lists will be the firms qualified and certified as Small Business Enterprises (SBEs).

All information will be kept on file and referred to as consultants are considered for specific projects. Forms submitted within the past year are in the consultant data bank; resubmission is not required unless updating is desired. DDCM administers the following types of projects: Libraries, museums, community centers, police stations, firehouses, correctional facilities, courts, laboratories, theaters, zoos, conservatories, broadcasting facilities, and municipal buildings. It also implements special programs such as historic preservation and restoration, Local Law 10, asbestos abatement, transitional housing for the homeless, access for the handicapped, and energy conservation.

Please address all correspondence to:

Consultant Liaison

NYC DEPARTMENT OF GENERAL SERVICES

Division of Design and Construction Management Bureau of Building Design

1 Centre Street, 15th Fl. New York, N.Y. 10007

An Equal Opportunity Employer HELPING TO BUILD THE FUTURE OF NEW YORK CITY

### **PROJECT ARCHITECT**

w York

Opportunity to grow with an established Salem Oregon firm. Bach. of Arch., G.P.A. 3.00 min. Selfstarter, non-smoker. Professional appearance. Ten years experience buildings to 5M. Positive mental attitude. Salem - 60 minutes from ocean, 90 minutes from skiing. Clean air, cool summers, mild winters, low humidity — excellent liveability.

Send resume, work experience, salary history and references to Warren Carkin, 595 Leslie St. S.E., Salem, Oregon 97301.

Senior Project Architect

Firm seeking NCARB certified Architect with 10 years' experience. Excellent design and management skills required.

Excellent compensation and benefits package. Please forward your resume in confidence to John A. Missell. HARRIMAN ASSOCIATES ARCHITECTS • ENGINEERS 292 COURT STREET • A UBURN, MAINE 04210 • 207-784-5728 An equal opportunity employer m/f Michael Latas & Associates, Executive Sear and Professional Recruiting Consultan Specialists in the architectural and engineeri fields. Operating nationally. Inquiries held the strictest of confidence. 1311 Lindber Plaza Center, St. Louis, Missouri 63132; (3 993-6500.

Architect wanted for feasibility studies; p gramming; site planning; schematic desi code analysis and design development for va ous building types including commercial, ec cational, institutional, residential and hea care for new buildings, renovations and rehal itations; space planning; material and color lection for the types of projects listed abo conduct meetings with clients; and make p sentations; Requires Bachelor's degree in Arc tecture and four years experience; \$12.79/ \$19.18/hr. overtime; 40 hours per week. Se resume to 7310 Woodward Ave., Room 4 Detroit, MI 48202. Ref. #43588 "Employer F Ad".

The Aquatarium And Science Park Of The Beaches, Inc., a non-profit organization requesting letters of interest from an exenced team of planning, architectural and raising consultants to provide a feasibility s for a Major Aquarium to be located in Beach County, Florida. For a copy of the red for qualifications, interested parties sh write to: Technical Committee, 2000 Beach Lakes Boulevard, 8th Floor, West Beach, FL 33409.

Architect — Design, drafting and creative sponsibilities on architectural projects. Pr final architectural blueprints, including te cal and engineering specifications for large projects. Bachelor degree in Architecture yrs. exp. req. 40 hrs/wk, \$16,000/yr. Ser sume to 7310 Woodward Ave., Rm. 415, Do MI 48202. Ref. #49688. Employer pd. ad.

University of Maine Position: Architect time professional appointment. Bachelor gree in Architecture or Architectural Eng ing. Working knowledge of structural a mechanical systems is preferred. Minim two years experience as an Architectura signer. Salary \$30,000-\$34,000. Send let application and resume to Merton Wheel sociate Director of Operations, Office of ties Management, University of Maine, C ME 04469. (Tel: 207-581-2650) Job descr will be mailed upon request. Review of a tions will begin on October 31, 1988. Th versity of Maine is an Equal Opportunity mative Action Employer.

Designer/Exhibits. Established midwest Manufacturer is seeking experienced designer. Applicants must possess organ al skills, innovative concepts & able to p complete design presentations. Send to: Hamilton Displays, Inc., PO Box 646, apolis, IN 46206. No Telephone Calls.

## Stay competitive n the 80's.

## ubscribe *now* to RCHITECTURAL ECORD and save!

ARCHITECTURAL RECORD is ir best information center for finding what's new and innovative in hitecture.

Enter your subscription to ARCHI-CTURAL RECORD and you can Id your own personal reference ary that will grow more useful and uable every month.

Order your subscription with handy order card. Mail it today!

	SAVE OF TO 339	ARCHITECTURAL
	<b>YES.</b> Please send me ARCHITECTURAL RECORD for the period indicated.	RECORD P.O. Box 2023, Mahopac, N.Y. 10541
Please check the terms you wish:	<ul> <li>12 months (14 issues) \$39</li> <li>24 months (28 issues) \$59 A better buy with \$19 savings!</li> <li>36 months (42 issues) \$78 Your best buy with \$39 savings!</li> </ul>	Please check appropriate boxes: Architect Registered in state(s) of
Please answer all questions:	Name Title	□ Engineer □ Owner/principal □ Designer □ Interior Designer
	Company Type of firm Mailing address	<ul> <li>Draftsman</li> <li>Corp. Officer Title</li> <li>Student/School</li> </ul>
This is a:	City/State       Zip         Business or       Home Address         New or       Renewal subscription       Payment enclosed         American Express       VISA       MasterCardInterbank #         Account #       Date card expires         Signature       Allow 4-12 weeks for shipment of first issue. Rates good only in U.S., Possessions, and Canada.	Signature 38C11D
	SAVE UP TO \$39	
	YES. Please send me ARCHITECTURAL RECORD for the period indicated.	ARCHITECTURAL RECORD P.O. Box 2023, Mahopac, N.Y. 10541
Please check the terms you wish:	<ul> <li>12 months (14 issues) \$39</li> <li>24 months (28 issues) \$59 A better buy with \$19 savings!</li> <li>36 months (42 issues) \$78 Your best buy with \$39 savings!</li> </ul>	Please check appropriate boxes: Architect Registered in state(s) of
Please answer all questions:	Name Title	Engineer     Owner/principal     Designer
	Company Type of firm	□ Interior Designer □ Draftsman □ Corp. Officer Title
This is a:	Mailing address         City/State       Zip         Business or       Home Address         New or       Renewal subscription       Payment enclosed         American Express       VISA       MasterCardInterbank #         Account #	Signature
	Possessions, and Canada.	38C12D
	SAVE UP TO \$39 YES. Please send me ARCHITECTURAL RECORD for the period indicated.	ARCHITECTURAL RECORD P.O. Box 2023, Mahopac, N.Y. 1054
Please check the terms you wish:	<ul> <li>12 months (14 issues) \$39</li> <li>24 months (28 issues) \$59 A better buy with \$19 savings!</li> <li>36 months (42 issues) \$78 Your best buy with \$39 savings!</li> </ul>	Please check appropriate boxes: Architect Registered in state(s) of
Please answer all questions:	Name Title Company Type of firm	Engineer  Owner/principal  Designer Interior Designer Draftsman
	Mailing address	Corp. Officer Title Student/School
This is a:	City/State     Zip       Business or     Home Address       New or     Renewal subscription     Payment enclosed       American Express     VISA     MasterCard Interbank #	
	Account # Date card expires Signature Allow 4-12 weeks for shipment of first issue. Rates good only in U.S., Possessions. and Canada.	Signature 38C13D



հակիստիկտիութիկտիկտիսութինո

chitects — \$25,000-85,000 Group One arch Executive Architectural Recruiters. Key sitions nationwide at all levels with Regional National firms. Experience in research/ velopment, health care, commercial, criminal tice, educational, institutional, industrial and liti-family projects. Confidential. No Fee. Inde salary requirements. 4917 Ehrlich Road, te 103, Tampa, FL 33624, (813) 969-0544.

hitectural Designer. Hours: 40 hours per ek. 9:00 a.m. to 5:00 p.m. Salary: \$21,828.00. Duties: Design and revision of architectural hs for commercial and residential projects, uding building site inspection and progress uation; responsible for some subcontractbudgeting and cost estimation. Duties to be formed without supervision. Education: st have a B.A. in Architecture. Experience: thave 1 year experience in the job offered. cial Requirements: Must be able to perform itectural drafting and drawing. Send rees to: Illinois Department of Employment arity, 401 South State Street — 3 South, Chip, Illinois 60605, Attention: Joan Haight, Refnce #8389-H, An Employer Paid Ad.

**itect** — **Util knowl of urban design, devel**rchit concepts for design & construction of iors/exteriors for comm'l & residential ects. Prepare working & perspective drawas well as construction documents. Coordiall designs, plans & specifications requiring of metric system. Must know architectural n of interiors & exteriors; must know metstem. Bach-Architecture; 2 yrs exp or 2 yrs xp in architectural position. \$28,000/yr. 40 k. Interested persons should apply to Job ce, P.O. Box 82, Winston-Salem, N.C. 2, or their nearest Job Service Office. Refer D. #NC 8905638.

tect/Project Manager. Progressive young tectural firm is one of the fastest growing ns in the U.S. Devoted to quality design, service, and profitable business practices. qualified personnel to fill growing work Resume, references, salary requirements pra/McGahey Associates in Architecture, kley Circle, Ft. Myers, FL 33907.

ssional Models: Premier Computerized CAM Architectural Model Making firm is g for a qualified manager. Background in ecture or engineering helpful. CAD expehelpful. Will train. Strong career opnity. Good salary. Send resumes to 3XM orated, 18 S. Strawberry St., Philadelphia, 106 Attention: Grant Lussier.

ect. Architectural and Engineering firm in Northern New England, offering posir commercial and institutional architecrojects. Professional registration and min-5 years experience required. Excellent s and opportunities in a growing firm. resume in confidence to Brian A. Ames, int, AMES Corporation, One Merchants angor, ME 04401. EOE.

### **POSITIONS VACANT**

University Architect — Auburn University, Auburn, Alabama. Auburn University is seeking applicants for the position of University Architect. Under general direction, participates in campus facilities plan; develops campus standards and purposes of same for adoption; coordinates the development of building programs for proposed construction; participates in project development through budget preparation, bid review and contract negotiation; participates in the identification of prospective architectural firms; supervises office staff; and perform other duties as directed. Candidates must possess a degree in Architecture; have at least five years experience as an architect, preferably with an educational institution; and be a registered architect. This position reports to the Assistant Vice President for Facilities. Auburn University is Alabama's largest university, with a student enrollment of over 19,000. Salary is competitive and fringe benefits are excellent. Applicants should send a current resume and statement of interest to: Ms. Mary Prather, Personnel Specialist, University Personnel Services, Auburn University, AL 36849, Auburn University is an equal opportunity, affirmative action employer. Minorities and women are encouraged to apply.

**Employment Opportunity. Electrical, Archi**tectural Drafter needed. A building specialist and graphics firm in Nashville, Tennessee is seeking to employ qualified drafter with 1 year experience and a B.S. degree in Engineering. Will be responsible for drafting electrical equipment working drawings and wiring diagrams used by construction crews and repairmen who erect, install, and repair electrical equipment and wiring in communications centers, powerplants, industrial establishments, commercial or domestic buildings, or electrical distribution systems, performing duties as a drafter. Delineates designs and details, using drawing instruments. Confirms compliance with building codes and detailing plans according to structural materials. The working conditions are nice and friendly. The position is permanent. Salary is \$9.00 per hour for a 40 hour week. Applicants apply to and send resume to: Job Service of Tennessee, C1-114 Cordell Hull Building, Nashville, Tennessee 37219. Attn: Ms. Jo Lyell. Ad paid for by an Equal Opportunity Employer.

Architects — Award - winning established, midwest firm seeks graduate architects with 3-5 years experience for a variety of challenging assignments. Unlimited growth opportunity for motivated, talented professionals. Diversified, stable client base includes projects of varying size and complexity requiring skills in design and management. Abundant cultural and recreational opportunity in low cost of living area. Resume to: Levin Porter Associates, Inc., 24 North Jefferson St., Dayton, OH 45402.

### TO ANSWER BOX NUMBER ADS

Address separate envelopes (smaller than 11" x 5") for each reply to:

Box Number (As indicated) Classified Advertising Center Architectural Record Post Office Box 900 NY 10108

### **BUSINESS OPPORTUNITIES**

Architect/Studio Owner. Practice architecture in studio setting using Techline, a sophisticated system of furniture and cabinetry. The designers and manufacturers of Techline are adding new Techline Studios to those already established. Studio owners use Techline in the design of residential, medical and other institutional interiors. At least one Studio partner must be in the design profession. Successful applicants must have management skills, enjoy client contact and a hands-on operation. We are an established architectural and building firm. Our goal is to develop mutually beneficial relationships with creative and ambitious individuals. Contact Marshall Erdman, Chairman, Marshall Erdman and Associates, 5117 University Avenue, Madison, WI 53705. (608) 238-0211.

## SEND YOUR Ad Copy *Fast* Via Telecopier

If you have a telecopier, just call the number below to see if your equipment is compatible. If you don't have a telecopier, call and we'll help you locate the nearest one. It could even be in your own firm or building.

To enable you to get your classified advertising typewritten copy into this section at the last possible minute, we've installed a XEROX 295 TELECOPIER (which also receives copy from other makes) in our New York home office.

NOTE: The Xerox 295 cannot accept photos or art, but as always, there is no charge for typesetting and layout service.

## CALL McGRAW-HILL (212) 512-6800



### **TREE STAMPS**

Treeline's crafted rubber stamps combine quality of hand drawn trees and people with speed and convenience of stamps. Write for free catalog.

TREELINE

Box 4679, Charlottesville, VA 22905

### **BOOKS FOR SALE**

### **FEES FOR ARCHITECTS!**

MELTON ARCHITECT'S SERVICES is a book of more than 200 pages that shows you the way to determine the minimum cost of Architect's Basic Service for more than 75 different types of buildings. It is 5½" x 8½" in size and has a beautiful leatherette back with wire roll binding and heavy weight pages for long life.

PREPAID \$29.95 Send to T. L. MELTON CO., P.O. BOX 2644 ATLANTA, GA 30301

### SPECIAL SERVICES

COMPLETE PREPARATION FOR THE REGISTRATION EXAMS

Architectural License Seminars (213) 208-7112 Box 64188 Los Angeles California 90064

### **OFFICIAL PROPOSAL**

### New York City Health and Hospitals Corporation Request for Proposals for Management Consulting Services in Connection with Public Sector Architecture/Engineering Design Organizations

The New York City Health and Hospitals Corporation, a public benefit corporation operating municipal hospitals, ambulatory health centers and long term care facilities, is seeking proposals from management consulting firms experienced in the analysis of large architecture/engineering design organizations.

Requests for Proposals may be picked up in person or requested by contacting: Mr. John Barry

Assistant Director — Capital Budget & Contract Control

& Contract Control New York City Health & Hospitals Corporation 346 Broadway, Room 522 New York, NY 10013

### (212) 566-8859

A Proposer's conference will be held on Tuesday, October 25, 1988 at the NYC Health & Hospitals Corporation, 125 Worth Street, 5th Floor Board Room, Room 520 at 1:00 p.m. All questions about the RFP will be entertained at that time.

All responses to the RFP are due at the above address by 5:00 p.m. on Thursday, November 10, 1988.

August 16, 1988

### SPECIAL SERVICES

**Cost Estimating, Quantity Surveys, Computer** Applications, Corp, DOD, GSA, VA. Construction Cost Systems, Chicago, (312) 858-5441; Tampa — (813) 887-5600.

### HIRE 1990 & 1991 GRADUATING ENGINEERS — NEXT SUMMER!—

First, it's in our industry's best interest to hold and encourage its life-blood by providing career-conscious undergraduate engineering students with meaningful summer job experience in their future profession.

Second, since there'll always be more anxious applicants than openings, you'll be able to select the cream of the crop, then evaluate them under "gameconditions" with an eye towards hiring them after they graduate. By filling out and returning the coupon below, your organization will be included in summer job listings to be featured in the January 1989 issue of McGraw-Hill's GRADUATING ENGINEER.

This edition will be distributed to 83,000 engineering students on over 300 campuses by Deans and engineering department heads.

Please supply the name of the person students should contact, and a phone number for our checking purposes only.

PLEASE PRINT OR TYPE

### Free summer job listing MAIL TO: ARCHITECTURAL RECORD/POST OFFICE BOX 900/NEW YORK/NY 10108

 NAME/TITLE of individual to be contacted
 Your Signature

 NAME OF ORGANIZATION
 Telephone (our use only)

 ADDRESS: Mailing address of your personnel office
 TYPE AND NUMBER OF STUDENTS SOUGHT:
 Architect
 Illustrator

 Mechanical or Civil Engineer/Computer Science/Draftsperson/Model Builder
 Woreside Students in the second sec

Louvers: Penn Ventilator Co., Inc. Brick: Acme Brick. Split-face block: Thurman. Entrance: Kawneer Co., Inc. Door pulls: Baldwin Mfg. Co. Glass block: Weck. Pendant luminaires: Sterner Lighting Systems, Inc. Recessed downlights: Capri Lighting. Terrazzo: Southwest Terrazzo Contractors. Paint: PPG Industries, Inc. Long-span joists: Vulcraft Div., Nucor Corp.

### Pages 112-113

Franklin Township Technical Center Beckhard Richlan/Brandt-Kubida, joint venture architects Precast concrete panels: Beavertown. Windows and doors: Kawneer Co., Inc. Wall-mount lighting: Trimblehouse Corp. Pavers: Merritt Brick Co.

### Pages 120-129

National Gallery of Canada Moshe Safdie-Design Architect Parkin/Safdie Architects and Planners.

Pages 120-123—Atrium framing: Ford Motor Co., Glass Div.; IBG Co. Tinted glass: Ford Motor Co., Glass Div. Laminate interlayer: Monsanto Co. (Saflex). Stone cladding on facade: Tadoussac Granite. Architectural precast coping: Schokbeton Quebec, Inc. Stainless-steel entrance: C. J. Rus Inc. Pavers: Ottawa Precast. Page 126—Fabric sun baffles: Mecho Shade Co. Pendant lighting Metallumen, Inc. Stone paving: Granicore. Recessed lighting: Lightolier.

Page 128—Railings: Mometal, Inc. Track lighting: Metallumen, Inc. Cast-gypsum vaulted ceiling: Formglass. Paint: Pratt & Lambert, Inc. Light diffusing screens at skylight: General Electric Plastics (Lexan). Wall covering: Stretch Wall Canada. Fabric: Scalamandrè.

## **From concept**

## to beautiful finish.



## ECI Metal Roofing Systems bring your ideas to life.

When crisp, clean lines are needed to show your roof design at its best, only ECI's broad line of metal panels can give you the choice you want. When your plan calls for just the right color to highlight a contour, ECI long-lasting metal finishes can stand up to the job. When you ask texture, style and shapes to blend into a new form, ECI architectural panels have the answers.

ECI metal roofing systems are a beautiful way to show your

designs at their best. And ECI is ready to help you break new ground in design—from planning to engineering to a network of builders that will make the installation go smoothly.

If you're ready to reach new heights in roof design, write for our free design manual for metal roofing systems. It's all you need to know to get started and all you need to know for your designs to stand the test of time.



Mail to: ECI Building Components, Inc. PO. Drawer C Stafford (Houston), Texas 77477, 713/499-5611 Telex: 910-880-4435 Fax: (713)499-0809

Offices and plants: Houston, TX/Amarillo, TX/Jemison, AL/Lodi, CA/Tualatin, OR/Lakeland, FL/ Williamsburg, MO. See the Yellow Pages under "roofing" for the ECI Authorized Builder in your area.

Bill Tom Construction is down Which project types? Still look 2002? Which regions? JECT DATE Honestly- We'll ned some HELP to answer these questions SIGNED DATE SEND PARTS 1 AND 3 - PART 3 WILL BE RETURNED WITH REPLY SIGNED

## F.W. Dodge, the Right Information at the **Right** Time

IF YOUR MARKET IS CONSTRUCTION F.W. DODGE CAN SHOW YOU A SIMPLER, SHORTER ROUTE TO SUCCESS.

Setting sales quotas. Writing marketing plans. Establishing sales forecasts. Building action plans. Determining market share. Analyzing territory performance. Finding areas of opportunity. Let F.W. Dodge deliver the information you need to make your job easier, more productive and more profitable. Help is just a phone call away.

## 1-800-541-9913






McGraw-Hill Information Services Company

1221 Avenue of the Americas Circle 82 on inquiry card New York, New York 10020





: bly installed Wiremold® 000 raceway with divider ies power circuits and a sinelephone cable.



a dedicated/isolated ground circuit is added to the same raceway; telephone service is doubled.



**TODAY:** now a cabling network adapter interfaces with a computer system and other tele/data equipment. Wiremold raceway still has room to grow!

# The wiring system you can't outgrow.

and your power, telephone data wiring as needed with iremold perimeter raceway em. Now, you can get at your ng whenever you want to. All do is remove the Wiremold way covers and lay in the addial wiring and fittings: electrical er in one compartment, low ge data and phone cables in the r. That's the distinct advantage mold perimeter raceway has conventional wiring systems. Wiremold raceway system you ready to grow. Maybe change your office layout. Or add new factory equipment. aps you bring in more sophised telecommunications oment. Or add additional cables. There's capacity for and more. So thing's

updated quickly and efficiently.

Large capacity Wiremold perimeter raceway comes in a range of sizes and finishes. Available in baked enamel finish, satin anodized aluminum or plastic, they can be used as is or painted to match or contrast. Available, too, are all the interconnecting fittings you need to extend and expand your raceway system, one that can grow as your business needs grow.

If you're renovating or retrofitting a building, Wiremold raceway reduces the high cost of labor and general disorder involved in breaking through walls – not just today but in the future. Designing a new building? It makes good sense to design in, from the beginning, a Wiremold perimeter

raceway system – so you're prepared for future expansion of your wiring needs.

To view a specially-prepared video about Wiremold perimeter raceway systems, call 1-800-621-0049 (In Connecticut 1-800-992-2277).



Installed at desktop level, the Wiremold perimeter raceway in this office handles both standard power and low voltage communications wiring.

For a fact-filled color brochure, write today to The Wiremold Company, Electrical Division, 60 Woodlawn Street, West Hartford, CT 06110-0639.



Circle 83 on inquiry card

Removable covers make it easy to quickly access and update power wiring, telephone and data network cables.

## Armstone<sup>™</sup> Honed Finish Floor Tiles

Designer: Schafer Associates, re-Designer: Schafer Associates, re-Carson Pirie Scott, Carson Pirie Scott, Vorth Riverside, IL



Foot traffic won't dull the beauty of this Armstone<sup>™</sup> cast marble Honed Finish floor. A finish as deep as the tile is thick means the original elegant gloss will be constantly renewed. Maintenance is easy.

A palette of 31 colors in Polished and Honed Finishes amplifies color and design choices.

Available in 12," 241/4" and selected 48" squares.

For more information on Armstone<sup>™</sup> Honed or Polished Finish tiles and wall panels contact your distributor or ArmStar.



Through-tile finish, color and pattern.

(

An affiliate of Armstrong World Industries and Sbell Oil Company + P.O. Box 820, 307 Industrial Park Blvd. + Lenoir City, TN 37771 + (615) 986-4040



Reynolds Smith & Hills is a charter subscriber to CodeCONTROL, an information service which provides building regulatory information. CodeCONTROL provides building, mechanical, energy, plumbing, fire prevention, handicapped accessibility and Life Safety<sup>R</sup> code information specific to each subscriber's project and location.

Subscribers can request applicable code information by completing a checklist description of their project through PC software or through a manual checklist. John Sorce describes CodeCONTROL:

"All architects and engineers think differently. Before we implemented CodeCONTROL, architects and engineers would perform their own code searches, and even



with a checklist, each was a little different. CodeCONTROL enforces consistency as well as thoroughness for each project."

"Quality Assurance is a major part of Reynolds Smith & Hills' operation. We have a Vice President of Quality Management whose charter is to develop, update and implement quality assurance and control procedures. One part of our quality assurance program is on going quality training in procedures such as code searches and quality checking. CodeCONTROL fits in perfectly."

"CodeCONTROL provides a road map for each project. We request a Global Report early on. From the beginning we know what kind of requirements are involved. The Global Report gives us all the applicable code information for the specific project."

Codeworks Corporation, 1225 Nineteenth Street, N.W., Suite 750 Washington, D.C. 20036 (202) 778-6300 (800) 634-2633

## "CodeCONTROL enforces consistency as well as thoroughness..."

John Sorce is Senior Director of Architecture for Reynolds Smith & Hills, a Jacksonville, FL architectural, engineering and planning firm with over 1600 employees. Founded in 1941, Reynolds Smith & Hills has recently become one of the Hunter Companies.



Circle 85 on inquiry card



National Museum of Modern Art/Maki and Associates, Architects



When Deborah Dietsch talks design, architects get design ideas.



Trained in architecture and preservation, editor/writer Deborah Dietsch has contributed to a number of design magazines and was former Special Features Editor of Interiors. She is now part of the largest, most experienced, most professional editorial team in the field.

It's the team that delivers more interiors editorial to architects—more pages, more photographs—than any other architectural magazine.

You read Architectural Record because of editors like Deborah Dietsch. Advertisers use Architectural Record because of readers like you.

Architectural Record, it all begins with an editor.







# Solve all your wood problems with Malaysian hardwoods.

Malaysian hardwoods have earned a worldwide reputation for their versatility, quality and durability. Over 100 commercial species offer a tremendous range in physical, mechanical and working properties. Whatever your needs, Malaysian hardwoods have the fitting solution. Here's how:



Used in varied applications - as structural building components to flooring, panelling, superior joinery and furniture. Malaysian hardwoods like the popular Merantis, Keruing, Kempas, Kapur and Merbau have found ready markets in Europe, Australia, Taiwan, Japan, USA and West Asia...and new woods like the Rubberwood, Kembang Semangkok (Samrong), Mengkulang, Sepetir, Nyatoh and Balau are already making successful inroads into world export.

### Attractiveness

Beautiful. Warm. Rich. With a wide range of colour, texture, density.

### Durability

Resilient too. Specially kiln-dried and treated for long life reliability and low maintenance

### **Quality Control**

Guided by the Malaysian Grading Rules, stringent checks and tests ensure maximum defect-free wood. Reliability

Malaysian exporters are capable of prompt and reliable sevice backed by skilled and experienced manufacturers.

### The experienced back-up of MTIB

The Malaysian Timber Industry Board (MTIB) provides advisory sevices on marketing, utilization, quality control and shipping. We furnish overseas clients with essential and specialized information on timber-based industries in Malaysia and we also co-ordinate the activities of more than 1,000 organizations involved in the manufacture and export of timber products in Malaysia.

Whatever your needs, contact us. We can help you select the right wood for your specific requirement.



## THE MALAYSIAN TIMBER INDUSTRY BOARD

(Ministry of Primary Industries) 5th Floor, Bangunan Sateras, • Jalan Ampang • P.O. Box 10887 50728 Kuala Lumpur • Malaysia • Tel: 03-2486233 (12 lines) Telex: Maltim MA 30993 • Cable: MASKAYU, KL



## Last-O-Coat®

The coating that keeps masonry buildings dry now carries a 10-year standard warranty based on over 30 years of on-the-job performance.

For more details, CALL TOLL FREE

### 1 800 321-3444. In Canada, Call 216-650-4070 collect.



\*1988 The Flood Company

THE FLOOD COMPANY Hudson, Ohio 44236


764-014

Circle 89 on inquiry card



Circle 90 on inquiry card

# Carry it with you. Transportable Cellular Phone



e antenna and portable adapter extra. \*\*Radio Shack revolving credit. Payment ry depending upon account balance. Prices apply at participating Radio Shack ind dealers.

## Radio Shack's CT-201 puts the whole world in your hand!

Use in your car,

or go portable and

A Full-Featured Mobile Phone for Only \$999. Now you can make and take calls from your car, truck or van. You can stay in touch while going to and from work, on a service call or making a delivery. You'll be able to confirm meetings and appointments in advance to avoid wasted trips, as well as receive important messages from home, office and customers.

The CT-201 Can Go Where You Go! Just snap on the Portable Adapter Pack and you can easily use the

CT-201 away from your vehicle. Carry it with you to make calls at a job site, in a rental car, aboard a pleasure boat—wherever there's cellular service. The 3-watt output is five times the power of many other portables for maximum range and clear sound. The CT-201 also features the 832-channel capacity now being used in some cellular cities.



Turn the CT-201 into a Portable for Only \$159.80. You'll get the Portable Adapter Pack (17-203), which includes a portable antenna, DC power adapter/charger with auto lighter plug and shoulder strap; two rechargeable batteries (23-181); and an AC Charger (17-202).

You Can Be Sure of Quality Service and Support. Radio Shack handles the start-up paperwork, obtains your personal cellular telephone number and programs your phone right in the store. The CT-201 is backed by a One-Year Limited Warranty, which covers both parts and labor. Service is available at 7,000 participating Radio Shack stores and dealers nationwide.

**Come In Today for a No-Cost, No-Obligation Demon-stration.** Whether for business, family or personal use, the CT-201 (17-1005) is an excellent investment at only \$999\*, or \$50 per month\*\*.



# ORHUSIC

# Ceramic-On-Steel Melds High-Tech With High Style.

breed of ceramic-on-steel panels as beautiful as they are functional. By a new, proprietary process, we can fuse a limitless range of colors, patterns or graphics into the wall surface.

AllianceWall's COLORFUSION panels are virtually indestructible. They won't chip, crack, mar or fade, and they are scratch-, heat- and chemical-resistant.

nly AllianceWall makes COLORFUSION,™ a unique They're easier and less expensive to install than conventional wall surface materials. And they're maintenance-free.

Nice to know that ceramic-on-steel now gives you endless design possibilities. And that it will keep your design intact...a long way into the future. Write or call for more information on American-made COLORFUSION panels.

Ask about our other new metallic, matte and graphic surfaces. AllianceWall Corporation • Box 920488 • Norcross, Georgia 30092 • (404) 447-5043 • TWX 810-766-0436 • FAX 404-446-5951

## LIANCE



AllianceWall's ceramic-on-steel panels, left to right: Exterior, Paragon Building, Houston; Exterior, CIGNA Regional Office Buildings; Interior applications and escalators, Liege Hospital, Belgium; Graffitti-resistant walls, Elevator Manufacturers Worldwide: Exterior and jetways. Cedar Rapids Airport.



Circle 93 on inquiry card

ion Centers located throughout the U.S.

Architectural Record October 1988 187

Circle 95 on inquiry card

## **Advertising index**

For detailed data, prefiled catalogs of the manufacturers listed below are available in your 1988 Sweet's Catalog File as follows.

### (G) General Building & Renovation

- (E) Engineering & Retrofit
- (I) Industrial Construction & Renovation
- (L) Homebuilding & Remodeling
- (D) Contract Interiors

Pittsburgh Corning Corp., 32; 22
[G-E-I]
(800) 992-5769
Plan Hold Corp., 158-159; 70
(800) 854-6868

### R

Radio Shack, 185; 91 Raynor Garage Doors, 136; 56 [G] (800) 545-0455 Red Cedar Shingle & Handsplit Shake Bureau, 32; 23 Robertson Bldg. Products Group, H.H. Robertson Co., 74; 52 [G-E-I] (412) 928-7500 Rohm & Haas, 76-77; 53 [G] Russwin Div., Emhart Hardware Group, 166; 77 [G] (203) 225-7411

### 1

Sargent & Co., 17; 12 [G] (203) 562-2151
Sloan Valve Co.- Plumbing Div., 27; 18 [G-E-I]
Soleil Shutters, Inc., 33; 29 (212) 430-7823
Stanley Magic-Door, Div. of The Stanley Works, 164; 75 [G] (800) 232-3663
Steel Joist Institute, 139; 58
Stevens Elastomers Div. of J.P. Stevens & Co., 146; 61 [G-I] (800) 848-4400
Sto-Industries, Inc., 12-13; 8,9 [G] (800) 851-5533

Stow & Davis, 22-23; 15 Summitville Tiles, Inc., 138; 57 [G]

### U

United Technologies, 68-69; 48 [G]
USG Industries, Inc.- Interior Durock, 36; 31 [G-L]
USG Industries, Inc.- Exterior Durock, 40; 33 [G-L]
USG Interiors, Inc., 155; 67, Cov. IV; 100 [G-E-L-D]

### V

VersaCAD Corporation, 148; 62 (714) 960-7720 Versatec, a Xerox Company, 144; 60 (800) 538-6477

### W

Weather Shield Mfg., Inc., 44-45; 3. (715) 748-2100 Wilsonart, 54; 40 (800) 433-3222 Wiremold Co., Inc., 179; 83 (203) 233-6251

AllianceWall Corp., 186; 92 [G] (404) 447-5043 Aluma Shield Industries, 62; 44 [G] (904) 255-5391 American Gas Association, 49; 37 American Glass Light Co., Inc., 32Ec: 26 (212) 213-1200 American Standard, 20-21; 14 (800) 821-7700 Andersen Corp., 50-51; 38 [G-L] (800) 635-7500 Architect's Book Club, 168 to 171 (800) 2-MCGRAW Architectural Precast Assn., 165; 76 (317) 251-1214 Armstar, 180; 84 [G-D] (615) 986-4040 Armstrong World Industries, Inc., Cov.II-1; 1, 2-3; 2 [G-E-D]

в

(800) 233-3823

BASF Corp.- Fibers Div., **60-61**; 43 [G-E-L-D] (704) 667-7713 Best Western International, **167** (800) 528-1234 Besteel Industries, **32Sa**; 28 (800) BESTEEL Big Show, The, **32Ed** (305) 477-0303 Bilco Co., **64**; 46 [G-E-L] (203) 934-6363 Bradley Corp., **34**; 30 [G-E-I] (414) 251-6000

### С

CNA Insurance, 38; 32
(312) 565-2424
Codeworks Corporation, 181; 85
(202) 778-6300
Commonwealth Aluminum, 56; 41
(800) 556-1234
Computer Associates, Inc., 142; 59
(800) 533-2070
Construction Fasteners, Inc., 189; 96
(215) 376-5751

### D

Dataprint Corp., 187; 93
(800) 227-6191
Delta HDF, 153; 66
Dodge, F.W., Div., McGraw-Hill
Information Systems Co., 178; 82
(800) 541-9913
Dor-O-Matic, Div. of Republic
Industries, Inc., 156; 68 [G]
(800) 543-4635
Dover Elevator Systems, Inc.,
42-43; [G-I]
(601) 393-2110

Dow Corning Corp., 48; 35 [G-E-I-D] (800) 346-9882
DuPont Co.- Hypalon, 16; 11 [G] (800) 441-7111
DuPont Co.- Textile Fibers, 30-31; 20 [G-D] (800) 448-9835
Duro-Last Roofing, Inc.,52; 39 [G-E] (800) 248-0280

### ....

E

ECI Building Components, Inc., 177; <sup>81</sup> [G] (713) 499-5611
Elkay Mfg., Inc., 5; 3 [G-E-I] (312) 986-8484
Expoconsul International, Inc., 32Eb, 2 page advertising supplement included with Eastern copies only

### •

(800) 873-EXPO

Flood Co., 184; 89 [G-L]
(800) 321-3444
Follansbee Steel Corp.,24-25; 16 [G]
(800) 624-6906
Formica Corp., 80; 55
(800) 524-0159

### G

General Electric - C&I Lamps, 18-19; 13 [G-E-I-D] (800) 523-5520
General Electric - Plastics, 152A to 152D; 65
Georgia-Pacific, 72; 50,51 [G-I-L-D] (800) 225-6119
Glen Raven Mills, Inc., 10-11; 7 [G] (919) 227-6211

### н

Haworth, Inc., 70; 49 (800) 344-2600 Haws Drinking Faucet Co., 65; 47 [G-E-I] (415) 525-5801 Helios Industries, Inc., 58; 42 [G] (415) 887-4800 Homasote Co., 26; 17 [G] (609) 883-3300 HWH Corp., 32Ee; 27 (215) 661-2000

### Ι

Innovative Marble and Tile, Inc., 157; 69 [G-D]
(516) 752-0318
International Granite & Marble Co., Inc., 32Ea; 24 [G]
(201) 869-5200
Interpane Coatings, 172; 79 [G-E]
(608) 764-5461 J Japan Digital Laboratory Co., Ltd. (JDL), **150**; *63* (805) 495-3451

### ζ.

Kalwall Corp., 163; 74 [G]
(603) 627-3861
Kawneer Co., Inc., 173; 80 [G]
Kohler Co., 6; 4 [E]
Kroin, Inc., 137; 6 [G]
(617) 492-4000
Krueger, 8-9; 5 [G]

### L

 Landscape Forms, 32; 21 [G]
 (616) 381-0396
 Lighting Services, Inc., 187; 95, 189; 97

### M

Machin Designs (U.S.A.), Inc., 160; 71 [G-L] (203) 834-9566 Malaysain Timber Industry Board, 184: 88 Marble Institute of America, 63; 45 (313) 476-5558 Marvin Windows, 28-29; 19 [G] (800) 328-0268 MBCI, 162; 73 McNichols Co., 184; 90 [E-I] (800) 237-3820 Mitsubishi Chemical Industries America, Inc., Cov. III; 99 [G-D] (800) 422-7270 Monsanto Chemical Co.- Saflex Sound Control, 160-161; 72 [G-E] (800) 325-4330

### Ν

Neenah Foundry Co., 187; 94 [G-E] (414) 725-7000 Norco Windows, Inc., 78-79; 54 [G] (715) 585-6311

### Р

Pella Rolscreen Co., 14-15; 10
[G-L-D]
(512) 628-1000
Petersen Aluminum Corp., 151; 64 [G]
Pflow Industries, Inc., 190; 98
(414) 462-8810
Philips CPMS, 48B-48C; 36

## Sales offices

### **Main Office**

McGraw-Hill, Inc. 1221 Avenue of the Americas New York, New York 10020

Publisher Ted Meredith (212) 512-4685

Associate Publisher Roscoe C. Smith III (212) 512-2841

### **District Offices**

### Atlanta

1170 Ashford-Dunwoody Road Atlanta, Georgia 30319 Gregory Bowerman (404) 252-0626

Boston 07 Boylston St. Soston, Massachusetts 02116 ouis F. Kutscher (203) 968-7113

### hicago

45 N. Michigan Ave. hicago, Illinois 60611 nthony Arnone, (312) 751-3765 homas P. Kavooras, Jr., 12) 751-3705

### leveland

Public Square eveland, Ohio 44113 eorge Gortz (216) 781-7000

### enver

00 S. Alton Ct. Suite 111 glewood, Colorado 80112 hn J. Hernan (303) 740-4630

uston

0 W. Tidwell, Suite 500 uston, Texas 77040 ckwood Seegar (713) 462-0757

President Market evelopment eral Government l R. D'Armiento K Street NW e 1170 hington, D.C. 20006 ) 463 - 1725

### rseas Offices

hkfurt/Main gstraBe 19 kfurt/Main, Germany

field Vest St ield S14ES, England

aracchini No. 1 . Italy

aubourg St-Honoré Paris, France

Director of Business and Production Joseph R. Wunk (212) 512-2793

Director of Marketing Camille Padula (212) 512-2858

Classified Advertising (212) 512-2556

### Los Angeles

Media Sales Associates 23232 Peralta Drive Laguna Hills, Calif. 92653 William W. Hague (714) 859-4448 Richard Ayer

### New York

1221 Avenue of the Americas New York, New York 10020 Laura Viscusi (212) 512-3603

### Philadelphia

1234 Market St. Philadelphia, Pennsylvania 19107 Frank Rose (215) 496-4966 PA (203) 968-7112 CT

Pittsburgh 6 Gateway Center, Suite 215 Pittsburgh, Pennsylvania 15222 George Gortz (412) 227-3640

San Francisco Media Sales Associates William W. Hague (415) 345-0522 Richard Ayer

Stamford 777 Long Ridge Road Stamford, Connecticut 06902 Louis F. Kutscher, (203) 968-7113 Frank Rose, (203) 968-7112

Cost Information Systems McGraw-Hill Information Systems Co. Percival E. Pereira P.O. Box 28 Princeton, N.J. 08540 Toll Free 800/527-5295 N.J. (609) 426-7300

Tokyo 2-5, 3-chrome Kasumigaseki, Chiyoda-ku Tokyo, Japan

South America Empresa Internacional de Comunicacoes Ltda. Rua da Consolacao, 222 Conjunto 103 01302 Sao Paulo, S.P. Brasil

The industry's first bi-metallic stainless fastener designed to be the last one your roofing system will ever need. **25-YEAR WARRANTY** 

## FOR ROOFING APPLICATIONS The rust is history.

### Circle 96 on inquiry card

DEKFAST

ONSTRUC

19610

FASTENERS.

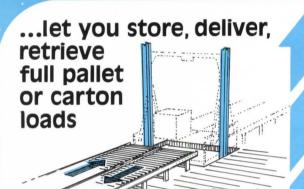


### THE MUSEUM LIGHT

A favorite of museum lighting directors across the country, this compact low-voltage spotlight has a build-in dimmer to let you cast just the right amount of light on the subject. For an information kit, write on your letterhead to: Lighting Services Inc, Industrial Park Rt. 9W, Stony Point, NY 10980-1996 (914) 942-2800 Circle 97 on inquiry card



## Pflow Vertical Material Handling Systems FULLY AUTOMATIC



Complete turnkey installation

- Vertical travel to 100 feet
- Serve any number of levels
- Multiple loading/unloading stations
- Gravity or live roller feed or discharge
- Programmable controllers or relay logic controls

We have a system to fit your needs. Get the complete story. Ask for Pflow's Conveyor Systems Planning Package. Contact:



5045 North 35th Street • Milwaukee, WI 53209 Telephone (414) 462-8810

Circle 98 on inquiry card

# **Use your STAC number!**

XXXXXXXXXXX5-DIGIT 69699 6400 009876543-2 FEB90 S07 TERRY DOE, TD & ASSOCIATES 128 MAIN STREET ANYTOWN IL 69699

eed product information *fast*? Your Architectural Record *Subsc Telephone Access Card* number can help *speed* information to about any product or service (advertised or new products/m facturers literature items) described in this issue.

Architectural Record's exclusive STAC number system enables you to and key your "more information" requests directly into our compute touch-tone telephone. Your personal STAC number is conveniently *above* your name on the mailing address label for each issue. IMPORT Your STAC number starts *after* the first four numbers and is separated them by a space. If your STAC number starts with one or more zeros, it them, as well as the hyphen. (For example, the STAC number on the label is 98765432.)

Soon after your call, advertisers can access your requests by phone fro computer, and start speeding information to you. So when you need inf tion fast, free help is as close as your STAC number. And STAC serv available to you 24 hours a day, seven days a week.

### **BEFORE YOU DIAL:**

- Write your STAC number in the boxes in Step 4 below. Do not add leading zeros.
- Write the Reader Service numbers for those items about which you want more information in the boxes in Step 6. Do not add leading zeros.

### CALL STAC:

 Using a standard touch-tone telephone, call 413/ 442-2668, and follow the computer-generated instructions.

### ENTER YOUR STAC NUMBER AND ISSUE NUMBER:


4. When the recording says, "Enter your subscriber number..." enter your STAC number by pushing the numbers and symbols (# or\*) on your telephone keypad. Ignore blank boxes. Enter:

**5.** "Enter magazine code and is-

sue code..." enter these numbers and symbols: [2] [5] [#] [1] [0] [8] [#] [#]

### ENTER YOUR INQUIRIES:

6. When the recording says, "Enter (next) inquiry number..." enter the first Inquiry Selection Number, including syr from your list below. blank boxes. Wait for the pt before entering each quent number (maxim numbers).



### END STAC SESSION:

 When you have entere Inquiry Selection Num the recording prompt next inquiry number,' call by entering:

\* \* 9 1 # #

If you are a subscriber and need assistance, call 212/512-3442. If y a subscriber, fill out the subscription card in this issue, or call Arc Record Subscription Services at 914/628-0821.

22-67B





## The Lightweight, Rigid, Bendable Composite Material.

ALPOLIC combines beauty with superior flatness and easy workability. Used for exterior sheathing, display panels, sign boards, and other applications, it resists weather and corrosion. Used for interior applications such as displays, it will enhance the beauty of your designs.

ALPOLIC is available in silver, light bronze, dark bronze, gold and black anodized and painted in a range of colors.



e Lightweight, Flexible, Unbreakable rror For Exterior Use And Where midity Is High.

bors and Outdoors, A-LOOK EX supplies the active beauty of a mirror. You can bend it, cut it hang it. It's ideal for store fronts, eaves, entrance s and signs as well as for any variety of indoor ications including spas, bathrooms and other s subject to humidity. The fluoride resin surface -LOOK EX provides outstanding weatherability resistance to humidity.





# Minimum texture. Maximum acoustics.

Ceiling solution: ACOUSTONE® Frost Panels and DONN® FINELINE™ Grids.

At last, the elegant answer to sound control. Lightly textured FROST panels with FINELINI Grid have an STC range of 45 t That's an appearance/perform package you couldn't get befor

Have a ceiling that gives you less. And more. Contact: USG Interiors, Inc., 101 South Wael Drive, Chicago, IL 60606-4385 Dept. **AR1088** 

Interiors from every ang

## **USG Interiors, Inc.**

© 1988 USG Interiors, Inc. Trademarks owned by USG Interiors, Inc.: ACOUSTONE, DONN. Circle 100 on inquiry card