
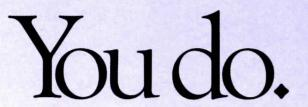


Amstrong introduces a ceiling we don't design.





Introducing Syllables, the ceiling whose look depends on you.

Syllables is a collection of highly decorative, in-relief, acoustical ceiling systems. Each one contains various, distinctly different panel designs.







Arrange these panels any way you choose to create your own ceiling design.

Despite its intricate look, a Syllables ceiling requires no extensive design time. And it's available for immediate delivery.

For a portfolio, call 800 233-3823 and ask for Department Syllables. Armstrong

Circle 1 on inquiry card

On returning from a trip, I belatedly read RECORD's November 1985 issue and was delighted with the editorial on licensure for landscape architects. I was frankly dumbfounded by the AIA's position. The professions have all grown sufficiently complex that their increasing interdependence would seem to have precluded an action that seemed rather parochial in these ecumenical times. Licensure for landscape architects has been a matter of fact for over 25 years now and, as you point out, certainly does not preclude architects from practicing in areas where they have skills. It simply protects the right of the public to know it is dealing with competent professionals in the landscape architectural field. Again, in the rather complex area of largescale community planning, we frequently will end up with a team representing up to 20 different professional disciplines, some of which we may have in-house but the vast majority of which are retained from the best professionals available. Clearly, in those instances where licensure is indicated, we would of course hire a licensed professional. Edward D. Stone, Jr., FASLA Fort Lauderdale, Florida

I want to congratulate you on your editorial "Housing the homeless—a challenge to architects" [ARCHITECTURAL RECORD, January 1986, page 15]. I recently was retained by the Boston Society of Architects to help enhance its public service impact, and one of my very first media submissions concerned the involvement of BSA members in housing the homeless. It is also my understanding that the BSA cosponsored the national resolution on the subject.

It is only by banding together and

by increasing both the professional and nonprofessional awareness of this pressing issue that we can as a society solve the problem of housing the homeless.

Lois E. Boemer  $Boemer\ Associates$ Marketing and Communications

Helene Lipstadt's review of Modernism in America, published in the November 1985 RECORD [page 89] contains an error. Eero Saarinen, rather than his father Eliel, placed fifth at Wheaton. In a sense, Eero's presence as a premiated entrant represents a coming of age of his commitment to modernism, and Eliel's background presence an indication perhaps of the gap emerging between them. The elder Saarinen had begun to be known as "Pappy," at once a term of endearment and a benign honorific reflecting the feeling of a

new generation that he was somewhat old hat.

Interestingly, Eero submitted his Wheaton entry while he was employed in New York at the office of Norman Bel Geddes; it was his coworker there, Caleb Hornbostel, who won first place (with Richard Bennett). Peter C. Papademetriou, AIA ProfessorSchool of Architecture Rice University Houston

As an architect who began practicing in the Wright/Mies/ Corbusier era with its freedom from eclectic imitation and its emphasis on the honest use of materials and structure, I have been baffled and dismayed at the apparent acceptance of the so-called Postmodern style. What I assumed to be a passing fancy, about as significant as tailfins on cars, has seemingly become not only accepted but fashionable. How can so many be so misguided?

I believe I got a glimmer from the initial editorial of the new editor of ARCHITECTURAL RECORD, Mildred F. Schmertz, in the October 1985 issue.

The second paragraph starts off with the recognition that, for most of us (readers and architects), the primary interest is in the design of buildings. The next sentence is the tip-off: "While making our own esthetic judgments as editors and writers, we also offer editorial space to architects, planners, critics, or historians who have devised compelling theoretical formulations to justify a particular design approach." [Italics added in both cases.] We know from experience, bitter experience, that the esthetic judgments of editors and writers lean toward (or rather topple over into) the aggrandizement of the Postmodern style. Presumably this occurs because Postmodern building yields reams of copy, as one might expect from a collection of Classical sight gags and gimmicks. It should not surprise you editors that most architects are not concerned with design conjecture but do care intensely about physical beauty. Jo Paul Tognstad, AIA Honolulu

Corrections Willis N. Mills, Jr., of SMS Architects is working in joint venture with Skidmore, Owings & Merrill on Metro Center in Stamford, Connecticut [RECORD, January 1986, page 61].

RECORD should have credited Jack Chandler & Associates as landscape architects for the Lieff house (November 1985, pages 142-143).

Through April 15 Mies van der Rohe Centennial Exhibition, including photographs, drawings, and models, as well as full-scale artifacts and furniture; at the Museum of Modern Art, New York City. March 4 through May 25
Built for the People of the United
States: 50 Years of TVA Architecture, showing drawings

and photographs, organized by the Art and Architecture Gallery of the University of Tennessee; at the National Building Museum, Pension Building, Washington, D. C. March 19-21

Westweek, furniture exhibits and seminars on contract interior design; in Los Angeles.

April 8 One-day seminar on roofing inspection, maintenance, and repair, sponsored by the University of Toledo; at the University of Toledo, Ohio. For information: The University of Toledo, Division of Continuing Education, 2801 W. Bancroft St., Toledo, Ohio 43606 (Attn: I. Kaufman) (419/537-2031). April 13-15

Conference on "Frank Lloyd Architecture," with papers, panels and a bus tour of Wright houses; in Ann Arbor, Mich. For information: The University of Michigan Conference Department, 200 Hill St., Ann Arbor, Mich. 48104 (313/764-1300).

April 24-25 Symposium on "New Regionalism: Tradition, Adaptation, Invention," sponsored by the Center for the Study of American Architecture, School of Architecture, The University of Texas at Austin; at Jessen Auditorium, The University of Texas at Austin. For information: Patricia Henderson, Coordinator, Center for the Study of American Architecture, The University of Texas, Austin, Tex. 78712 (512/471-1922).

May 3-6 The Pan Pacific Lighting Expo Conference, cosponsored by the American Institute of Architects, California Council, the American Society of Interior Designers, Northern California and Peninsula Chapters, the Institute of Business Designers, Northern California Chapter, and the Illuminating Engineering Society, Golden Gate Section; at San Francisco. For information: Andrea Hoppe, Conference Director, Pan Pacific Lighting Exposition, 2 Henry Adams St., San Francisco, Calif. 94103 (415/621-4761).

ARCHITECTURAL RECORD (Combined with AMERICAN ARCHITECT, and WESTERN ARCHITECT AND ENGINEER) (ISSN0003-858X) March 1986, Vol. 174, No. 3. Title@ reg. in U.S. Patent Office, copyright@ 1986 by McGraw-Hill, Inc. All rights reserved. Indexed in Reader's Guide to Periodical Literature, Art Index, Applied Science and Technology Index, Engineering Index, The Architectural Index and the Architectural Periodicals Index. Every possible effort will be made to return material submitted for possible publication (if accompanied by stamped, addressed envelope), but the editors and the corporation will not be responsible for loss or damage. Executive, Editorial, Circulation and Advertising Offices: 1221 Avenue of the Americas, New York, NY 10020. Officers of McGraw-Hill Information Systems Company: President: Richard B. Miller; Executive Vice Presidents: Frederick P. Jannott, Construction Information Group; Nussell C. White, Computers and Communications Information Group; J. Thomas Ryan, Marketing and International. Senior Vice Presidents: Francis A. Shinal, Controller; Senior Vice Presidents: Francis A. Shinal, Controller; Senior Vice Presidents: Fraction Fublications. Group Vice President: Peter B. McGuen, Communications Information. Vice Presidents: Fred O. Jensen, Planning and Development; Michael J. Koeller, Human Resources. Officers of McGraw-Hill, Inc.: Harold W. McGraw, Jr., Chairman; Joseph L. Dionne, President and Chief Executive Officer; Robert N. Landes, Executive Vice President, Editorial; George R. Elsinger, Vice President, Circulation; Ralph R. Schulz, Senior Vice President, Editorial; George R. Elsinger, Vice President, Circulation; Ralph R. Schulz, Senior Vice President, Editorial; George R. Elsinger, Vice President, Circulation; Ralph J. Webb, Vice President and Treasurer. Associated Services/McGraw-Hill Information Systems Co. Sweet's Catalog Files (General Building, Engineering, Industrial Construction, Interiors), Dodge Mulging Cost Services, Dodge Reports and Bulletins, Dodge/SCAN Microfilm Systems, Dodge

Windsor, Ontario, Canada. Registration Numbe 9617.

Postmaster: Please send address changes to: Fulfillment Manager, ARCHITECTURAL RECORD, P.O. Box 2025, Mahopac, NY 10541. THIS ISSUE is published in national and separate editions. Additional pages or separate editions numbered or allowed for as follows: Eastern Section 32Ea through 32Ef. Western Section 32Ea through 32Wf. Northern Section 32Na through 32Nb. Southern Section 32Sa through 32Sb.

# Sound Attenuation / The Blankets



# Life safety insulation with a sympathetic ear ... up to 62 STC worth!

Now, the fire blanket that has no equal for life safety provides systems with high STC, too! Comparative fire tests show this superior high melt mineral fiber insulation protects partition framing members significantly longer than glass fiber insulation.

THERMAFIBER SAFB, for short, stands taller in sound attenuation performance, too. Millions of sound-retarding air pockets deliver from 45 to 62 STC's when in-

stalled in stud cavities of USG partition assemblies.

That's where USG unit systems responsibility comes in strong! Steel studs. Gypsum board. Joint treatment. Acoustical sealant. Screws. You name it. We make, market and test everything you need for dependable systems performance. See your USG Representative for specifics. Or write to us at 101 S. Wacker Dr., Chicago, IL 60606-4385, Dept. AR386.

UNITED STATES GYPSUM COMPANY BUILDING AMERICA





Leave it to Leviton! Here's a line of decorator wiring devices that adds all the value you look for in a designer collection without adding all the cost. In fact, a typical residential installation can be equipped throughout with elegant Decora for only about \$85.00 to \$175.00 more than ordinary-looking devices would cost.\*

Rocker switches, receptacles, combination devices, wallplates, and touch dimmers. Available in ivory, white, mahogany, and ebony, with contrasting touch plates for dimmers in gold and silver. Matching is simple, contrast is smart. Overall schemes

and design concepts are enhanced, never compromised. Aesthetic appeal is universal, so Decora is equally at home in residential, commercial and institutional settings.

Switches and Receptacles are available in 15 and 20 amp ratings in most popular configurations and wiring methods. Switches can be plain, illuminated or custom-imprinted. All Decora devices are specification grade, meet or exceed UL standards, are easily installed, and are of rugged construction despite their trim good looks.

But beauty is in the eye (and hands) of the beholder. So, if you'll get one of your business cards into our hands, we'll get a free sample Decora rocker switch and matching wallplate into yours. See for yourself how Decora will enhance your next design without overly enhancing the cost!

Leviton, 59-25 Little Neck Parkway, Little Neck, N.Y. 11362.



Leviton. New opportunities through technology.

\*Based on a seven to ten room house using an average switch/receptacle mas specified by local electrical codes



Editor Mildred F. Schmertz, FAIA

Managing editor Carolyn De Witt Koenig

Senior editors
Herbert L. Smith, Jr., FAIA
Charles K. Gandee
Douglas Brenner
Grace M. Anderson
Margaret F. Gaskie
Paul M. Sachner
Charles K. Hoyt, AIA

Associate editors Darl Rastorfer Deborah K. Dietsch

Assistant editor
Karen D. Stein, new products

Production editor Annette K. Netburn Susan Stein, assistant

Design
Alex H. Stillano, director
Alberto Bucchianeri, senior associate
Anna Egger-Schlesinger, associate
Muriel Cuttrell, illustration
J. Dyck Fledderus, illustration

Design consultant Massimo Vignelli

Editorial consultants George A. Christie, Jr. Jonathan Barnett, FAIA, AICP

McGraw-Hill World News Peter Gall, director

Director of information systems and circulation Richard H. Di Vecchio

Director of business and production Joseph R. Wunk

Director of marketing Camille H. Padula

Assistant to publisher Elizabeth Hayman

Publisher/Vice president Paul B. Beatty

Inquiries and submissions of work for publication may be addressed to any editor, though the editors listed below have a special responsibility for the subject areas named:

Charles Gandee, interior design
Herbert Smith, architectural education
Charles Hoyt, business
Paul Sachner, design news,
competitions
Darl Rastorfer, engineering
Karen Stein, new products and
product literature

Letters/calendar, 4
Editorial: A code of ethics: Will there be a mandate for mandatory?, 9

#### **Business**

News, 33

Marketing: Do it like project delivery, 35

Computers: For full effectiveness, limit your legal risks, 41

Finance: Declining interest rates will perk up economic growth, 45

Practice: Is there a new market in energy?, 47

 $\label{lem:architectural} \mbox{ Architectural education: Intern-Architect Development Program, 49}$ 

#### Design

News, 53
Design awards/competitions, 60
Observations/books, 71
"Modernism and Mies," by Roger Kimball, 73
"Leaving Wright enough alone," by Michael Sorkin, 79

Building Types Study 624: Industrial buildings, 95
Speculative light manufacturing units, Maidenhead, England, 96
Richard Rogers + Partners Ltd, Architects
Arel Industries, Yavne, Israel, 102
Karmi Associates Architects
Automotive Diesel Shop, Red River Community College,
Winnipeg, Manitoba, 106
IKOY, Architects

The Arthur M. Sackler Museum, Harvard University, 112 James Stirling Michael Wilford and Associates in association with Perry, Dean, Rogers & Partners, Architects "Who, but Stirling?", by Colin Rowe, 122

Architect's studio and house, Houston, Texas, 124 M. Carlos Jimenez Architectural Design Studios, Architect

Horton Plaza, San Diego, California, 128 The Jerde Partnership, Inc., Architects

Seeley G. Mudd Chemistry Building, Vassar College, 136 Perry, Dean, Rogers & Partners, Architects

#### Engineering

Engineering Oldenburg, 146

Artist: Claes Oldenburg in collaboration with Cooje van Bruggen; J. Robert Jennings, engineer

New products, 152 Product literature, 159 Manufacturer sources, 202 Classified advertising, 200 Advertising index, 214 Reader service card, 217

Cover:

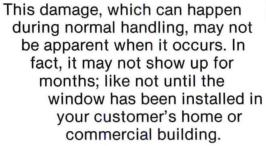
Seeley G. Mudd Chemistry Building, Vassar College, Poughkeepsie, New York Perry, Dean, Rogers & Partners, Architects Photographer: ©Peter Vanderwarker

# Sometimes soft can be hard...on you.

Everywhere you turn today, someone wants to sell you their "own" particular brand of low-emissivity glass. That's good.

What's bad is that many of these companies are selling low-emissivity glass that has been manufactured using the "sputter" method. This method produces a "soft" coat low-emissivity glass.

"Soft" coat means that the reflective coating on the glass has a limited shelf life. If this isn't bad enough all by itself, it also means that the glass is very susceptible to damage while being assembled.



This won't happen with Weather Shield's "hard" coat Low-E.

Weather Shield's Low-E glass is manufactured using the pyrolytic method.

This means the reflective coating is applied directly to the ribbon of glass as it leaves the furnace. This produces a "hard" coat low-emissivity glass that has an unlimited shelf life and will not be damaged by normal handling during assembly.

Don't take a chance on using a "soft" coat lowemissivity glass. Do it the "hard" way with Weather Shield's "hard" coat Low-E. You'll be glad you did.





"Better Ideas in Wood Windows **WEATHER SHIELD MFG. INC.** P.O. Box 309, Medford, WI 54451 (715) 748-2100

Circle 5 on inquiry card



#### A new code of ethics: Will there be a mandate for mandatory?

At the AIA Convention in San Antonio this coming June, delegates will once again struggle with the ethics question. A resolution will be presented urging that a newly proposed mandatory Code of Ethics and Professional Conduct be adopted. To architects who have never delved into this particular issue (young, newly minted ones I would suspect), advocating a code of ethics for the architectural profession must seem to be the right thing to do, not unlike respecting Motherhood and the Flag. But as most of you know, the question of ethics has been a vexatious one, so much so, that the acceptance of the new code at San Antonio is by no means certain.

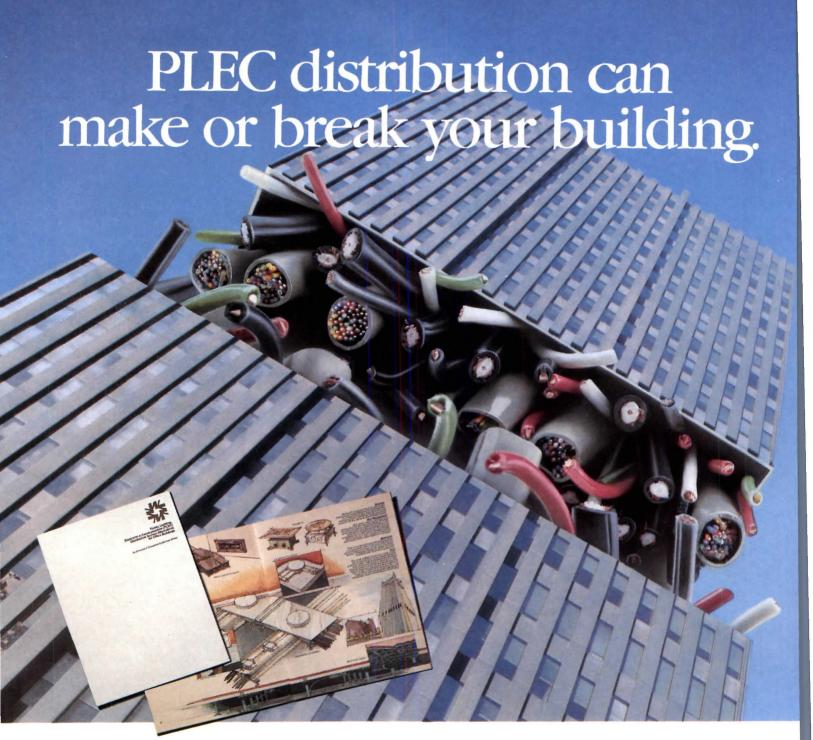
The AIA first adopted a code of ethics back in 1909, and between then and the 1970s, it was revised many times, reflecting the changing nature of architectural practice. Some major changes: architects were no longer precluded from participating in design-build contracts, were allowed to advertise, and could engage in design competitions that did not conform to AIA standards. The turning point occurred in the early 1970s when the AIA's mandatory ethical standards, along with those of many professions, came under antitrust scrutiny. The Justice Department declared that the prohibition against competitive bidding for architectural services was a restraint of trade in violation of the Sherman Antitrust Act. This led to the consent decree which forbade the Institute to prohibit or exhort against engaging in competitive bidding.

In 1979, out of concern that other key issues of the mandatory code would prove unenforceable under the antitrust laws, the AIA Board of Directors voted to terminate it. In 1980, the old code was replaced with a so-called Code of Ethical Principles, that is voluntary, non-binding, and unenforced. Four years later, the 1984 Convention passed a resolution directing that a new mandatory code of ethics be developed to replace it. A seven-man Ethics Task Force headed by architect Harry Harmon was formed to draft the code. What caused the change of heart? According to task force member Peter Forbes, who with the Boston Society of Architects was a prime mover in getting the AIA to reconsider a mandatory code: "There must be a clear exposition of what the AIA stands for. There must be a statement that the AIA is not just a good old boys' club, not just a synonym for 'registered architect,' not just a printing office for contract forms, not just a lobbying force. Instead it is an organization that holds certain truths to be selfevident and is willing to enforce them."

Forbes points out further that membership in the AIA requires more than meeting the minimum standards set by registration law. The AIA should impose and announce an adherence to higher principles, including obligations to the public, clients, colleagues and the profession. Forbes is not speaking of specific contractual conditions. He is calling for standards that would establish the atmosphere of professional behavior within which the member works.

Those who favor the mandatory code do so also because it recognizes the importance of how the public perceives the responsibility of the profession for the acts and conduct of its members, with implications for the profession's continued efforts to explain the value of using an architect. More importantly, if architects are to be successful in their efforts to gain legislative relief from the burden of professional liability claims, they must demonstrate that the profession takes an active interest in policing itself. A mandatory code of ethics is a clear indicator of this resolve. Conversely, if the proposed code is rejected by the membership, such action would have a disastrously negative effect on the public's perception of the profession.

The new code as written appears to be a generally enforceable document. Policies which might attract antitrust measures were avoided, and to make sure, the task force's work is now before the Justice Department for review. So far, Justice has not identified any problems, but there are difficulties which remain to be worked out. It remains unclear, for example, exactly how disciplinary matters will be handled at the local and national levels. Some local chapters argue that such procedures need to be agreed upon in principle before the new code comes up for debate at the convention. The task force believes that, on the contrary, the necessary enforcement procedures should be considered, agreed upon and put in place after the code is adopted at the 1986 convention, but before it goes into effect in January 1987. However this matter is settled, the Ethics Task Force emphasizes that the code is first and most importantly a guide to the betterment of the profession, rather than a disciplinary document. It is also a very careful, yet inspired effort that deserves the profession's thanks and support. Mildred F. Schmertz



#### This book could make the difference.

PLEC means power, lighting, electronics and communications. Unless your building's distribution system for these services provides adequate capacity, flexibility, aesthetics, and cost efficiency, the result is built-in obsolescence. Costly changes. Reduced usefulness.

Choosing the right type of PLEC distribution system should be an important factor in planning and design. And with a dozen basic types – and hundreds of manufacturers – to choose from, making the right decision isn't easy. Unless you get help from an expert. No-strings help, that lets you evaluate different systems for yourself. Add up the pluses and minuses. Examine all the options. Read the book. It's free. Walker has been a leader in the development of PLEC distribution systems for over 60 years. Now we've put our expertise on paper, in an illustrated 16-page guide to PLEC system alternatives. A guide that can help you decide which system is right for your building. Infloor, poke-thru, raised floor, and other systems are described and evaluated against six important criteria. Advantages and disadvantages are spelled out. And lest you suspect you won't get the whole story, this

guide even covers the few types of systems we don't manufacture.

With today's rapid growth and change in the systems that bring your building to life, what you don't know about PLEC distribution *can* hurt you. To get your free copy of the PLEC book, just send in the coupon.

Or call Toll-Free at 1-800-222-PLEC.

(In Ohio 614-373-4441).



A DIVISION OF BUTLER MANUFACTURING COMPANY

Name	Title	4
Company		
Address		***************************************
City	State	Zip

See our insert in Sweet's.

"The history of architecture is the history of the struggle for light..."

Le Corbusier







Today, windows are a bigger part of architectural design than ever before. That's because design is a bigger part of windows.

Kawneer's window line includes both Thermal and Non-Thermal models. Vertically and horizontally pivoted. Inswinging and outswinging casements. Projected, top-hinged, fixed and high performance windows. Kawneer has them all. To open design opportunities. To open minds.

And Kawneer windows are not only constructed to meet AAMA performance standards, but standards much higher. Our own.





Circle 6 on inquiry card



# PROTECTION.

Colorful PPG Duranar® fluoropolymer enamel is the finish coat with unmatched resistance to color change and chalking.

The Versacor epoxy base coat, heart of the Robertson protected metal system, is unsurpassed in its resistance to corrosion, chemicals and industrial pollutants.

Specify the best for both beauty and protection with Versacor PF from Robertson. You'll get the finest fluoropolymer (PVF<sub>2</sub>) finish coat (Duranar with its Kynar® 500 resin) on the outside, then just beneath that, the world-class, 3-mil thick protection of Versacor epoxy base coat over galvanized steel or aluminum substrate, depending on corrosive situation and owner preference.

Put the protection of Robertson Versacor and the beauty of PPG Duranar enamel to work for you on low- or mid-rise metal wall or roof panels, high-rise curtain wall systems, or any of a variety of industrial metal product applications. Because, no matter what the product, or where in the world you use it, Versacor PF\* will out-perform any other PVF<sub>2</sub> finish system.

Extensive testing and years of on-site-proven performance have shown this coating combination is the best you can buy. Write or call us and we'll be happy to showyou. H. H. Robertson Company, Dept. AR-3,400 Holiday Drive, Pittsburgh, PA 15220, Phone 412/928-7500.



\*Robertson uses PPG Duranar as its finish coat for all Versacor PF products and applications, worldwide.

Robertson and Versacor are registered trademarks for H. H. Robertson Company. Duranar and PPG are registered trademarks of PPG Industries, Inc. Kynar is a registered trademark of Pennwalt Corporation.

### Advanced design **ROTO Roof Windows** let in a lot more light

— while exceeding the energy efficiency of triple glazing!

Consider the facts: ROTO's world-famous slim profile design significantly increases the amount of glass area in relation to the overall roof window size, letting in up to a remarkable 80% more sunlight and passive solar energy than any other roof window avail-



Install flatter, neater, trimmer

able . . . and all new high-efficiency Low "E" glass comes as standard — not an extra.

Installation is surprisingly fast and easy. 3 models are available in 8 popular sizes, with a full range of options and accessories. Check Sweet's File 7.8/ROT and send or call for our 8-page color brochure.

#### Let in more light with ROTO

(Outside CA and CT 1-800-243-0893) (In CT 203-526-4996) (In CA 209-524-0262)



#### ROTO FRANK of America, Inc.,


Research Park, P.O. Box 599, Chester, CT 06412

4777 North Star Way, Modesto, CA 95356

Circle 10 on inquiry card



#### INTRODUCING THE NEW STANDARD FOR STEEL JOISTS...



All the facts about the justintroduced K-Series Open Web Steel Joists which will replace the current H-Series. 64 pages filled with the latest changes in the specifications, the totally new K-Series Load Tables. even a new **Economy Table** to ensure selection of the most efficient ioist.

New edition:	
Standard Specifications,	
Load Tables and Weight	
Tables for Steel Joists and	
Joist Girders. \$8.50 per cop	У
No. of copies	



50 rear Steel Joist
Digest. Everything you need to
determine load capacities in
existing joist-supported
structures. \$34.00 per copy
No. of copies
Total enclosed

Payment includes first class postage and handling and must accompany order.

Managing Director
Steel Joist Institute
Chamber A
1205 48th Avenue North
Myrtle Beach, SC 29577

Name	
Firm	
Street	
City	

Circle 11 on inquiry card

# The Lapeyre Stair



#### SPACE-SAVING **DESIGN:**

The Lapeyre Stair uses less floor space than conventional stairs and is safer and easier to use than spirals. The patented alternatingtread design provides easy, safe access to lofts, balconies, basements or attics any location where space is restricted.

#### CALL 1-800-535-7631

(in LA, call 504-733-6009) for more information, or to order. We need only one accurate dimension: lower to upper floor height, to give you price and floor space required.




P.O. Box 50699 New Orleans, LA 70150

Circle 12 on inquiry card

# **Design Competition for Pershing Square**The Park in the Center of Los Angeles

Pershing Square is the oldest park in Los Angeles. Located in the heart of downtown, it has long been a barometer of change in the city. This design competition challenges artists and designers to propose a new central square for L.A.; to create a center in a city notorious for not having a center; to reflect the international flavor of the city; and to celebrate the heritage of Los Angeles and the promise of its future. The new park should take advantage of the wealth of plant material able to grow in Southern California and create a setting, botanical in quality and unlike any other open space in downtown Los Angeles.



#### ELIGIBILITY

This is an open international design competition. It will be conducted in two stages. The first stage is anonymous and is open to urban designers, architects, landscape architects, artists and any other related disciplines or interested parties. Five finalists will be selected to compete in the second stage. Eligibility for the second stage will include (1) a demon-strated ability to legally provide professional design services in the State of California, (2) a demonstrated familiarity with Southern California climatic conditions, plant material and lifestyles, (3) a commitment to have at least one member of the design team located in California should the team oe awarded the contract.

#### REGISTRATION

Program packages will be available March 15, 1986. Entrants may register and obtain the program by sending complete name(s), address and telephone number along with a registration fee of US \$55 to the Competition Advisor. Program includes video cassette. Checks should be made to "Pershing Square Management Association". Registration closing coincides with the first stage deadline, May 31, 1986. The second stage finalists will be announced June 12, 1986 and will submit their refined proposals July 31, 1986. The winner will be announced August 15, 1986.

#### SUBMISSION

The first stage of this design competition seeks conceptual ideas for the new park in the center of downtown Los Angeles. Submission will be a maximum of two 30" x 40" boards. First stage drawings will include a plan, cross section and other views of the site. Drawings may be in any medium and may include color and narrative text. In the second stage, plan refinements, technical and budget information and a model may be required.

#### AWARDS

It is the intent of the sponsor to negotiate a contract for the design of the square with the authors of the winning entry. Irrespective of contract negotiation, the winner shall be paid a cash prize of US \$10,000 Each of the five second stage finalists shall receive a Certificate of Outstanding Merit and a US \$7,500 honorium to defray competition expenses.

#### SPONSORS

This design competition is sponsored by the non-profit Pershing Square Management Association and the Design Arts Program, National Endowment for the Arts, in conjunction with the City of Los

Angeles, through the Office of the Mayor, Department of Recreation and Parks, Community Redevelopment Agency and the Cultural Affairs Commission.

For further information and registration write: William H. Liskamm, FAIA Competition Advisor Pershing Square

Management Association 523 West Sixth Street, Suite 200 Los Angeles, CA 90014

Or call: Competition Secretary

213-624-5115 Circle 13 on inquiry card




Architects list safety as a primary consideration in overhead glazing design. That is why laminated safety glass was specified in atrium of the Philadelphia Stock Exchange. In the event of breakage, laminated glass tends to remain

in its frame, reducing the risk of injury from broken glass. Its use in skylights is approved by the Model Building Codes. For overhead safety, specify code approved laminated safety glass.




3310 Harrison, Topeka, KS 66611 • 913-266-7014

Circle 14 on inquiry card



#### security + design



Model RR300 shown

Rally Racks are architecturally designed to be maintenance free with no moving parts. They accept all bicycles and locking devices recommended for safety. Modular components for flexible site enhancement. Vandal proof installation hardware included. Five economical models to choose from, as well as units for mopeds and motorcycles.

since 1971

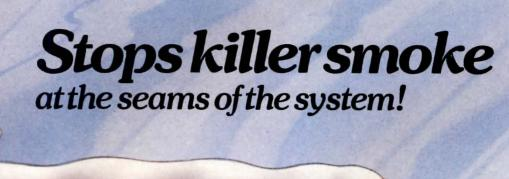


Send for our free color catalog . . .

P.O. Box 299, Sonoma, CA 95476 707-938-4744

See us in Sweets and LA file Available under GSA & HUD contracts

Circle 16 on inquiry card





## New THERMAFIBER® Smoke-Stop-System keeps smoke from

pushing through THERMAFIBER® insulation at "pokethrough" openings and curtain wall seams. Essential component of this exclusive system is THERMA-FIBER® SMOKE SEAL™—a special fire-resistant sealant that blocks the passage of smoke between floors. The unsurpassed life safety results are, not only a 3-hour fire barrier, but an effective shield against lethal particulate smoke.


See our representative for complete systems information. Or write to us at 101 S. Wacker Dr., Chicago, IL 60606-4385, Dept. AR386.

©1985, USG Acoustical Products Company

**USG Acoustical Products Company** 

Smoke Seal Compound





## ANDERSEN PROVIDES A UNIFORM WINDOW PROFILE NO MATTER WHAT SHAPE YOUR MAGINATION IS IN.

Triangular forms are the basic name of the Ruhlin Company eadquarters building in Akron, Ohio. Over 500 windows, all Andersen; over used in this passive solar design.

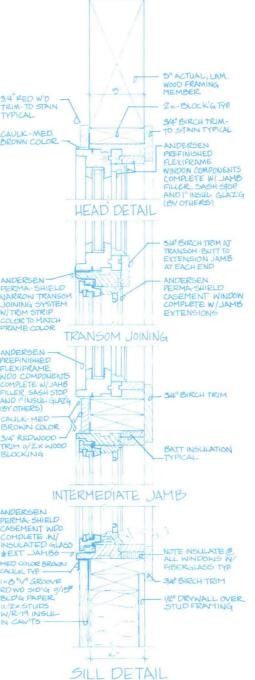
In the triangular window penings Andersen Perma-Shield lexiframe units, 166 of them, were sed. These can be shaped to fit any rehitect's imagination. Here, they re in perfect geometric harmony with the massive structural beams.

The Flexiframe units have the ame site line, finish and details as the standard Andersen Perma-Shield assement windows used in the supertructures at the roof peaks. These



JWMA I.S. 2-80

86135 © 1986 Andersen Corp.



clerestories let abundant natural light stream through to brighten the interior and decrease the use of electricity.

The earth-hued Terratone color and the uniform Andersen profile add a unifying dimension to the building. Outside, the color harmonizes with the redwood siding and trim, and the sandy-brown asphalt shingles. Inside, with the beautiful trim of birch and black walnut.

From past experience, the architects knew that by specifying Andersen windows, they could plan on high performance. The energy efficiency built right into Andersen windows far exceeds industry standards for weathertightness.\*


Low maintenance, too. Rugged Perma-Shield® vinyl not only protects the insulating wood core of Andersen casement windows from moisture, but it is virtually maintenance-free—doesn't need painting.

The Ruhlin Company is one more example. With Andersen windows your imagination can run wild.

For more information call your Andersen distributor or see Sweet's File 8.16/An.

Or write Andersen Corp., Box 12, Bayport, MN 55003.





#### Creative doors unlimited!

Make creative entranceways and add the senses and colours of all outdoors with a NORMBAU door pull hardware system. Push/pull handles of tubular nylon in many configurations and types of attachment. Dress your new or remodeling project to the limits of your imagination. Fifteen striking colours lend a contemporary European style. Ask for complete NORMBAU door pull system information and prices. And check these other NORMBAU DESIGN SYSTEMS: builders hardware and door lever trim sets, cabinet hardware, bath hardware and accessories. Also rail systems.

> NORMBAU, Inc. 1040 Westgate Drive • Addison IL 60101 312/628-8373

Circle 19 on inquiry card

#### Freedom to get up and down stairways.



Liberty Wheelchair Lift



Handi-Lift

The Cheney Liberty™ Wheelchair Lifts enable individuals to ride safely from floor to floor both indoors and out. The Lifts are so versatile they can even go across straight intermediate landings.

- Optional top or bottom overruns
- 500 pound load rating

The Cheney Handi-Lift® Vertical Wheelchair Lift provides safe stairway access and its attractive design complements any surroundings.

- . Lifting range of 4 to 12 feet
- Indoor and outdoor applications
- 500 pound load rating


Where a restrictive access is required, you'll find the Handi-Enclosure unsurpassed for safety, good looks, and ease of installation. To find out more about the freedom Cheney Lifts can provide in public buildings or private residences, write Darlene Lewis or call toll free 1-800-782-1222.

Helping people help themselves.


#### The CHENEY Company

P.O. Box 188, Dept. AR New Berlin, WI 53151 1-800-782-1222 (414) 782-1100

## Specify the best L SYSTEMS



stud and slotted insert. Accepts dry wall and provides concealed slotted standards to hold brackets for shelves, cornices hangrail, etc. for stores, commercial and institutional construction.



STUD-EZE is a flanged aluminum housing, with slotted heavy duty steel insert, designed to work with metal studs/dry wall application. Concealed slotting holds brackets for shelves, cornices, hangrail, etc.

TWO UNIQUE HIDDEN STANDARD SHELVING SYSTEMS - CHOOSE THE ONE THAT BEST FITS YOUR NEED!

FOR COMPLETE WRITE OR PHÓNE



TELEPHONE 312/873-3833

5925 SOUTH LOWE AVENUE, CHICAGO, ILLINOIS 60621 **FOWN** METAL MFG. CO.

Circle 23 on inquiry card

# IFYOUHAVEN'T GOT MONEY TO BURN.



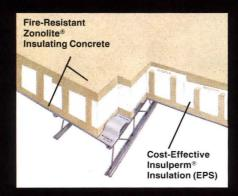
# Zonolite® Presents THE FIRE BARRIER ROOF.

If you're in the market for an economical, fire-rated roof assembly with high thermal performance, here's one that's right on the money.

No matter if it's for a new steel deck or concrete substrate construction, Zonolite Roof Insulation Systems deliver. Up to 37 R's. In a wide choice of roof assembly designs. Fire-rated up to 2 hours.

Equally important, they save you money by eliminating the need to add a separate fire-resistance barrier, or fireproof the underside of a steel deck.

With the Zonolite System, insulation boards are totally encapsulated in lightweight concrete for protection outside as well as in. Should a fire start on the exterior of the roof, perhaps



from blowing embers or a roofer's torch, there is virtually no cause for concern. It won't contribute to roofing spread of flame and has the UL and

FM Ratings to prove it.

Zonolite Roof Insulation Systems are backed by Grace's nationwide force of roofing professionals who are ready to assist in every phase of design, installation, and inspection. Zonolite is part of a family of quality fireproofing and insulation products such as Monokote® Fireproofing, which have helped make Grace a leader in the field of fire-protective materials.

For more information, contact Grace, the Expert's Choice.

Call toll-free 1-800-242-4476 or write to Tony Garone, W. R. Grace & Co., 62 Whittemore Avenue, Cambridge, MA 02140. Construction Products

Circle 24 on inquiry card

# Unchecked

An architectural firm had a new employee design a concrete canopy over a long walkway at a large motel. Since it was a small part of the total project, the employee's working drawings went unchecked.

Construction was well underway when the firm's job captain noticed the columns appeared inadequate to support the canopy dead load, let alone bending and rotation movement. Even with the help of a cooperative contractor, remedial work came to \$100,000. While the loss was insured, the firm still had to pay a substantial deductible.

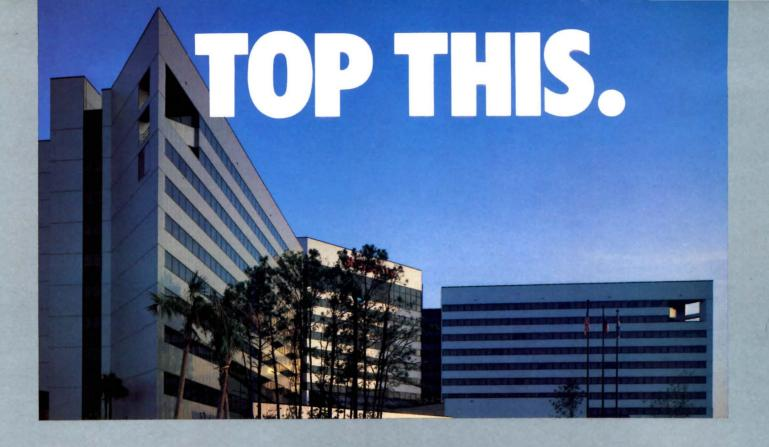
By sharing actual case examples like this, CNA Insurance and Victor O. Schinnerer & Company, Inc., can help you avoid similar losses and thereby control your professional liability premium.


Our loss control program, drawn from nearly 30 years of continuous experience, provides seminars and bulletins with information on how you can help to reduce losses and control claims. Contact Schinnerer. We offer you a program.

worth investigating.

Washington, DC 20016 (202) 885-9500
Coverage for this program is provided by
Continental Casualty Company, one of the CNA Insurance Companies.

For All the Commitments You Make®






## AND THIS. AND THIS.



## AND THIS.



Construction Products

# GRACE ROOFING SYSTEMS. VERSATILITY AND PERFORMANCE TO TOP THEM ALL.

From single-ply membranes to high performance insulation, Grace Roofing Systems provide new dimensions in versatility for new or retrofit projects.

Grace technical representatives will help you select a system that perfectly fits your roofing needs.

Backed by some of the strongest warranties in the field, Grace Roofing Systems are installed by a nationwide network of Grace-approved applicators.

For more information, contact: Grace Construction Products, Cambridge, MA 02140 (800) 242-4476. Circle 26 on inquiry card

Call Grace toll-free at (800) 242-4476



With the advent of Du Pont certified ANTRON PRECEDENT, commercial carpets enter a new age. Take on a luxurious dimension. And lead brilliantly longer lives.

ANTRON PRECEDENT virtually doubles the life span of commercial carpets. And

the quality of that life is far superior to any other. ANTRON PRECEDENT carpets have a rich beauty that defies heavy traffic. Their resistance to soil and stain is unrivaled. Their texture retention is unsurpassed. They're carpets that look newer longer and

reduce maintenance cost.

It's a performance that's light years ahead of other carpets, and only Du Pont could create it. What goes into ANTRON PRECEDENT is revolutionary fiber engineering, TEFLON® Low Surface Energy technology and stringent construction



Du Pont introduces Antron Precedent™ with performance that will eclipse all other carpets.

standards. And what comes out is a carpet system that's so advanced it commands a Du Pont certification mark.


So when you demand the ultimate in performance and style, specify a carpet that's backed with the quality "Q".

It's your assurance that it's met the toughest specifications in the business. Those of Du Pont for ANTRON PRECEDENT.

Call today for more information and a list of quality licensed mills. (800) 448-9835. New certi-


fied ANTRON PRECEDENT... only from Du Pont. It's nothing short of out of this world.






STO INDUSTRIES, INC.

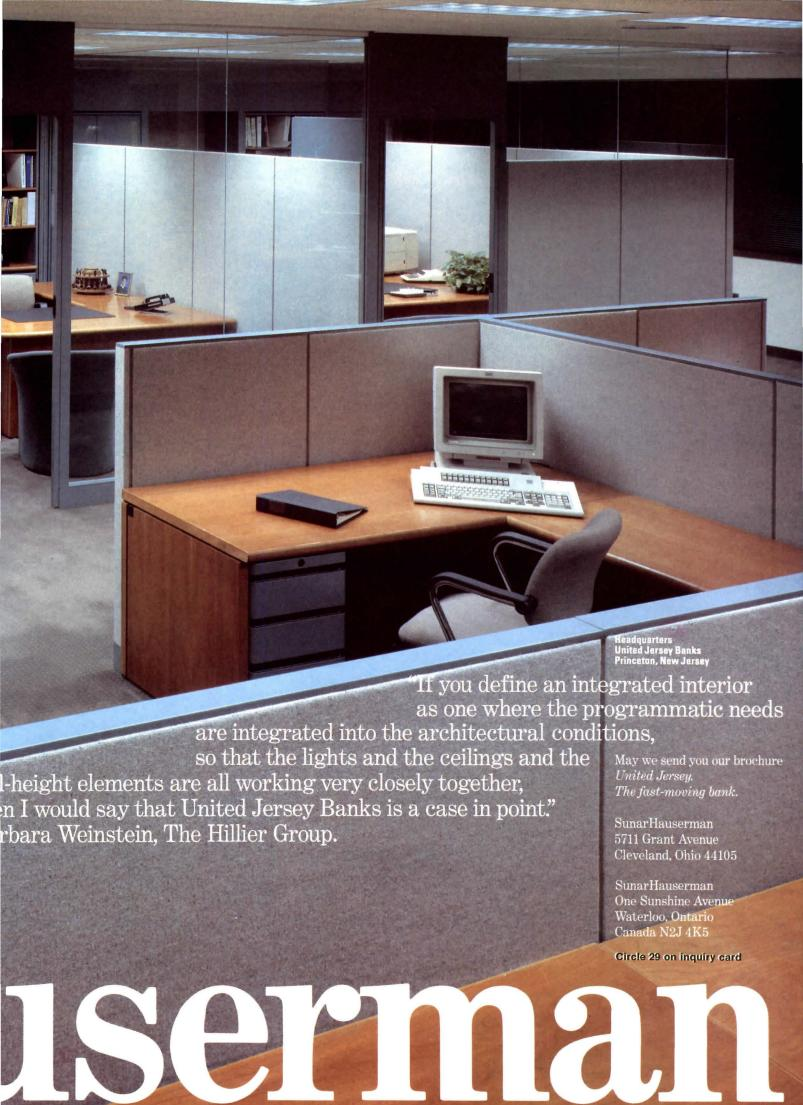
Quality Lane, Box 219 Rutland, Vermont 05701 Toll Free: (800) 851-5533

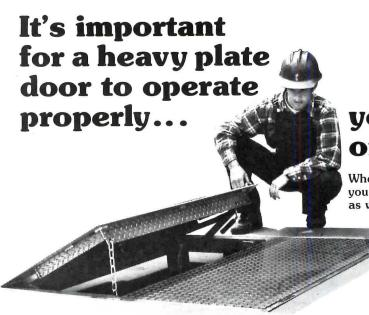












\*When so specified. Type J and Type JD (pictured) are available with stainless steel hardware throughout.

See our catalog in Sweets.

#### you can specify one that will.

When you specify a Bilco floor, pit or sidewalk door, you call for long, trouble-free service. Most important, as with all Bilco products, you specify one that will operate properly.

There is a complete line of Bilco walk-over access doors for interior and exterior installations. They are available in steel and aluminum\* in a broad range of standard types and sizes, as well as special sizes. All are designed for smooth, easy operation and all will give your client lasting satisfaction.



DOORS FOR SPECIAL SERVICES

The Bilco Company, P.O. Box 1203, Dept. AR3/86, New Haven, CT 06505

Circle 30 on inquiry card



#### EDWARD ROEHM SPEAKS WITH AN ACCENT.

"The intense visual competition of a retail center demands that buildings speak up and get attention. We found an accent of Fancy Cuts Shingles lets our structure state its case with warmth, quality and a definite flair."

- Edward R. Roehm, AIA, The Design Collaborative

#### SHAKERTOWN FANCY CUTS®

Send for a free design ideas portfolio: Shakertown, Box 400-ARF3 Winlock, WA 98596.

## Beadex wants to keep you from cracking up...

#### So Beadex is offering their tape-on trim!

Beadex Tape-On Corners are free floating. Unlike Nail-On Corners, Tape-On Corners will not crack along the outer edges if stud movement or shrinkage should occur.

- · Ease of application
- No nail pops
- · Shallower bead means less shrinkage
- · More rust resistant
- Better surface for joint compound adhesion · Paint adheres better to bead portion than to hare steel
- Available in 90 degree and ¾" radius corner

SOFTLINE COVE





#### **DIMENSIONS** В

15/32" 23/32" 5/8" B-1XW 23/32" 31/32" 11/16" 11/16"

BEADEX OUTER CORNI Concealed Metal. Galvanized metal corner 19/32" 27/32" 13/16" 13/16" bead laminated to expos paper tape offers an ex-cellent bond for joint ce-ment and paint. For use of any thickness of wallboa

#### BEADEX SOFTLINE

Softline corner and cove products help create the appealing rounded inner and outer corners favored by many designers Paper tape laminated to galvanized metal assures excellent adhesion. The ¾" radius adapts well to either ½" or ¾"

#### BEADEX MANUFACTURING COMPANY, INC.



833 Houser Way North Renton, Washington 98055 (206) 228-6600

1325 El Pinal Drive Stockton, California 95205 (209) 462-6600

Manufactured under U.S. Pat. No's. 2,649,890, 2,593,859 Other patents pending.

Circle 32 on inquiry card



# Corrstan Corstan Challeno

Steelite challenges any other metal panel coating system to even equal—much less exceed—the all-around performance and long-term field experience of the unique Corrstan multi-mil coating system!

Nothing—but nothing—even equals the Corrstan system. That is quite a strong statement. There is some strong evidence behind it. Call or write for our new Corrstan Challenge brochure.




1010 Ohio River Boulevard Pittsburgh, PA 15202 (800) 824-1370 (in PA) (800) 824-1371 (outside PA)

Circle 34 on inquiry card

#### SHELTERING AMERICA FOR OVER TWO CENTURIES.





The National Building Museum. A home for all members of the building community. A place to exchange ideas, information, and opinions. A rallying point to celebrate and promote building. A center to enhance public understanding and appreciation of the building arts and sciences.

The National Building Museum's program of exhibitions, films, and publications covers all aspects of the built environment. Its information center supplies the building industry with current and historical technological data. Its documentation center collects both written and visual materials to aid writers, teachers, and researchers.

The home of NBM is the century-old Pension Building in Washington, D.C., an architectural and engineering marvel whose Great Hall is pictured above.

A nonprofit institution, NBM needs your support in order to support you. Join us.

#### Become a charter member of the National Building Museum

Members are sent BLUEPRINTS, the museum's publication, and receive discounts on special activities. NBM is a nonprofit corporation. Your membership is tax-deductible.

Your membership is tax-deductible.				
Name				
Address				
City		_State	Zip	
Regular \$15 Contributor \$25	Sponsor \$50 Benefactor \$100	Patron \$500 Student \$5		

Overseas \$22

Make checks payable to:

National Building Museum and send to:

Membership/National Building Museum Pension Building Judiciary Square, N.W., Washington, DC 20001



#### After you've seen Franke's Prestige Line...



# Other stainless steel sinks begin to look rather square.

- ■■■ For the first time in years, there is a design concept in high-end stainless steel sinks that is at once beautiful and practical.
- ■■■ Franke created the Prestige line to satisfy your customer's desire for a new look in stainless that keeps pace with contemporary cabinetry.
- ■■■ Prestige melds the soft curves of continental styling with one of the largest sink compartments available...all within standard dimensions.
- ■■■ Every Franke sink is

Franke, Inc. Kitchen Systems Division 2294 North Penn Road Hatfield, PA 19440

Circle 36 on inquiry card

made of heavy 18 gauge stainless steel, with the highest nickel content available, 18/10. And, our sinks are fully undercoated. Twice. They are extra quiet. However, the best expression of Franke's emphasis on quality is the flawless satin finish that will retain its glow indefinitely.

■■■ We offer a complete line of faucets in single or dual control. Some with handy pull-out spray spouts. Our faucets coordinate with customfitted accessories that add color and versatility to the sink area.

Colanders, drain trays and baskets, soap/lotion dispensers, and teak cutting boards transform a Franke sink into a complete work center.

- ■■■ The Prestige line includes single, double and extra-large double models. Ideal for new installations or remodeling.
- ■■■ Continental design for the American home. Franke. The internationally recognized leader in sink design for over 50 years.
- ■■■ Send for our free booklet; we'll tell you more.

Kitchen Sinks **Faucets** And Accessories



Quality

Design



The Fleet Center, Providence, Rhode Island. A perfect example of just how perfect Rock of Ages Granite can be.


Contact our sales office for our brochure, color selection, finishes, applications, samples, budget prices or technical assistance. Call toll free: 1-800-445-7050, or in New Hampshire, call 1-603-224-5325.



Architect: H.O.K., Inc., St. Louis, MO Construction Manager: Gilbane Building Co., Providence, RI Developer: Gilbane Properties, Inc.

ROA Manufacturing Plants — P.O. Box 482, Barre, VT 05641 ROA Sales Office — 369 North State Street, Concord, NH 03301

### ow you can build strictly around the codes



Few would argue with the critical need to conscientiously comply with building codes.

Yet, for those whose task it is to design beautiful, functional buildings, the influence of volumes upon volumes of code requirements is undeniable.

Fortunately, Won-Door's folding fire doors now provide a way to comply with critical building codes and still allow you to design your building to look and function the way you choose.

For example, Won-Door Fireguard Doors can provide:



Code Required Fire Exit Corridors as long and as high as needed by folding from a



**Code Required Occupancy Separation** without compromising the appearance of an elegant stairway or other design feature.



**Code Required Area Separation preserving** the design prerogative for large open



**Code Required Elevator Lobby Separation** without cumbersome swing doors or floor tracks



Increased Building Security as an added bonus with optional automatic opening and closing systems.

Call Won-Door toll free 1 (800) 453-8494, or your nearest Won-Door dealer for all the details.

Won-Door Fireguard™ protecting life, property and beautiful building design.



WON-DOOR CORPORATION

1865 S. 3480 W. Salt Lake City, Utah 84104

Circle 46 on inquiry card

# Back issues of Architectural Record —always in demand!

issing the July 1984 issue? Or is it the September 1983 issue you lack? Many back issues are still in stock and can be ordered from Architectural Record—but our supply of each issue is limited and inventories dwindle steadily.

Back issues are \$6 apiece and all orders must be prepaid. We offer a discount for bulk orders as follows:

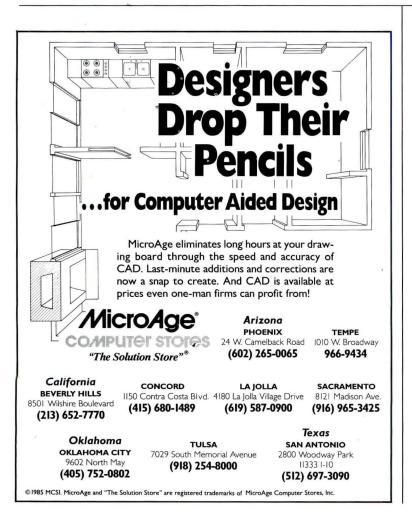
1-9 copies:	\$6 each
10-19 copies:	\$4.50 each
20-49 copies:	\$3.90 each
50 + copies:	\$3.60 each

These prices include shipping (within the U.S. and Canada) up to 50 copies. For orders that exceed 50 copies, enclose an additional \$3 for every 10 copies over 50.

Though we have copies of most recent issues, please check the availability of the issues you need before sending an order. You can call Cheryl Levy at (212) 512-3443 or send a letter with a list of required issues to the address below. We'll check off the issues we have in stock and let you know how much money to send. Issues will be shipped upon receipt of your check.

ARCHITECTURAL RECORD

Back Copy Department/1221 Avenue of the Americas/New York, NY 10020





#### New seismic standards available

#### More on liability from "Grassroots" and elsewhere

After several years of development, the Federal Emergency Management Agency has released comprehensive design standards that would improve the seismic resistance of new buildings. The standards are intended for voluntary use by code organizations and design professionals who may build in regions without adequate codes, and were developed by the Building Seismic Safety Council with technical support by the National Bureau of Standards and funding by FEMA. Entitled NEHRP Recommended Provisions for the Development of Seismic Regulations for New Buildings 1985, the standards are available in a three-part report in which the basic provisions and commentary are contained in the first two parts and an appendix in part three. For copies, contact FEMA, P. O. Box 8181, Washington, D. C. 20024.

#### Engineers' peer reviews yield insights

The system set up some time ago by the American Consulting Engineers Council—by which members volunteer to monitor and comment on the practices of other volunteer members in order to improve the monitored firm's performance has yielded both a general knowledge of why many firms most often have problems and some very practical benefits that may result from the review process.

Among the former: a common problem in many engineering firms is a lack of communications between the people who write contracts with clients and the people who will do the work, so that there is confusion on what is to be done and the number of hours that should be budgeted to do it. Another common problem is a lack

of project planning.
Potential benefits that the review process may yield include not only better design performances but—of vital importance these days—lower insurance premiums. One major carrier, which insures architects as well, has agreed to work on a program by which engineers participating in the review process may be able to achieve lower rates. Still, ACEC vice president James K. Coyne, citing the current "litigation pollution," recently told a House panel that a third of his members could get no insurance.

With the AIA estimating that almost half of all firms in the design profession experienced a professional liability claim last year compared to 12 claims per 100 insured architects and engineers in 1960), and that 13 percent of architectural firms had to operate with no outside insurance, and with the average costs of claims rising from \$5,481 to \$70,000 over the past 25 years, the session on possible congressional action that would solve the liability problem drew a more-than-normally-attentive crowd during the AIA's "Grassroots '86" program in Washington D. C. on 

Representative James J. Florio, chairman of the House commerce, transportation, and tourism subcommittee. "The problem is not new, and it has surfaced in past years mostly in connection with medical malpractice and product

liability suits.
"But," continued Florio, "in recent months, it has spread to pollution, day-care centers, large companies, small businesses, municipalities, nonprofit institutions, and on and on to the point that insurance companies themselves are having trouble getting reinsurance.

Florio said the causes of the crisis are complex and are traceable to such diverse factors as volatile interest rates, state regulations, insurance company practices, and basic difficulties with the nation's system of tort law.

One major cause, Florio said, may stem from "cash-flow underwriting," by which insurance companies underpriced their product to maximize cash flow when the yield on investment income was high. "When interest rates fell, investment income was no longer compensating for the underwriting losses from

underpriced premiums. The insurance industry is virtually unique among major industries in that it has been largely shielded from direct federal monitoring by the McCarran-Ferguson Act passed in 1945. While some states, such as Florida, are coming up with proposals for tighter control over insurance companies, questions have been raised whether the states have the capacity, resources, and expertise to deal with the crisis on their own.'

The solvency of insurance companies is another problem. "There is no federal safety net, as there is for bank failures," said Florio. "And the data that state regulators receive from some companies are extremely unreliable—even while the number of financially troubled companies mounts."

Among the possible ways to ease the situation, he suggested that insurance companies themselves could insist on risk abatement as the price of coverage. "The federal government, too" he said, "must enforce and improve its laws that protect the public from exposure to the unreasonable hazards of our industrial society. While the government until now has played only a minor role, in the months ahead we will be listening to suggestions on whether a greater role is now required."

Senator Dennis DeConcini, who shared the platform with Florio, told AIA members that he believed the asbestos problem, especially as it affects schools, was in some ways overplayed. "Asbestos was once considered a good fire-retardant material, and now no architect would touch it."

Meanwhile, two dozen professional organizations in mid-January announced the formation of a broad-based coalition to promote tort reform as part of an overhaul of our justice system.

A statement by the coalition, called The American Tort Reform Association, said inflated judgments and the growing unavailability of insurance for a broad spectrum of businesses, ranging from civil engineers to airlines and child-care centers, is reaching "crisis proportions" that can be addressed only by revamping the basic premises of civil justice both at the state and federal level.

ATRA's 12-member steering committee includes the AIA and the American Consulting Engineers Council. Other members include the Associated Specialty Contractors, the Mechanical Contractors Association, the National Association of Plumbing, Heating, and Cooling Contractors, and the National Electrical Contractors.

ATRA chairman James K. Coyne, who has called the flood of liability suits "litigation pollution" (Engineers' peer reviews, this page), also calls it "the disease of the '80s that is dramatically weakening our nation. It is a specifically American malady: while the U.S. had 16.6 million lawsuits last year, Japan had less than 1 percent as many. Litigation consumes as much as \$60 billion of our Gross National Product and wastes some of America's finest minds. Two-thirds of the world's lawyers are in the United States, and it's a runaway contagion, spread by the publicity about outrageous jury awards, by widespread TV solicitations from unethical trial lawyers, and by a class-action system designed to infect everyone with lawsuititis." Peter Hoffmann, World News, Washington, D. C.



New modular fixtures answer multiple remodeling needs: advanced optics mean better lighting, wide range of options gives design flexibility, four-week shipment keeps projects on schedule.



You can insist on the look and quality of the best linear lighting—even if you're up against a tight completion deadline.

Remodeled spaces have all the lighting problems of new construction without the benefit of long lead times.

This carefully-designed space is actually the clubhouse of the Minnesota Twins baseball team—a far cry from the bareconcrete and exposed-pipe image we usually associate with a locker room.

Despite its remarkable luxury, this job suffered under the usual remodeling constraints: an existing structure (the Metrodome) and the pressure of time (the opening of baseball season).

The designers wanted the look of linear fixtures and the even lighting that only a high-quality lensed indirect fluorescent system can deliver. Unfortunately, high-quality linear systems need eight to twelve weeks for delivery—acceptable for new construction but too long for time-sensitive remodels.

Here, the answer lay in a newlydeveloped modular system: FasTrac by Peerless, which promises four-week shipment on any order of up to 1000 feet.

#### Softshine optics: on the cutting edge

These 6" round linear fluorescent fixtures offer seven of the controlled optical systems that established Peerless as a leader in lighting technology.

Here, note the even ceiling and upper wall illumination, overall shadow-free environment and lack of glare. These two-lamp fixtures, hung 10' apart, use a wide spread Softshine lens that distributes the light into precisely the right viewing areas.



A selection of specially-designed lenses distributes light facet by facet. This up light combines wide spread with low lens brightness.

This diagram, generated by research computers at Peerless, shows how the light strikes each individually-designed lens facet, then fans out over a wide area while the lens retains a comfortable low brightness.

#### FasTrac design options: impressive

FasTrac's modular aluminum extrusions come in 4, 8' and 12' standard lengths and twelve standard colors, in one-lamp and two-lamp versions.


A quick-connector system allows the fixtures to rotate, so they can serve either as up lights, down lights or wall washes. Peerless offers seven different Softshine lenses plus the option of white or matching colored baffles.

Through the use of joiner hangers, fixtures can be made into a continuous run of any length, and black neoprene flex connectors allow configurations. All FasTrac options and components are available on the four-week shipping schedule.

FasTrac is part of the Peerless family of Softshine products, designed to solve illumination problems, design problems and human comfort problems no other fixtures in the world can solve.

Peerless invented and patented them. Only Peerless makes them.

They're the lighting of the future. If you'd like to see what else the future holds, just call.



PEERLESS LIGHTING CORPORATION, BOX 2556, BERKELEY CA 94702-0552 • (415) 845-2760

PEERLESS: "SOFTSHINE" AND "FASTRAC" ARE TRADEMARKS OF PEERLESS LIGHTING CORPORATION.

Circle 47 on inquiry card

#### **Marketing:** Do it like project delivery

Manage marketing as you would the rest of your practice—with continuous attention and as an integral professional function

By Ernest Burden

Suppose, as an extreme example, that an architectural firm devotes all of its marketing energies to getting one special project of a building type for which it is not particularly well known. The firm makes exactly the right moves every step of the way through the proposal and interview process. And it wins the commission.

But, of special value in the case of a coup achieved with such focused effort, this firm is astute and does not allow its marketing and promotions related to this project to stop once the commission is awarded. By playing up its design and production expertise, it achieves public recognition for excellence in a new field. And, of course, the benefits of capitalizing on your professional performance apply to projects of any type for which your firm may or may not be particularly well known.

There is a definite continuous relationship between marketing activities and project delivery that is evident throughout the life of a project. The two activities can be illustrated as two triangles in an hourglass configuration which meet in the middle when a project is awarded (diagram at right). But the way they should interface, however, is shown by their overlapping (diagram on the next page).

In reality, project delivery should begin within the marketing area when client objectives are defined and analyzed. Similarly, the marketing effort should continue, as we have just seen, until the project is completed. Now, we can begin to see why the coordination and, often integration, of the marketing and design-delivery processes are vitally important. Indeed, this coordination and integration form one of the key factors in the success or failure of a design firm today.

#### There are indeed many reasons to coordinate the marketing and project-delivery processes To begin with,

compartmentalization goes against realities. While, in the past, most design and production functions

Mr. Burden heads the consultancy firm of Burden Associates in New York, and specializes in design communications. A member of the Society of Marketing Professional Services, he is the author and publisher of a newsletter on designcommunications strategies and state-ofthe-art presentation techniques, The Communicator's ADVISOR and the author of several books, including Architectural Delineation and Design Presentation, both published by McGraw-Hill-as well as Design Communications: Developing Promotional Materials for Design Firms to be published this spring also by McGraw-Hill.

were compartmentalized and isolated from the functions of marketing and administration, this form of isolation today counters what both clients and architects know—that architecture has a business as well as an esthetic side. Clients, in particular, believe that the process results in a product.

Other reasons for not having marketing begin with a request for proposal and end with an interview include how a client will feel about his new relationship with the design firm once he has awarded the commission. It is precisely at this point that he wonders what he has bought. Assuming that the design firm is a large one with distinct marketing, management, and design personnel, the client sees the marketing folks heading out the door toward another project, while he has just inherited a team of designers and a project manager who are all strangers to him.

Let's look at why that part of project delivery that analyzes the client's objectives must start in the early marketing stage. The expectations of the client can then control and direct the marketing message. After all, when a client awards a project to a firm, he must have determined that the firm will deliver what he expects. And the firm must know enough to be able

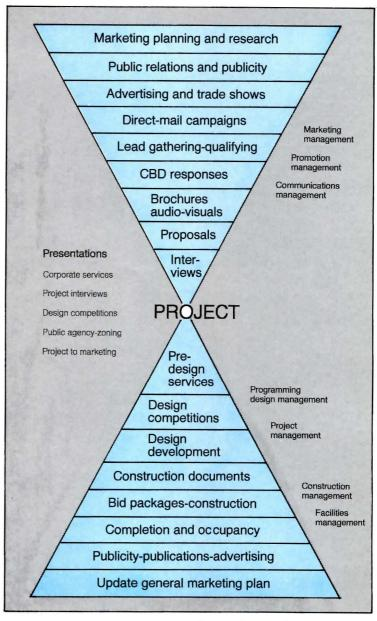
to promise to do that.

That marketing efforts should not end at the award of a commisssion, but continue throughout the life of a project, is also important for getting repeat business. From a marketing standpoint, this repeat business means you have past and current clients to attest to their satisfaction for the benefit of potential new ones. To find out what is most effective here, you should consult clients on their reasons for the selection of your firm. What was most important in your determination of their expectations?

Without a coordinated—even integrated-program governing the marketing process and project delivery, a firm loses the opportunity for a balanced practice, loses the competitive edge, and may even lose many clients in the process. The efficiency and effectiveness of the marketing effort may be diluted or aborted.

To effect coordinated marketing and project delivery, new forms of management are required

As a result of the increased awareness by design firms of management in general, several new forms are emerging. Now there is marketing management and communications management, which govern the marketing and selling effort up to the interview and award of commission.



Past wisdom produced a diagram of marketing and the designproduction-construction process (or project delivery) that might look like the one above—two triangles that meet when the commission for a project is awarded. But, in this already, slightly updated version, it can be seen that some functions from the top marketing segment have crept into the lower project-delivery one—and vice versa.



Architects have long been familiar with two better-known, long-established activities, project management and construction management. (Facilities management, another newcomer, provides value-added services that are the most direct result of all in relying on database information provided by computer-aided drafting and design.)

A few firms have come up with a totally new form of management that seems to cut right to the heart of the issue by dealing with both the marketing and project-delivery side. It is called client management that, as the name implies, focuses on client development and retention. These are some of the many variations of management possible within a design firm today.

Let's look more closely at how the integration of such seemingly diverse functions as marketing and project delivery can happen: At the building-delivery end of the scale, both project management and construction management rely heavily on many organizational skills, such as preplanning, scheduling, and budgeting. Why should we expect anything less from the management of marketing and communications? Yet, few firms apply the same rigorous requirements to the most important function of all—getting the work.

Before you can coordinate marketing and the other professional activities of your firm, you must be able to manage marketing.

The most important part of any marketing effort can be a finite marketing plan

Write it down. Without such a statement, however simple, a coordinated set of activities is almost impossible.

The goals of the firm should be identified in terms of its potential growth within a market or markets, new markets to explore, potential income growth, and an increase in the number of personnel required to sustain that growth. Such a plan should be updated annually.

How can the plan be carried out? The written marketing plan is the guide behind all marketing communications (by which is meant the visible products, such as mailers and brochures, of preliminary research, and marketing design and production). Thus, there should also be a written communications plan that lists specific collateral products for promotional use.

Once a firm has identified the markets to pursue, this plan identifies how to reach those markets effectively with the appropriate material and messages, what format to use, and what should be highlighted in each piece

of marketing material. It also identifies whether to use project photos, graphics, text, or an audiovisual or video format. Each item in the communications plan is given a priority and a specific relationship to all the others.

The plan should contain a schedule and a budget for all the items to be developed. The schedule should outline when all the pieces are to be prepared and how long it will take to produce them. Use a simple bar-graph format as you would for tracking design and construction activities. Since any project takes much longer than one anticipates, it's a good idea to build in some contingency time-except, of course, for items that are on a critical path. Each item on the schedule should be assigned start and stop dates, and target dates for completion. Times for reviews can be highlighted. The schedule should be done in a format that is easily reproducible, such as an 8 1/2- by 11-in. or an 11- by 17-in. foldout.

An integral part of the schedule is the budget. The communications budget is usually 25 to 30 percent of the marketing budget. It does not include marketing salaries, but should include public relations retainers, advertising, and funds for graphic artists and photographers, plus the production costs of all the

items scheduled.

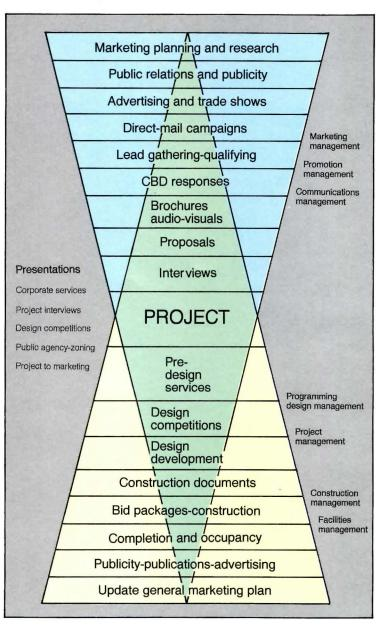
In the spirit of integrated firmwide activities, a truly comprehensive and coordinated communications program combines the creative talents and efforts of the entire firm, not just the marketing staff. It's this combination of ideas that make it a "campaign" or "program" rather than an isolated project, such as producing the company brochure or newsletter. A coordinated approach will help to stabilize the firm's mission, and control the kind and volume of work.

While a program should be based on internal ideals, rather than on a response to stimuli from outside forces, one needs a system that will produce meaningful results that will help develop these ideals, refine them and, most of all, test them for goal effectiveness. Otherwise energy and money are spent

needlessly.

While a communications program supports marketing efforts, it does not replace them; it enhances them. It gives marketing the tools it needs. But more importantly, it gives architects the freedom to do their basic job while the promotional material does its job of getting new

The material is helping to pre-sell the firm in a positive manner, that nothing else can do except for personal contact. We have to be present with our client to verbalize



The up-to-date diagram shows that marketing cannot stop with the award of a commission. Nor can project delivery start only at that point. Both functions must occur simultaneously throughout what can be seen to be a new expanded project life.



# IMAGINE BEAUTY

That's how Pioneer views your work and the materials you choose.

Consider our Melcor II<sup>™</sup>—a solid, color-through-the-core laminate, more workable than ever; it cuts and bends smoothly without cracking or chipping.

It's the latest innovation to join our Pionite 784-9111. Series of wood grains, classic marbles, cool slates, leathers, abstracts, and the most sought-after colors.

And Pionite is only one series from the imagination.

A Libbey-Owens-Ford Company. @1986 Libbey-Owens-Ford Co.

And no limitations to your imagination. largest selection of decorative surfaces available—one that sets no limitations.

> For fast information on Melcor II. Pionite, and our entire line of decorative surfaces, write to Pioneer Plastics, Pionite

Road, Auburn, Maine 04210. Or call (207)

A Division of LOF Plastics, Inc.

The most for your



our thought, but promotional tools can work for us as a silent sales force. Such media get the invitation to make the personal call. Therefore such media should represent a close substitute for being there in person.

The task, then, becomes to turn the physical reality into a communications reality

The challenge is to bring the threedimensional reality of projects, of people, of a firm's experience, its buildings, into a visual format that can be presented to others—either for mass distribution or to a targeted audience. Firms need to package their three-dimensional design products in a twodimensional media.

The task is to change a physical reality into a communications reality. Clients do not want the physical reality; they just want to understand the ideas that went into it. Therefore, the process must describe how the product got that way. You have to link the features of your past projects to the exact needs of the client's project. You have to emphasize needed benefits to the client rather than dwell on the excellence of your projects' features.

You can take a client to see your completed projects but this is timeconsuming, expensive, and, in the case of most busy clients, difficult to schedule. Therefore, the promotional media must be a close simulation of actually being there on site, and actually talking with your people and learning about your experience. Promotional media are not the place for abstractions or other esoteric images. Before the marketing pieces are designed, it is important to know what the marketplace wants in general, and what selected clients in particular want to know about your firm.

But even the reality of your work must be tempered by what your clients expect. Usually a firm has an image of what it is—or, at least, what it thinks it is, or would like to be. But there is another image that exists in the eyes of the client, and some firms do not know what this image is and, therefore, have no way of controlling or directing it. There are several ways to determine what your image is and what it should be.

The most common way of determining what your message should be is internal soul-searching and goalsetting, although you must caution against basing it on what you want to do rather than what you can do. Then there is the form of market analysis that simply looks at what others are doing and what shifts are occurring in the marketplace so that you can adjust accordingly. Unfortunately, such

adjustment may mean that you are always one step behind your competitors.

For maximum results, there is the client survey, in which specific questions are asked to determine precisely and objectively how the firm is perceived by those who might hire it. An obvious secondary benefit of the survey is the knowledge you gain of what the client is buying before you decide on what you are selling.

Armed with this objective evaluation from clients, the communication process becomes a positive activity instead of a guessing game. No firm would design a building without an exact knowledge of the client's needs and desires. Why try to market design services blindly? When designing a brochure, for example, it's a good idea to think that the client is looking over your shoulder and is editing as you write. By taking this objective viewpoint, we begin to learn what is in our clients' minds.

What does a corporate communications program consist of? A comprehensive corporate program includes, among other items, the following:

A corporate identity program
An advertising and public relations program

• A direct-selling campaign

Different communications efforts have different rates of return. Some are virtually instantaneous, while others require months, even years. Advertising tends to produce a quick response because it reaches a broad audience with, hopefully, a specific message. Public relations produces a slower response because, generally, it deals with broader issues to which a limited number of people must react. Direct selling, such as brochures and other direct-mail programs, has a moderate rate of response, although it can lead to contracts sooner than public relations.

Among the promotional materials you will first want to work on is a corporate identity program As in all other marketing pursuits, knowing your client base is important to the development of a corporate identity. The logo or logotype or firm name may go on all your material, and is often the first visual contact that a client has with your firm. Therefore, it should be appropriate to the majority of clients served. This graphic representation of a firm can include:

representation of a firm can include:
• Logo and logotype systems

• Stationery, business cards, forms • Brochures, pamphlets, circulars • Newsletters

• Announcements
• Signage

The development of such a program should creatively express

the firm's operation, display its unique character and capabilities, and provide a workable format for the design of collateral promotional material.

The key to successful public relations and publicity is that they interest clients
In the past, everything that a firm did to promote itself was labeled "P R." Today, promotion is more highly specialized and relates to bringing awareness of a firm to potential clients through various printed media.

It can include such diverse items

- An openhouse at a new or remodeled office
- The opening of a new projectAn organized tour of projects
- Lectures, seminars, and
- workshops that the firm conducts
   Hospitality suites and exhibits

Advertising and trade show participation are perhaps two of the newest forms of reaching potential clients. Each area is still virgin territory, full of potential for design firms. Those who have advertised have discovered that it can change the whole makeup of a firm quite positively.

Direct-mail campaigns are a fairly definite method of getting specific messages to targeted audiences Since there is such a wide range of material that can be sent, direct mail remains one of the most widely used methods of getting messages

out. Some of the items that such a campaign may include are:
• Brochures and fliers

Newsletters and magazines
Information booklets
Posters and announcements

Article reprints

• Video resumes and brochures. Those who have participated in any sort of promotional campaign realize that 90 percent of the work occurs after it's over—in qualifying leads and following up possibilities. As in any business, leads are a liability until they are qualified and a realistic prospect or project emerges.

By far the most common way of showing the experience of a firm is through a corporate brochure It doesn't matter whether the brochure has two or eight colors, as long as it represents the experience and commitment to the needs of the client base it serves. As the firm's main brochure, it is without a doubt the number-one marketing tool. Of course, it may be augmented with brochures of special services or types of projects that the firm may provide.

Today, many firms are beginning to experiment with new brochure formats for the presentation of their capabilities. Some are using an audio-visual format. Such programs have the added, convincing advantage of featuring people from the firm in speaking roles and, by having previous clients appear on the tape, describing the way the firm handled the project. This is without a doubt the strongest form of promotion. But you can't count on getting positive client testimony if your project delivery was not up to par with the client's needs.

Once you have cleared the promotional stage, you must produce effective proposals When you get to the stage of making a specific proposal to do a specific project, you have to recognize that the client is asking for an exact method of performing an outlined set of tasks. The key is in interpreting the client's motivation, reading between the lines, and matching up the firm's capabilities to the project's needs.

At this point, project delivery and marketing must interface on a one-to-one basis. Project delivery must now be wrapped in a marketing package. Some of the items that need to be designed specifically for each project are as follows:

• Project descriptions

Individual resumes

- Representative client lists
- Organizational chartsProject schedules
- Photos of similiar projects

• References
All promotional activities were
performed for one purpose: that is
to get the opportunity to present
the firm's capabilities and
qualifications to potential clients. At
the project interview, marketing
and project delivery are head by

head. Up until now, the client has not met the design team, project manager, nor any of the other team players. The marketing representative may lead the interview and make a commitment to the client to remain on the project as part of the formal project review team. The selected project team may want to go over the list of critical issues that were used to win the job by rechecking them with the client. Whatever techniques are used, it is important to reassure the client that he actually bought what he thinks he bought and that his project will come out as anticipated. As the project goes on, the activities of the marketing people will include documenting design and construction—again to reassure the client, but also to use in future

From this, we can see just how a few of the project-delivery and marketing functions intermesh and why we need management to control the process.

marketing communications.




ONE...



TWO...



THREE...



...GO!

#### The Tri-Fount™ Washfountain - the best way yet to move traffic through a washroom.

It's as easy as 1, 2, 3.

1. It can wash one or two or three people at once.

2. It meets all barrier-free codes.

3. It's a real cost saver—saving water and energy with each use, saving time and trouble with minimal

maintenance through the years. Each of the three independent spray nozzles is controlled by its own push button, so each user activates a single metered .5 GPM flow of preblended water. It really cuts down on waste and waiting time.

Leg and toe clearances, and required reach to the push buttons and water streams, are well within existing barrier-free codes as well as ANŠI A117.1-1980 standards. Less than five pounds of pressure activates a safe, tempered flow of water which shuts off automatically. Optional backsplash-mounted soap valves are available, too. Concealed spray formers, recessed push buttons, and a rugged access

panel provide unsurpassed vandal-resistance.

The Tri-Fount™ Washfountain is also easy to maintain, with front access to all supplies and stops. The unit's metering valve assemblies employ the same basic design as Bradley's field-proven 90-75 metering

faucet. Timing can be adjusted from five to twenty seconds by turning a screw—without turning off the water. And if the metering cartridge should ever fail, it can be replaced quickly and easily

For more information, call your Bradley representative or contact Bradley Corporation, P.O. Box 309, Menomonee Falls, WI 53051. Phone 1 414 251-6000.





We get the job done better.

Circle 50 on inquiry card

#### **Computers:** For full effectiveness, limit your legal risks

By identifying and guarding against potential problems, you can assure that computers ease and do not encumber your firm's operations

By Gerald Walpin

The October 1984 issue of RECORD listed and described over 350 computer software programs written specifically for architects. Such programs cover all facets of an architect's business: office management, project-cost analysis and control, project scheduling and management, space planning, design and drafting, and architectural engineering. Often this software is written and sold by those most familiar with the profession—architects themselves.

This tremendous growth in computer usage has had an unforeseen consequence: the legal problems resulting from computer use have generated a rapidly growing area of the law, which is emerging as a full-fledged area of legal specialization. This article imparts some of the wisdom gained so far. And it examines some of the legal ramifications of the use of computers and software by architects.

An architect who has failed the test for due care may be liable for his computer's mistakes While the computer can assist an architect in his work, it does not relieve an architect of his responsibility for exercising professional judgment.

When a computer error is one that indicates a failure to take due care, liability may be imposed by the courts. In a recent case, a consumer was denied credit on the basis of computerized credit information, and sued on the basis of that information's inaccuracy (Thompson v. San Antonio Retail Merchants Association). Because the credit service had failed to exercise reasonable care in programming its computer and didn't audit its information, the consumer won the case.

An error in programming that works its way into a building that is thereby faulty could, of course, lead to much greater liability than that involved in a simple consumer credit case. But the legal standard for finding negligence will be the same reasonable care. In the words of one court finding: "Men feed data to a computer and men interpret the answer the computer spews forth" (Ford Motor Credit Co. v. Swarens.)

The important point is that excessive reliance on computergenerated results may constitute an absence of reasonable care. On a practical level, a prudent architect will verify the accuracy of

Mr. Walpin is the senior partner and chairman of the litigation department of Rosenman Colin Freund Lewis & Cohen. He has written this article with the aid of two associates, Michael Marks and Aron Zysow.

computer-generated results, either by manually verifying selected computations, verifying the results with a completely separate software program or, at the very least testing the program on other data where the result can be independently confirmed. Of course, all steps taken to verify results should be documented carefully, and this documentation preserved, in case it is ever necessary to demonstrate that reasonable care was taken.

More difficult to comprehend, an architect may be found liable for not using a computer While an architect's potential liability for computer mistakes is easy to understand, computers can lead to liability in less obvious ways. For instance, an architect could be held liable for failing to use a computer.

One way in which this can occur is an architect's telling his clients that a computer will be used, but, in fact, not using it. For instance, an architect may show off his computer as a marketing tool to win business. In showing his potential clients how fast and accurate he can be with his computer, he may also be obligating himself to supply them with computer-assisted services, even if the written contract is silent on this.

Even in the absence of an explicit or even implicit promise to use a computer, a court might find an architect at fault for not doing so. In a parallel case involving malpractice by an attorney, he was found at fault when his legal research failed to unearth an important pending case (Holt v. State Bar Grievances Board). The finding held that computerized research facilities, now widely used, would have located such a case. To the extent that the use of computers in architects' work becomes the norm, the failure to use a computer for certain tasks may similarly constitute negligence.

Architects may also be at risk when they process data for others or reveal confidential information An architect may use his own computer facilities to process data supplied by others. This sort of service also brings with it the possibility of liability. In one case, a Minnesota school district had a junior high school appraised for insurance purposes. When the school was destroyed by fire, it turned out to have been underinsured. The court held that a valid legal claim could be stated against the statistical company that performed erroneous statistical computations on which the appraisal was based (Independent School District Number 454 v.

Statistical Tabulating Corporation).

An architect may be held liable for unauthorized disclosure or use of confidential information entrusted to him by a client. The potential for the abuse of confidential information is enlarged when such information is stored in a computer, due to the ease and speed with which the information can be copied or manipulated and (on many computers) the difficulty of detecting such abuse when it has occurred.

Apart from the technical features that can be put into a program to block access to confidential information, prudent architects will have reasonable restrictions on employee access to computers containing confidential material and, even more important, restrictions on dial-up access to the computer by telephones from outside. Other precautions could include the bonding of employees, and the spelling out to employees of exactly what is considered confidential and what the limitations on access and use are. Architectural firms may have recourse against an employee who misuses his position to gain access to confidential information. In one extreme case (Evans v. Virginia), employees were convicted for stealing computer information about securities held in safekeeping by a client bank.

There can be problems from both software developed by architects and software developed for them When an architectural firm decides to develop its own software, it can go about it in one of two ways:

· If the firm has employees with the proper qualifications, it can develop the software itself.

• It can retain outside consultants to develop software to its specification.

But either route may result in the infringement of pre-existing programs. Often, the decision to develop software is made because existing packages lack one or more needed features, or because existing software is incompatible with a firm's existing computer. In these cases, the development process is often defined by reference to existing products. And, unless a package is developed completely from scratch, the potential infringement of the rights of the owner of the referenced product can become an issue.

The practice in the computer industry of developing products that are functionally compatible with pre-existing products is well established. For example, the development of products that are "IBM-compatible" is an industry in

Continued

# eed o

Install the new, fast-track Wiremold® Chan-L-Wire® Industrial Lighting System in 1/3 less time than pipe and box.

The new, fast-track Wiremold Industrial Lighting System eliminates the outdated pipe and box installation. The immediate benefit is lower installation costs and faster occupancy for your new or remodeled building.

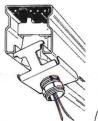
Installation of lightweight galvanized steel strut and hangers is quick and easy. Patented Chan-L-Wire cable pulls smoothly through strut and provides 30 Amp, 277/480 Volt, 30, four wire service. Tap assemblies establish contact with cable conductors and 1. Strut hangs can be installed anywhere along strut run. A runs up to 300 ft. wrench is all that is needed to secure a fixture

to power. The Chan-L-Wire System is compatible with all lighting manufacturer fixtures and can be installed or relocated in 1/3 less time than pipe and box.

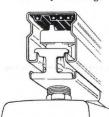
This unique system provides unmatched flexibility. You can install fixtures anywhere you want along Chan-L-Wire strut to meet your lighting needs. Then, later on, if you need to move your fixtures,



3. Tap is installed at fixture location by aligning terminal block in neutral



channel and securing metal saddle in strut. 4. Mount fixture to tap and complete wiring



simply loosen the tap and move the fixture to its new location. Exclusive "self-healing" cable seals over old termination points overnight. In fact, the system is so flexible that it can even be used for temporary lighting requirements during construction. The fast-track Chan-L-Wire Lighting System

is compatible with fluorescent and 2. Chan-L-Wire Cable is simhigh bay lighting. It even allows you ply pulled through strut. to mix and match lighting types within

varying industrial environments. UL listed and code approved. Manufactured to meet the same high quality standards that you've come to expect in all Wiremold products.

The Chan-L-Wire Industrial Lighting System. It's new. It's fast-track. It's economical. It's worth finding out about. Contact your authorized Wiremold Chan-L-Wire Distributor or write to The Wiremold Company.



The Wiremold Company **Electrical Division** West Hartford, CT 06110 Telephone (203) 233-6251



Viremold.

Circle 51 on inquiry card

itself. With software, the issue is exactly how much use a developer may make of an original package in developing his own. The general rule has been stated by the National Commission on New Technological Uses of Copyrighted Works: "One is always free to make the machine do the same thing as it would if it had the copyrighted work placed in it, but only by one's own creative effort rather than by piracy."

While this area of the law is not yet fully developed, court decisions can provide some guidance on when an architect programmer can be liable. When the programmer has access to and uses the source code of an existing product, the courts have generally categorized the development process as involving piracy, rather than creative effort.

In one recent case (SAS Institute Inc. v. S&H Comcutter Systems Inc.), the defendant adapted a statistical analysis program used for one manufacturer's computer to a different computer. Because he made direct use of the source code in developing his own program, the court ruled that his conduct constituted a breach of his license agreement with the plaintiff. In addition, the court found that the source code for the defendant's program was so similar to the original that it infringed on the copyright. Even visual or operational similarity can be viewed as evidence that, when combined with other factors, dictates a finding of infringement.

Here are some general guidelines on developing new software:

 New programs that perform the same functions as prior programs should be developed independently, i.e., as little use as possible made of the prior program in the development effort.

When the developer of software has had access to the source code of a similar program, a serious potential for infringement exists.
The screens used by the prior

program should not be copied.
On a practical note, when an independent consultant is retained to write the software, the agreement with the consultant should include a statement by the consultant that the software to be developed will not violate any patent, copyright, trade secret, or other proprietary right of any third party. The contract should also provide that the architect will be indemnified by the consultant for any liability resulting from a breach of this representation.

While such a clause will not prevent an architectural firm from being sued, or affect the determination of whether the developed program constitutes an infringement, it is important for two reasons: First, it makes clear that the architect can look to the consultant for recovery of any liability; second, it may make the consultant conscious of, and careful about, the infringement issue.

Copyright ownership of newly developed software may or may not be a clear-cut issue
When software is developed by an

architect's employee at the direction of the architect, the architect usually owns all rights in the resulting software, just as he owns the other results of the employee's labors.

But when that architect retains an outside consultant to write software on his behalf, the issue of ownership should be agreed upon in advance. The situation becomes sticky under copyright law when an outside consultant is used.

Section 201(b) of the Copyright Act provides that, in the case of a "work made for hire," the employer or other person for whom the work was prepared is considered the author (and thus the owner of the copyright), unless the parties agree otherwise in writing. Many software contracts, in order to give copyright ownership to the employer, rather than the consultant, provide that the software will be considered a "work made for hire."

Unfortunately, however, as a matter of technical application, this does not work. Section 101 of the Copyright Act defines a "work made for hire" very narrowly as either: (1) a work prepared by an employee within the scope of his employment or (2) certain enumerated types of work, which do not include most computer programs, even if the parties agree in writing that the work will be considered a "work for hire." As a result of this restrictive statutory definition, the designation of a computer program as a "work made for hire" may be ineffective to transfer ownership to the architect.

In addition, any document intended to assign a copyright should be recorded in the Copyright Office by the architect since, if this is not done, there can be problems later on if the consultant tries to record it himself, or sells the program again to another firm that then records it. Professional advice in this area is sometimes a good idea, since the work-made-for-hire, and assignment and recordation provisions of the law provide many traps for the unwary.

A subject that concerns all computer purchasers is their remedies for faulty equipment An architect who finds that he has bought or leased a computer or software that is not performing as

well as he was led to believe it would may be able successfully to sue the manufacturer of the computer system or the software designer or supplier.

Naturally, sellers usually seek to disclaim liability for any problems that may result from the failure of their product to perform as promised. Typically, they undertake to do no more than to replace faulty equipment or attempt to put programs in working order and, in any event, disclaim liability for more than the amount paid for the equipment or program. These limitations on their liability have not always held up in court.

In one case, a corporation that purchased a computer system to do its accounting recovered over \$2 million in punitive and compensatory damages on the basis of a claim of fraud. The computer company apparently knew about defects but gave a false impression of its programs' speed and effectiveness (Glovatorium, Inc. v. NCR Corporation.)

When a newly installed computer system fails to perform adequately, it's important to act quickly. An insurance agency once claimed that the failure of its computer system led to its ultimate commercial demise. But, while the company that sold it the equipment was attempting to remedy the problems, the statute of limitations was running out; it was too late by the time the case went to court (Triangle Underwriters, Inc. v. Honeywell.)

The statute of limitations applicable to computer malfunctions can run out even before a computer error is discovered. The problem that architects face is that they may be held liable for errors caused by erroneous computer results long after the statute of limitations has run out for the computer supplier.

An architect might thus be held liable in a case brought some years after his error was committed and yet be unable to bring a timely claim of his own against those responsible for the computer error. Patience in dealing with a malfunctioning computer system can prove very costly in the long run; to avoid this, architects should obtain an agreement from those responsible for malfunctions that will exclude the period when corrective action is being taken from the limitations period.

Among other problem areas are employee claims about adverse effects of computer use. A general concern that faces all employers who provide video display terminals to their employees is the frequently made charge that exposure to these terminals is injurious to health. Although some studies do indicate that users of

these terminals suffer more than nonusers from eye problems, muscle strain, headaches, backaches, and stress, the more serious allegations that the use of these terminals causes cataracts and reproductive problems have not been scientifically corroborated. Still, labor unions and women's groups are trying to pass legislation to regulate display terminal manufacture and use.

Not surprisingly, there is an increasing market in insurance for computer users

These policies cover such things as computer failure, software error, and business interruption. One specialized policy currently being offered covers unauthorized access by outsiders, but does not cover unauthorized access by employees. These computer insurance policies have been designed to offer protection against losses that may not be covered by standard property and liability policies.

In one case brought as a claim under a business interruption policy, the insured had been forced to shut down its computer system when water damage in the basement of its building made the air conditioning inoperative. Its insurance company said it was not covered because the water damage was confined to the basement, and physical access to the computer system was unimpaired. The insured business sued successfully (Datatab, Inc. v. St. Paul Fire and Insurance Company.)

In every one of these areas—computer-generated mistakes, not using computers, errors in processing data for others, breach of client confidentiality, copyright issues related to software development, faulty equipment, and employee and insurance claims—the architect in the computer age faces myriad legal complexities.

Obviously, most architects will never experience a lawsuit of this kind. But, by being aware of potential legal issues when contracting for computer services and equipment, tomorrow's architectural firms will be able to offer their clients the finest in state-of-the-art technology while protecting themselves from unpleasant legal entanglements.

## Our newest tile is like a diamond in the rough.

It's Promenade. And like a diamond, it's hard and beautiful. Just to give you an idea of how hard it is, it rates a 7.0 to 8.0 on the Mohs scale. And the beauty shines through the glazed matte finish with subtle shading in five different colors. All of which will help you coordinate with today's contract colors.

It's in the rough, mainly because of the surface. Promenade's textured surface increases friction, so it decreases slippage. And that's important in all your high-traffic commercial applications.

Promenade is durable, as well as versatile. It's vitreous, meaning the moisture absorption is no more than 3%, so it can handle applications of extreme temperature. And because of the frost resistance, you can install it either indoors or out.

So you see, Promenade is just about everything you need in a commercial ceramic floor tile. Rough, tough and beautiful. And even a breeze to work with. The flat-back surface makes for easier installation,

which cuts down on labor. And that saves you time and money.

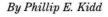
Promenade is available in 4" x 8" and 8" x 8" \* with matching 4" x 8" bullnose trim. And now you can get it nationwide through our extensive distribution network.

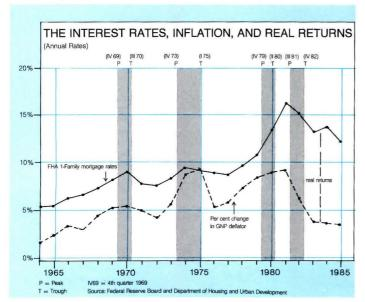
If you'd like more information, call 915/655-9193. Or write to Monarch Tile, P.O. Box 2041, San Angelo, Texas 76902. Look for us in the Sweet's General Building File, Sec. 9.18/Mo. And when you're looking for progressive ideas in tile applications, look to Monarch. Because with Monarch Tile, every application becomes a

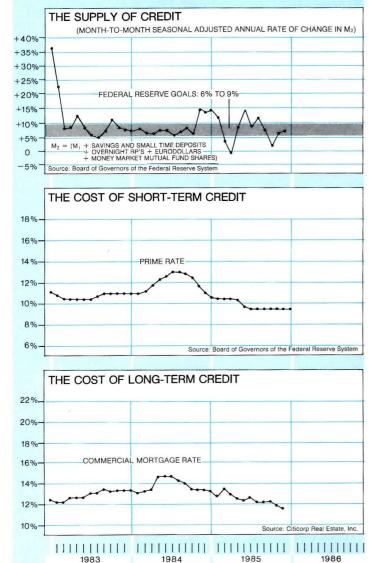
real gem.



#### Finance: Declining interest rates may perk up economic growth







Currently, inflation and inflationary expectations are low. Monetary policy is accommodative. Interest rates have declined all along the yield curve and are at levels not seen since 1978. Despite these very positive factors, real economic activity is well into its fifth consecutive quarter of uninspired growth.

Normally, the convergence of these conditions occurs when the economy is shifting from recession to recovery, igniting a robust gain in real activity (considerably above the 3.5 percent long-term real GNP growth trend). This time, these forces have come together when the economy has already been advancing for more than three years.

Usually, at this "age," which is quite "old" compared to most postwar recoveries, concern mounts about the ability to sustain the expansion. However, the presence of low inflation, supportive monetary policy, and falling interest rates virtually assures that the economy will play integral roles in determining the actual amount of real expansion this year.

Inflation is substantially below its disastrous levels of 1980-81. Moreover, declining oil prices, recent moderate wage settlements, and stiff price competition for domestic goods from foreign imports augurs well for the continuation of the slow descent in inflation indexes of the

past three years.

Although the interest-yield curve fell in 1985, the most dramatic changes were late in the year in the long-term markets, where Treasury-bond rates eased into single digits and mortgage rates dipped toward 10.5 percent. Yet, when these nominal (or money) rates are adjusted for inflation, current real long-term interest rates are still more than two and a half times those of the mid-1960s, the last time inflation was under 4 percent for any significant period

of time (top graph).

Examining the progress of the past four years indicates how difficult it will be to cut these real rates in the future. Since it peaked in 1980-81, a two-thirds reduction in inflation has only led to a one-sixth drop in real rates. Major reasons for this gradual slippage have been the persistent mismatch between potential demand and supply of funds and investors' inflationary

psychology.

It's not surprising that investors, after experiencing successively higher rounds of inflation in the late 1960s and 1970s, have remained

Mr. Kidd is a prominent economic consultant and former director of economics research of the McGraw-Hill Information Systems Company.

very nervous about a re-emergence of inflation. Only a number of years of low inflation will convince them that it is no longer a threat.

Although tremendous progress has been made, we are only starting our fourth year of relatively low inflation. In fact, viewed against the 0.5-percent to 1.5-percent figures of the 1950s and early 1960s, 3.5 percent inflation is still too high. However, the promising outlook for inflation this year will erode a little more of the investors' skepticism, relieving some pressure on real interest rates.

Our shortage of capital is the other primary contributor to large real interest rates. The investment needed to rehabilitate our infrastructure of water supply, roads, transportation, etc., to upgrade our manufacturing competitiveness, and to modernize and to redirect our population's technical and business skills is overwhelming domestic savings. Fortunately, these high real interest rates have attracted billions of dollars of foreign money, which has augmented our savings and helped support real activity gains in the past three years.

Gradually, our dependence on foreign savings will lessen. Domestic growth is expected to quicken in 1986 (3 percent real advance versus 2.5 percent in 1985). The reduced value of the dollar and expanding overseas economies will revitalize our export sector, while slowing the increase in imports, providing a two-pronged stimulus to domestic production [RECORD

January 1986, page 45]. With manufacturing and agriculture regaining some strength, employment, income, and savings will rise. Larger domestic savings combined with still significant foreign investment inflows will put more downward pressure on real interest rates.

Underlying this environment will be the first twinges of fiscal restraint (provided the Gramm-Rudman Act, which would require a balanced budget, survives a constitutional challenge) and a monetary policy conducive to growth. Although the pattern of decline is likely to be uneven (a rebound of interest rates in the spring, then a slump in the fall), there is sufficient downward momentum to lower real long-term interest rates by 100 to 150 basis points (a basis point is 1/100 of a percent) by year-end. In turn, mortgage rates will fluctuate between 9.5 percent and 11 percent this year. This will be a definite boon to construction in general and owner-occupied housing in particular.

#### MOVEABLE FEAST.

The assignment: Redesign a decades-old Pullman sleeper into a rolling hotel for business travel.


The media: WILSONART Color Quest™ decorative laminates and Decorative Metals.

The designer: Thomas J. Bolin, ASID, Planning & Design, Inc., Minneapolis.

Bolin comments: "WILSONART surfacing products offered me both the color and surfacing finish choices and the easy-care, hardwearing characteristics I had to have to pull off this assignment.

Photo: Craig Anderson

"I needed a comfortable, luxuriously appointed interior that wouldn't feel confining despite the space limitations (of an 85' x 10' car), while meeting the unusual functional requirements of outfitting a moving, smoke-spewing train. WILSONART gave me the solution."



Thomas J. Bolin, ASID

Planning & Design, Inc., Minneapolis

The dining/conference area (photo below) set the Art Deco design referent used throughout the car. The visual expansion is created with a color progression of Mauve Mist to Wildrose to Amethyst gloss decorative laminates on the inset ceiling.

The same palette forms table tops and decorative inlays on Northsea-clad cabinets, with gloss Black accents.

WILSONART Satin Brushed Natural Aluminum clads pocket dividers which open to passthrough service from the kitchen. The results: A delighted client, whose goals have been fully realized through fine design partnered with WILSONART materials.

WILSONART Color Quest . . . color that keeps pace with your ideas.

#### HOTLINE

If you have a project you think belongs in this space, please call on us.

For design details on this ceiling, and immediate delivery (within 48 hours), of product samples and literature, call toll free from anywhere in the continental USA (we'll include chips of new WILSONART Color Quest brilliant pastels):

1-800-433-3222 In Texas: 1-800-792-6000

Circle 53 on inquiry card

#### **WILSONART**

BRAND DECORATIVE LAMINATE

Bringing new solutions to the surface<sup>TM</sup>



#### Practice: Is there a new market in energy conservation or just risky business?

New ways to finance energy retrofits: do they bring engineers business or bypass their services? Here, we look at both sides of the question

Once the passing of the oil crises of the 1970s relieved consumers of the most immediate incentives to conserve energy, many of the innovative business ventures and practices they generated, among them subspecialties of the design professions and construction industry, fell by the wayside or became marginal.

One surviving practice, sharedsavings energy contracting, is now, by all accounts, thriving, after changing its spots somewhat along the way. But its revival is getting mixed reviews: The Energy Committee of the American Consulting Engineers Council views the practice with distinct skepticism and "is investigating recent surges in shared-savings energy contracts...," while some energy experts are talking about it in such glowing terms as "the hot ticket in energy right now."

This unconventional practice generates a new set of benefits and risks for participants

A shared-savings agreement works like this: a client contracts with an energy-service firm to plan and implement an energy-conservation retrofit program for his building, which most probably involves new equipment, insulation, structural renovation, a change in energyusage patterns, or a combination of all four. From this, the energy-service firm guarantees that the client will save a specific amount of energy. The client receives these services without paying any money upfront. Instead, the contractor arranges with a lending institution for third-party financing to cover his costs, which the client pays off at the rate of a set percentage of the resulting savings on energy costs over a period of time,

generally five to ten years.
Ideally, this means that the contractor will have an engineer conduct an "energy audit" of the client's building and, based on the existing equipment, conditions, and the occupants' needs, recommend a long-term scheme that includes a

maintenance program.
At its best, the shared-savings agreement makes it possible for a client who has no accumulated capital to simultaneously finance a badly needed energy retrofit, reap savings on utility bills, and make a capital investment that will continue to benefit him once the contract expires. The advantage to the contractor is that it generates work that would not otherwise exist, and provides a fairly long-term, steady source of income.

It sounds great in principle, but even the most enthusiastic proponents agree that it's more risky for both parties than a straight cash deal. For one thing,

the parties commit themselves at the outset to a long-term relationship, which presumes that both will continue to exist as business entities until the contract expires. For another, it is almost impossible to accurately forecast energy costs and project profits over five- to ten-year periods.

Ed Bajer of the American Consulting Engineers Council's Energy Committee says that his organization is concerned that consulting engineers are not usually involved in these arrangements and conservation methods are installed without an expert study of the client's needs, resulting in less energy savings and less money for the client,

Another factor in the ACEC's (and others') skepticism is that in the halcyon days of energy tax credits, shared-savings contracting acquired an unsavory reputation as something of a tax scam, with contractors and building owners greatly overstating forecasted energy savings, thereby reaping undeserved tax benefits based on inflated projections rather than on the actual value of the contract.

Economic and political changes are making shared-savings contracts worth another look Today, however, current fiscal policy is sending energy tax credits the way of the bustle, eliminating them as an avenue of abuse. But, ironically, it is these same fiscal policies that are making shared savings so viable today. With cuts taking increasing bites out of operating and capital budgets, it is now becoming one of the few ways that cash-poor public-sector institutions can afford energy

engineering services. This, says Patricia Rose, an energy conservation specialist at the Department of Energy in Washington, is where engineers stand to benefit. Without the guidance of an independent expert like an engineer, she says unknowledgeable consumers may turn to companies that recommend only the products they make or sell rather than those that will produce the greatest energy savings. If the energy savings are insufficient for the contractor to make his money back, the contractor could go out of business, leaving the client with inefficient equipment, continuing high energy costs, and, possibly, responsibility for paying back the third-party financing. Hence, Rose cautions, the consumer's only real protection is a good lawyer and "an independent energy analysis, done by someone other than the installer, that will give you a list of options

before you go to the contractor. Howard Bozich, president of Impact Management Systems, an energy service company and past president of the 22-member National Association of Energy-Services Companies heartily concurs. Engineers should look upon shared-savings as a new avenue for their skills, he contends. "In the last seven years, we have hired seven consulting engineering firms to work on performance contracts and that is work that would not have been available but for performance contracting."

However, he admits, "Conservation is a tricky business. It is difficult to project savings and frequently the performance never comes up to the promised savings.
We are also upset about bad projects where they don't use engineers." But the practice is growing and changing, and he attributes engineers' negative reactions mainly to lack of knowledge.

Carefully drawn contracts and communication are central to a profitable arrangement

Ted Czernik, an engineer and president of TWC, Inc., a Rhode Island energy-service firm, has been in the field since 1980. He says that in order for the shared-savings contract to work, "the energy-service company has to be very professional and the client very knowledgeable or he won't feel that he's getting his money's worth."
The best deal, he explains, gives 80 to 90 percent of the savings to the company, otherwise earnings will not cover the costs of service and financing. For the same reason, a good service firm will not be aggressive in forecasting savings.

The human element is also important to the success of these contracts, Rose says. In addition to economy, plans should take into account comfort and temperature requirements of a building's functions (cool computer rooms, warm nurseries, etc.). Engineers and contractors need to work closely with the occupants, including maintenance staff, to obtain their cooperation and assure that "someone in the boardroom or the boiler room isn't undermining your conservation plan." Buy-out options are also advisable to allow an honorable divorce if the

relationship is not working out.
Risks notwithstanding, industry
experts contend, the need to pare
costs and the lack of capital will probably continue to make sharedsavings contracts an attractive option for public-sector institutions. As such, it could well be an interesting business prospect for engineers, but one that is clouded by sliding energy costs that threaten to make it unprofitable in the long run for contractors. Julia Lichtblau

People who want the perfect faucet end up going to pieces.



#### The Amarilis Faucet System.



Even your pickiest customers will love it. Because American-Standard's Amerilis" Faucet System lets them pick out a faucet piece by piece.

With/a choice of several spouts, 5 finishes, 4 handles and 13 color handle inserts, they'll have no trouble putting together the perfect faucet.

And you'll have no trouble supplying it (our flex-set™ packaging system is simple and saves you money).
Of course, every Amarilis faucet

Of course, every Amarilis faucet features brass construction, washerless ceramic valving, and a lifetime dripfree warranty.

So offer your customers the Amarilis Faucet System. Nothing will make them happier than going to pieces.

**AMERICAN STANDARD** 

Pure luxury

For our luxury products brochures, write to American-Standard, Department ARR P.O. Box 2003, New Brunswick, NJ 08903. To see Amarilis, visit our Showplaces: Chicago (3 Crossroads of Commerce, Suite 100, Rolling Meadows); Dallas (12344 Inwood Rd.); Los Angeles (116 N. Robertson Blvd.); New York (40 W. 40th St.); Pittsburgh (100 Ross St.). Or call 1-800-821-7700 (ext. 4023) for your local showroom. © 1986 American Standard Inc.

# REPRINTS OF RCHITECTURAL RECORD ARTICLES


ing kangalan di terapakan di ngga

Reprints of articles that have appeared in Architectural Record over the past five years are available for use in mailings and presentations. These custom promotion brochures reproduce the article exactly as it appeared in Record—if the article was published in color, the minimum order is 500 copies; if published in black-and-white, the minimum order is 100 copies.

For more information, cost estimates, and help with the layout and design of your reprints, call: Janice Austin 609-426-5494








TO SHOW YOU
THAT OUR CEILINGS
GO ANYWHERE,
WE WENT TO EXTREMES.

Outrageous. Install a mere acoustical ceiling

in one of the great monuments of civilization?
Well, it's only to make a point. OwensCorning Nubby Reveal ceilings can add classic good looks to the most venerable of spaces... or to the mundane.

Notice the clean, monolithic look, crisp-detail and minimal grid pattern. Properly in glass fiber panel construction means you ca forget problems with warping or sagging, e with our largest panel size of 48" x 60." Nubby Reveal's ability to absorb sound




1.00) makes it the natural choice for your office, or even your next Greek temple. or more information contact Bill Phelan, nal Sales Manager, Interior Products, s-Corning Fiberglas, Fiberglas Tower, o, Ohio 43659. Or call 1-419-248-6860.




NUBBY REVEAL CEILINGS



Circle 20 on inquiry card





# TO SHOW YOU THAT OUR WALL TREATMENTS GO ANYWHERE, WE WENT TO EXTREMES.

What nerve! A simple acoustical wall treatment gracing the hallowed walls of this great Egyptian monument.

Well, we just want to make a point. Our new Serenity™ wall treatments can add classic good looks to the most venerable of spaces...or to the most mundane.

Choose from the largest selection of colors and tones in the market. (Eyes right.) These beautiful shades have been designed and market tested to work harmoniously with new color trends and contemporary carpeting, upholstery and other interior finishes.

Serenity™ performs as well as it looks. It absorbs 80 percent of the ambient sound striking the wall surface to produce an environment as serene and peaceful as, well, an Egyptian tomb.

For more information contact Bill Phelan, National Sales Manager, Interior Products, Owens-Corning Fiberglas, Fiberglas Tower, Toledo, Ohio 43659. Or call us direct at 1-419-248-6860.

#### SERENITY™ WALL TREATMENTS





## If you still believe in me, save me.

For nearly a hundred years, the Statue of Liberty has been America's most powerful symbol of freedom and hope. Today the corrosive action of almost a century of weather and salt air has eaten away at the iron framework; etched holes in the copper exterior.

On Ellis Island, where the ancestors of nearly half of all Americans first stepped onto American soil, the Immigration Center is now a hollow ruin.

Inspiring plans have been developed to restore the Statue and to create on Ellis Island a permanent museum celebrating the ethnic diversity of this country of immigrants. But unless restoration is begun now, these two landmarks in our nation's heritage could be closed at the very time America is celebrating their hundredth anniversaries. The 230 million dollars needed to carry out the work is needed now.

All of the money must come from private donations; the federal government is not raising the funds. This is consistent with the Statue's origins. The French people paid for its creation themselves. And America's businesses spearheaded the public contributions that were needed for its construction and for the pedestal.

The torch of liberty is everyone's to cherish. Could we hold up our heads as Americans if we allowed the time to come when she can no longer hold up hers?

Opportunities for Your Company.

SPECIAL You are invited to learn more about the advantages of corporate sponsorship during the nationwide promotions surrounding the restoration project. Write on your letterhead to: The Statue of Liberty-Ellis LIBERTY Island Foundation, Inc., 101 Park Ave, N.Y., N.Y. 10178.

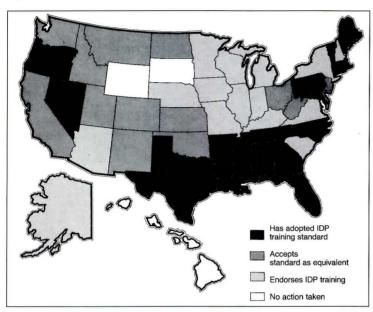


Save these monuments, Send your personal tax deductible donation to: P.O. Box 1986, New York, N.Y. 10018, The Statue of Liberty-Ellis Island Foundation, Inc.

# Architectural education: The Intern-Architect Development Program, a status report from the trenches

Implementation of the IDP as an organized transition from architectural graduate to licensed practitioner has grown by leaps and bounds over the past couple of years. Here is a thoughtful summary of where it now stands

By the IDP Coordinating Committee



The current status of IDP adoption by the various states as of January 1986 is shown in the map above.

When ARCHITECTURAL RECORD last reported on the status of IDP in May 1984, only ten states then required candidates for registration to satisfy the program's internship training standards. Nine more states had endorsed the training standard as acceptable documentation to the "... diverse experience in architecture..." required for admission to the Architect Registration Examination.

Today, the roster of jurisdictions that mandate the IDP training standard has doubled in number: 18 states now specify IDP's performance-based standard as the only measure of internship training. Another 14 accept the IDP training standard as equivalent to their experience requirement for licensure, and 15 plus the Virgin Islands endorse IDP training for interns. Only seven boards (including territories) have taken no position on IDP, while four are currently considering adoption. Thirty-one states have identified IDP state coordinators (two of them paid positions under the state registration board) responsible for program implementation and

administration within the state.

Almost 10,000 interns, supported by over 1,500 AIA member firms, are now participating in the program nationwide. Over a third of the AIA's local state components have organized advisory networks to serve interns; many also offer supplementary education programs tailored to intern needs. The AIA College of Fellows has endorsed IDP and has encouraged its members to involve themselves in program activities and implementation. Eighty-seven of the 92 schools offering NAAB-accredited programs in architecture

have appointed IDP educator-

advisors to introduce the program

Edward V. Kemp, AIA co-chair of the IDP Coordinating Committee, believes that IDP has reached critical mass. "The committee now feels confident that its goal of making IDP available to every interested intern can be met by the end of 1987," Kemp reported recently. "A year ago, even the most optimistic of us was not hopeful of widespread implementation in this decade."

#### At first, the profession was lukewarm towards IDP

It hasn't been easy. The committee, created in 1975, found its task of establishing a standard for the internship interval in architecture very much of an uphill battle. Current committee member James H. Boniface, AIA, notes that while the profession has supported standards for the accreditation of its academic curricula since 1940 and has utilized a uniform examination since 1962, it has consistently resisted efforts to prescribe standards which will ensure that those seeking entrance to the profession will have had a comprehensive exposure to architecture's body of knowledge during their internship, the critical link between academia and practice.

Boniface believes that the practicing professional's traditional role as mentor to intern-architects in the office has been profoundly affected by deep-seated and permanent changes in the nature of the profession itself. He minces no words when he describes the situation he encountered as he entered the profession in the early 1970s: "I will be frank. Without guidelines to assist interns and their employers, the concept of 'diversified experience' often translated directly into 'crapshoot,' with the odds set in favor of the employer by his/her ability to schedule work and hire/fire according to the needs and objectives of the firm, which in the real world often meant short-term economic self-interest.

"And yet the profession's educational curricula and regulatory requirements still presumed the existence and efficacy of the mentor/apprentice relationship in preparing graduates for examination, registration, and practice. Schools of architecture and state licensing bodies continued to rely upon the offices of practitioners to assist in the process that develops and sanctions young architects."

#### Uniform requirements were set to help practitioner and intern

The Intern-Architect Development Program was designed to provide a

framework for this internship interval in architecture by making available to the motivated intern a program of training, supplementary education, and advice and counsel that would promote effective and comprehensive preparation for the profession. The establishment of uniform internship requirements was also intended to assist the practitioner in the training of competent, versatile, and committed employees; to provide state registration boards with an easily administered standard against which the experience of those seeking entrance to the professional examination could be measured; and to benefit the profession generally through the development of broadly experienced and knowledgeable architects whose progress through internship would be guided by the best advice the profession had to offer.

First implemented in 1976 as a pilot program in three states (Colorado, New Jersey, and Texas), the IDP training standard and program resources were tested, assessed, revised, and validated by participants across the country. By 1982, its provisions had been firmly established and efforts were redirected toward state and local implementation.

From the outset, students and interns embraced IDP with enthusiasm as a transition from academia to practice.

Resistance continued among employers and AIA chapters

Architects who employed interns, however, remained wary of the new program. Many took a cursory look at IDP publications and came away with the conviction that implementing the program within the office would compromise productivity and profitability. Others resented the apparent "spoon-feeding" of graduates whose seeming lack of useful skills was already a bone of contention within the profession. Said one prominent architect: "In my opinion, IDP won't work and will flounder in a year or so of its own weight. As a board member, I will oppose it in my state. All that is necessary. . . is to graduate from an architectural school, pass the licensing exam, and work in an architectural office.

Practitioners foresaw hours of paperwork, intern demands for exposure to areas of practice inappropriate to their status and level of understanding, and violations of office confidentiality as interns reviewed their progress with out-of-the-office advisors.

Faced with widespread employer antipathy, interns looked to their local AIA components for assistance. Results were mixed. Continued

The Intern-Architect Development Program (IDP) is a profession-wide comprehensive internship program. Its policies are established by the IDP Coordinating Committee, composed of representatives of the AIA, the NCARB, the ACSA, and the AIAS.

For more information about IDP contact:

Lois E.L. Thibault, AIA, Director of Education Programs AIA, 1735 New York Avenue, N. W, Washington, D. C. 20006. 202/626-7436.

Robert A. Rosenfeld, Director of Internship Programs NCARB, 1735 New York Avenue, N. W, Suite 700, Washington, D. C. 20006. 202/783-6500.

Architectural Record March 1986 49

#### Glass-terpiece

The beautiful Collin Creek mall in Dallas' suburban Plano area is another evidence of Naturalite's expertise in glass skylights.

The 28,000 square foot system of Lean-To and Structural Pyramid skylights was designed and installed by Naturalite in less than four months and utilizes energy-conserving mirrored glass. The fast-track installation was delivered on budget and on time. The mall was opened in mid-1981. Federated Realty, Cincinnati, is the owner-

builder-developer. General contractor, Walke Const. Company, Fort Worth, Tx. Architects, R.T.K.L. Associates, Inc., Baltimore.

Whatever your design calls for, Naturalite execute it beautifully in acrylic, glass or polycabonates. And, we are equipped to install large custom applications almost anywhere.

See Sweets insert 7.8/Na or contact the factory. Naturalite, America's largest skylight company. Your single source for skylights.



#### NATURALITE; INC.

3233 West Kingsley Road, Garland, TX 75040 For information call: John Rowan (Toll Free) 1-800-527-4018

Circle 55 on inquiry card

Many associate members encountered chapter apathyeven outright hostility—to program elements, and themselves took on the responsibility for administering a local internship program. Other intern-architects simply bypassed the local AIA organization and pursued IDP independently.

NCARB promotion led to more widespread interest On another front, the National Council of Architectural Registration Boards, working with its more limited constituency, the state registration boards, was promoting IDP endorsement among the profession's regulators. Architect and public members of the licensing bodies, recognizing that the IDP training standard offered a preparation for practice that was superior to the traditional durational requirement, altered their regulations to endorse or even require the IDP training standard.

Where IDP was adopted as a requirement for registration, AIA components and member practitioners were quick to implement its program elements. But those state registration boards that accepted the IDP standard as an optional equivalent to their durational training requirementform of endorsement that accorded with established AIA policy-often found that the necessary AIA and practitioner support network failed to follow. Voluntary

implementation lagged. Gregory S. Palermo, the AIA Board member charged with IDP liaison, was disturbed by the apparent dichotomy: "The AIA has long recognized that there are many paths to the profession and to ongoing self improvement. We have a mandate from our membership to preserve that diversity of approach, and our policies with regard to the education standards, IDF implementation, and continuing education requirements reflect this concern. How are we to maintain our credibility on these issues if we neglect our responsibilities to support voluntary programs like IDP that clearly contribute to improved preparation for the profession?"

An informational outreach program spurred developments Early in 1984, the IDP Coordinating Committee, concerned that program implementation was being hindered by widespread practitioner misunderstanding, made the AIA audience a particular target of its informational and promotional efforts. Resources were developed to rebut practitioner concerns, and outreach activities were expanded. Squads of experienced IDF participants were mustered to carry the IDP word to architectural firms and AIA components.

"It's really nothing new," was the message carried by IDP Coordinating Committee member James E. White, AIA. "Seven hundred value units distributed over 14 major areas of practice are required to complete IDP. This is roughly equivalent to the typical three-year internship period, the difference being the comprehensive exposure assured by compliance with the minimums of the IDP training standard."

White emphasized the internarchitect's responsibility for achieving and recording the value units that measure progress through IDP: "Simply put, the Intern-Architect Development Program is a 'road map' for those preparing to enter the profession. Guided by the IDP training standard, which identifies and specifies minimum levels of exposure to office practice and project-management responsibilities, the intern is expected to document the credits gained through on-the-job experience, observation, and supplementary education activities. This record is periodically certified by the employer, and reviewed quarterly by the intern's advisor."

In 1985, both AIA and NCARB expanded active commitments Nationally, AIA's commitment to the program was renewed and strengthened; its 1985 budget provided an increase in AIA program and staff funding to support additional outreach and implementation activities. Vice President—and now President-John A. Busby, Jr., FAIA, became an enthusiastic proponent: "The AIA will continue to commit its energies and resources to IDP implementation. We expect our members to discharge their responsibilities to the profession and its aspirants by supporting interns participating in IDP. For my part, I intend to make IDP a particular focus of my presidency in 1986, and anticipate substantial growth during my tenure in Washington." NCARB program staff was also

expanded in 1985 to serve the growing numbers of interns who established NCARB/IDP council records to document their IDP experience. President Theodore L. Mularz, FAIA, long an IDP advocate, reiterated his organization's commitment: "It is our hope that the additional thrust given to the program during the coming year will help those states that recognize IDP's benefits but are having difficulty with implementation.

The demand for information kept

staff and members of the IDP Coordinating Committee on the road for much of 1985: over 100 IDP assistance visits were conducted at AIA component meetings, state and regional conventions, schools of architecture, and state board offices last year. Training sessions were scheduled for professional sponsors and advisors across the country, and information on successful firm and chapter programs was collected and widely disseminated.

The increased AIA and NCARB budget commitments also enabled the committee to expand its membership to staff six IDF regions, each represented by an AIA and NCARB liaison to promote more effective communication. A streamlined version of its introductory slide show was produced for component use, and committee meetings were scheduled to coincide with AIA regional and state conventions in order to reach the individual member as well as component officers and executives.

A dramatic increase in interest and participants soon followed A marked turnaround in practitioner attitude began to be felt by mid-1985. The numbers of interns and practitioners participating in IDP began a steady increase that became dramatic by the fall of 1985 and still shows no signs of leveling off. Practitioners were persuaded that IDP was good for the office as well as for the intern. Firms discovered that the program's much-feared recordkeeping requirements were intern responsibilities, and that satisfying the educational needs of young interns, a task that many were already performing, was in fact made easier by the uniform documentation and common expectations outlined by IDP. Components that established advisory networks among their membership reported administrative requirements to be minimal. Practitioners involved in IDP as sponsors of office interns, as advisors to one or more interns employed elsewhere, or as chapter IDP coordinators, confirmed the personal and professional rewards to be gained in counseling future architects.

With the enormous increase in interns participating in IDP comes a concomitant increase in the numbers of IDP "graduates" who have completed the program and passed the Architect Registration Examination. Many of these newly registered architects are choosing to repay the profession's investment in them by serving as sponsors and advisors to current intern-architects.

"As more and more interns come up through the IDP system," notes

NCARB co-chair William M. Fenton, AIA, "the committee's implementation task becomes easier. A corps of young practitioners, knowledgeable of program requirements and sensitive to their obligations to those entering the profession, is now becoming available to service and maintain the IDP support network. We expect that IDP will soon come to be recognized everywhere as integral to the system that produces new architects."

There is still a way to go, but the future is optimistic What's next for IDP? Planning for 1986 will consolidate recent gains. Outreach efforts will continue AIA and NCARB program budgets anticipate a doubling of the number of IDP assistance visits scheduled last year—with particular emphasis on jurisdictions whose registration boards are actively considering IDP adoption. The AIA's 1986 Grassroots meetings in Washington will feature two IDP workshops for component leaders, and its annual convention in San Antonio will also highlight IDP activities. The committee will continue to cooperate with the American Institute of Architecture Students and the Association of Collegiate Schools of Architecture to schedule and staff regular IDP briefings at member schools. Committee members will also be working with AIA's professional development department to increase the number of supplementary education programs directed toward intern

In a move that members hope may soon herald another transition for the Intern-Architect Development Committeeimplementation to program maintenance—members will begin development of the first of a planned annual series of regionals IDP conferences to bring together. national program staff and those with state and local IDP responsibilities—state coordinators: registration board members and administrators; AIA component executives and IDP chairs; and professional sponsors, advisors, and educators-for an exchange of information and experience that will assist in local IDP maintenance.

"It is premature to suppose that the 'battle' is over," cautions Ed Kemp, "although we are enormously encouraged by the response to our recent initiatives Those who have been carrying the IDP standard for so long welcome the new recruits, but we're a long way from resting on our laurels. Much remains to be done to invest IDP with the resources necessary for its fullest application.'



#### Depend on LATICRETE® Waterproof Membranes

Tile installations are not waterproof. Ceramic tile installed without a waterproof membrane is subject to water penetration causing damage to substrates and occupied space below.

Depend on LATICRETE® Waterproof Membranes to provide job proven protection under tile installations in wet areas, such as fountains, pools, bathrooms, decks, showers, and commercial kitchens.

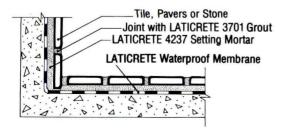
Odors, rot and decay too, may become a problem when substrates are saturated with water, liquid food waste or chemical cleaners. Water and chemical resistant

LATICRETE Waterproof Membranes prevent saturation and odors associated with brine, sugar and other caustic materials.

LATICRETE Waterproof Membranes are easy to apply, nonflammable, and require no special tools or hazardous clean up requirements. They are thin, light weight, rated for heavy traffic and eliminate the need for depressed slabs.

Depend on LATICRETE Waterproof Membranes to reduce tile installation problems. LATICRETE installation systems give you single-source responsibility with performance proven worldwide for over a quarter of a century.


For answers to waterproofing problems, call for technical and architectural service (800) 243-4788



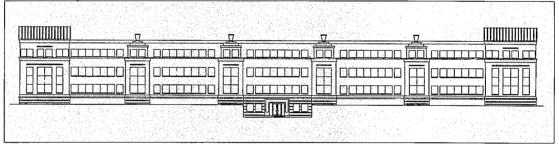
© 1986 LATICRETE INTERNATIONAL, INC.




#### Redefining the low-rise office building: Two current projects by Robert A. M. Stern

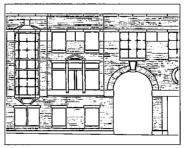


Nathaniel Lieberman





Although Robert A. M. Stern's brand of genteel historicism has typically been associated with residential design, recent projects by the New York architect reveal how certain domestic elements can be successfully applied to small office buildings. The first of these projects to be completed was Point West Place near Boston [RECORD, February 1986, pages 128-135], a severe Neoclassical box that contrasts strikingly with nearby suburban strip development. The second, Prospect Point in La Jolla, California, is a no-less-serious stucco-and-wood structure meant to evoke southern California's Mediterranean architectural heritage. Two new speculative projects on the East Coast exemplify further refinements in the genre. Rye Brook Park (model and elevation top) will consist of two 100,000-square-foot office



buildings located near the center of a 30-acre, wooded site in Westchester County, New York. The four-story structures, arranged formally around an oval motor court, will be surrounded by concentric terraces providing parking space for 660 cars. Sheathed in earth-colored brick, buff stone, and light bronze-tinted glass, the buildings will be articulated by rusticated bases,

corner pavilions rising to peaked metal roofs, and smaller bays modulating curved outer walls— time-honored details that evoke 18th-century garden architecture.

In Newton, Massachusetts, Stern has unveiled plans for Two Newton Place (perspective above and elevation left), a three-story, 110,000-square-foot office building intended to bring a "powerful urban statement" to the commercial center of the Boston suburb. Although its overall massing and detailing represent a respectful bow to One Newton Place, an adjacent brick-and-stone building designed by Skidmore, Owings & Merrill (left in perspective), Stern's project departs from its more austere neighbor through such ornate architectural elements as two-storyhigh oriel windows, a round-arched entrance bay, and pedimented window surrounds.

WEDONT One of Haworth's most exciting design ideas KNOW WHO was the creation of a wood system that can actually be mixed and matched with our standard furniture system. In almost any way you can possibly imagine.

What better reason to hold our

COMPETITO reason to hold our first-ever design competition.

It's open to archi-

tects and design pro-

fessionals, upper level design students, and recent graduates. You'll be asked to design a unique work environment in the Pantheon (that's right, in Rome) using Haworth furniture systems.

Finalists will be flown to our awards presentation in

New York. Where we'll hand out a first prize worth \$10,000.

The winner will also be featured in full page ads in top international trade publications. (Of course, if your entry resembles this guy's, it may only be featured in an ad like this.)

For more details, call 1-800-442-9678, Ext. 567. And we'll send you an entry kit.

They're built.

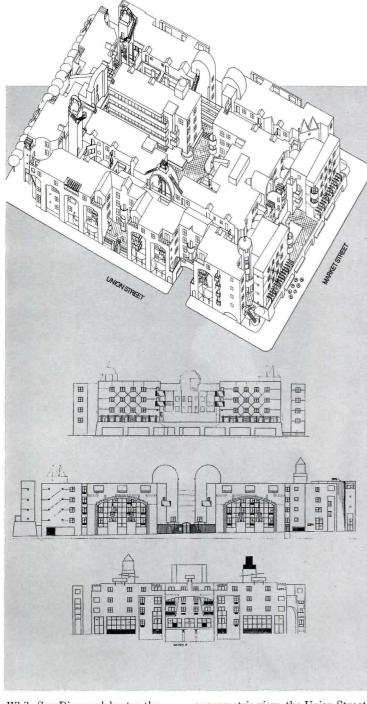
© Haworth, Inc., Holland, MI 49423.

Entries must be postmarked by July 31, 1986.

#### Palmy days in San Diego

#### **News briefs**

#### A touch of class in downtown Dallas...



While San Diego celebrates the success of Horton Plaza—the recently completed shopping and entertainment center that has rejuvenated the city's downtown retail district (see page 128)-plans are afoot to infuse new residential vitality into the blocks immediately adjoining the extravagant complex.
One of the most intriguing projects to date is a proposal dubbed Marina Palms, a four-story, 180-unit apartment house that architect Rob Quigley says "seeks to address an appropriate regional architecture and sophisticated urban design agenda within the standard doughnut layout and traditional floor plans dictated by the developer." Toward that end Quigley has designed the blocksquare, garden-style project with four distinctive facades, each of which responds to the specific nature of its street. Seen in

axonometric view, the Union Street elevation exhibits intimately scaled arched openings and street-facing courtyards; by contrast, the Market Street facade (top elevation) recognizes the boulevard quality of that street with its concrete plinth supporting broad, simple masses articulated by vine-covered pergolas. The Front Street facade (middle elevation) was designed as the project's primary gateway with a pair of rounded towers marking the public entrance, while a recessed pedestrian arcade on the G Street facade (lower elevation) refers to nearby retail activity. The project's low-rise scale and Quigley's inclusion of such gracious details as winding exterior stairways, small rotundas, and a sun court, represent a thoughtful acknowledgement of San Diego's Mediterranean climate, topography, and architectural heritage.

Robert Venturi of Venturi, Rauch and Scott Brown has been selected over five competing firms to design a major extension to the National Gallery in London. The extension will be situated west of the current Trafalgar Square building and will house the Gallery's early Renaissance Italian and northern European collections. The selection committee's choice of Venturi was based on the architect's overall body of work and his general ideas for the addition, not on any specific scheme for the site. A final design is not expected to be made public for at least a year.

Mark Mack has been named to head an architectural team responsible for developing the San Francisco Design Center. The new showroom facility for contract furnishings will be constructed on an industrial site south of the city's Market Street corridor. Other firms on the design team are Robinson Mills & Williams (associated architects), The Burdick Group (program planning and interiors), and Vanderbyl Design (graphics).

Charles Moore and the Urban Innovations Group have been named the winning team in a national competition to design a new \$20 million civic center in Oceanside, Calif. Moore's premiated design and the entries of four other competition finalists will be featured in RECORD's April design awards/competitions section.

Minoru Yamasaki has died of cancer in Detroit at the age of 73. The son of Japanese immigrants, Yamasaki was best known for his romantic interpretation of modern architecture, including such works as the United States Consulate in Kobe, Japan, and the Lambert Air Terminal in St. Louis. His most famous structures were the World Trade Center in New York, the 110story twin towers that were briefly the tallest buildings in the world, and the Pruitt-Igoe low-income development in St. Louis, the demolished project that came to exemplify public housing's failure to address the needs of the poor.

"The American Architect" is the theme of the American Institute of Architects' 1986 National Convention, scheduled for June 8-11 in San Antonio.

**Spiro Kostof's** A History of Architecture: Settings and Rituals has been named the outstanding architecture and urban planning book of 1985 in the 10th annual Professional and Scholarly Book Awards, sponsored by the Association of American Publishers.



The commercial building boom that has transformed downtown Dallas over the past decade continues unabated—witness plans for Republic Bank Center, a 60-story, 1.5-million-square-foot office tower that will be, upon completion, the tallest concrete-core/steel-framed structure in the country. Architects for the granite-clad building are Skidmore, Owings & Merrill (Chicago office).

#### ... and a touch of flash in Charlotte



The first Postmodernist skyscraper in Charlotte, N. C., a 34-story, 1.2-million-square-foot tower dubbed Two First Union Center, will feature a setback facade sheathed in bands of silver reflective glass and red Finnish granite that terminates in a dramatic, glass-enclosed vault. The project was designed by JPJ Architects and is scheduled for completion in mid-1987.

#### HOLOPHANE CLASSICS. THE EDMUND STEVENS COLLECTION.



olophane is adding a new dimension in prismatic glass lighting, with the introduction of our Edmund Stevens Collection. Two new ceiling-mounted fixtures and a wall-mounted design that take the best idea in lighting a step further.

Prismatic glass shades give subtle sparkle to the

lighting. Holophane construction assures you of long-lasting durability. And Edmund Stevens added his personal touch for a timeless statement of unequaled elegance.

Contact your local
Holophane representative or call Jodi Swanson,
(303) 978-2451, for
ordering and product
information.
Holophane Division,

Manville, P.O. Box 5108, Denver, Colorado 80217. Available for Export.



Manville

#### Memphis/Milano in Victorian New York

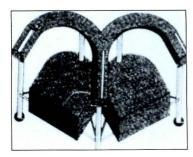
### A quintessential marriage of art and architecture: Michael Graves designs for Sotheby's


Andrew Carnegie favored conservative architecture for his ornate Fifth Avenue mansion, now the Cooper-Hewitt Museum. Memphis, the Italian design collective, has made headlines by breaking the rules Carnegie revered. In an exhibition entitled "Memphis/Milano" the Cooper-Hewitt has brought their worlds together, with unexpected and instructive results. From the informal alliance that coalesced around Ettore Sottsass in 1981, 11 artists are represented in an exhibit that includes 150 drawings of furniture, fabrics, lighting, and architecture, and 75 objects.

As it turns out, the Victorian mansion accommodates furniture of the future rather easily, for one decorative extreme balances the other. An arrangement of lamps and tables centered on Peter Shire's Bel Air easy chair, a colorful jumble of geometry, is cheerful and bold against the room's luxuriant white Classical detail. The architectonic forms of Michael Graves's Stanhope bed pull a marble fireplace and massive wooden mantle into a

Memphis ensemble.
Although Memphis's individual pieces are determinedly eccentric, their cumulative effect achieves a notable congruity. Ceramic and glass are especially successful, where imagination is braced by craftsmanship. The drawings are less appealing: their spontaneity values sincerity over reflection, and harmony dwindles to repetition. We are invited to sit on Michelle DiLucci's First Chair, a spartan arrangement of metal tubing and wooden discs, and it is surprisingly comfortable, except for the list price of \$365. But perhaps this is appropriate for a group that describes itself as a "mutation of the consumer mechanism.

Barbara Radici's book Memphis serves as the exhibition catalog. She claims the group "has tried to capture planetary anxieties . . shudders and tensions of the third world." The show, however, pays more attention to esthetics than ideology. Memphis would probably approve, since Sottsass calls his efforts "conscious momentary and provisional figures." This temporary world is on view until April 13. Thomas Matthews





Sotheby's, the world's largest international art auction house, has unveiled plans to erect a 27-story condominium tower, designed by Michael Graves, atop its current five-story headquarters on Manhattan's Upper East Side. In addition to the residential portion of the project, the proposal will add 21,000 square feet of gallery and office space to the auction house's present facilities. Graves's design calls for a tripartite structure comprising the existing Sotheby's as a base, a 16-story midsection whose facade is articulated by balconies and a diagonal patterned grid, and an 11-story crown that features larger areas of glass and corner windows. The most striking aspect of the project is a central gray-green stone bay that, in Graves's words, "will identify the theme of the building and communicate the relationship between the residential tower and the auction house. In form it can be read as a modern abstraction of either a decorative artifact or an emblematic house or palazzo. Notes Sotheby's president Michael L. Ainslie, "The structure couples esthetics and purpose, and is both appealing and pragmatic. Graves espouses a design idiom that combines contemporary elements with classical design. This concept represents Sotheby's itself."

Blue-collar Jersey City goes high-tech

Although the words "Jersey City waterfront" do not readily conjure up mental images of a contemporary office district, that is exactly what is emerging in the aging metropolis. Amid moldering dockside warehouses and factories, a combination of new and renovated buildings is transforming the obsolete industrial district just across the Hudson River from lower Manhattan into a remarkably viable commercial center. The area's most visible building project to date is a proposed 31-story speculative office building that will be, at 530 feet, the tallest structure in New Jersey. Rising from a polished granite base, the setback tower will feature a ground-floor arcade and a full-height rounded bay that faces a riverfront park and the New York City skyline. Project architects are The Grad Partnership.



### Competition calendar

· A call for entries has been issued in a competition for the redesign of Pershing Square in downtown Los Angeles. Cash prizes will be awarded to five finalists, and the winning design team will negotiate for the project contract. Entry deadline is May 30. For details, contact Janet Marie Smith, Pershing Square Management Association, 523 West Sixth St. Suite 200, Los Angeles, Calif. 90014 (213/624-5115).

• The city of Charleston, S. C., will invite five design teams to a fourday charrette competition for a new aquarium and visitor center. All participating teams will be paid, and the winning team will become project architects. Qualifying deadline is April 18. Contact Jonathan Barnett, Department of Planning and Urban Development, 116 Meeting St., Charleston, S. C. 29401 (803/577-6970, ext. 325).

# **VULCRAFT STACKS THE**



# DECK IN YOUR FAVOR.

When you stack up all the concerns you face high-rise construction, it inevitably comes down getting just what you need when you need it. nere's too much at stake to gamble on products service. That's why Vulcraft was chosen to pply composite deck as well as steel joists for e 12-story North Central Plaza II job in Dallas,



nposite deck simplifies construction

Although Vulcraft's composite deck would allow construction to proceed much faster and easier than the material and labor-intensive alternative of poured-inplace concrete, there was another consideration: delivery schedules. In order to accommodate the lack of "lay down space"

the confined job site, Vulcraft promised to liver specified bundles at exact times on exact ys. On this job there was no room for hedging our bets. Vulcraft's attention to the sequencing d coordination of composite deck and joist liveries made sure nothing was lost in the shuf-. All 241,000 square feet of composite deck and tons of joists arrived at the site exactly when was needed.

Since Vulcraft is the only company in the S. that makes and delivers steel floor deck, steel



Vulcraft deliveries eliminated "lay down space" worries

roof deck, composite floor deck, standing seam roof, steel joists, and joist girders, we're your ace in the hole for virtually any construction project.

For more information, contact any of the Vulcraft plants listed below. Or, see Sweet's 5.5/Vu.



P.O. Box 637, Brigham City, UT 84302 801/734-9433 \*P.O. Box F-2, Florence, SC 29502 803/662-0381 P.O. Box 169, Fort Payne, AL 35967 205/845-2460 \*P.O. Box 186, Grapeland, TX 75844 409/687-4665

\*P.O. Box 59, Norfolk, NE 68701 402/644-8500

\*P.O. Box 1000, St. Joe, IN 46785 219/337-5411

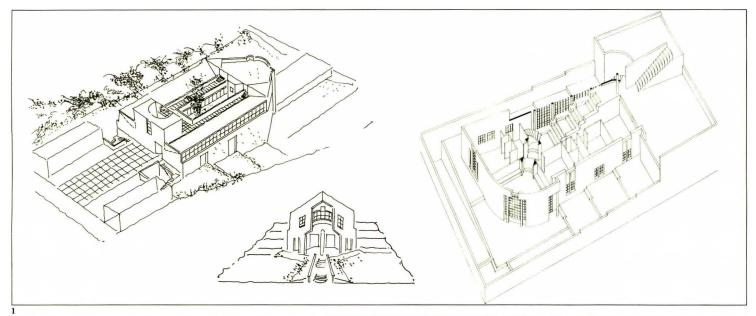
\*Deck manufacturing locations


Architect: Robert Husmann AIA & Associates General Contractor: Spaw-Glass Constructors Steel Fabricator: Mosher Steel Company Consulting Engineers: M. Hourani & Associates

Circle 58 on inquiry card

### Design awards/competitions: New York Chapter/AIA Architectural Awards for Unbuilt Projects

The New York Chapter of the American Institute of Architects recently sponsored its first design awards program for unbuilt projects. The intention of the program, according to the competition brief, was to honor "the work of many of our most creative minds [which], for reasons beyond their control, never sees the light of day either as executed work or as drawings and models... but has advanced the profession and art of architecture." The program jury consisted of Thomas H. Beeby, dean of the Yale School of Architecture; Mario Botta, partner of Mario Botta & Associates in





1. Two Adjacent Houses, Tel Aviv,

Israel; Karmi Associates, Architects. Designed for a hilly site at the edge of a new suburban development north of Tel Aviv, two houses are set back from the street behind sunken "outdoor rooms." Although the dwellings exhibit a similar architectural vocabulary, they feature distinctive, diametrically opposed private domains—a patio in the house on the left and a long sloping corridor in the house on the right.

2. Weinstein Residence; UKZ, Inc., Architects. The program called for a 10,000-square-foot single-family house on a sloping, 4.2-acre suburban site. The client's desire for separate private and public activities dictated the architects' decision to organize the structure around a cruciform, poured-concrete base that houses all public functions, including four

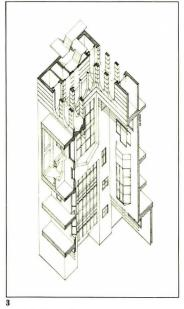
courtyards. Private spaces are located in a steel-and-glass structure atop the base.

3. 42 Downing Street, New York City; Proposition: Architecture, Architects. The proposal was to convert an existing 5,000-square-foot garage in New York's Greenwich Village into a three-unit apartment house. In order to introduce light into the interior of the building, the architects placed two lower-level duplexes on either side of a new courtyard. The third apartment, a triplex, bridges the top of the courtyard.

4. NCNB National Bank
Headquarters, Tampa, Florida;
Wolf Associates, Architects. The
architects conceived this 30-story,
limestone-sheathed office project as
"a soft-spoken counterpoint" to the
mirror-clad structures that
characterize much of Tampa's
recent architecture. The cylindrical

form of the building was intended both as an evocation of a citadel guarding the entrance to downtown and as a metaphorical lighthouse, a symbol deemed appropriate for a coastal city.

5. Autonomous Artisans' Housing, Staten Island, New York; Steven Holl, Architect. In order to provide residential and studio space for artists working in several disciplines, the architect proposed converting an existing warehouse into shared work space and erecting individual houses against the structure's outside wall. Each artisan's craft would be expressed in the design of the structures' upper level: a tin pyramid crowns the tin bender's house, for example, while a brick barrel vault tops the mason's house. Although one juror criticized the architect's invention of form as "an arbitrary and mechanical method of achieving



variety," another admired the project's "clarity of concept and straightforward implementation." 6. Recreation Center, Lac Quimet, Quebec; Bobrow & Fieldman, Architects. Modernist forms constructed in native stone and wood were proposed for a 30,000square-foot recreation/ administrative building, part of a summer and winter resort town in Quebec's Laurentian Mountains. The architects' challenge was to integrate the facility's distinct programmatic elements—including indoor/outdoor swimming pools, exercise rooms, a gymnasium, locker facilities, ski and bicycle rental areas, a day-care center, dining rooms, and open loungesinto a unified, 530-foot-long architectural ensemble.


Lugano, Switzerland; Douglas Davis, architecture critic of Newsweek; Kenneth Frampton, professor of architecture at Columbia; Dr. Heinrich Klotz, director of the Deutsches Architeckturmuseum in Frankfurt, West Germany; and Elizabeth Plater-Zyberk, partner of Andres Duany and Elizabeth Plater-Zyberk Architects in Miami. The jurors reviewed 176 submissions and tapped 28 projects for three levels of recognition, including the eight honor-award-winning designs illustrated on these pages. In addition to commenting on specific projects, the jurors had much to

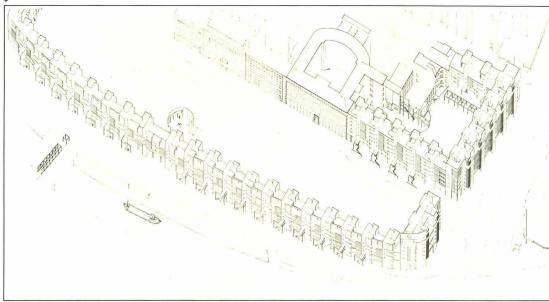
say on the general state of architecture in New York. Klotz, for example, admired the pluralism of the competition entries, but he characterized some of the submissions as "too pragmatic." Davis found the architects' work "schizophrenic in an esthetic sense"—a reference to the current Modernist/Postmodernist struggle—and he called the tendency by some architects to confront the city "quite appalling." Beeby observed that, while the overall quality of the projects seemed high, it "was not extraordinary in relationship to the work done in the rest of the United States at this moment."











7. New Entry and Lobby for 233 Park Avenue South, New York City; Russo + Sonder, Architects. A new two-ring bronze entrance for an existing office building is an updated version of the Neoclassical arch located on a neighboring structure. The design is meant to retain the planar quality of existing limestone-and-brick facades and reflect the expression of two-story columns in the renovated lobby. The jury praised the architects for their attention to detail and for the way the juxtaposition of circle and rectangle on the entrance functions as a "sign element" for the building.

8. Internationale Bau Ausstellung Housing, Berlin, West Germany; Richard Meier and Partners, Architects. Part of a larger housing redevelopment program in West Berlin, this project attempts to recreate the urban density of

housing that had previously occupied the two-block site. Toward that end, the architects have proposed a crescent-shaped row of low-rise residential buildings along the Landwehrkanal with open space behind and, on the adjacent block, additional dwelling units wrapped around a quadrangle. The jurors praised the project for its "place-making capacity," and they admired the architects for their attention both to the urban street wall and to the space enclosed by the buildings. "The project reconciles the individual's need for privacy with the needs of the city," they concluded.

In addition to the projects shown, other entries tapped for honor awards include the Cannaregio Housing Proposal for Venice, Steven Forman, Architect; Designs for Room and Furniture Renovations at the Cecil Hotel,

Michael Mosteller and Fred Travisano, Architects; Ambassador's Residence, Doha, Qatar, Wolf Associates, Architects; A New American House, James Tice and Fay Sueltz, Architects; House Addition in Connecticut, Green Card, Architects; Borderline Village with Garden Pavilion, USA Design Group, Architects; Gotta Residence, Richard Meier and Partners, Architects; and Veraison Vineyard, UKZ, Inc., Architects.

Projects cited for awards include the United States Embassy, Abu Dhabi, Wolf Associates, Architects; Administration and Academic Building for the School of Agriculture at Cornell University, Gwathmey Siegel & Associates, Architects; Oceanfront Hotel, Coney Island, New York, Giuliano Fiorenzoli, Architect; West Houston Street Hotel, New York City, Der Scutt, Architects; Villa in New Jersey, Robert A. M. Stern, Architects; Private Residence, Brooklyn, New York, Robert A. M. Stern, Architects; Hillside Housing, Cincinnati, Ohio, Charles Wolf/ Kathryn Dean, Architects; Battery Place Housing, Peterson, Littenberg, Architects; Siemens Office Building, Richard Meier and Partners, Architects; and the Marcus Residence, Westchester County, New York, Walter David Brown, Architects.

Projects awarded citations include the Fort Lauderdale Public Plaza, Wolf Associates, Architects; and the Groupe Bouygues Headquarters, Kohn Pedersen Fox Associates, Architects.



# MAKINGAN RANCE BARRIER-FREE



Physical Education Building, College of DuPage, Glen Ellyn, IL; Architects: Wight & Co., Downers Grove, IL.

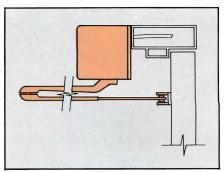
Now entrances can be easily accessible for people who are handicapped. The LCN 4820 Series switch-actuated, pneumatically-powered Auto-Equalizer opens doors to 90° and keeps them open for up to 30 seconds.

The heavy-duty door closer gently closes

doors upon completion of the timing cycle. And since low kinetic energy is used in opening, the need for safety mats, guardrails, or other safety devices is eliminated.

For more information about the LCN Auto-Equalizer and other closers designed to solve

entrance accessibility problems, call your LCN representative, see Sweets Section 8, or write LCN Closers, Princeton, IL 61356, (815) 875-3311. In Canada, Ingersoll-Rand Door Hardware, Mississauga, Ontario L5E-1E4, (416) 278-6128.





### **LCN CLOSERS**

Part of worldwide Ingersoll-Rand

### Arizona State University **Fine Arts Complex Architectural Competition**

Antoine Predock of Albuquerque has been named the winner of a national competition to design a new \$15-million fine-arts complex at Arizona State University in Tempe. Predock's winning design was selected over 56 competitors by a jury comprising architects Henry Cobb, Donlyn Lyndon, and Hans Kammerer; landscape architect Hideo Sasaki; and A.S.U. representatives Jules Heller. Gerald McSheffrey, and Victor Zafra. The complex will be located on the A.S.U. campus at the intersection of Mill Avenue and Tenth Street and is expected to be completed in 1990.






The competition prospectus called for a multidisciplinary complex that will include a museum to house the university's art collections, a 500seat theater for dramatic and dance performances, a smaller dance studio/theater, and such ancillary facilities as scenery and costume shops, instruction and rehearsal rooms, art storage areas, and administrative offices. The challenge for competition participants, then, was to design a unified architectural ensemble that could accommodate this unusually diverse fine-arts program. The premiated scheme by Antoine Predock prevailed over competition finalists Edward Larrabee Barnes Associates of New York (the runner-up), ELS Design Group of Berkeley, Arthur Erickson Architects of Vancouver, and

Barton Myers Associates of Toronto. In its comments the jury contended that Predock's scheme 'captures and strengthens the A.S.U. campus, reflecting the dynamism and optimism of the West with its tradition of adventure and discovery." More specifically, the jurors were impressed by Predock's "imposing" Mill Avenue entrance—a palm-lined forecourt that leads into a water garden flanked by trellised sculpture terraces (foreground in model above)—and by a subtly curved wall that "graciously tips its hat" to the circular Gammage Memorial Auditorium next door, a late work of Frank Lloyd Wright. Although

Predock has placed the center's performing and visual arts components in separate buildings (the theaters are located in the curving structure, the museum in the rectilinear building in model views and plan), the artistic media will come together on a large public plaza intended as an outdoor performance and exhibition space. A strong sense of the ceremonial characterizes the center's circulation plan: the approach to the theater is either through a grid of trees or along a curving arcade/ aqueduct that terminates in a fountain-embellished entry patio; to reach the museum one descends to the so-called Nymphaeum, a shaded below-grade forecourt around which galleries are arranged. In

terms of architecture, the A.S.U. complex exhibits, according to Predock, "a low, unifying silhouette with towers and loft projections that appear as abstractions of the surrounding mountains and buttes." Clad primarily in pink and beige stucco with accents of sky blue tile and red brick, the project will be a rare (for Phoenix) example of southwestern regional contextualism—a welcome mode of architecture that is practiced more frequently in Predock's home state of New Mexico than in more development-oriented Arizona.





Glass Fiber Reinforced Concrete (GFRC) architectural cladding panels . . . strong . . . lightweight . . . versatile. A portland cement composite reinforced with glass fibers for superior flexural, tensile and impact strengths.

GFRC's light weight...variety of colors, forms, textures, veneers . . . allow unlimited design options. Ideal for new, low

or high-rise buildings, rehab or retrofit projects... including the reproduction of ornamental details.

Fire resistant...quickly erected...energy efficient...

GFRC minimizes structural framing needs, and reduces foundation costs in new construction.

Ask for our brochure: "Glass Fiber

Ask for our brochure: "Glass Fiber Reinforced Concrete Cladding."

prestressed concrete institute

201 North Wells Street, Chicago, IL 60606-(312) 346-4071

Circle 60 on inquiry card

### **Modernism and Mies**

By Roger Kimball

Perhaps more than any of his peers, Ludwig Mies van der Rohe (1886-1969) epitomized the stringent ethos of Modernist architecture. Obsessed with esthetic clarity and possessed of an uncompromising moral seriousness, he approached architecture as an essentially spiritual vocation. As Mies saw it, architecture was an art whose task was to realize a conception of building that could answer to the unprecedented and, to his mind, ineluctable imperatives of our technological age. "Architecture," he wrote in 1923, "is the will of an epoch translated into space.'

Though the high seriousness of this Modernist vision has been repeatedly challenged over the last 20 years—indeed, some would say that it has been decisively overturned-there was never any question that the centennial of Mies's birth could go without public recognition and homage. For whatever one's position on Modernism, it is undeniable that Mies, along with Frank Lloyd Wright and Le Corbusier-with Walter Gropius sometimes making the trinity a foursome—is one of the three or four greatest architects of the century. The comprehensive exhibition of Mies's work currently on view at the Museum of Modern Art in New York, together with the several studies and monographs devoted to Mies recently or soon-tobe published, offer an apt occasion to review Mies's artistic achievement and the uncertain fate of his Modernist legacy.
The retrospective exhibition of

Mies's works at MOMA, on view through April 15, was organized by Arthur Drexler, director of the museum's Department of Architecture and Design. Drexler has also announced that he intends to publish an illustrated monograph on Mies sometime during the centennial year. Since his book will no doubt serve as something of a catalog for the exhibition (which is scheduled to travel to Chicago and Berlin after it leaves New York), it is a pity that the work couldn't have been ready for the New York show, especially as a press release promised that it would "cover every project and building ever executed' by Mies. The exhibition itself is somewhat more modest, though its 450 drawings and many architectural models and photosall of which were drawn from the Museum's extensive Mies archivedo effectively document the entire span of Mies's long and productive

Roger Kimball is a frequent contributor to RECORD, The New Criterion, and other publications. He recently lectured on Modernism and Mies van der Rohe at a faculty seminar at Columbia University.

Beginning with such early unbuilt projects as the Schinkelesque proposals for a memorial to Bismarck (1910)—represented here by a particularly striking drawing and the elegantly lavish Kröller Müller House (1912), the exhibition presents the highlights of Mies's Modernist architectural achievement. It includes drawings for the visionary, unbuilt projects of the early 1920s (the

complement his interior spaces. Included here are the well-known

Friedrichstrasse Office Building, the Glass Skyscraper, and so on) as well as photographs and drawings of such signature structures as the German Pavilion at the Barcelona International Exposition (1929), the Tugendhat House (1930), the twin apartment buildings at 860-880 Lake Shore Drive in Chicago (1951), and the Farnsworth House (1951). This part of the exhibition culminates with the last great works of Mies's American period, of which the Seagram Building in New York (1957) and the Berlin National Gallery, begun in 1962, are perhaps the most noteworthy.

There is little in the conception or inventory of the exhibition that will be new to students of Mies; the architect emerges as the familiar lofty figure: handsomely corpulent and taciturn, devoted totally to his work, endlessly revising, refining, distilling his thought in countless drawings and ever more fastidious spaces. And those spaces, too, are familiar: most of the drawings and models on view have been frequently reproduced in books on the master. But the several fullscale replicas of architectural elements designed by Mies that are included in the exhibition—a chrome-plated steel cruciform column like those he used in the Barcelona Pavilion and the Tugendhat House, for instanceMR and Barcelona Chairs (1927 and 1929, respectively), among other pieces, as well as numerous drawings and sketches that illustrate the evolution of Mies's design conceptions.

are a welcome supplement to the

photographs, and models. They

for materials and care for detail

is also evident in the separate

furniture that he designed to

begin to give one a sense of his feel

that is difficult to appreciate second

hand. This dimension of Mies's craft

gallery devoted to examples of the

usual fare of drawings,

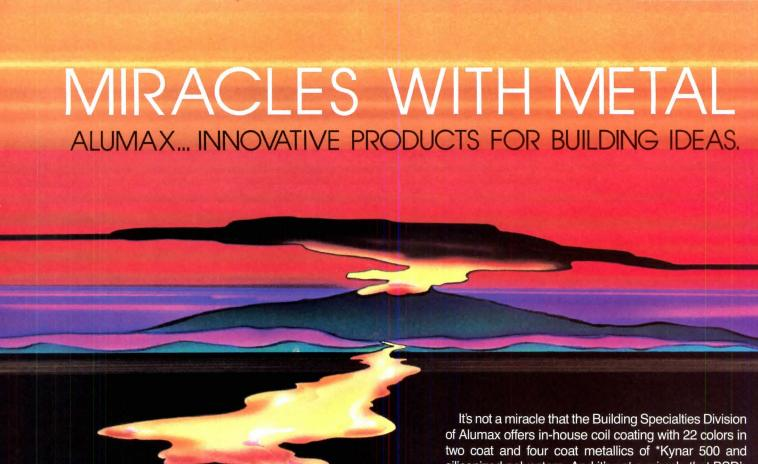
In addition to Drexler's forthcoming monograph, the Mies Archive at MOMA is sponsoring a collection of critical essays on Mies and a catalogue raisonné that will list all of the Archive's drawings from 1910-1938; it has also sponsored an English edition of Wolf Tegethoff's 1981 German study Mies van der Rohe: The Villas and Country Houses (MIT, 1985), which provides an exhaustive scholarly account of Mies's domestic architecture from the Concrete Country House project of 1923 to the Farnsworth House. Other recent publications on Mies include Mies van der Rohe by David Spaeth, with a preface by Kenneth rampton (Rizzoli, 1985). Spaeth, himself a practicing architect, has produced an admiring, workmanlike account of Mies's oeuvre; unfortunately, though, his book is marred by occasional factual inaccuracies and, more generally, by a tendency to emphasize the functionalist, "technocratic" side of Mies's architectural practice at the expense of the passionately meditative artistic sensibility that motivated it.

When Mies van der Rohe died in 1969, the primacy of his Modernist vision was relatively unquestioned. While many architects working today have abandoned Mies's functionalist view of the world, others cling to the tenets that Mies helped popularize earlier in the century. To mark the centennial of the Modern master's birth, Roger Kimball reviews Mies's long career and re-examines his work and its relationship to the body of post-Miesian architecture that has emerged over the past two decades.

> The most significant contribution to Mies studies in recent years, also sponsored by the Mies Archive, is undoubtedly Franz Schulze's Mies van der Rohe: A Critical Biography (University of Chicago, 1985). Based on a great deal of original research, including numerous interviews with Mies's friends, family, and colleagues, as well as a patient sifting through the mounds of material at the Mies Archives at the Library of Congress and at MOMA, Schulze's biography presents a portrait of Mies that is considerably more textured and complex than the usual image of him as the coolly rational fabricator of ever slicker, ever more minimal boxes of steel and glass. In my view, the only real fault of the book is its style: though he is capable of rising to a kind of eloquence on occasion, Schulze's painstaking prose is often rather dense, even ponderous. But while this makes for a certain tedium, in the end it must be counted a minor blemish, for Schulze's book not only provides us with a thorough, well-organized chronicle of the architect's life and work, it also (and this is especially rare) contains a sensitive, critically sophisticated account of Mies's central esthetic preoccupations.

Schulze proceeds more or less chronologically, his nine chapters taking us from Mies's childhood in Aachen, near the German/Belgian border, and continuing with his apprentice days in Berlin and his embrace of "the new architecture" during the 1920s. He describes in detail Mies's involvement as artistic director at the Weissenhofsiedlung Housing Colony in 1927, when Mies assembled Gropius, Le Corbusier, Theo van Doesburg, and Bruno Taut, among others, to collaborate with him on a model housing project. Schulze sets each of the architect's important projects in the context of his life, skillfully interweaving biography and architectural criticism throughout the book. Thus we hear not only about Mies's proverbial passion for Havana cigars, quantities of martinis, and a few expensive suits, but also about his intimacy with the well-known couturière Lilly Reich, who greatly influenced Mies and who was responsible for the lavish appointments at the Barcelona Pavilion and Tugendhat House.

Architects will be particularly interested in Schulze's discusssion of Mies's long and tangled relationship with Philip Johnson, which began in 1930 when Johnson was director of the Department of Architecture at MOMA and continued through their collaboration on the Seagram building during the 1950s. As Schulze notes, Johnson was



It's not a miracle that the Building Specialties Division of Alumax offers in-house coil coating with 22 colors in two coat and four coat metallics of \*Kynar 500 and siliconized polyesters. And it's not a miracle that BSD's new and innovative product offerings give the Architect/Designer more to choose from when specifying metal roofing, wall, mansard, fascia, soffits, and canopies. The miracle is that you receive an incomparable product at a competitive price from an industry leader.

### ALUMAX BUILDING SPECIALTIES DIVISION

P.O. Box 163 • 227 Town East Blvd. Mesquite, Texas 75149 Telephone (214) 285-8811 Circle 67 on inquiry card


Top: Tugendhat House, Brno, Czechoslovakia, 1930. Bottom: German Pavilion for the International Exposition at Barcelona, 1929.

instrumental in bringing Mies to the attention of the American public. He included Mies in an exhibition on international Modern architecture that he and Henry-Russell Hitchcock organized in 1932, and later, in 1947, devoted a retrospective exhibition to his work. Johnson's monograph for the 1947 exhibition remained a standard work on Mies for decades.


Schulze also thoroughly investigates Mies's directorship of the Bauhaus from 1930-1933, the years of inactivity and frustration after Hitler came to power, and his emigration to the United States in 1938 at the behest of the Armour (later Illinois) Institute of Technology, which had invited him to come as director of its school of architecture. Schulze concludes with Mies's prodigiously fertile years in America and his eventual emergence as perhaps the most preeminent—and most widely imitated—Modernist urban architect. At the time of Mies's death in 1969, Schulze notes, "every major city in the Western world bore his imprint.'

Mies was born Maria Ludwig Michael Mies in 1886. The youngest of five children, he grew up in a middle-class Roman Catholic household. His father was a skilled stonemason, as was his eldest brother, and Mies's fabled sensitivity to materials and insistence on exacting craftsmanship no doubt have their roots in his early experiences helping out in the family business. Though he later became an avid reader of philosophy, Mies's formal education was rudimentary: he attended the cathedral school in Aachen for a few years in his early teens, but left at the age of 15 to apprentice himself to a local architect. He was soon an accomplished draftsman. In 1905, when he was 19, Mies boarded a train for Berlin, his sights firmly set on a career in architecture.

In Berlin Mies worked for two well-known architects, first Bruno Paul and then, from 1908 to 1912, for the influential Peter Behrens, at whose atelier both Gropius and Le Corbusier (then still known as Charles Jeanneret) had also worked. Schulze aptly describes the artistic atmosphere in which Mies found himself in Berlin as "protomodern," wavering between the expressive, organic embroideries of Jugendstil and an impulse to be ever more sachlich, ever more unornamented, factual, objective, abstract. In this milieu, the grandly reserved Neoclassical architecture of Karl Friedrich Schinkel was much admired, and Schinkel's influencea lasting one for Mies-is especially evident in the houses Mies designed in the 1910s for the rich burghers



Museum of Modern Art photos



who provided him with his first commissions.

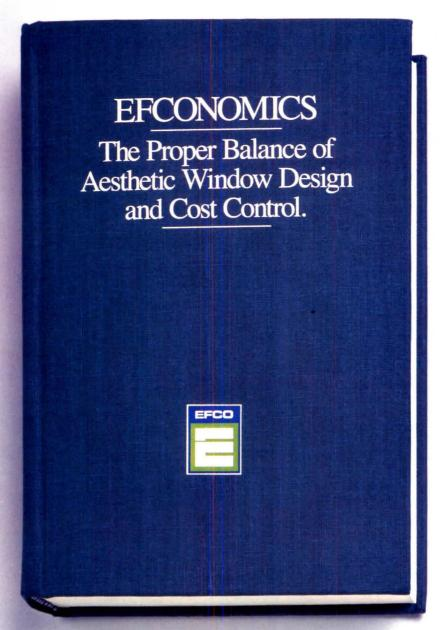
In 1913, just as he was setting out on his own, Mies married Ada Bruhn, the daughter of a rich industrialist. In the years ahead, Mies depended greatly on the social connections Ada's parents provided, as well as their periodic infusions of cash. The couple had three daughters in quick succession, but the marriage was not destined to be a happy one. Here, as in his later romantic relationships, Mies's almost Olympian reserve and selfabsorption put severe limits on the degree of intimacy and commitment he could tolerate; always, his independence and his work came first. "I don't belong to anyone," Mies told Laura Marx, the devoted companion of his later years, "who cannot live alone." Though they never divorced, Mies and Ada separated for good in 1921.

As Schulze points out, 1921 was a decisive year for Mies in other ways, too. Dissatisfied with the sound of his name (*mies* means "seedy," "miserable," or "wretched" in German), he now rechristened himself Ludwig Mies van der Rohe by the artifice of attaching his wife's maiden name to his surname with the aristocratic-sounding "van der." More importantly, he began designing again in earnest, after a long fallow period, producing in the next few years some of his most arresting and original architectural images. Particularly striking were the Friedrichstrasse Office Building project, in which Mies envisioned a triangular glass-sheathed steel skeleton soaring 20 stories without setbacks, and the Glass Skyscraper project, in which he contemplated two irregularly rounded glass towers rising up like shimmering,

transparent crystals. A year or two later, Mies conceived his flat-roofed, open-planned projects for a concrete office building, a concrete country house, and a brick country house. None of these projects was builtindeed, it is doubtful whether the skyscrapers could have been built as Mies drew them—but they did represent a stunning feat of architectural imagination. And though Mies was to return to a more traditional idiom for a short while, the five unbuilt projects of the early '20s can be said to mark the turning point in Mies's conversion to Modernism.

Throughout his book, Schulze expertly traces the confluence of friendships and influences that helped form Mies's esthetic sensibility. In the present context, he notes the impact of the American skyscraper on the Friedrichstrasse Office Building project and the crucial influence of Frank Lloyd Wright's revolutionary treatment of interior space on the flowing, open floor plans of the country house projects. Wright, in fact, may have been the single most important precursor of Mies's distinctive treatment of space in his domestic architecture. There were, however, other influences. Especially important for Mies's innovations in the 1920s were his friendships with the painter Hans Richter and, through him, the De Stijl artist Theo van Doesburg and the Constructivist El Lissitzky; the cool geometries of De Stijl and Constructivism left an indelible mark on Mies's approach to design.

Much of this history has, of course, already been set forth in other studies on Mies. But Schulze's book distinguishes itself not only by its comprehensiveness but also by its attention to the relation between Mies's esthetic preoccupations and his architectural practice. Schulze shows that Mies's commitment to Modernism cannot be understood apart from his understanding of the unique strictures and opportunities with which the modern age confronts the architect. The central influence on Mies's understanding of those strictures and opportunities was the sweeping pessimism of Oswald Spengler's two-volume The Decline of the West, published in 1918 and 1922. When asked late in life about Spengler, Mies denied having read him; but it happens that he owned a first edition of Spengler's work, and his marginal notations indicate that he had in fact read it with some care. According to Schulze, the definitive impact of Spengler on Mies was first elaborated by Arthur Drexler. Especially important for Mies was Spengler's insistence that Cultures are organisms and world history is their collective



# We wrote the book.

When it comes to balancing aesthetics and cost control, EFCO wrote the book. Offering a wide variety of custom aluminum windows, EFCO has the right window for any job. From new construction to historical replacement. Structural glazing to Gothic arch. Factory-glazed or unglazed. Thermal or non-thermal. A-2, A-2.5 or A-3. Standard or custom finishes. And a full range of accessories. All at the right price.

Next time, specify EFCO for a guaranteed best seller.



Look for EFCO in the Sweet's Catalog (section 8.15/Efd) or call toll free for more information.

### Call 1-800-221-4169



More windows, more ways, than anyone.™

EFCO CORPORATION P.O. Box 609 Monett, Missouri 65708-0609 TELEX: 332165 EFCO CORP MT

Circle 68 on inquiry card

Top left: Friedrichstrasse Office Building project, Berlin, 1921. Top right: Project for a glass skyscraper, 1922.

Bottom left: 860-880 North Lake Shore Drive, Chicago, 1951. Bottom right: The Seagram Building, New York City, 1957.


biography." In his view, contemporary Western culture, the product of an ever restless, 'Faustian'' sensibility, was already in the winter or senescence of its life. And this, he thought, was less a metaphor than a biological fact. It was impossible to change or alter the course of cultural decline; rather, one's task was to understand it and confront it honestly. "For me," Spengler wrote, "the test of value to be applied to a thinker is his eye for the great facts of his own time. Only this can settle whether he is merely a clever architect of systems and principles, versed in definitions and analyses, or whether it is the very soul of his time that speaks in his works and

his intuitions.' The influence of Spengler's sentiments, and even his rhetoric, is patent throughout Mies's mature thought. In a famous statement from 1930, for example, Mies wrote that "the new era is a fact; it exists entirely independently of whether we say 'yes' or 'no' to it. . . . We have to establish new values to demonstrate ultimate aims in order to acquire criteria." For Mies, only by building in a way that affirms the "facts" of the modern age—its social, economic, and technological facts—can the architect hope to penetrate beyond the superficialities of inherited building forms and styles to the essence of the problem of building. And it is precisely this concern with the essence of building that underlies Mies's commitment to Modernism and to architecture as a high art. Indeed, as Schulze argues, Mies's acceptance of Spengler's vision of decline was decisively qualified by his conviction that the architect was called to discover within the material facts of his time an essentially spiritual reality. "Only when architecture derives from the material forces of a time," Mies wrote, "can it activate its spiritual decisions." In this context, Schulze notes the influence on Mies of Aquinas's discussion of beauty as the visible form of the invisible essence of things. But whatever the source of Mies's esthetic vocabulary, Schulze is surely right that Mies's often-noted emphasis on functionalism and rationality cannot be understood apart from his affirmation of the spiritual, "value-

None of this is to say, however, that Mies was always able to achieve his esthetic goals; in fact, there is not infrequently a marked tension between artistic ambition and realization in Mies's work, a tension perhaps best summed up in the question asked by a German critic about the Tugendhat House shortly after it was built: "Kann

creating" tasks of Modernist

architecture.




Museum of Modern Art photos



man im Haus Tugendhat wohnen?"—"Can one live in the Tugendhat House?" The Tugendhats themselves answered yes, but one can be forgiven for sharing the doubts implied in the critic's question. No doubt Mies's exquisitely sculpted space achieves a kind of poetry; but is it not at odds with the prosaic demands of everyday living? From this point of view, the purity of form that Mies seeks often impresses one less as sublime than antiseptic. "So certain was he that the truth of his architecture was rooted in unimpeachable rationality," Schulze observes, "he carried rationality to its irrational extreme.

Yet for Schulze this was at bottom only another way of saying that Mies was "an artist before all else." For Mies's real achievement does not consist so much in providing us with utilitarian





spaces—though he did that often enough, too, especially in his urban architecture—but in having faced up honestly to what Schulze describes as the "narrowed options" of our time. If Mies insisted that "less is more," that architecture must purge itself of extraneous ornamentation, it was not because he was antihistorical or antitraditional, as is generally claimed. No, Mies's passionate minimalism grew out of his conviction that the modern age was a "new era" shaped decisively by science and technology, and that any honest architecture must begin by acknowledging the implications of this fact in its forms and structures. Only thus could one hope to forge an architectural style that is genuinely traditional, whose forms and ornament are an authentic expression of its time. As Mies noted, one doesn't invent a


new architecture every Monday morning.

It is, of course, precisely on this question of what constitutes a genuine tradition that Postmodernism departs most radically from Mies's austere vision. Postmodernism's playful approach to tradition, which plunders the entire inventory of architectural ornamentation for catchy details and facades, discounts from the beginning any question of genuineness or authenticity. Thus Schulze is quite right when he notes near the end of his book that during the late 1960s, "the mood of heroic aspiration of early Modernism was transformed . . . into irony." A charter document of that transformation was Robert Venturi's 1966 manifesto against Modernism, Complexity and Contradiction in Architecture. "Architects can no longer afford to be intimidated by the puritanically moral language of orthodox Modern architecture," Venturi declared.

"Less is a bore." An index of the extent to which Postmodernism has undermined the seriousness that was central to Mies's outlook is the eager rehabilitation of Modernist forms and structures in an essentially Postmodernist context. Thus, in an article last fall entitled "Modernism Reaffirms its Power," the architecture critic for *The New* York Times assured us that "Modernism has not so much died as been transformed, and in a different guise continues to occupy a position in contemporary architecture that is not so far from the mainstream." What he had in mind, especially, are the Modernist motifs that many contemporary architects have been incorporating into their buildings. But there is a crucial difference between Modernism in Mies's sense and buildings that have the look of Modernism. Indeed, as the critic for *The Times* points out, "The current wave of interest in Modernism has none of the moral force of the original Modernist revolution.... Neo-modernism, if we can call it that, is esthetic, not ethical; its interests are in celebrating the look, not the meaning, of Modernism." But by separating the "esthetic" from the "ethical" in this way, by celebrating the "look" of Modernism at the expense of its "meaning," one does not so much perpetuate as destroy Modernism; one reduces it to merely another ornamental gesture that can be applied like tinsel whenever one wants the sheen or appearance of seriousness. Mies was fond of insisting that "architecture is not a cocktail." Unfortunately, many contemporary architects seem bent on proving him wrong.

# TURN YOUR NEXT PROJECT INTO A BLUE CHIP INVESTMENT.

WITH BLUE STYROFOAM BRAND INSULATION AND INSUL/CRETE FINISH COAT.



The long-term performance of STYROFOAM\* Brand Insulation combined with the durability and versatility of an INSUL/CRETE™ hard finish coat will deliver an insulated exterior wall system that provides the energy savings and desired appearance your next project requires.

This wall system combines beauty with durability and is one of the best ways building owners can earn a higher potential return on their property.

#### ADDED DESIGN FLEXIBILITY

The INSUL/CRETE System is extremely versatile in its applica-

tions. STYROFOAM fits into practically any area where insulation is needed and INSUL/CRETE finishes are available in a wide range of colors and textures. There's virtually no limit on design creativity.

#### ADDED PROTECTION

Blue STYROFOAM Brand Insulation is light, yet durable and it can virtually eliminate concerns about water absorption. It maintains a high "R" value year after year and has been specified worldwide by leading architects for over 40 years.

#### **ADDED STRENGTH, TWO WAYS!**

- □ INSUL/CRETE hard finish coat is cementitious. It's damage resistant and virtually maintenance free.
- Mechanical anchors lock STYROFOAM Brand Insulation to the wall. These permanent attachments can be installed on practically any building exterior. They're used on masonry and

concrete, metal and wood frames.

Whether it's new construction or retrofit, in roofing or interior and exterior wall applications, Dow has the products and systems along with extensive research and development capabilities designed to meet your every need.

Dow and Insul/Crete. Working together to help meet your design needs.

FOR A FREE BROCHURE CALL **800-258-2436**, EXT. 25 - EXTERIOR WALLS.

Circle 69 on inquiry card



### **WE BUILD CONFIDENCE**

\*Trademark of The Dow Chemical Company

#### Leaving Wright enough alone

Frank Lloyd Wright's Guggenheim Museum in New York shown as it exists today (top) and in model form (bottom) with a proposed addition by Gwathmey Siegel & Associates.

By Michael Sorkin


A consequence of the profession's present preoccupation with "context" is a kind of collective confidence about the possibility of adding on. There's an implicit argument that architects, duly skilled and sensitized, should be able to intervene anywhere. We're absorbed with the architectural equivalent of method acting, with thinking we can inhabit the skull of any sensibility. Even when "contextualism" stops short of replication, it encourages action in difficult situations.


The result, inevitably, is to eviscerate the idea of the architecturally sacred. If adjacency is always a possibility, history becomes irrelevant. As all of architecture is ransacked alike, its field becomes continuous and the logic of its monuments ever more indistinct. Today's vaunted pluralism is really just an excuse to be weak-willed about principles. It confronts architecture opportunistically, as a developer confronts the city. Large proprieties recede before the ethics of occasion. Finally, there's never any need to draw limits.

These matters have been thrown into special relief in New York City over the past several years by the expansion schemes of Manhattan's major art museums. The role of these institutions in the proprietorship of artistic culture, if incidental in terms of real fundamentals, has still focused things. Commonly, we see these places as zones of cultural privilege, susceptible to higher tests than the more quotidian matrix. And the role of MOMA, the Whitney, and the Guggenheim as guarantors of the memory of Modernism itself has put a fairly fine edge on architectural questions. Each, after all, is housed in a seminal Modernist building.

Without question, the Guggenheim raises the issues most schematically. Not simply is this a work of undisputed genius, perhaps the greatest building in the city; it's one of the pre-eminent icons of American architecture. On the postage stamp that celebrates Wright, the Guggenheim is visible over his shoulder, standing in for the most important body of work ever produced by an American artist. This is not to slight the difficulty in adding to a marvelous building like the Whitney or to detract from the egregiousness of the current proposal. But the circumstances on Madison Avenue

Michael Sorkin is a practicing architect in New York City and the architecture critic for The Village Voice. He is a visiting professor at The Cooper Union and has taught at Columbia, Yale, and the University of Pennsylvania.





© Louis Checkman

are, at least theoretically, more generous than those on Fifth. There is both literal and conceptual space around the Breuer building: the Whitney is an end piece, it asks to be built beside. The Guggenheim's aura occupies a wider territory.

Wright built the Guggenheim to be exceptional. Its form draws power from its inscription in an environment where it represents almost complete otherness. The great broadening spiral looks like a cliff dwelling, carved from the Dover of dignified orthogonality which extends the length of the east side of Central Park. Although it's been argued that the Guggenheim is the product of urban antipathy, there's no mistaking the affection of the results, striking for both their originality and their clarity. The amazing elegance of the primary composition is only enhanced by Wright's simplicity of means and elaboration: like its avenue, the Guggenheim has great gravity. Here is Wright's answer to detractors who can't see beyond the decoration of his late work.

As an architectural statement, the Guggenheim is complete. The

scheme to expand prepared by Gwathmey Siegel & Associates whatever its local merits—is thus forced to contend with the fact that it may be impossible. This has obliged the architects to position the project in terms of one of the justifying rhetorics that invariably arise around such seemingly doomed enterprises. This is nothing new. In the old days, one heard talk of "background" buildings receding into invisibility, of "jewels in anonymous settings." More recently, though, the rhetoric of contextualism has provided a far more elaborated means for describing this kind of relationship. Today's pluralism offers the idea of the "translation" of one architectural language into another. Such "contextual" thinking promises the Rosetta Stone of transmogrification. One might be like Wright, instead of simply aping him à la Taliesin, or just fading into the woodwork. With the rhetoric of pluralism, it becomes possible to propose an equivalent architecture.

The problem with genius, though, is that it doesn't compute. There can never be real equivalence. Of


course, some kind of parity might be achieved by another work of equal (but not comparable) brilliance. But what brilliance it would take to reconfigure our sense of the Guggenheim's life in relationship to its informing constraints! In any event, such a barely conceivable work is not at issue. The Gwathmey Siegel proposal presents itself defensively: we're confronted with a rhetoric of giving no offense, the rhetoric of preservation, with plans described as "referential, contextual, and interpretively sympathetic." Indeed, the real justification for the expansion is not architectural but curatorial. There's a need for more space for offices, storage, additional exhibition areas. This necessity is apparently beyond questioning; it is museological manifest destiny.

There's one argument here, though, that clouds matters. Wright himself prepared a scheme for the expansion of the museum, published in 1952. Associating the new scheme with Wright's own initiative obviously has great potential benefit rhetorically. After all, if it can be argued that the new addition is actually a completion, the carrying out of the master's original intent, then the inevitable claim of the violation of a landmark is strictly circumscribed. The primary issue of whether to build is displaced by the question of how. And the existence of the Wright scheme opens the door to an appeal to precedent, the main mode of understanding in current thinking about the authority of any existing architectural condition.

Citing the 1952 sketches is a red herring. To begin, the fallacy of privileging a particular moment in the evolution of an artistic intention is clear. We know of a variety of studies for the building-some dramatically different from the built version—which, if interesting in showing the evolution of Wright's thinking, are scarcely to be regarded as more authoritative than what actually went up. The Guggenheim has simply never been seen, in the community's eye, as incomplete. Whether or not there are those who might have preferred another version (say, the one in which the spiral narrows instead of broadens at the top) is beside the point. The question-at this moment in history—is moot. One would not add a moustache to the Mona Lisa, even if one found a sketch in Leonardo's notebooks in which he had studied the possibility.

Still, the argument from the 1952 scheme is not quite so easily dismissed. The '52 proposal and Wright's mention of an "orthogonal curtain backdrop," as well as his shifting of the big spiral from the northern end of the site to the

## When it comes to closets, this is what the world is coming to.



Let's face it, the old wood shelf and pole just can't meet the demands of today's closet and storage needs. Home buyers want more quality and efficiency in their homes today.

That's why there's Closet Maid®—the leader in durable, vinyl-coated steel rod shelving and storage systems that go in any home to effectively **double** storage capacity.

It's also steel rod-sturdy, needs no painting, won't sag or warp and is easily installed as your homes are being built.

By the **shelf or system**, Closet Maid is the affordable feature that turns closet space into a showcase **sales asset** with powerful buyer appeal.

No wonder the world's coming to Closet Maid.

Today's homes demand smarter closets.



### **CLOSET**MAID®

Get the facts today. Call toll free: 1-800-874-0007 (in Florida 1-800-342-0412).
Clairson International, Building Products Division • 720 SW 17th Street,
Ocala, Florida 32674 • and Corona, California.

See our catalog in Sweets, 10.19/CLA

Circle 70 on inquiry card

south, all give evidence of a desire to somehow neutralize and discipline the Guggenheim's setting. However, the actual proposal, sketchy in the extreme, gives one the sense of a highly ancillary gesture, one that would be readits strict orthogonality, dumb repetitiveness, and fenestrated transparency—not so much as part of the Guggenheim but as a more satisfactory version of the end condition on the block behind. Poised between the Wrightian slab and Central Park, the Guggenheim would become a bioptic summary of the Wrightian monument in a Wrightian city, a lateral strip of Broadacre City, embracing greenery, roadway, and the organic style.

This is, naturally, a kind of precedent and a vaguely invocable one. It is, however, not a precedent for adding on so much as it is a precedent for sealing off. The 1952 scheme, among its other attributes, is almost dysfunctionally skinny, a mere 25 feet wide, slab in extremis, an architecture of pure backdrop. With such a manifestly scenographic device, the issue becomes not one of its existence but one of its location. And, there's no question that the concept undergirding the grid was precisely that it be behind. To me, this is the absolute limit of the argument, the possibility that a simple piece, exquisitely slim, be inserted twixt the Guggenheim and its built context, a drapery to obscure the urban stage machinery and foreground the starring performance of the spiral museum.

Although it presents itself by means of this argument from precedent, the Gwathmey Siegel proposal substantially exceeds it. Their scheme is not about a recessive addition but about a coequal one. The net effect, according to the architects, is to make the "bipartite" composition of the present building "tripartite." The value of this reconfiguration is allegedly corroborated by the "precedent" of the 1952 slab, which is presumed to justify a reading of a building that wants to be three. This apparent longing for trinity allows Gwathmey Siegel to impute legitimacy to what can only be seen as a drastic and destructive alteration.


Distilled, what's proposed starts with the construction of a skinny core wall, 15 stories high, against the side of the adjoining apartment house on East 89th Street. From this wall is to be cantilevered a green gridded porcelain enamel box containing office and storage space, its top edge slightly lower than the core wall behind, and its bottom somewhat less than halfway down the fat upper band of Wright's

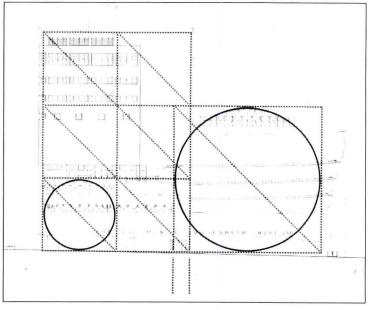
rotunda. The base of the box rests on a lower element which utilizes the structure of the present addition, itself designed in anticipation of ultimately supporting some sort of tower above it. A tripartite rationale buttresses this box: to establish its own objectness, to provide wider floor dimensions and, finally, to fragment the overall composition and thereby avoid bashing a single disproportionately great lump down the Guggenheim's backside.


This box is a bummer. The rationale of the "third element" seems spurious, premised retrospectively on the architects' decision to create another piece. The need for wide floors to accommodate offices and storage space (form follows function . . . anywhere) is also a backwards piece of thinking, built to the dimensions of a premise that was faulty at the first go. Arguing for the efficiency of the internal arrangements of the piece can in no way justify its intrusion into airspace that incontestably wants to remain clear. More, the effrontery—that's the word for it of using this precious volume to house storage is almost too much to believe. We all know space is tight in Manhattan but this is ridiculous, exactly the sort of shoe-boxing that Wright was so vociferously appalled by.

Finally, there's the strategy of assemblage. By its own declaration, the Gwathmey Siegel scheme is-at some presumably meaningful level of abstraction—"derived" from the Wrightian original. This notion lies at the conceptual nub of their proposal, this argument from translation. To buttress the conceit of implicit continuity, Gwathmey Siegel has produced a series of formal analyses of the Guggenheim. These take the form of conventionally simplistic arthistorical geometric studies, aiming to demonstrate, in essence, that the Guggenheim is conceptionally orthogonal. But, like any technique of analysis, this one tends to prove what it sets out to prove. It's scarcely a coincidence that an architectural firm whose work has been religiously square would discover that a four-foot grid was the "key" to the Guggenheim.

This isn't to say that Gwathmey Siegel's analysis is exactly "false," rather that its filter is too coarse: real essences slip through the mesh. The prejudice of the grid leads to a view of architecture in stasis. In an assembled architecture, the grid has the effect of stablizing relationships among forms, quieting their latent kinesis with the security blanket of an implicit ordering datum. This is precisely what the proposed scheme does. It seeks to create an







© Louis Checkman

Top: Frank Lloyd Wright's unbuilt proposal, designed in 1952, for his own addition to the Guggenheim Museum. Middle: Rendering of an early study by Gwathmey Siegel showing the geometric relationship between the existing Guggenheim building and the new addition.

Bottom: Model view of proposed East 89th Street elevation.



essentially homogeneous reading by assembling an array of forms nominally subservient to a privileged formal ideal. The architects' obvious aspiration is to create an ensemble in which one will not perceive the Guggenheim and its addition or even the Guggenheim against its backdrop but the Guggenheim. This may be a responsible urbanist strategy, this favoring of the whole, but it is altogether wrong vis à vis a holy momument.

The loading on of Gwathmey Siegel's "asymmetrical assemblage" is, in fact, a drastic attack on the Wrightian spirit. The Guggenheim is one of history's most signal examples of an architecture of fluidity and motion. However one parses its geometry, this building celebrates movement, the stability of the spin. Wright's is an architecture of spiral and collision. Gwathmey Siegel's is one of right angles and reveals. It's the opposition of an architecture conceived in three dimensions with one conceived in two. Unlike the stable surface of a circle or a square, the spiral shifts constantly, propelling relationships rather than ossifying them. The Guggenheim, like the abstract expressionism with which its design was contemporary, is action art. The new addition tries to compose it.

Looking at the plan of the Guggenheim, I'm always impressed by the funkiness of Wrightian shapes, the interest in the coincidence of forms as a way of elaborating their purity. Those ellipsoids, partial circles, and weird angles demanded by the moment are what animate the building, give it its propulsive counterpoint. It's a really musical work, intricately elusive compositionally. To call the Guggenheim "bipartite" is to miss its most central aspect. Two rotundas, for sure, but what about the deep linking band of its second story? Is this a third element (is there a clue in the three bubbles offcentered over the entry or the three portholes above them?) or a part of one of the other two? A bipartite reading resonates only from vantage points that Wright intended to reveal two-ness. One of the building's most satisfying aspects is its unendingly subtle resistance to such simplifications.

While I don't question the conscientiousness of intent behind the Gwathmey Siegel proposal (unlike the artistic demolition derby over at the Whitney), this in no way modifies its disastrous potential. It simply intrudes too much: the looming cantilevered box violates a plane of respect that should be absolute. The color strategy (in spite of silly relational palaver about making the box green to respond to the park) is also terribly destructive. That glossy green box will hover like a billboard, calling attention to itself at Wright's expense. The architects seem to believe that skinning the box in a grid somehow makes it the moral equivalent of Wright's "orthogonal backdrop." This is reasoning on the order of thinking that an elephant can be turned to a zebra by applying stripes.


I find, though, that it's the puritanism of the proposal that rankles most. By puritanism I do not mean simplicity; rather, an architecture more controlled by inhibition than passion. Wright is a romantic, an architect of intersection and joinery. In the Gwathmey Siegel proposal, the forms seem too upright to touch. Every volume demands to be distinct, the whole simply the sum of its parts. Looking at the scheme, my eye focuses and refocuses on a little glass cylinder which sits under the cantilever, covering a stair that leads to a new rooftop sculpture garden. Its angled top is sliced off for no apparent reason other than to contrive some interest and rationalize the fact that it just sort of stands there, nervous about not engaging the horizontal plane above it. From across Fifth Avenue the

tube will appear to sit on Wright's roof, a form nominally compounded of the same components as Wrightian ones (the glass of his skylights, the circle of his geometry, the ellipticizing rake of his spiral), but assembled with a sensibility that comprehends, it would seem, nothing of the spirit of the original. This little stub stands in for the whole, a lexicon of wasted intentions.

The real tragedy of this proposal is in the Guggenheim's willingness to trash a treasure for so little benefit. To be sure, the existing building is "inadequate" to a set of "reasonable" museological ambitions: to show more of the collection, to have nicer offices, to serve the public tea. The fact remains, however, that the inclusion of these possibilities on site is in direct conflict with the conservation

of the greatest item in the Guggenheim's collection—the Guggenheim. Acknowledging the preciousness of this building is to render all questions of whether the addition "improves" it irrelevant. It's sufficient that it makes it very different. This isn't to say that a modest expansion is impossible: who would lament seeing the 1968 wing blown away and replaced? Second-guessing genius, though, is the purest folly. To build this new addition would be ruinous.

# A Futura ECF Roof Takes The Hossle Out Of Roofing!



Elastomeric Coatings and Foam ROOFING . . . . 10's OF MILLIONS OF SQUARE FEET, SUPERBLY FUNCTIONAL, DURABLE AND, IT COMES WITH A "NO HRSSLE WARRANTY"

A Futura ECF Roof is freedom from worry about leaks and water intrusion. It is always energy efficient, ultralight in weight, U.L. Class "A" Fire Rated, and U.L. 90 wind uplift approved. It's seamless and seals holes in your roof (not makes them). The ECF, elastomeric coating and urethane foam system, is 100% bonded and forms a closed cell barrier that resists water penetration and migration in a very special way, should it ever be damaged. It also comes with a "No Hassle Warranty" so if your roof should leak because of an ECF component failure, Futura's own warranty service department will fix it. (That's one of the things that makes us better than other roofing manufacturers.) We even inspect your roof once per year to make sure that neither of us have problems.

Best of All . . . A Futura ECF Roof doesn't cost a bundle. In fact, you'll probably get a substantial return on your roof investment.


Call or Write Us Today




Futura Coatings, Inc. 9200 Latty Ave. Hazelwood (St. Louis), Mo 63042 (314) 521-4100 TWX 910-760-1622

Circle 72 on inquiry card

# Times Change





### Shouldn't You?

Though principles of good design never change, Gyp-Crete knows that construction methods must meet the changing demands of today.

The Great Pyramid at Gizeh is still considered by many to be the perfect design.

Thousands of free citizen laborers, volunteering to work for their Pharoah, completed the world's largest stone structure in 23 years. They worked in gangs of 20, without wheels, to haul the  $2^1/2$  ton blocks up ramps for placement. It was labor intensive, time-consuming, and expensive.

Construction methods have changed, however, since its completion 4600 years ago.

Gyp-Crete, the leader in cementitious floor underlayment, introduces Gyp-Crete 2000 and Gyp-Crete 2000 applicators.

Gyp-Crete 2000 is a high strength, pourable underlayment that requires no sanding or grinding to provide a smooth surface. Application depths of 3/8" to 3" cover irregularities in pre-cast concrete, wood frame construction, and renovation projects.

Gyp-Crete 2000 is also the best choice for sound deadening and fire protection on all above grade floors. There are no shrinkage cracks with Gyp-Crete 2000.

All Gyp-Crete 2000 independent applicators are company qualified and receive on-the-job training.

Cube samples of each pour are company tested for quality and Gyp-Crete 2000 applicator teams can pour 1,000 to 20,000 sq. ft. in one day.

Gyp-Crete 2000 is your best choice for all projects that will carry your name - today and tomorrow.



Gyp-Crete Corporation 920 Hamel Rd. Hamel, Mn. 55340 (612) 478-6072

### **ENERGY MANAGEMENT**



World Bank office building combines structural and mechanical design features for maximum energy efficiency and cost savings.

### World Bank Assets Include Energy Cost-Saving Thermal Storage System.

The man getting out of the taxi met the attractive lady greeted him in Spanish. Nearer the entrance to the buildwo gentlemen in pin-striped suits spoke in Japanese. e, as they headed for the first floor restaurant, a group of were earnestly discussing world affairs in an African e

Throughout the 12-story building, dialects from all over orld were being used. The United Nations? No... because te their many different dialects and nationalities, these and women all spoke the same language—the complex isential language of international finance. The building is heart of Washington, D.C., and its occupants determine sposition of billions of dollars every year for development ets in many nations.

This is a typical World Bank building, one of the eight owned buildings that house the headquarters operation ernational investments, loans and financial decisions, ing not only individuals, but whole nations. Located just locks from the White House and three blocks from the easury Department, the World Bank buildings comprise million square feet of floor space and hold a unique of cultural diversity in a home designed to please

series of reports giving recognition to the efforts of architects and engineers of or resource conservation.

"World Bank buildings hold a unique array of cultural diversity in a home designed to please everyone."

Commissioned by JBG Associates, developers, the initial design was based on providing appropriate amenities in the speculative office building market (highly competitive in Washington). At the same time, there was an effort to achieve the maximum floor-area-ratio (FAR) allowable under local zoning laws.

Building gets a new owner. During this early design stage, negotiations were opened with the World Bank officials, and an agreement was reached whereby the building would become part of the World Bank facility. According to project architects Weihe, Black, Jeffries, Strassman & Dove, the design became much more specialized at this stage. Instead of being a building that had to be of general appeal, it now had dedicated purpose and occupancy.

The new, more specific purpose meant some revisions in the original design plan. On the first floor, a major cafeteria was added, which had to be equipped to handle the diverse food needs of the World Bank employees. The lobby evolved

into a major focal point, serving as a space not only for those entering or leaving the building, but also as a reception area for those attending the special school facilities on the second floor. A dramatic grand staircase leading from the large lobby to an open balcony provides easy access to the school level. Full health club facilities and other unique World Bank requirements were also included in the design. The result was a 12-story building, enclosing more than 400,000 gross conditioned square feet of office space above grade, with special requirements included at the design stage.

According to George Dove of Weihe, Black, Jeffries,



Richard A. Keilman, Chief, Building Operations Section of the World Bank, is pleased with a building which cuts energy costs by onethird.

Strassman & Dove, "As the building was developed, our firm worked closely with the interior space planning group, 'Interspace', to develop a comprehensive plan for the interior of the building based on a program from the World Bank."

The building's exterior is molded brick with a high percentage of glass, double-glazed solar bronze for energy efficiency. The window sash is aluminum.

Conservation gets top billing. During the stage when the building was still a speculative design, energy conservation features had been an important consideration, as had budget factors. When the World Bank came into the picture as the eventual occupant and owner of the building, no need was seen to change from that original design concept.

GHT, Ltd. of Arlington, Virginia, was the firm selected to do the engineering. After a life-cycle cost analysis was conducted, an all-electric building design was chosen. This approach had the added advantage of minimizing potential energy supply problems. Once this key decision had been reached, the consulting engineering firm worked closely with the local electric utility, Potomac Electric Power Company (PEPCO), to make the building as energy-efficient as possible.

"Substantial energy savings result from the design of the heating, ventilating and air conditioning system."

In assisting GHT, Ltd., PEPCO calculated operating codifferentials for system design alternatives. PEPCO also assed in developing a method to control building systems in or to take full advantage of existing electric rate structures as was planned future "time-of-use" rates.

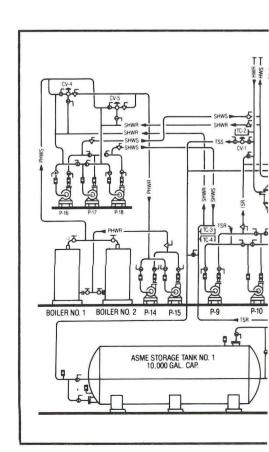
Although a variety of factors were included in the desito enhance the building's energy efficiency, the unique asport the design is the inclusion of thermal storage to use excepted. As a result, substantial energy savings result from design of the heating, ventilating and air conditioning system (HVAC).

Energy use cut by one-third. Taking all the build system modifications made to increase energy efficiency is consideration, this building uses about one-third less energh than would a comparably-sized building with a more trained design. A well-designed, well-operated building with these energy-saving features would use approximat 9,700,000 kilowatt hours per year (about 24 kWh per square foot). The World Bank building consumes a little more the 6,600,000 kWh per year (about 18.5 kWh per square foot). The world savings to the owners, in current doll of more than \$140,000 a year.

Among the prominent features used to increase ene efficiency and reduce costs are a double-bundle condent for heat reclamation, water-based thermal storage for heat air-to-air heat recovery, task lighting and automated demails limiting controls.

The HVAC system has a variety of energy-saving feature incorporated into its design. For cooling, chilled water produced by three centrifugal chillers, one of which is a doubundle condenser (heat pump) unit. For heating, hot water generated first by the double-bundle condenser unit and needed, two electric boilers are available. The chilled or water is then circulated within the building to terminal unit

(continued on page



### **System Operation**

The basic mode of operation of the HVAC system in the Washton, D.C. World Bank building is determined by automatic controls ich control a 24-hour sequence including both day and night erations. A summer-winter switch controls seasonal operational anges.

With the switch in the "summer" position and with the system "day" cycle, interior zone air handlers, the fan coil units, the outerair-supply air handlers, the exhaust fans, system pump P-12 and ler system no. 2 start. Valve V-3A opens, and V-3B closes. As the oling water flow increases, surplus flow detector (FD-1) senses sess chilled water flow in the decoupler bypass and causes a slowing cam switch to start chiller system no. 2. After full start-up of ler system no. 2, chillers no. 1 and no. 2 modulate capacities in allel to match the load. When the cooling water flow increases to redetermined point, the surplus flow detector (FD-1) again senses less chilled water flow and causes the cam switch to start chilled tem no. 3. Chillers no. 2 and 3 remain loaded, and chiller no. 1 dulates as required to match the load.

As the cooling load reduces and terminal control valves dulate toward the closed positions, chiller no. 1 unloads, and erse-flow detector (FD-2) senses the reverse flow in the decoupler bass and causes the cam to rotate in a reverse direction, where e-energizes chiller system no. 1. As the cooling load reduces her, chillers no. 2 and 3 modulate capacity in parallel to match load. When the reverse flow detector again senses reverse flow he decoupler bypass, it causes the cam to de-energize chiller tem no. 2.

When the system is switched to "night" operation, chiller sysn no. 3, interior zone air handlers, fan coil unit, outside air-supply handlers, exhaust fans and system pump P-12 stop.

The condenser water pumps operate whenever the respective llers operate. The condenser water control for tower no. 1 thermowith bulb in condenser water supply to chiller no. 1 maintains 85F lij) entering condenser water temperature. Upon a drop, the fans le off. Upon a continued drop, the 3-way diverting valve opens to bass the tower. Upon a drop in tower sump temperature below 38F

(adj), thermostat with bulb in sump energizes pan heaters as required to maintain set point.

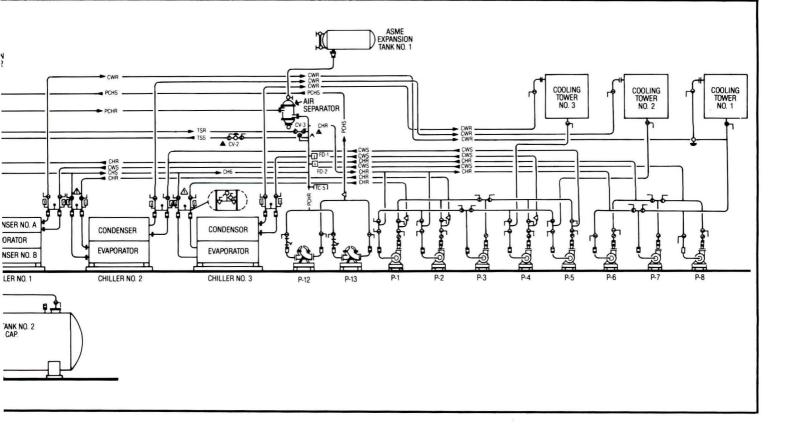
Condenser water control (towers 2 & 3) sequence for towers 2 and 3 similar to that of tower no. 1, except that there is no associated diverting valve.

When the summer-winter switch is in the "winter" operation and the system is on the "day" cycle, the interior zone air handlers, the fan coil units, the outside air-supply air handlers, exhaust fans, system pump P-12 and chiller system no. 1 start. Primary hot water pump (P-14), hot water pump (P-11), secondary hot water pumps (P-16 & P-18), and chiller no. 1 (heat pump chiller) are running, and valve CV-3A is open.

Upon a reduction in heating load, sensed as a rise in HWR temperature (above 95F) by temperature controller (TC-2), valve CV-4 modulates to bypass and pump P-16 stops. Upon a continued rise in HWR temperature, valve CV-2 modulates closed and surplus, and reverse flow detectors (FD-1 & FD-2) are energized. Upon a continued rise in HWR temperature, valve CV-1 modulates open, and thermal storage pump (P-9) allows 95F HWR to be stored in tanks. When thermal storage return (TSR) water temperature reaches 95F (adj), as sensed by temperature controller TC-3, chiller no. 1 condenser water circuit is energized. When condenser water circuit has been fully initiated, valve CV-1 closes, and pump P-9 stops.

Winter day cooling sequence is similar to summer cooling sequence except chiller system no. 1 (heat pump) is the lead chiller, chiller no. 2 is second and chiller no. 3 is last.

When the system is switched to "night" cycle, the interior zone air handlers, the fan-coil units, the outside air-supply air handlers, exhaust fans, and system pump P-12 stop. Surplus and reverse flow detectors (FD-1 & FD-2) are de-energized. When building heating requirements exceed the available rejected heat from chiller no. 1, as sensed by a drop in CHS temperature (from chiller no. 1) below 44F, valve CV-2 opens, and pump P-9 runs, bleeding hot water from the storage tanks into the chilled water line to produce the appropriate load on the chiller. When there is a concurrent drop below set point at both HWR (TC-2) and CHS (TC-1), indicating that all stored hot water has been expended, pump P-18 runs, and valve CV-4 modulates as required to maintain TC-1 set point. When there is a concurrent drop below HWR set point (TC-2) and rise above CHS set point (TC-1), controller TC-2 starts pump P-16 and modulates valve CV-5 as required to maintain set point.





George Dove, architect, and Tom Roach, engineer, are delighted by the results of their integrated passive and active energy efficient design features.

Each floor of the building has two medium-pressure chilled-water air handlers. These, in turn, distribute air to variable air volume terminals which circulate outdoor air from the building's interior to its exterior zones. Exterior office space is air conditioned by four pipe fan-coil units with built-in pneumatic controls. Special dedicated areas, including the lobby, the cafeteria, dining rooms, a book store, a basement print shop, and the maintenance and exercise areas have individually dedicated chilled water air handlers with electric heating coils which distribute air through constant-volume low-velocity duct systems.

During the heating season, heat is extracted from the warmer interior zones by the double-bundle condenser and transferred to the fan-coil units, where it offsets the heat losses of the exterior zones. Any excess heat not needed immediately

#### "Excess heat not needed immediately is stored in two 10,000 gallon water thermal storage tanks."

is stored in two 10,000 gallon water thermal storage tanks located in the fourth basement. When no excess heat is available from the interior zones, the heat stored in the tanks is utilized. Only when all internal and stored heat has been used are the electrically heated boilers brought on line.

Local zoning requirements for outdoor air introduction greatly exceed the building's normal exhaust needs. To handle this imbalance, the air distribution system collects excess building outside air and distributes it to the kitchen exhaust hoods as make-up air. By eliminating the need for supplemental outside air, both cooling and heating demand requirements are substantially reduced.

Enthalpy wheels are employed to transfer about 75 per cent of the heat content between the incoming outside air and the outgoing exhaust air streams. During the heating season, heat is transferred from the exhaust air to the incoming outside air stream. During the cooling season, the process is reversed. Again, both heating and cooling demand are reduced by the

Thermal storage aids demand control. A demacontroller is used to limit and balance loads during periods peak operation. This cuts energy costs by lowering the asse able demand charges made by PEPCO. The operation HVAC subsystems is channelled through the control device assure minimized demand. At such times, the interior temp ature is allowed to rise slightly. In addition, the demand cont system has been programmed to transfer operation of one d ler to an emergency standby diesel generator during a pe demand period, thus reducing the building's demand charge even further.

Flexible wiring has been employed to allow easy relo tion of light fixtures. This allows light to be installed for the ta instead of providing a uniform level for a wide area. A cent ized lighting control system also minimizes waste by turni lights on and off according to a preset schedule. Local swit ing is allowed to override the master lighting control to me specific needs.

The tinted, double-glazed windows also do their par reduce conduction and radiant heat loss. The energy sav over single-glazed clear glass is significant.

#### DESIGN SUMMARY

GENERAL DESCRIPTION:

Area: 375,000 sq. ft. Volume: 3,375,000 cu. ft Number of Floors: 12

Types of Areas: Office, conference rooms, cafeteria, retail and printing facility.

CONSTRUCTION DETAILS:

Glass: Dual glazed clear inside, solarbronze

outside Exterior Walls: Masonry; U value: 0.15 Roof: 8" concrete slab with 2" rigid insulation;

U value: 0.10

Floor: 8" concrete

Gross Exposed Wall Area: 17,725 sq. ft. Glass Area: 55,650 sq. ft.

ENVIRONMENTAL DESIGN CONDITIONS:

Heating:

Heat Loss Btuh: 4,135,000

Normal Degree Days: 4224 Ventilation Requirements: 43,000 CFM

Design Conditions: OF Outdoors, 70 FDB indoors

Heat Gain Btuh: 9,633,200

Ventilation Requirements: 43,000 CFM

Design Conditions: 95FDB/78 FWB outside

75FDB/50 RH inside

LIGHTING: Levels in Footcandles: 70FC

Levels in Watts/Square Foot: 2.3 in office areas Type: Fluorescent, incandescent, and mercury

vapor

CONNECTED LOADS:

2800 KW 480 KW

Heating and Cooling (950 tons): Air Handling (450 HP): Pumps (335 HP): 320 KW

Other

PERSONNEL: Owner: World Bank

Architect: Weihe, Black, Jeffries & Strassman

Consulting Engineers: GHT, Ltd.

General Contractor: Hyman Construction Mechanical Contractor: E. J. Cornell Company Utility: Potomac Electric Power Company

### Edison Electric Institut The association of electric compani

1111 19th Street, N.W., Washington, D.C. 20036



### **CE&WATER SHIELD OF PRESERVI** A MASTERPIECE.

When you create something innovative, dramatic, substantial, you ought to give

it the best protection possible from costly water damage.

Ice & Water Shield—developed by the makers of Bithuthene®

Waterproofing Systems—offers the most cost effective, long-term protection against ice dam and wind blown rain damage on

the market today.
This tough, flexible self-adhering membrane installs easily under shingles, slate, shakes, tile, metal and around all building details where additional waterproofing is needed.

What's more, Ice & Water Shield never interferes with the integrity of your design because it's completely invisible after installation. For more information, contact E.R. Davis, W.R. Grace Construction Products Division, 62 Whittemore Ave., Cambridge, MA 02140. And protect your landmark from watermarks.

Ice & Water Shield GRACE

Circle 75 on inquiry card








DIV. OF THE DEXTER CORPORATION

190 Murray Street / Newark, NJ 07114 / (201) 824-3100

P.O. Box 1240 / Eustis, FL 32727 / (904) 357-4119

Torrance, CA / (213) 370-6190





To Hurd, it's being the best.

## Hurd maintains leadershi

### New Hurd clad wood hinged door is second to none.

Our new door is a testimony to outstanding design. You'll find it every inch a champion, from its thick sheathing of extruded aluminum cladding on both the frame and door to its fully adjustable sill. Hurd wanted this door to be the most striking entryway in your entire structure, so we made sure it would be the best available.

The interior, as with all Hurd windows, is of select Ponderosa pine, to be painted or stained.



The door swings smoothly on a secure system of four hinges, each set in the frame for a clean look. Another feature is the beautiful hardware which matches the stately character of the door itself. Every aspect of this hinged door is Hurd quality. The design, construction, architectural grad and, of course, efficiency, are a superior. The only topper to specifying one of these doors in a project would be to specify a row of them.

### New Hurd clad horizontal slider fits America's largest market.



Millions of structures were planned and constructed when energy was cheap. Unfortunately, the windows used were often comparable. In today's economy, these windows, most of which are standard sized horizontal sliders, are costing Americans a fortune in lost energy. Hurd clad wood horizontal sliders are the beautiful answer to this incredibly large problem. They are sized to easily replace the energy-wasting, unsightly metal sliders and designed with some outstanding features.

In multi-family, health care or other ins tutional facilities, there's no better optic for sleek but economical bedroom type with dows than the new

maintenance-free Hurd clad slider.

#### **Hurd Construction**

 Thick, extruded aluminum cladding on both frame and sash (bronze or white).

2. Heat Mirror™ transparent insulation sealed in insulating panel.

3. Thick Ponderosa pine frame and interior.





rough product innovation.

Hurd standards are designed to perform.



s, shapes and window types necessary



to produce buildings of character and imagination. We also offer R-Values above 4.0, superior comfort and economy.

Consider the Hurd clad casement. A standard product for us, by any other criteria, this is a very exceptional window. The .050 inch thick aluminum cladding on the frame and sash is electrostatically coated so it won't chip, fade or peel. The full one-inch insulating glass is also available with two different Heat Mirror glazings. Top performance is further guaranteed by triple weather-stripping and a thick wood frame.

Although a single glance qualifies this Hurd window as a good choice, further investigation of the adherence to detail will convince you that it's the only choice. You can build a reputation with Hurd.

Hurd gears efficiency to specific climates.

# ferent areas of the country e different solar exposures varying heating and cooling nands. Plus, some climates extremely hot in summer bitter cold in winter. Hurd n't pretend that one window ld be right for all these con-

ons. Instead, we offer specific zing options, such as Heat Mirror 88

AZING OPTIONS	U Values <sup>1</sup>	R Values <sup>1</sup>	Relative Heat Gain <sup>2</sup>
nd Casement I" insulating	.43	2.31	186
nd Casement I" Heat Mirror 88	.25	4.05	149
d Casement "Sunbelter 66	.24	4.20	103
nd Casement Bronze Sunbelter 66	.24	4.20	86
1 Standard ASHRAE	(1981) wi	nter cond	itions

Standard ASHRAE (1981) winter conditions.
Standard ASHRAE (1981) summer conditions

### **HEAT MIRROR 88**

### **SUNBELTER 66**

for cold climates and Sunbelter 66 for hot climates. Each is intended to minimize energy usage and maximize interior comfort. Yet neither restricts the view. Although you can include this custom feature as a premium, it's a standard offering from Hurd.

### Join the leader. Specify Hurd.

You can improve the efficiency and beauty of every project you design by joining the innovative leader. Don't you deserve the best?


Call: 1-800-2BE-HURD



The full line filled with leading ideas.



# Making more elevators makes Dover No. 1.



Major projects like this one—the Energy Centre in New Orleans —have helped make Dover the best-selling elevator in America.

In this busy 39-floor building, 18
Dover elevators are equipped with computerized Traflomatic® controls that minimize response time. The 7-floor parking garage and freight service needs are met with four additional Dover elevators.

Dover's vast and varied experience is yours to call on. For help on any project or more information, call your local Dover office.

Or write Dover Elevator Systems, Inc., P.O. Box 2177, Memphis, Tennessee 38101.

Energy Centre
Owner:
Lincoln Property Company
Architect:
Harwood K. Smith

& Partners

Contractor: Gervais F. Favrot Co., Inc. Elevators sold and installed by Dover Elevator Co..

DOVER BLEVATORS

New Orleans

### Workshops of industry


There's been a lot of talk lately about the decline of American industry, accompanied by optimistic predictions about the rise of the so-called electronic information age. While the computer chip hasn't proved to be the economic panacea that some of us hoped it would be, it has begun to change the nature of industry as the sprawling, machine-infested factories of yesteryear are replaced by smaller facilities with officelike environments. The challenge, however, of finding new architectural forms to match the entrepreneurial spirit of these electronic-based industries has gone unmet: witness the bland, boring boxes that have popped up all over our computer lands of Silicon Valley and Route 128.

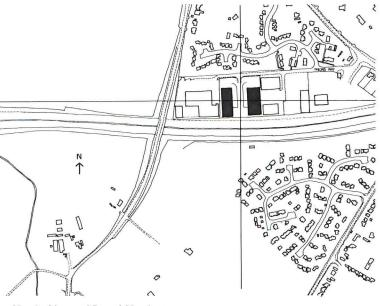
For inspiration, American high-tech companies and their chosen architects might well take note of the industrial buildings included in this study: a pair of speculative buildings designed by Richard Rogers + Partners for light manufacturing in Maidenhead, England; a computer research lab/factory for Arel Industries near Tel Ayiv, designed by Karmi Associates Architects; and an auto diesel shop for Red River Community College in Winnipeg, Manitoba, designed by IKOY Architects. Though intended for a different type of purpose and client—multiple, unrelated manufacturers at Maidenhead, highly specialized computer technicians at Arel Industries, and a constant interchange of students, cars, and trucks at Red River—all express a common concern for a community of workers, rather than an assembly-line of individuals.

Accordingly, each building is organized as an industrial workshop, a small-scale mix of offices and flexible production areas that allows for future expansion or subdivision according to the specific needs of its workers. Divergent functions are articulated as buildings within buildings, rather than subsumed by an amorphous whole. The manufacturing plants of both Maidenhead and Arel Industries contain two-story office blocks that assume introspective identities away from the bustle of their open production areas. Similarly, classrooms are housed as insulated, selfcontained units within the exposed structure of Red River's garage. Communal spaces within these hybrid buildings are emphasized to enhance communication and teamwork: a central courtyard unites Maidenhead's twin sheds into an industrial village; courtyards and a dining "amphitheater" offer Arel Industries' teams a place to confer outdoors; and Red River's spacious walkways and lounge promote teacher/ student interaction away from the hood of a car.

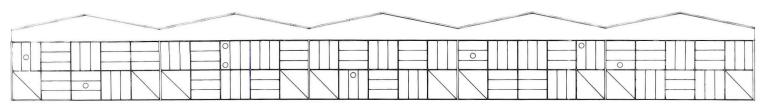
Moreover, the structures that follow allow the viewer a glimpse of their inner workings without hiding them behind expressionless facades. Industrial form is rationally employed to denote industrial function, through low-cost components of concrete, steel, or glass. The kind of modest tech that results offers a valuable lesson to American industry. As Ron Keenberg, design partner of IKOY Architects, points out, "People working in industrial buildings deserve the same kind of design attitude as someone working in a corporate office. There's a point when you have to reconcile functionalism with humanism." Deborah K. Dietsch

### Kit of parts





Industrial buildings have always been an important part of Richard Rogers's repertoire. Since collaborating with former partner Norman Foster on the Reliance Controls electronics factory (1967), the architect has designed a half dozen others, most notably the Fleetguard factory in Quimper, France (1981), the Inmos microprocessor factory in Gwent, South Wales (1982), and PA Technology laboratories in Cambridge, England and Princeton, New Jersey (1983). All have played a key role in shaping the virtuoso display of exposed mechanical and structural systems that forms Rogers's exuberant esthetic (and what sets him apart from Foster's cool, Miesian restraint). They also illustrate the fact that the high art of high tech comes with a high price, a result of the custom-engineering and crafted connections required of the machinelike esthetic. However, for a speculative industrial development located next to a major highway in Maidenhead, England (site plan at left), Rogers proves that he can take advantage of inexpensive, off-theshelf materials and still come up with the impressive, technologyinspired goods. "Just like our early factories, this building stems from the idea of a kit of parts," he explains. "The architectural quality comes out of the order in which the components are assembled." But unlike the interlacing network of cables, masts, and mechanical pipes that crowns Rogers's previous high-tech sheds, the Maidenhead







development remains closer in spirit to traditional, industrial low-tech sheds due to the developer-set constraints of budget and program. The organization of the twin units is kept as generic as possible to suit a variety of industrial applications, with offices separated from production by a zone of services. Mechanical servicing is modestly expressed, limited to ceiling-mounted heaters in the factory area and wall-mounted radiators in the offices. As "basically a skin job," according to architect Pierre Botschi, the design is concentrated in the individual buildings' structures: a steel frame spanned by roof trusses and infilled with a grid of metal and glass panels that truly can be (and has been) rearranged by tenants such as Prime Computer. "It doesn't matter how you put the elevations together; they always look nice," asserts Botschi of their casual compositions (photo and drawing above illustrate alternatives). The Eames-like result is a far more playful, colorful approach to standard componentry than some of the architect's previous solutions, such as PA Technology in Princeton. Rogers admits that part of the lesson that he learned from early industrial commissions such as Reliance Controls was a need for flexibility in both plan and elevation. "We're moving toward a more forgiving architecture," he maintains. Maidenhead is an example of that forgiveness, without forgetting its functionalist roots.

"It's sort of like jazz: you can improvise on the theme by changing the rhythm and notes," says Rogers of the patchwork pattern of steelfaced, insulated panels, glass, red loading-dock doors, and operable windows that compose Maidenhead's flexible facades (photos below). Individual panels are held in place by means of apple-green, silicone rubber gaskets within a grid of aluminum mullions that is screwed aluminum mullions that is screwed

 $into\ the\ structural\ steel\ frame.\ A$ strut-braced clerestory exposes the trusses supporting the metal roof decking and creates the illusion that the roof is floating. The entrance gate to the two-building complex (left photo) conforms to the same 3- by 3foot module as the building elevation. It is constructed from a sandwich of standard, perforated metal panels cross-braced with cables (bottom photo).







 ${\it Close-up\ views\ of\ the\ courty} ard$  $elevations\ illustrate\ Rogers$ 's interest in transparency, quality detailing, and structural exhibitionism, even in a spec building. Second-story offices (left photo) are glazed to dissolve the building envelope at the corner, revealing the steel skeleton and diagonal bracing inside. Primary structural members are covered in  $blue, in tume scent\ paint\ for\ fire$ 


resistance. The combination of glass, resistance. The combination of gass, rubber gaskets, and electrostatically applied finish on the steel wall panels allows the building to "cleaned like a car," according to project architect, Tim Inskip. The blue circles in the steel panels (right photo) pivot out like windows for production area ventilation.
Bulkhead light fixtures strung along  $the \ aluminum \ mullion \ channels$ illuminate the structure at night.

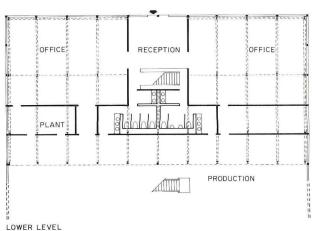




The interior of each 26,000-square-foot unit is furnished with 6,800 square feet of office space on two levels, divided from the production floor by a nine-foot-wide service zone of toilets, storage, and clean rooms for potential computer-related tenants (plan of building's north end below). In the production areas, to be subdivided by future tenants, plumbing lines, columns, trusses, metal roof decking, and clerestory

bracing are brightly colored and left exposed in typical Rogers fashion (photo below). Side and back elevations are patterned with solid panels to meet local planning guidelines that limit the amount of glass used on the building's site boundary walls. The metal stair is topped by a water tank and provides access from production floor to concrete-block-enclosed office mezzanine (photo opposite page).





\_\_\_\_\_

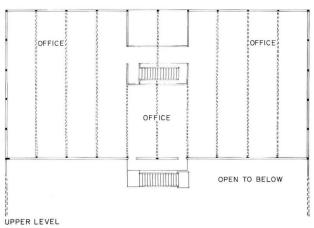
Speculative light manufacturing units Maidenhead, England

Developer: Speyhawk Land and Estates Ltd.

Architects:
Richard Rogers + Partners Ltd.—
Pierre Botschi, consulting architect;
Tim Inskip, project architect

Engineers: Anthony Hunt Associates (structural); YRM Engineers (services) Consultants: Hascombe Partnership (quantity surveyor) General contractor: L. Tellings Ltd.





#### Arel Industries Yavne, Israel Karmi Associates Architects

### Computer kibbutz





The stepped entrance to Arel Industries (top photo above) is placed on axis with its neighboring parent factory. The building's concrete frame exterior shades angled, second-story research offices and ground floor parking (photo above). A second factory will be built onto what is now the side of the building (photos opposite): a row of administrative offices and conference rooms, punctuated by interior courtyards.

"A cross between a research laboratory, factory, office building, and toy shop," is how Ada Karmi-Melamede describes Arel Industries, a producer of computers for calibrating textile dyeing and finishing. In synthesizing a coherent organization for this hybrid building type, the architect has devised a kind of kibbutz for the computer, a model that stresses collective process over individual production. The emphasis on communal spaces, rather than private rooms, developed as a programmatic response to the computer company's collaboration between small teams of research engineers, software programmers, hardware assemblers, managers, and administrators. "Unlike traditional assembly-line factories, the engineers and administrators outnumber the production workers here," the architect points out, adding, "It is the engineers who control the industrial process, and teamwork between research and production staffs is very important."

The provision for a four-stage expansion of the factory within a narrow, 2 1/2-acre site, located in a southern suburb of Tel Aviv, was another design determinant. Poured-in-place concrete frames allow the structure to be expanded vertically, and echo the industrial vocabulary of the conventional textile factory across the street, designed by Karmi Associates in 1965. Horizontal expansion is facilitated by a symmetrical plan that pairs two factories per floor around a central, diagonal spine of administrative offices (see drawings on following pages). Illustrated on these pages is the first completed stage of the complex, a triangular footprint for three future factories that provides the communal spaces to be shared by its entire population.

Inside the building, the simplicity of its symmetrical parti is enriched by changes in scale and light. The hierarchy of the company's staff is expressed in section, with perimeter offices and labs for the research engineers placed a half level above the factory floor and a half level below the administration block. In giving each function a home of its own, Karmi-Melamede has tried to disassociate her vocabulary from an identifiable "style" in favor of a "neutral" architecture based on climatic and structural necessity. As a result, rooms are screened from the sun by simple frames, or defined by columns and windowed walls, but expressed in a white-plastered idiom with distinctly Modern overtones. The scale of the structure becomes smaller and denser toward its administrative center, creating a monastic character in those areas farthest away from the collaborative research/production areas. The 18-foot spans of the neo-Brutalist, concrete frames that shade the angled research offices at the exterior (photos at left) are diminished inside to a grouping of closely spaced "mushroom" columns in the production area. At the opposite edge of the building (photo opposite), administrative offices are constructed as a series of introspective, loadbearing boxes above the production floor which face inward onto courtyards.

Potential conflict between the orthogonal and diagonal geometries within the triangular plan is reconciled by zones of circulation that are spaciously arranged to promote the urban atmosphere of an industrial village. Corridors act as "streets" between the "piazza" of the production floor. The "bazaar" of indoor and outdoor courtyards under the administrative offices steps down to an outdoor, multipurpose "amphitheater," mainly used for dining off the adjacent cafeteria at the corner of the building. Planted with gardens and flanked by arcades, the courtyards serve as cloistered "living rooms" to Arel's scientific community.

Superimposed over the entire building geometry is an overlay of changing daylight that softens and deforms its rational rigor. "Symmetry in the Middle East is an idée fixe," explains Karmi-Melamede. "You never really perceive symmetry in its pure, architectural form, except in high summer, because the sun warps its definition." At Arel Industries, sunlit illusion often appears stronger than the reality of the architecture, suffusing its static spaces with slowly changing patterns of light and shadow.



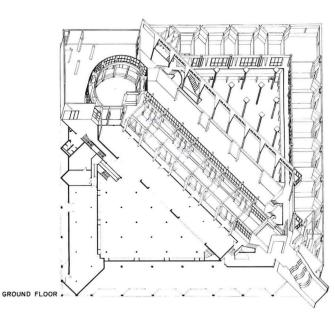


Future expansion of Arel Industries is accommodated by a symmetrical plan that pairs two triangular factories per floor around a central spine of administrative offices and courtyards (axonometric drawings below). The present facility is built out to the wall behind the arcade flanking the courtyards (right of central axis in drawing and top right photo, opposite page). Terminating the central spine is a circular

outdoor room, mostly used for dining, off the ground-floor cafeteria at the corner of the building (photo below). "It is the only place you really perceive both sides of the building's symmetry," notes Karmi-Melamede. Behind its second-story windows is the mainframe computer room. Leading to this outdoor "social condenser" is a string of courtyards, flanked by pointed, arched arcades with built-in seats

(top and bottom left photos, opposite page). The courtyards open to the sky are planted with gardens, while those positioned underneath the administrative offices are paved with terrazzo in a pattern which corresponds to the arcade. Sunlight plays an important role in patterning the building's symmetrical spaces with an independent geometry of shade and shadow. The production area, as seen





 $from\ the\ parapet\ wall\ of\ the\ research$ corridor (photo bottom right), "looks as nice as a toy shop," boasts the architect. The tops of its ceiling-mounted light fixtures are painted red so that their white shades appear rea so that their white shades appears as floating inversions of adjacent "mushroom" column capitals. The area of the factory floor under the perforated base of the administrative offices is used for final computer assembly.

Arel Industries Yavne, Israel **Architects:** 

Karmi Associates Architects— Ada Karmi-Melamede, design principal; Michael Seter, project architect; Dani Kaiser, Haim Leshem, Doron Ohaly, project team **Engineers:** 

Eli Troim (structural); Yoshpe Sigalis (mechanical); Ozer Shalom (electrical)
General contractor:

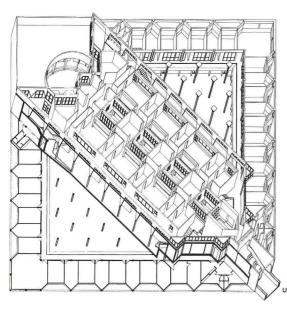
 $Solel ext{-}Boneh$ 











Automotive Diesel Shop Red River Community College Winnipeg, Manitoba **IKOY Architects** 

### High tech 101






Vehicles are driven into Red River's auto shop through projecting vestibules to prevent the radiation of cold air into the interior (top photo). The building is connected to the rest of the campus by means of a pedestrian skywalk (photo above). South and north elevations are faced in glass (photo opposite), providing a view of the classroom mezzanine (left of section, opposite) and shop floor (right of section).

"The average architect looks at British high tech and says 'wow'," states Ron Keenberg, design partner of IKOY Architects. "But then he scratches his head and asks 'what does it have to do with my practice?" "For the Canadian architectural firm, the answer to this question is simply the "action of building," a sympathetic attitude toward high tech that equates architecture with the visible way in which its structural, mechanical, and electrical systems are assembled. Keenberg is quick to point out, however, that IKOY's work differs from that of its high-tech colleagues across the Atlantic in the firm's refusal to custom-design building components. "We only use standard industrial parts. Those architects associated with British high tech are carrying on the tradition of William Morris handicraft in their long span trusses and cable-suspended roofs. They're not very good at just designing ordinary structures."


The architects at IKOY, however, are, and nowhere is their pragmatic, North American attitude toward building technology more vividly illustrated than at the 60,000-square-foot addition to the Red River Community College in their hometown of Winnipeg, Manitoba. As an educational garage in which students learn the fine art of auto mechanics, the building type presented the architects the perfect opportunity to display their own mechanical and structural skills. Its kinetic, primary-colored construction of steel beams, trusses, precast concrete planks, pipe railings, hvac ducts, plumbing, electrical raceways, and transformers are all assembled from stock catalog items that are culled from several North American manufacturers and approved by the National Research Laboratories of Canada for optimal performance. "Our building sites are no longer construction sites, but assembly sites. About 90 percent of our work is now factory preassembled, and we design around the remaining 10 percent," explains Keenberg. In addition to the obvious merits of fast-track construction (which in this case saved the client \$600,000), this tinker-toy approach enables quick repairs and replacement of mechanical and structural systems, and allows for future changes in function.

This is not to say that IKOY has abandoned the "wow" of high tech in its substitution of low-cost, off-the-shelf components for expensive, labor-intensive engineering. In detailing the Red River auto shop, consideration was given to how the assemblage would be viewed from a distance, from the first glimpse of the yellow columns and trusses behind the building's tinted glass, to the screws that fasten its metal skin. Keenberg calls his close-up attention to detailing "tertiary texture," in distinguishing it from "primary" and "secondary" readings, and claims that every combination of component assembly is thoroughly studied, down to how the sunlight bounces off the exterior corrugated siding. The reason for such scrutiny is that the architects refuse to hide any part of their building behind a security blanket of gypsum wallboard (removable melamine panels take its place) or within the obscure depths of an electrical closet. Keenberg maintains that this flexible, structural display goes beyond mere elemental exposure. "We're not taking down ceiling tiles and just showing all the spaghetti underneath. The parts we expose have a reason for being there that goes beyond pure decoration." All visible connections are designed by the architects without relinquishing the process to an engineer's mathematical control. This architectural interpretation of traditional engineered proportions has been dubbed "enhanced amplification" by Keenberg, who claims, "We have the potential for developing the overlapping texture and lace of a Gothic building." And like a Gothic nave, Red River's garage-like open plan with inserted classroom mezzanine serves as a simple foil to the mechanical and structural tracery that graces every corner (section and photo opposite page). But the inspired results are neither holy nor overwrought. In celebrating the purpose of its building's parts, IKOY has elevated the familiar industrial metal shed into a finely tuned machine, worthy of the fastest model on its auto shop floor.



 ${\it ``Because of the automotive exhaust'}$ generated inside, this building requires tremendous air changes. And it is air-conditioned, which is unusual for an industrial structure," notes IKOY's Ron Keenberg. On its east elevation, exhaust louvers are covered by projecting yellow ducts, angled upward so that the air is directed away from the building (photos below). The navy blue corrugated

 $metal\ siding\ is\ lapped\ and\ screwed$ onto a green control grid, a device that braces the skin and breaks down  $its \, scale. \, The \, exposed \, screws \, are$ examples of what Keenberg calls
"tertiary texture, a level of detailing
that you don't see from a distance,
but you read up close." The roof angle follows the contours of the triangulated truss beneath it, which supports hollow core, precast concrete planks above (visible in





left photo, below). The elevated left photo, below). The elevated pedestrian bridge that links the auto diesel shop to an adjacent auto paint shop on campus is supported by a yellow steel frame with typical web stiffener corner detail (photo below). In deference to the cold Winnipeg winters, only its south elevation is glazed, and mechanical servicing to the main building is carried  $under neath\ its\ floor.\ From\ the$ bridge, the auto shop is entered via a

walkway that joins the classroom mezzanine, sunlit by the clerestory above. The main entrance to the building is located within its south elevation (right photo). The architects feel that their only mistake was to clad its facade in gray tinted, rather than clear, glass which diminishes transparency and a view into the building's kinetic assembly of structural and mechanical components.





At Red River, a simple, garage-like open plan complements the "action of building," as a backdrop to a variety of vehicles and grease-monkey instruction. Its automotive shops are divided into two types: a "live" shop for repairing engines under the hood of a car or truck (top of plan below); and a "dead" shop, where the engines themselves are dissected and studied. Inserted over the dead shops is a mezzanine,

insulated by hollow core, precast concrete planks, that contains classrooms, staff offices, toilets, and student lounge (plan opposite page). From the shop floor, staircases lead to the classroom mezzanine past the garage door-paneled dead shops (photo top right). Classrooms are clad in accustical corrugated metal and adjacent walkway floors covered in battleship-gray linoleum (photo bottom right). Toilets are housed

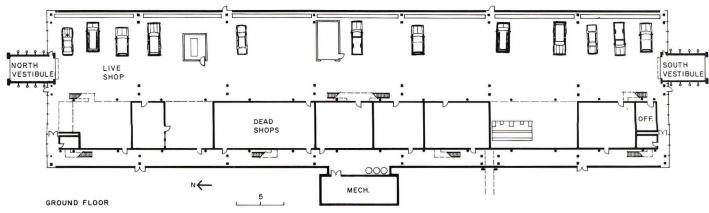
within a yellow drum next to the student lounge (photo bottom left). Throughout the building, electrical receptacles hang from cab tires, and wiring is run along exposed ceiling troughs (left photo opposite page). Equipment such as electrical transformers, circuit boxes, and the hallway clock (photo bottom right) is hung from pipe rail standards. In the pedestrian bridge (photo top left), the roof is pitched to add more











height, and radiators are glorified in scarlet paint. The architects refer to their bright primary palette as "chroma" colors, and feel they look best against the gray of concrete, rather than the high contrast of white which "tends to make them look cheap." Even the freon compressor for the air-conditioning system is given a royal coat of purple paint and a place of honor near the front entrance (right photo). Auto Diesel Shop Red River Community College Winnipeg, Manitoba Architects:

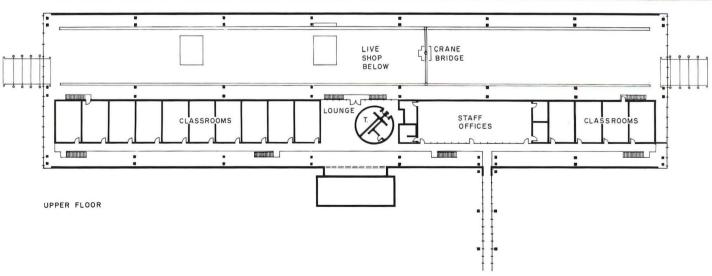
IKOY Architects—Ron Keenberg, project designer; Terry Stratton, project manager; Don Blakey, project architect; George Heath, project inspector

**Engineers:** 

William Hanuschuk & Associates— Rick Musyk, project designer (structural); G.A. Currie & Associates (mechanical); AEB Engineering Group (electrical) General contractor: Bird Construction



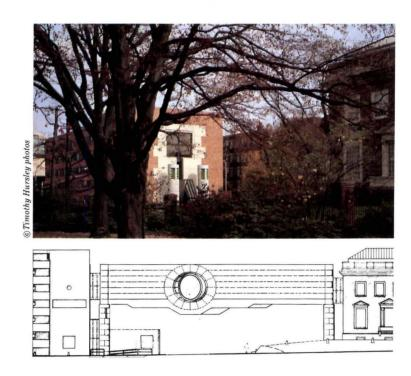






## Best laid plans

The Arthur M. Sackler Museum Harvard University Cambridge, Massachusetts James Stirling Michael Wilford and Associates in association with Perry, Dean, Rogers & Partners



At a press conference during the four-day-long dedication of Harvard University's Arthur M. Sackler Museum last October, an over-excited student reporter insisted on quoting one especially bloodthirsty critic's diatribe against the building we were seated in; then, with Bic pen poised vulturelike over spiral notebook, the perspiring but persistent young journalist challenged James Stirling (who seemed not so much irritated as bemused) to defend himself: "Opinion is ever changing; I believe the one you just read was last year's... it will be interesting to see what it is a year from now." Though the student was crestfallen, having failed to arouse Stirling's defensive ire, the eminent British architect's detached coolness was not surprising. He is a seasoned veteran of the critical wars. His Leicester University Engineering Building (1963), his dormitories for St. Andrews (1964) and Oxford (1966), and his Olivetti Training School (1972) were all hailed as tours de force when completed—just as his and partner Michael Wilford's Neue Staatsgalerie and Chamber Theater in Stuttgart was [RECORD, September 1984, pages 140-149]. But as time went by and the stylistic seasons changed, the critics recanted with no less enthusiasm. Similarly, when Stirling unveiled his design for an addition to Harvard's Fogg Museum in 1981, The New York Times was breathless: "the architectural event of the '80s"; four years later, when that same design was a reality, The Times could barely suppress a yawn: "ungainly and not a little dowdy... an odd miss for James Stirling." Whether the Arthur M. Sackler Museum (named in honor of its principal benefactor) is a hit or a "miss" depends, as these things often do, on who is keeping score. According to Colin Rowe, whose critique appears on page 122, the building has elements of both. Which, like almost everything else about the Sackler, is, of course, open to debate.

What is not open to debate is that Harvard needed the building. In the late '60s, the venerable Fogg told a woeful tale, not unlike the one New York City's Whitney and Guggenheim museums are telling today: 90 percent of its extraordinary 100,000-piece collection was banished to the basement for lack of space, its staff was shoehorned into janitors' closets rigged up as offices (to name but two of the more dire situations), and Harvard was in jeopardy of compromising its standards as one of the leading academies for art historians and museum administrators. Hopelessly inadequate storage, curatorial, preservation, classroom, library, and administrative accommodations

made the teaching museum's bad situation worse. Though the museum had anticipated expansion as far back as 1927, when the Fogg was built, the adjacent site originally allocated for the purpose had been usurped in 1963 by Le Corbusier's Carpenter Center for the Visual Arts. After wisely rejecting a number of ad hoc proposals to build behind Coolidge, Shepley, Bulfinch, and Abbott's neo-Georgian museum (at right in photo above), the Fogg acquired the Allston Burr Lecture Hall across Broadway Street (site plan, page 122). The 1952 undergraduate science building had been made "redundant" (to quote Harvard) by the university's vast new Science Center. Few wept when the architecturally undistinguished structure was razed along with a pleasant wood-frame house to open up an L-shaped site, which was then presented (after 84 architects were interviewed) to James Stirling Michael Wilford and Associates.

"The building has the feeling of a sort of car battery—it's incredibly dense. Sometimes while working on it I've had the feeling it's going to sink into the ground." Stirling's quip merely hints at the complexity of the problem he was asked to solve. As the 234-page program made clear, the Fogg didn't need one building, it needed two: a five-story office and classroom building and a three-story museum. Add to that the curious contextual question posed by Cambridge's Quincy Street (a street on which one veers from Le Corbusier Modern to neo-Georgian, from John Andrews Brutalism to neo-Gothic), and you have a commission few would envy. Stirling's answer may indeed be a challenge. In esthetic terms, this is clearly not just another blond bombshell being paraded before lascivious eyes; in programmatic terms, this is just as clearly a very intricate piece of work (best revealed in section and axonometric, page 119). However idiosyncratic its appearance, the Sackler is one building that must be studied—and thoroughly—not only to be understood, but appreciated. And however critics may assess the building now, they must keep in mind that it isn't quite finished. Witness the steel rods protruding from the monumental columns flanking the entry (facing page): someday, if all goes well with the Cambridge City Council, the rods will be fitted into a 150-foot-long aerial connector that will link the Sackler to the Fogg (above). For now, however, the steel rods wait. A not-so-subtle reminder, for those who need it, that the saga of Stirling's Sackler is not over yet. Charles K. Gandee







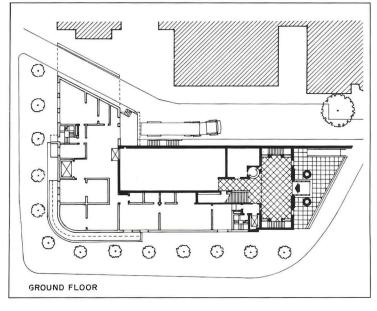


Though the Sackler has been likened to everything from a "turkey club sandwich" to a "fascist nursing home," Stirling's preferred analogy is to a car battery. The architect's reference suggests the dense inner workings of the building, which are revealed—all too clearly, according to some—on the exterior. Since the program called for a museum and an office/classroom building (and for the full retinue of support services required by each) the Sackler presents two distinct images to the passer-by. The first, of course, is the museum image which is so clearly registered in the monumental facade facing south, appropriately enough, to the parent Fogg Museum and Harvard Yard (photo middle left); the second is the less grand image of an office/classroom building, which is certainly no less clearly registered in the striped brick facade sweeping down Quincy and up Cambridge streets (bottom left photo). Because windows are a distraction (and sometimes a hazard) in museums, Stirling positioned the Sackler's galleries on the interior of the L-shaped site (and building); he then, almost protectively, wrapped the exhibition spaces within the requisite offices and classrooms. Though the nongallery portion of the Sackler is more workhorse than show dog, Stirling relied on windows (set into the center of each room) to provide occupants with light and views of Cambridge's bustling street life. The result of giving priority to interior placement of windows was a random, if not chaotic, fenestration pattern which Stirling sought to tame by banding the building in contrasting brick stripes. Although  $the\ butters cotch- and\ -graphite\ -gray$ palette was not Stirling's first choice (pink and green was), the desired effect of a building lassoed together still held. In addition to making order out of the chaotic fenestration, however, the Sackler's stripes give a quirky deferential nod to the strip windows of neighboring Gund Hall and the horizontal bands of neighboring Memorial Hall's slate roof (photo page 122). The neon-green pipe railing that has perplexed so many is signature Stirling. Like the architect's preference for purple socks and cobalt-blue shirts, it is a  $matter\ of\ personal\ taste.$ 





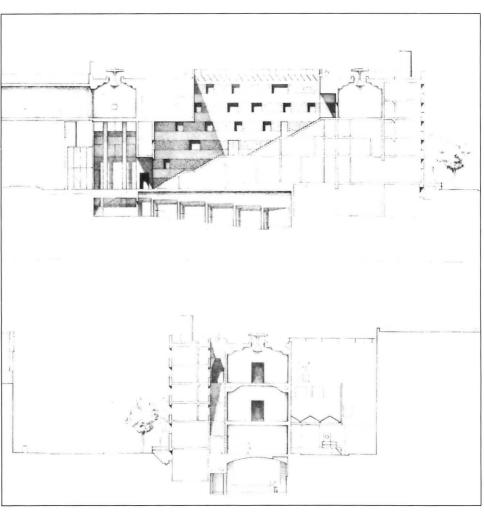
Once through the Sackler's "neo-Mycenaean" glass entry vestibule, museum visitors, students, and staff enter a monumental, if austere, hall (facing page). The slate floor was salvaged from the building razed to make way for this one, and the rusticated stucco walls reiterate the  $over scaled\ quoining\ surrounding$ the entrance. The great room's 34foot height is emphasized by two pairs of spindly piers that take their place to either side (facing page and plan below). As the eye follows the piers upward, the source of the anteroom's natural light is revealed in the ceiling-level strip windows with brise-soleil troughs. Encased within the piers are lights that help guide students down the two flights of stairs leading to a 281-seat lecture hall below (photo below). The subterranean room, with its gently vaulted pink ceiling and row of robust structural columns (flattened to face the aisle) contains a large niche cut away from the ceiling—a "psychological window," according to Stirling—intended to frame large horizontal works of art that have, as yet, not been installed. Back upstairs in the anteroom, a luminous tubular information desk acts as a "lantern" to direct visitors to a pair of galleries—one small for exhibitions used in classroom study,  $the \ other \ large \ for \ temporary$ exhibitions.







Though an elevator has been provided for those who favor efficiency over ceremonial grandeur, the great stair Stirling set between the museum wing of the Sackler and the office/classroom wing is, even for the lazy, hard to resist (facing page and photo below). "I tend to think of it as a steeply inclined bazaar with overlooking windows, people talking, and flanking activities. There will be the traffic of students en route to classrooms and the flow of the public visiting the galleries; it could be quite active," opines Stirling, who has enjoyed general critical praise for the 7-foot-wide and 51-foot-deep canyon. With natural light flooding in through a ridge skylight, and rough stucco walls punctuated with Coptic architectural fragments, it's difficult to know whether one is inside or out. The lavender and yellow banding adds to the not unpleasant confusion, and lends a sense of déjà vu as it repeats the banding of the exterior. The great stair opens discreetly onto the offices and classrooms, and not so discreetly onto the two upper gallery floors (sections right, axonometric below). A disengaged persimmoncolored column signals the middle gallery entrance (photo below right), just as the flat-topped pyramidal portal at the top of the stairs (an echo of the Sackler's entry vestibule) signals the final approach to the top floor galleries. The handrails—one plain, the other fancy—are a muchcommented-on curiosity.



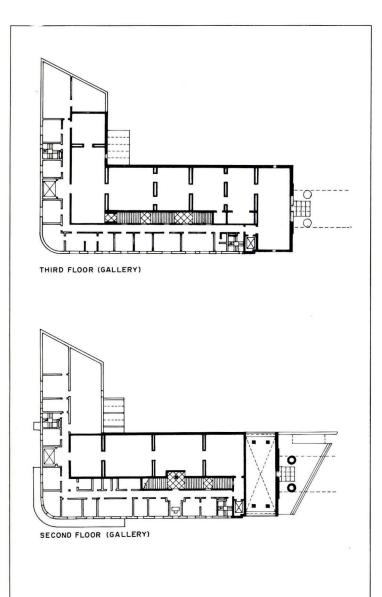






The preference for "rooms" over "space" was not only a preference of Stirling's, but a mandate of the Sackler program (plans below left); similarly, the natural material palette. The gallery walls consist of a rough skim-coat of plaster over canvas over plywood; the red oak on the floors is repeated in the baseboards as well as the half-columns flanking each portal. (The "eye" in the lintels contains security

cameras.) Though the top-floor galleries boast natural light from light monitors (photos below), artificial lighting was specified for the middle-floor galleries, where delicate paper and textile artworks are displayed. Not part of the lighting scheme, of course, is the window in the early Chinese gallery (photo bottom), which someday will open to an aerial passageway between the Sackler and the Fogg.







The Arthur M. Sackler Museum Harvard University Cambridge, Massachusetts

Owner: Harvard University

Architects:
James Stirling Michael Wilford
Associates in association with Perry,
Dean, Rogers, & Partners—James
Stirling, designer; Robert Dye,
project designer for Stirling/
Wilford; Peter A. Ringenback,
principal for Perry, Dean, Rogers &
Partners

**Engineers** 

Syska & Hennessy (mechanical); Le Messurier/SCI (structural); Mc Carron, Hufnagle, Vegkley, & Bent (electrical)

Consultants:

Claude Engel (lighting); Cavanaugh & Tocci (acoustical); R. W. Sullivan, Inc. (plumbing and fire protection); Joseph M. Chapman, Inc. (security); Mark Singer and George Sexton (exhibition furnishings)


General contractor:

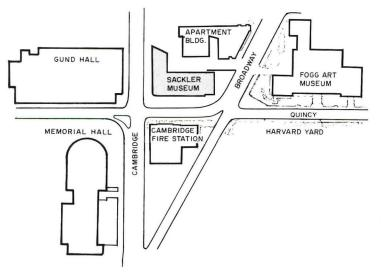
Turner Construction Co.



# Who, but Stirling?







By Colin Rowe

"The Arthur M. Sackler Museumas beautiful on the inside as some observers find it ugly on the out-opens to the public." In an announcement of coming issues Harvard Magazine (July-August 1985) reiterated what has now become something of an entrenched evaluation which, at best, proceeds like this. A building by James Stirling is more or less predictable. A breach of the normative, a calculated distribution of local perversities; it is expected to be difficult but good, cerebral but a solution. However the Sackler is not quite the pyrotechnical display which was to be expected. Instead it is a firework that has failed to explode; and, though the galleries are not without interest, the exterior is certainly no invitation to applause.

The disappointed observer may then proceed to excuse. There was the site-too small; the programtoo complex; the budget-too skimpy; and then, of course, there was the client—and it is surely notorious how difficult a client

Harvard is apt to be.

On the whole such is the received critical litany which culminates in something approaching a crescendo of dismay as it addresses upon the Quincy and Cambridge Street exposures of the building. The entrance facade is an overblown attempt at Postmodernism, and then, so the story goes, these two further exposures are distressingly inept and, even more dreadful, they are inexcusably reminiscent of public housing at its lamentable

Against this consensus of judgment, it is often hard to intervene; but, given a building so frequently deplored (in terms not so much vehement as gently bored), it finally becomes a positively refreshing undertaking to point out its virtues. And, therefore, to deal first of all with the "so beautiful"

I shall later argue that the entrance is in the inevitable and the only correct position and I shall now notice that from this inescapable entrance postulate the dispositions of foyer, lecture room, galleries, offices, and service areas-all grouped around the great chasm of the central staircase—follow as a compact, logical, and elegant corollary. All this is ingenious. With its great height the foyer acts as a sort of grandiose, very splendid, internalized portico. The lecture room occupies an accessible but otherwise dead area of the basement floor. And the galleries are the modest neutral containers four walls and specific points of entrance, with occasional use of enfilade—which one might expect to find in a traditional 19th-century

museum. But, after all this, then what of the staircase? Is it to be regarded as a cause or as a result? As a monumental declamation or an opportune convenience? And, if it certainly has an end, an end which recapitulates the main entrance to the building itself, then what is to be said about its beginning?

The implacably protracted staircase, open from the bottom of the building to the top, is a theme which one is tempted to associate with variations of Le Corbusier's Maison Citrohan, and the published axonometric of the Sackler does seem to disclose something of this affiliation-with the staircase as an item approximately clipped onto the

volume of the galleries.

However there is a further species of continuously visible, monodirectional stair. It is the type of the Scala Regia, which, after its 17th-century appearance at the Vatican, equipped with neo-Classical emendations was then to enjoy a distinguished early 19thcentury career. Solemn, simple, processional, this is the type of stair which one finds in the Tuileries during the regime of Napoleon, in Leo von Klenze's Hermitage at Leningrad, in von Gärtner's Munich Staatsbibliothek and, probably, in a great many further occurrences, large and small.

Not the type of staircase of Aalto's Baker Dormitories at M.I.T., which is very much a picturesque annex to the building which it serves, the Scala Regia category is inherently a centralizing and symmetrizing maneuver; and typically it presents a vaulted hall in which one is propelled from an enclosing basement to a columned piano nobile where the promise of more expanded movement is fairly

conspicuously advertised.

Might the Sackler staircase also relate to this category? It is not too far-fetched to suggest that it does. For, just as the neo-Classical scala regia, with its basement supporting columns above, presents an internal recall of the outside goings on, so the stripes of Stirling's stair hall are just as much a recall of the stripy business displayed on Quincy

Street.

All the same it is with this notice that we may begin to approach a problem. The neo-Classical scala regia is unambiguous. You climb on it to reach the piano nobile and then you go no further. But, with five office floors of equal value on the one side and three gallery floors on the other, then to what are fantasies of piano nobile to be related? Or, as the entrance facade with its big window up top seems to be announcing, is the piano nobile simply the top of the stairs?

Perhaps not a very painful issue this one; but, in any case, it is

questions related to the walls of the staircase which now transpose themselves with regard to its section and its plan. In section there is the roof light which is part of the idea of the staircase; but a quarter of the ascent lies outside this coverage, and the passage of the staircase from one lighting condition to another remains without articulation. Possibly a conscious choice of subtly graded lighting? But, in plan, the beginning of the stairs is not so easily to be rationalized; and it is now time to say that, in local episodes towards the bottom of the stairs, one may discover the imperfect resolution of a highly impressive gesture.

Anybody who wishes may interpret the stairs as a steeply inclined and highly animated street; but I myself will continue to suspect that these evocations of the marketplace are the less-thanappropriate disguises for a lapse in the clarity of identification. Both in plan and in section, the commencement of the stair is without overture, apparently unconsidered, and unhappily ad hoc. In fact it is just at the bottom of this staircase, where the building reveals the defects of its virtues, that one feels the interior has been invaded by a particularly impenetrable fog. The staircase is visible; but, all the same, one feels optically deprived.

Apart from noticing that jumbo semicylindrical wooden columns (presented without benefit of any paint) are, probably, not the best frames for openings in a series of exhibition galleries, this is to conclude any negative remarks which will here be made. The bottom of the stairs may be less than adequate but, with this said, it is now a great pleasure to contemplate the building's exterior which, on the whole, has been provocative of so much private

grief.

It is, I think, best to be appreciated from some way outside Richardson's Sever Hall, from where its entrance contributes a frontal and enclosing presencecyclopean and Mycenaean-which one can only think that Richardson would have enjoyed. Then other points of view are from much closer, perhaps from the immediate sidewalk of Quincy Street where the building's personality is somewhat more abrasive and tactile, something which impends rather than something simply visual.

But Quincy Street is a thoroughfare of architectural parade, and, among Sackler's immediate neighbors, one should observe not only the Fogg Museum and Gund Hall but just across the way what must be surely the most

delightful fire station in the worldbrick with limestone trim, neo-Georgian, looking a bit as though Robert Adam had condescended to take hints from a late 17th-century Dutch town hall. It is evidently in terms of these neighbors (and maybe particularly the last) that decisions about entrance were taken.

To have entered facing the fire station would have been difficult because of the disposition of its pediment; and, in addition, it would have loaded the street with a further gratuitous point of punctuation. To have entered from the Gund Hall side would have been to divorce the new building both from the Fogg and the center of Harvard. And hence the entry from Broadway facing the side of the Fogg was not so much a choice as an obligation. Hence, too, a further justification of the parti in terms of its externals rather than its functions: a representational facade, which proclaims public purpose, and a couple of no-lessvisible vertical surfaces which infer a somewhat different destiny. And all of this has added immensely both to the acceleration and the scenery of Quincy Street, where stimulus for the eye now provides excitement for the feet.

For, inherently, the Sackler Museum is a major revision of the street. A delightful street but never a distinguished one, a major architectural exhibition without apparent objective, the arrival of the Sackler has provided the articulant which was always needed; and not only has Quincy now been augmented in terms of transversals, it has further gained in terms of a more developed

perspective.

Previously, to set out from the Fogg to reach Gund was a psychologically hazardous enterprise. There was Broadway; there was Cambridge; and, in between these two intersections, there was the little, early Modern Burr Hall. And, needless to say, in negotiating this territory, Burr Hall gave no help whatsoever. On the left there was the fire station, with the firemen always ready to look out (from what appeared to be a ballroom) and always ready to pay attention to whatever feminine specimen of interest came into view. But, in spite of the fire station, which acted to project the line of vision, the pedestrian navigation of that single block was invariably a minor torture; Burr Hall was altogether too indented to direct the eye forwards. But now, thanks to the Sackler, the continuity of the street has become surprisingly affirmed. Though Broadway and Cambridge still cut across the line of Quincy, the effect of Stirling's

aggressive orthogonal counter statement is greatly to minimize

their impact.

Such is the result of graphite gray and butterscotch horizontal stripes; and, since it is-almost certainly—the use of these which is considered inordinate and a little cheap, it would be as well if they were to engage a more concentrated attention. Stirling would have liked his brickwork to display the hard metallic resonance of Sever; but, in terms of production and budget, this was an unobtainable quality. However, though in terms of local precedent his stripes are patently related more to the mid-19th-century polychromy of adjacent Memorial Hall than to Sever, they must also be placed in a completely different line of descent. The two striped elevations, and particularly the rounded corner in which they converge, have the obvious look of a German department store of the 1920s; and, if the graphite gray stripes were windows, anybody might swear that they were looking at such a building by Erich Mendelsohn in Stuttgart, Chemnitz, or wherever. But, since Sackler is much more opaque, it is not at some German Expressionist masterpiece that one happens, at this corner, to be looking. Rather it is at some end product, exported to Holland and there restyled, and then commercialized to become internationally available in the 1930s.

But, however discoveredwhether picked up in the streets of Berlin, Amsterdam, London, or New York—these striped elevations represent an exceptionally opportune appropriation; and who but Stirling would have thought of taking over the school of Mendelsohn at what would seem to be its most debased and unrewarding? Far more versatile than the contemporaneous stripes of his Wissenschaftszentrum in Berlin, the zebra game has been astonishingly productive and, as the most obvious instance, how brilliantly this Expressionist corner has allied itself with the red and the white of Memorial Hall diagonally

op<u>p</u>osite!

Then this corner, its curve acquiring resilience from the repetition of its stripes, may also serve as a further source of information. Contemplation of the Sackler's plan suggests that the building is predicated upon an argument about spiral motion versus a statement about flatness. The ascending stairs and the top floor gallery comprise one spiral. The wraparound of office and service accommodation comprise another. The first spiral, the more complete, is compressed into a rectangle. The second spiral, the

more fragmentary and the more expansive (thanks to the curved corner), supports an inference that the whole organism is located within a curvilinear field of disturbance which is inhibited from completing itself by rectilinear restrictions-most notably by the frontalizing statement of the entrance facade.

In other words, one may discern within the plan a commerce between two spatial ideas, rotundity versus flatness, which also carry the connotation of the massive versus the planar; and these may be seen as each informing and transforming the other. Thus the pre-eminent statement of flatness, the entrance facade, becomes invested with implications of depth and penetration which derive from the configuration of what ultimately lies behind it; and thus facade and elevations are interactive. That is: the two elevations united by a curve profess something of the quality of paper while the building's frontispiece possesses a quality of almost unsuperable density. That is: roles and attributes are inverted and, as side and rear are the intended complements of front, so the flat

stripes of the one dispensation

as the heroic rustication of the


come, as it were, to be discharged

other. Though too briefly stated, I believe that this may be a not-toofanciful explanation of the very great vitality with which Stirling has endowed this relatively small museum and teaching facility. Not only a versatile solution to an almost incompatible array of problems, not in any trivial sense a shocking building, it is a major and tragic statement of physiognomic intensity; and, as if all this were not enough, its urbanistic performance is exemplary. All in all it is far, far from the indifferent work which ignorance is led to presume. Not quite the Neue Staatsgalerie at Stuttgart [RECORD, September 1984, pages 140-149]; but, for all that, one of the best Stirling realizations to

And about the bridge? Well, surely, the bridge is both conceptual necessity and functional desideratum. But, since things are


so much more than satisfactory as they are, since the general scenery is so good, might it not be the better part of wisdom to desist?

Colin Rowe is the A. D. White Professor of Architecture at Cornell University and the 1985 recipient of the ACS/AIA Medal for Excellence in Architectural Education. Among Mr. Rowe's numerous writings are Collage City (M.I.T. Press), with Fred Koetter, and The Mathematics of the Ideal Villa and Other Essays (M.I.T.









"It was my intent to create an urban space within my small lot, an architectural dialogue between house, studio, and tree, through very economical means. As I write this, I hear the rustle of the by now full blooming pecan tree, and feel the serenity of its shadows on the studio walls."

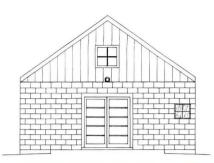
Carlos Jimenez, a young architect practicing in Houston, lives and works alone. To achieve the perfect sanctum, he has enclosed himself within the smallest house possible, further confirming his solitude by doing his architectural work in a studio even smaller. The fenced garden connecting the two structures is a third home, another space too small to seem empty to its solitary inhabitant.

Jimenez, of course, has people over-friends, clients, others who, hearing of his elegantly proportioned little cloister, manage to get themselves invited. The place has the charm of American folk art, the house and studio are simple enough in form to be stitched on a sampler. And it is all as plain as it looks. Jimenez's 25- by 100-foot lot is on a modest residential street lined with small bungalows. House and studio are constructed out of concrete block and wood framing with composition shingle roofing. The house comprises 450-square feet of space connected by ladder to a sleeping loft of about 150-square feet. The studio is a two-story high volume of 150-square feet. The house roof is pyramidal in front, gabled at the back, the studio roof is pyramidal. Small paned sash is used everywhere except in the front window, which has been designed as a large-scaled version of the attic and kitchen windows. The furniture is simple too, consisting of spartan pieces from the '50s and early '60s, well scaled for small spaces.

Jimenez's three dwellings, house, studio, and garden, are each geometrically complete. Together they form a carefully related ensemble too perfect to withstand additions or subtractions. Completely inflexible, this arrangement of spaces works best as a retreat from the world. But people change, of course, and architectural practices tend to get bigger. One wonders how long Jimenez will choose to live in his first-built creation. M. F. S.

Architect's studio and house Houston, Texas Architect: M. Carlos Jimenez Architectural Design Studios




















"I have been nearly all over the United States, and San Diego is the prettiest place for a city I ever saw. Is there any land for sale?" When Alonzo E. Horton uttered these words in 1867, he had just stepped off a steamer from San Francisco and was standing at the foot of presentday Market Street, peering out across San Diego Bay toward Point Loma and the Coronado peninsula. Although the Spanish mission at San Diego had existed since 1769, the "city" in 1867 consisted of little more than a dusty handful of adobes in the area now known as Old Town, some three miles north of Horton's landing site. Recognizing the unrealized potential of San Diego's great harbor, Horton purchased 960 acres of shorefront property south of Old Town, laid out a grid street system, and, three years later, built the new town's first hotel, a 100room inn immodestly named the Horton House, situated along the northern edge of a small plaza at the intersection of Broadway and Fourth Avenue. This modest greensward, adorned with the templelike fountain that Irving Gill designed in 1909, has functioned over the years as the physical and psychological heart of downtown. More recently, however, as San Diego underwent the typical postwar pattern of decentralized growth on its way to becoming the nation's eighth largest metropolis, the area around the plaza has come to resemble less the hallowed spot of the city's origins than the kind of urban combat zonereplete with the predictable mix of porn shops, cheap hotels, and unsavory streetlife-that one might not immediately associate with a place local boosters like to trumpet as "America's Finest City."

Despite the down-and-out character of many of its residents and the sailor-on-leave seediness of its business establishments, the area surrounding the corner of Broadway and Fourth is an architecturally significant enclave of late 19th- and early 20th-century commercial buildings that clearly evoke the San Diego of Alonzo Horton's day. In 1973 the city's powers-that-be, led by then-mayor Pete Wilson, identified a nine-block section of the district south of Broadway that they intended to redevelop as a retail and residential complement to the strong office-building activity underway north of Broadway. At that time, however, developers of downtown shopping centers had not achieved a notable rate of esthetic or economic success (the "festival marketplaces" popularized by The Rouse Company were still a few years down the road), and the possibility for mercantile profit in San Diego appeared remote, given the seemingly impenetrable arc of suburban shopping malls encircling the city from Oceanside to the Mexican border. It took strong financial incentives and a good deal of persuasion by the Wilson administration to convince Ernest W. Hahn, a locally based developer who has built some 50 shopping centers around the country, to take the \$140 million plunge and embark on the decadelong undertaking that would culminate in Horton Plaza.

When Hahn first approached architect Jon Jerde in 1977, Horton Plaza had been roughed out as a prosaic, two-story covered mall-cumice-skating-rink modeled on the developer's successful University Towne Centre in La Jolla. Jerde, however, had other ideas. From 1968 to 1977 he had labored in relative obscurity as director of design for Charles Kober Associates, a firm best known for its competent, but unmemorable, commercial ventures, including several Hahn shopping centers. Jerde left Kober in 1977 to work with a new development company committed to the notion of "urban fields"-i.e., a mode of design that focuses less on individual buildings than on the creation of mixed-use districts—that Jerde had first encountered as a student traveling through the hill towns of southern Europe. While San Diego may not be Siena, it is, according to Jerde, a city that needed the "coherent but eccentrically complex topographic armature" exemplified by European urban prototypes if it was to lure people back to the inner city. Toward that end, Jerde reconfigured Hahn's original two-level scheme into four staggered tiers, ripped off the roof to expose public areas to southern California's copacetic climate, and, most significantly, developed a diagonal circulation spine (axonometric overleaf) whose

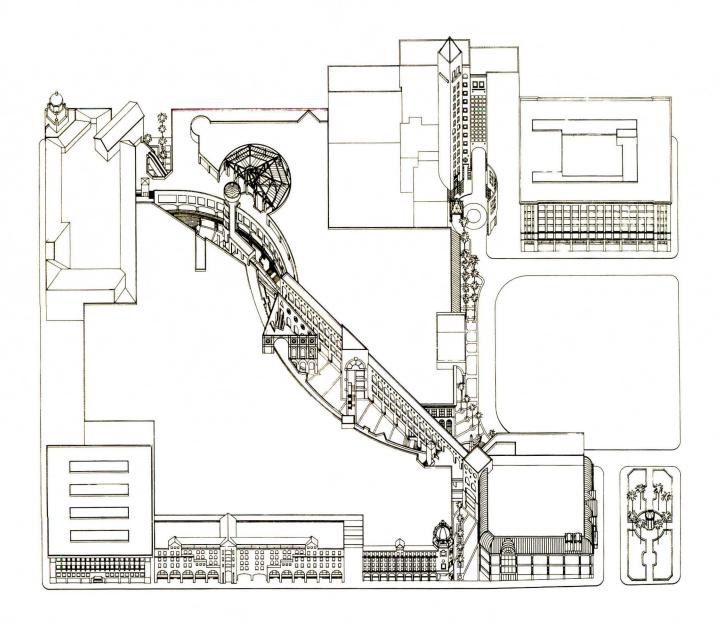
gentle S-curve is meant to encourage slow, even aimless, ambling. (The word that the architect uses to describe the desired reaction is  $fl\^aner$ , a wonderfully multifarious French verb meaning to stroll, to loaf, to saunter, to lounge.) Jerde draped this architectural framework in a pastel-swathed, stucco-and-tile catalog of archetypal urban components and stylistic allusions that reflect both his European recollections and the input of color specialists Deborah Sussman and Paul Prejza, the environmental consultants who had previously collaborated with Jerde on designs for the 1984 Los Angeles Olympic Games.

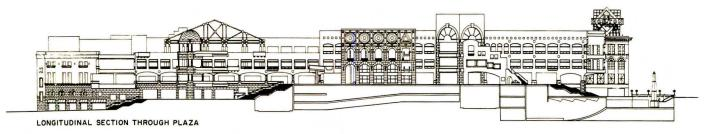
Depending on one's mood or esthetic predilections, Horton Plaza might be characterized as either an appropriately idiosyncratic response to San Diego's quest for a sense of place, Postmodernism gone amok, or, in the words of one unimpressed visitor, "just another shopping mall." While some architectural historians will undoubtedly view details like stucco "rustication," pressed metal ceilings, and "Victorian" light fixtures as thin or hopelessly schmaltzy, others will smile at Jerde's good-natured reworking of certain architectural icons-Palladio's Basilica in Vicenza as Robinson's department store, a triangular Gothic palazzo in Venice as a black-and-white mosaic-tile pavilion, the zigzag towers of San Diego's own Santa Fe railroad depot as the domed symbol of Mervyn's department store, to name a fewwell as his effective adaptation of such historic building typologies as the Bolognese arcade, the New Mexican Indian pueblo, and the English crescent. Moreover, if a few preservationists are still bristling over the demolition of some architecturally significant buildings on the site, others are grateful that the historic Balboa Theater and Spreckels Building were spared and that two razed Italianate structures—the Knights of Pythias and Bradley buildings—have been replicated and incorporated into the project.

Although Horton Plaza's sought-after urban diversity occasionally deteriorates into confusion, this is at least partly due to the free hand that the individual shop owners had in the design of their storefronts. Some are appropriately upbeat—the beacon-like tower and marquee of United Artists' seven-screen cinema, for example, or the '50s retro look of Heaven Pop Cuisine—but others go beyond whimsy into the realm of kitsch. Jerde himself admits that if he had to do Horton Plaza over again, he might plan things a bit differently. He is understandably dissatisfied with the cool nighttime illumination cast by mercury-vapor luminaires (they may soon be replaced by warmer incandescent fixtures), and he concedes that the center's store-directory pylons and three-dimensional, color-coded maps are impossible to decipher (they are currently being redesigned).

Nevertheless, it is difficult not to agree with one local architect who observes that even though Horton Plaza exhibits the shopping-mall tendency to focus inward, away from the city's streets and social problems, it still represents a major advancement of the genre. And it will probably shed much of its introversion once San Diego's Centre City Development Corporation completes several complementary mixed-use projects in the adjacent area, including a second complex by Jerde that will extend Horton Plaza's diagonal axis toward the waterfront. In the end, one cannot argue with the center's commercial success: just six months after it opened, Horton Plaza is almost fully leased, and the project ranks in the top 10 percent of Hahn's 50 shopping centers in the category of sales per square foot. Clearly, the consumers have returned to downtown. In order to evaluate the bottom line of Jerde's architecture, however, perhaps all one has to do is climb a Renaissance-inspired staircase, wend one's way through narrow arcades and gracious public piazzas, and ascend one last escalator to Horton Plaza's uppermost level. Here, an exhilarating telescopic vista begs comparison between the faceless office towers in the background and Jerde's exuberant flight of fancy. One image could be any American city; the other, at least for the moment, says San Diego. There really is no comparison. Paul M. Sachner








Although Horton Plaza's vital statistics are impressive—an 11.5acre downtown building site, 900,000 square feet of retail space, four large department stores, 150 specialty shops and restaurants, a sevenscreen cinema, a 500-seat performing arts theater, a 450-room hotel (construction just beginning), and parking for 2,400 cars—they are not really extraordinary when compared to the increasingly elaborate agoras, both urban and suburban, that have sprung up in recent years. What clearly sets Horton Plaza apart from its contemporaries is its spirited architecture, an elaborate compendium of historicist forms set along a diagonal pedestrian thoroughfare that intentionally breaks with San Diego's grid of streets. Rather than allowing this spine simply to follow the gentle north-to-south downward slope of the


site (right to left on axonometric and section drawings above), Jon Jerde exaggerated the area's canted topography by positioning the main plaza level one story above grade. This decision not only enhanced a feeling of verticality that had already been hinted at when the project's original nine-block site was compressed into six and one-half blocks, it also dictated the unusually elaborate network of elevators, escalators, staircases, and ramps for the handicapped that connects the retail tiers. In order to underscore their perception of the project as something of a permanent festival, environmental designers Deborah Sussman and Paul Prejza developed a palette of 28 colors—thirteen blues, four reds, seven coral/yellows, and four mauve/violets—that emerges as a pastel variation on the intense color scheme that they created for the 1984 Los Angeles Olympics.

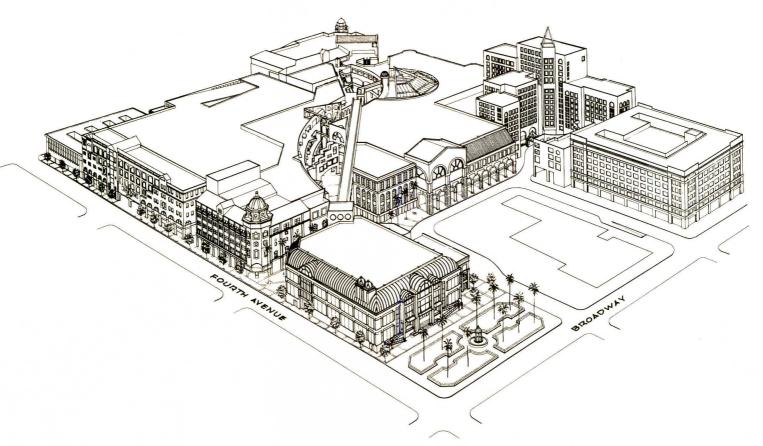












The original Horton Plaza, a tiny palm-ringed park laid out in 1867, now serves as a forecourt for the arched facade of Robinson's department store (small photo top). Inside the new Horton Plaza, a narrow pedestrian passageway, framed by retail arcades and illuminated by strings of clear incandescent bulbs, exemplifies the project's scenographic characteristics (facing page).

Horton Plaza San Diego, California

Owner: Ernest W. Hahn, Inc. **Architects:** 

The Jerde Partnership, Inc.— Jon Jerde, principal-in-charge; Scott Aishton, senior project manager; William DeEiel, Charles Pigg, Jim Campbell, David Kofahl, Richard Orne, project designers; Robert Reyes, project architect; Lynn

Centner, Terry Classen, construction administrators; Mark Johnson, project amenities coordinator; Frank Wolden, tenant  $design\ program\ coordinator$ 

**Engineers:** 


Robert Englekirk, Inc. (structural); Store, Matakovich & Wolfberg (electrical); David Chen & Associates (mechanical); Paller-Roberts Engineering (civil); Wimmer, Yamada & Associates (landscape); Leighton & Associates (soils)

Consultants:


Sussman/Prejza & Co. (colors); The Callison Partnership (Nordstrom's department store); Tamara Thomas (fine arts); Sy-Art Concrete Construction (parking structures); Rolf Jensen & Associates (fire and safety codes); Gustafson Poulsen & Associates (planning); Darby Sanchis Associates (specifications)

General contractor: Nuhahn, Inc.





# Organic chemistry



Not least among the successes of Vassar's new chemistry building is its failure to address with strict evenhandedness the double agenda presented by the functional demands of an advanced science-teaching facility and its added role as the defining element of a quadrangle sketched by existing period buildings. Belying its designers' declared intent of reconciling technology with tradition, the building's high-tech high spirits emerge undamped by deference to more sedate neighbors.

That the building more clearly reflects substance than setting is owed in part to the ambiguities of a "context" reliant on vantage. The look-alike neo-Georgian physics and chemistry buildings opposite and east of the new entrant had little in common with the winsome Italianate structure to the west, and the putative unity of the ensemble was further diluted by a '60s-Modern bio-science facility lurking at an outside corner (drawings overleaf). Where the building was to meet the central campus, its close companions ranged from the looming Main building, a Bavarianesque Victorian reminder that founder Matthew Vassar's fortune flowed from a brewery, to Marcel Breuer's starched white-brick mid-'60s dormitory pavilion.


So confronted, the architects chose as reference the existing science facilities in the quad the Seeley Mudd building was to complete. Although the chemistry department's program needs barred the obvious device of establishing kinship with the older buildings by chorusing their shape and size, a volumetric relationship was approximated by deploying the building's principal spaces in a red-brick block that matches in depth, width, and height the building opposite. "Leftover" spaces were then layered against this central mass and stitched to it with glass-block seams whose permeability preserves its discrete identity. In like vein, the mechanical penthouse became a pretend roof of metal, green-tinted and battened to recall, despite its foursquare form, the sloping weathered-copper roofs of nearby buildings, while lesser gestures to tradition—bands of limestone and corbelling to texture blank brick walls, and X-brace ornament strategically appliqued—soften the building's surfaces without muddying its hard-edged clarity of form. More important, the scale of the structure beneath its outcroppings is sympathetic to the existing buildings in the quad, and its mass, though larger, appropriate to its role as a gateway between them and the central campus—a dual orientation that invited a Januslike rendering of the opposing facades.


On the campus side, symmetrical brick blocks make way for a slim portal that translates a traditional masonry entry as a square-arched portico with steel "pilasters" and glass-block "panels" (overhung by a dedication plaque that cries for a basketball hoop). Above, clerestories recede from the entry and its chunky guardians to join a block-glazed seam containing exit stairs and mechanical shafts, which pyramids to a tower crowned by rocketlike exhaust ducts poised for lift-off.

In contrast to the formal and enigmatic north face, the south facade celebrates openly the mandate to incorporate in the building all practical energy-conserving measures, turning to the science quadrangle a solar wall with an outer screen glazed in a sprightly pattern that mimics nearby traditional masonry facades with metaphoric "piers" and "panels" framing "windows" backed by real windows in the wall behind. On this face, the glass-block seam, interspersed with clear glass, expands from simple connective tissue to an eccentrically configured stair lobby that continues at larger scale the solar wall's background theme of mock piers and panels. Its glinting exterior and sun-dappled well also introduce interiors animated by the architects' pursuit of the pleasures of natural light and the disciplined play of reflective and transparent planes. From even the deepest recesses of the workaday laboratories, the eye can feast on the mingled sparkle and luminosity drawn from minimal outdoor exposures used to maximum effect. In more public areas, where crisp glass-block and lucent glass ignite clear deep-timbred tones and pretty pastels, the feast becomes a banquet. Margaret Gaskie

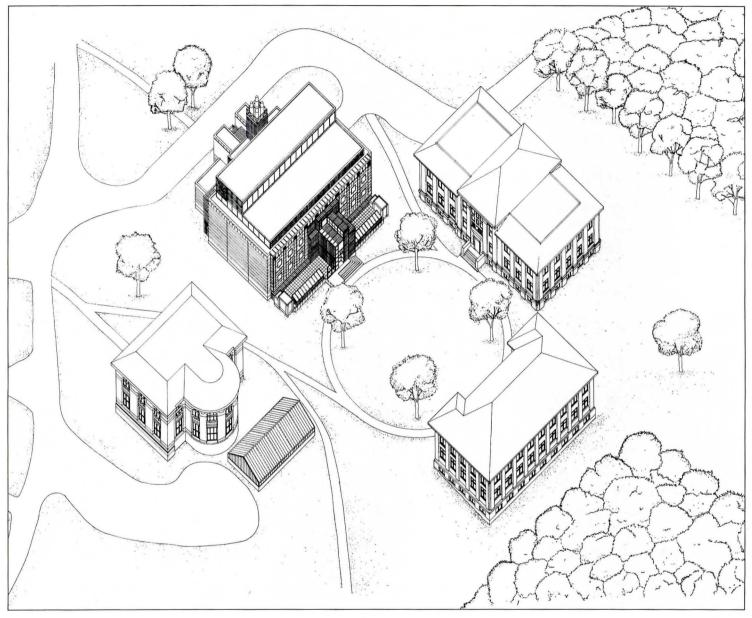
 ${\it The Seeley Mudd building's courtly if}$ somewhat stiff bows to context were prompted not only by the structure's prominence in the campus precinct it inhabits but by the fact that the quad-closing site was a second thought. As first mooted, the chemistry building was to be placed behind the existing physics building now opposite it, roughly in line with the bio-science facility offset to the southwest of the quad outlined by the

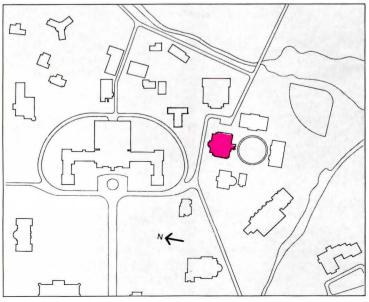
older science buildings. Construction there, however,  $threatened\ a\ peaceful\ and\ verdant$ fringe of the campus with the loss of a large stand of venerable trees (including a 150-year-old oak) and impingement on both the nearby Shakespeare Garden and the natural amphitheater used for commencement ceremonies, raising a predictable outcry from the Vassar community. The site also posed the





problems of poor soil conditions and a high water table. But it was the prospect of a substantial gift from the Seeley G. Mudd Fund, contingent the Seeley G. Mudd Fund, contingent on the building's bearing and prominently displaying the benefactor's name, that led the college to reconsider a site so isolated from heavily traveled areas of the campus. Accordingly, architects Perry, Dean, Rogers & Partners were called in to study alternate sites for the new structure and subsequently to design it. The chosen site resolved the questions of waterproofing, difficult foundation design, and tree removal, and offered a due-south orientation favorable to the solarenergy features the structure was to incorporate. Not least it presented the opportunity for creating a compact, well-defined exterior space in an area of the campus previously afflicted by sprawl.

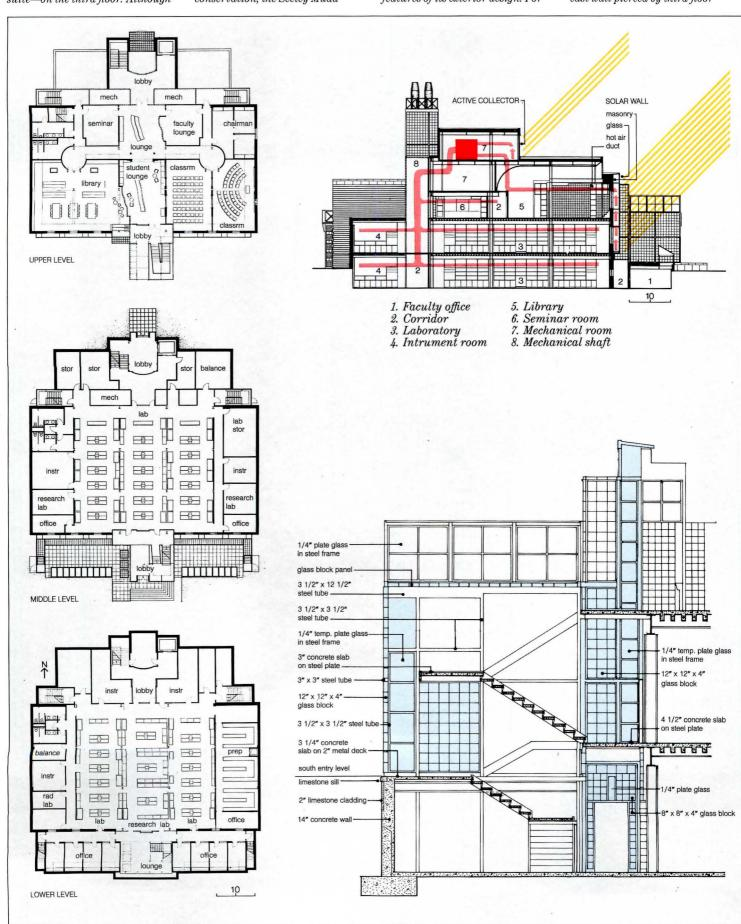




The relegation of vertical circulation and marginal functions to add-on elements gives appropriate centrality to the major functional areas that occupy the principal volume of the Seeley Mudd building. The straightforward organization places laboratories on the first two floors (one partially below grade) and "public" areas—classrooms, lounges, library, and administrative suite—on the third floor. Although

rows of fume hoods delineate three separate sectors in each, the lab floors are essentially large open spaces whose expansiveness is enhanced by perimeter placement of such support spaces as equipment and storage rooms and, on the first level, a row of faculty offices lit by skylights in the terrace above. In keeping with the charge to seize every opportunity for energy conservation, the Seeley Mudd


building hosts an array of energysaving measures that includes heatrecovery components in the mechanical system, extra insulation, special fume-hood exhaust systems for the laboratories, and task-ambient lighting supplemented where possible with natural light. Most are discreetly confined to the building's inner recesses. But others are highly visible features of its exterior design. For example, three sides of the building envelope are almost wholly windowless slabs of brick lightened only by stone trim at base and cornice, and corbelled banding over otherwise unbroken masonry expanses that minimize winter heat loss and summer gain while shielding the delicate workings of inner laboratories from the outer environment. (The exception of an east wall pierced by third-floor



140

windows in the chairman's office and an outside classroom proves the rule.) The extensive use of glass block, which combines light transmission with insulation, reflects the same pursuit. Similarly, the added height of the penthouse-disguised-as-roof was made necessary by the unusual demand for mechanical space. The most prominent energy-saving device, however, is the solar wall that masks the entire south facade with a steel-framed glass screen open at the bottom and set two feet outside the concrete-block building wall. In addition to interacting with the central mechanical system for general heating (section), the modified trombe wall provides make-up air for the fume-hood exhaust system when air in the cavity is even marginally warmer than the ambient temperature. Together with the central glass and

glass-block extension that houses the stair lobby, it also contributes direct solar gain and brings welcome light and views to the interior spaces.



Because the Seeley Mudd building handily bridges the science quadrangle and the central campus, the entry stairwells on either face of the building are designed both for easy floor-to-floor access and to discourage through-lab transit. (It helps that these are among the building's pleasantest spaces.) They also give sway to architect Charles Rogers' pet pursuits of fully exploiting natural light ("The ideal

building would have no daytime lighting at all") and necessary circulation ("We always try to make these areas more than just a way to get from here to there"). In this case, the detachment of the stair lobbies from a central volume held to the scale of smaller neighbors and tight-cased to conserve energy encouraged their use as light-admitting lanterns. At the more formal north entry (photo opposite), where a









narrow lobby is expanded by tucking the embracing stairs in the closed elements on either side, the principal light source is a pair of clerestory steps. On the south side (photos left opposite), the entry lobby is set off to the side of a scissor stair that flares gently as it climbs but makes a sharp turn at the lower level, where the "landing" becomes a lounge. The surrounding cage of steel-framed panels of clear glass and glass block,


combining light and vision with controlled solar transmission, forms a greenhouse that complements the solar wall (photo bottom right opposite). Within the upper level, though, the tricks with glass are just for fun: e.g., identically set blockframed windows (photo top right opposite) that pierce the walls of the student lounge and adjoining classrooms in a succession ending with a peephole in the exterior wall.



Like the exterior, the interiors of Vassar's new chemistry building derive elegance from the canny use of inelegant but wholly appropriate materials. Foremost among them is the same animating mix of glass and glass block, here combined with exposed steel and naked piping and ductwork in a medley livened by the striking use of color—grass-green columns and beams, forest-green stairs and railings, celery-green on

the corrugated ceiling, and mauvegray frames to set off glass-block panels with terra-cotta grout lines. The full schema is fittingly introduced at the north entrance (photo opposite), which also exposes the articulated glass-block seam between the frontal elements and the principal building volume and the block wall that feeds light to the lower laboratory floor. The laboratories themselves (bottom photo) contrive to be both obviously functional and handsome. For ease of repositioning, custom-designed benches in gray-green and rose are modular, with fluorescent-green turrets joined to overhead services by a quick-disconnect system. Energy-saving task and task-ambient lighting focuses on the benches, but visual relief and supplementary light are provided by the glow and glitter of outer walls. In such

"public" spaces as the upper-level student lounge (photo below), industrial materials are further softened with light, reflection, and color. Carpet and furniture in rust and deep blue inhabit a space framed by a serpentine glass-block wall dividing lounge from library and by dry-wall partitions with painted "panels" of white, ivory, and dove-gray deepened elsewhere to moss-green and terra-cotta.





Seeley G. Mudd Chemistry Building Vassar College Poughkeepsie, New York Owner: Vassar College Architects: Perry, Dean, Rogers & Partners— Charles Rogers, principal-in-charge of design, with Peter A. Ringenbach and Steven M. Foote; Michael Lauber, project architect; Gabriel Yaari, project designer

 $\begin{tabular}{ll} \bf Engineers:\\ \it Zaldastani\ Associates\ (structural);\\ \end{tabular}$ Zataastani Associates (stru Dubin-Bloome Associates (mechanical/electrical, plumbing/fire protection) General contractor: W. J. Barney Corporation



# **Engineering Oldenburg**


While deserved indifference, cool disdain, and downright furor have greeted much of the artwork recently selected or commissioned for public places, such has not been the reception of sculpted works by Claes Oldenburg. His transformations of everyday objects into colossal structures—for example, a 100-ft, 8-in. baseball bat ("Batcolumn") in Chicago, the 45-ft "Clothespin" adjacent to Philadelphia's City Hall, three 11.5-ft diameter "Pool Balls" loosely clustered along the water's edge in a park in Munster, West Germany—immediately strike a chord of delight. Surprisingly, engineering these behemoth, often eccentric, shapes does not require arcane methods. Their technical success does, however, depend on extraordinary craftsmanship.


Though the element of whimsy is strong in sculptures such as "Stake Hitch" and the "Crusoe Umbrella" (illustrated herein), whimsy does not guide the conceptualization, siting, fabrication, or installation methods of these pieces. For each commissioned work, Oldenberg visits the site, or designated interior, to study the physical setting. His formal intention is to make a discrete object whose shape physically calls into play the immediate surroundings, intensifying the experiencing of both the object and its context. To further marry his work to the site, Oldenberg notes local images strongly associated with the place and its people. One of these images eventually serves as the springboard for the final artwork (knowing this, his project for Miami, an urban-scaled broken bowl of oranges, should come as no surprise).


Oldenberg begins each commission by making drawings and maquettes to formally investigate the abstraction of a generic object (illustrations at right). As an acceptable shape emerges, a close consultation begins among the sculptor, the project's engineer, and the fabricator. Over the years, most of Oldenberg's pieces have been made in collaboration with engineer J. Robert Jennings, and with Donald and Alfred Lippincott of the Lippincott Foundry in North Haven, Connecticut. An appropriate choice of material, the structural demands that must be met to insure stability, and the optimum fabrication technique are discussed. Typically, the collaboration revolves around a maquette, either made by Oldenburg in his studio, or at the foundry under his direction. Jennings drafts scaled drawings from it to facilitate his calculations for foundations, anchorage, the sizing of members, and the determination of connections. The maquette remains in the foundry during the fabrication process as a constant, primary reference for the ingenious craftsmen whose "up-scaling" often requires the alignment of intersecting, irregular geometries.

A fundamental challenge in the making of a piece of artwork—be it a sculpture or a building—is the translation of an idea into material form. The purpose of technology is to support that translation. "Stake Hitch" and the "Crusoe Umbrella" are particularly interesting in that respect because, in translating an idea, Oldenburg and the project team have attempted (and succeeded) to embody the spontaneity of the transitional, hand-fashioned maquettes in full-scaled works. Therefore, the sculptures' physicality has a sense of plasticity and gestural extension. This quality may help explain why Oldenburg's delightful sculptures have continued to endear themselves to their publics, becoming local symbols as well as images of civic pride. Darl Rastorfer









Photos and images from the collection of C. Oldenburg





Oldenburg's two- and threedimensional studies of the "Crusoe Umbrella" (top four illustrations) and "Stake Hitch" (above, left and opposite page) form a critical link between idea and final realization. As intended, the engineering and fabrication of the finished sculptures (following pages) successfully embodied the exuberant spontaneity of the preliminary drawings and maguettes.



## Stake Hitch

To build upon their choice collection of Modern American art, curators at the Dallas Museum commissioned ten works during the construction of their new facility. Designed by architect Edward Larrabee Barnes, the museum's loftiest space, a vaulted hall (facing page) posed a formidable challenge to the curators insofar as they feared that even large paintings would seem to "float" in the gallery. It was their hope that a work by Oldenburg would ground

the space.

The sculptor visited the gallery while it was being built. Inspired by the imagery of construction (ubiquitous to Dallas), his first proposal was a line of nails in the vault, appearing to have been driven through from the outside. This proposal met little support. His second proposal-a stake with attached rope-was enthusiastically received. The resulting "Stake Hitch" physically bridges the full volume of the space. In the floor beneath the gallery, the loading dock, the tip of the stake spans from floor to ceiling as shown in the rendered section (overleaf), but is

engineered as a separate structure.

The structural solution developed for the hitch incorporates a posttensioned steel cable, attached above to the vault-shaped truss supporting the span, and below at a point approximately three-quarters up the portion of the aluminum stake which appears at the galleryfloor level. To accommodate the built-in tension and resulting bending moment, the stake is bolted to the reinforced concrete floor. A metal brace effects the standing loop in the slack rope. The hitch is built with three flexible airconditioning ducts, each continuously wrapped with rubber cylinders. The prepared ducts are twisted together around the pretensioned cable. Unlike the stake, which was given its finish surface in the foundry (a gooey-looking plastic worked to make the stake appear to be cast), the rope was textured and hand-painted by Oldenburg *in situ* with subtly mottled color (lower photo, right, with Oldenburg and collaborator van Bruggen). A week was needed for the installation involving an elaborate scaffolding (top photo, right).







Stake Hitch Dallas, Texas Owner: The Dallas Museum of Art. Commissioned in honor of John Dabny Murchison, Sr. for his arts and civic leadership, and presented by his family. Artist: Claes Oldenburg in collaboration with Coosje van Bruggen **Engineer:** 

J. Robert Jennings Fabricator: Lippincott Foundry




## Crusoe Umbrella

Oldenburg considered a number of evocative images (among them a "milkbone" doggie biscuit) but chose to develop a bigger-than-life version of Robinson Crusoe's umbrella for the plaza in front of the Des Moines Civic Center. The artist recalls his first visit to the site in 1978. Standing in the urban square, he had a vision of being on a deserted island beach. Associating himself with Crusoe, the desire for an umbrella followed. The organic shape of an umbrella would complement, through contrast, the plaza's rigid geometry. Too, the dome of an umbrella would harmonize with the dome of the capital building and the sloping street connecting the two (aerial photo, right).

Twigs, wire, cardboard, and styrofoam were among the materials used for maquettes. From the cardboard model, the engineer drafted scaled drawings to facilitate structural studies. Jennings's major concerns were to accommodate the bending moment at the base of the umbrella dome, and to specify a steel plate thickness and connections that reasonably anticipated live loads (a football squad posed atop the structure is not difficult to envision). Oldenburg had considered cantilevering the handle "like a line flung into space" (page 146, top right) but abandoned that pose on the advice of the


engineer.

Maintaining the organic quality inherent in the preliminary drawings and maquettes was a major concern. For the final artwork, Oldenburg made full-scale paper patterns of the segments forming the umbrella (top photo, right). Each segment was then fabricated with two 1/2-in. Cor-Ten steel plates joined with a 5-in.-wide edge plate (spacers were also used to keep the inner and outer faces at a constant distance). Segments were welded and bolted into the flat, bar-type overlapping construction. The sculpture was temporarily erected at the foundry to double-check the accuracy of fit, and to determine the optimum erection sequence. The "Crusoe Umbrella" was then dismantled, sandblasted, finished, and painted before it was shipped in pieces to Des Moines.









 $Crusoe\ Umbrella$ Des Moines, Iowa Owner: Board of Trustees of the Civic Center of Greater Des Moines Artists:

Claes Oldenburg in collaboration with Coosje van Bruggen

Engineer: J. Robert Jennings Fabricator: Lippincott Foundry



## **New products**



Pilgrim's progress


Although many might dismiss
Frenchman Philippe Starck's newfound fame as just another
overnight success story—an all-toofamiliar tale of rapid but short-lived
accomplishments—the designer
has, in fact, been hard at work since
his mid-teens. Now 37 years old and
in high demand, Starck has hit his
architectural stride: witness the
unveiling this spring of his new
furniture collection, previewed on
this page, by New York-based
International Contract Furnishings.
The introduction will mark an
important step for Starck and ICF
alike: a firmer toehold in the United
States for the designer and a move
decidedly closer to the leading edge
of design by a previously moreconservative company.

In his various architectural and furnishing commissions, Starck has coined his own style—one that he aptly calls "industrial baroque"— and he has been intent on charting a "third way" that mediates between fantasy and functionality. Toward that end, Starck has named several of his furniture pieces, including Mac Gee and Francesca Spanish, after characters in Ubik, a favorite science-fiction novel by Philip Dick, and in real life he has cast himself as the book's ubiquitous hero. The plot unfolds, then, as a journey through architecture, with Starck the protagonist plotting a mixed course of dream and reality.

The Président M. table, originally designed for the private study of French President François Mitterand, seems poised for just such flights of fancy. The table top is perched on a demountable steel frame embellished by winged supports—shapes that Starck says came to him in a dream. Starck's musings take a different turn in the

 $Richard\ III$  armchair, also designed for Mitterand's study. The fauteuil's grande-luxe front is betrayed by its cut-out backside, a more dramatic contrast in the original leather version shown here. Furthermore, Starck has infused his conceptual fantasies with strikingly straightforward pragmatisim. The easy-to-assemble Mac Gee bookshelf and stackable Starck chair, for example, exhibit a disarmingly simple industrial esthetic, while the Francesca Spanish chair reveals Starck's attempts to alleviate what he describes as the "humiliation" of folding furniture. Thus it seems that the press's current enfant terrible may actually be wise beyond his years. K. D. S. International Contract Furnishings, Inc., New York City. Circle 300 on reader service card

- 1. Mac Gee bookshelf.
- 2. Starck chair.
- 3. Richard III armchair, in leather.
- 4. Président M. table.
- 5. Francesca Spanish chair, folded.
- 6 Francesca Spanish chair



At last, the world's best-selling portable computer has a little competition.

It's 30% smaller

17% lighter

400% faster







# Introducing the remarkable new COMPAQ PORTABLE II



Now there's a portable personal computer so small, so light, and so fast it defines a new industry standard. From the same company that set the standard—COMPAQ.\*

The new advanced-technology COMPAQ PORTABLE II™ has all the advantages of the world's best-selling full-function portable—the original COMPAQ Portable—plus it's even more portable. And it's far more powerful than most desktop computers.

With its 80286 microprocessor, the COMPAQ PORTABLE II can run all the popular business software written for IBM\* Personal Computers. At speeds *three to five times faster* than the COMPAQ Portable, IBM PC/XT<sup>TM</sup>, and other compatibles.

# It's more computer in less space

Never before has a computer this small been capable of so much. Making the COMPAQ PORTABLE II 30% smaller and 17% lighter—with no reduction in monitor size and a big gain in functionality—was an engineering triumph. The result is a full-function, advanced-technology personal computer that's easy to take on business trips or carry from desk to desk.

# A computer for now and for the future

The COMPAQ PORTABLE II excels in compatibility. And because of its standard 360-Kbyte diskette drive format, your data diskettes will be fully interchangeable with other COMPAQ, IBM, and compatible personal computers.

Expandability? An optional 10-Megabyte fixed disk drive stores over 5000 pages of data. RAM expands to 2.1 Megabytes without an expansion slot, and with one expansion slot RAM can expand to 4.1 Megabytes.

Since interfaces for the most popular peripherals are already built in, the two expansion slots can be used for *connecting* your computer to others: add a modem, a networking board, or a board for communicating with your mainframe.

## No compromises

The COMPAQ PORTABLE II puts tremendous computing potential within the grasp of every computer user. It's backed by the service and the support of over 2900 Authorized COMPAQ Computer Dealers worldwide. Plus, it's made by the undisputed world leader in portable personal computers. And for that title, there's no competition.

For the name of the dealer nearest you, call toll-free 1-800-231-0900 and ask for Operator 17. In Canada, call (416) 449-8741. In Europe, telex 84117898630AB; 898630 COMPAO TTX D.

COMPAQ

# Our most portable portable is packed with advancements.



#### **SPECIFICATIONS**

Processor • 16-bit 80286; 6 or 8 MHz clock speed • Real-time clock

Software/Hardware • Runs the most popular software applications written for the IBM PC/XT<sup>TM</sup> and IBM PC-AT, and uses the most popular application products developed for IBM Personal Computers

Storage Devices • 360-Kbyte one-thirdheight diskette drive • 10-Megabyte half-height fixed disk drive

**Expansion Slots** • 2 available slots in all configurations

Memory • Up to 640 Kbytes of RAM on the main system board, expandable to 2.1 Megabytes without using an expansion slot. Maximum system memory of 4.1 Megabytes using only one expansion slot

Interfaces • RGB color monitor, RF

modulator, composite video, parallel printer, and asynchronous communications interfaces

**Keyboard** • Modified IBM PC-AT layout (84-key)

**Display** • 9-inch diagonal green monochrome dual-mode monitor • High-resolution text and graphics

Physical Specifications • 17.7"W × 7.5"H × 13.9"D • 45cm × 19cm × 35cm Options • MS-DOS\*/BASIC version 3.1 diskettes and reference guide

• 512/1536-Kbyte system memory board • 512/2048-Kbyte memory expansion board • 512-Kbyte memory upgrade kit • Automatic power switching board (110 to 220 volts)

• 10-Megabyte fixed disk drive

• 360-Kbyte diskette drive • Carrying case • Technical Reference Guide (available Q2 1986)

#### CONFIGURATIONS

Model 1 • 256 Kbytes of RAM • One 360-Kbyte diskette drive • Two expansion slots available • 23.6 lbs./10.7kg
Model 2 • 256 Kbytes of RAM • Two 360-Kbyte diskette drives • Two expansion slots available • 25.6 lbs./11.6kg
Model 3 • 640 Kbytes of RAM • One 360-Kbyte diskette drive • One 10-Megabyte fixed disk drive • Two expansion slots available • 26.2 lbs./11.8kg

IBM\* is a registered trademark; IBM PC-ATTM and IBM PC/ $XT^{TM}$  are trademarks of International Business Machines Corporation.

MS-DOS\* is a registered trademark of Microsoft Corporation.


©1986 COMPAQ Computer Corporation. All rights reserved.


COMPAQ


It simply works better.

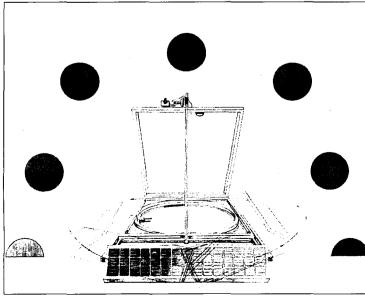
PORTABLE **II** 

## New products continued









Daylight savings The So-Luminaire daylighting system is designed to collect the sun's rays and distribute them throughout the interior of a one-story building. The system consists of a sun-tracking mirror activated by a sun-songing infrared activated by a sun-sensing infrared photodiode, two fractional horsepower motors, a master photovoltaic cell, and a skylight photovoltaic cell, and a skylight assembly with a light well and interior diffusion lens. Said to transmit approximately three times more light than a conventional skylight, the *So-Luminaire* is intended to reduce the cost of artificial daytime lighting. The system is also designed to prevent system is also designed to prevent heat loss on winter nights. After the sun sets, a mirror closes over the roof lens, and the unit is positioned eastward for the next morning's sunrise. The radiant heat that has been absorbed by the exterior

surfaces during the day is gradually released into the building during the night. Conversely, when the sun is high during the summer, about 15 percent of the system's mirror is in the shade, thus reducing the amount of radiant heat gain. A special sensing device will special sensing device will automatically close the unit during high winds. The system comes fully assembled, and it can be mounted on flat, sloping, or shallow pitched roofs. So-Luminaire Systems Corp., San Diego, Calif.

Circle 301 on reader service card

# SOLU ION STAINLESS MATERIAI



The design called for reflective bands of steel. They had to

resist waves or ripples, and roll to a neat and clean joint.
The solution was Steel-O-Bond material.
Appearance: Stainless Steel-O-Bond material is made of two sheets of number four finish stainless steel and a thermoplastic core. Like its companion product Alucobond® material, it is non-corrective. it is non-corrosive.

Flatness: Steel-O-Bond material does not oil-can. It remains visually flat with virtually no substructure support.

principals of The Palmer Group Ltd. and Phillips & Company.

ARCHITECT, ENGINEER, and CONTRACTOR: The Haskell Company.

DISTRIBUTOR/FABRICATOR: Whelan Manufacturing, West Trenton, NJ.

Joining: Panels can be attached with a continuous edge

Joining: Panels can be attached with a continuous edge grip system for a perfectly smooth and flush joint.

More information: Steel-O-Bond material is available from Consolidated Aluminum, a leading developer and producer of composite materials for specific needs. For technical data and specifications, see our catalog in Sweet's General Building File, section 7.5/Alu. (In Canadian Sweet's, section 7pre/Al.)

Consolidated Aluminum, Composite Materials Division, 11960 Westline Industrial Drive, St. Louis, Missouri 63146. Phone (314) 851-2346.

Steel-O-Bond is a registered trademark of Consolidated Aluminum for its composite material.

for its composite material.



Composite Materials Specialists



Masonry bonding

Masonry bonding, exterior insulation, and finish products are featured in a 12-page color brochure. The literature describes the composition, advantages, and applications of each product. Cutaway diagrams depict construction details. Finish colors and textures are also shown. W. R. Bonsal Co., Charlotte, N. C. Circle 400 on reader service card



Chairs

An 18-page, fold-out color brochure depicts 18 upholstered office chairs from the manufacturer's Express Seating 5-week shipment program. The seat coverings, available in plush, worsted, and textured wool and calfskin, are shown in a variety of colors. Helikon Furniture Co., Inc., Taftville, Conn. Circle 406 on reader service card



Insulating glass
An 8-page brochure describes the manufacturer's window and insulating glass products. The literature features glass equipped with Heat Mirror 66, which reflects heat but not light and is said to have an R-value of up to 4.5. Southwall Technologies, Palo Alto, Calif. Circle 401 on reader service card




Fabric wallcovering

A 4-page folder contains 20 swatches of fabric covering for the manufacturer's line of prefinished gypsum wall panels. Colors include pearl white, rose ash, paprika, and pepper. The literature also reviews panel construction, application and technical data, and maintenance information. Gold Bond Building Products, Charlotte, N. C. Circle 407 on reader service card



Window shades

A 12-page color brochure features the manufacturer's window-shading systems designed for commercial and residential applications. The literature reviews manual and motorized methods of operation, and describes a variety of available fabrics. Castec, Inc., International, North Hollywood, Calif. Circle 402 on reader service card



Elevators


A 12-page booklet gives an overview of the manufacturer's elevator systems and related products, including microprocessor traffic-control technology.

Diagrams show elevators in plan and section, and accompanying charts list hoistway dimensions, capacities, and speeds. Armor Elevator Co., Inc., Louisville, Ky. Circle 408 on reader service card



Windows and doors

Wood and wood-clad, double-hung casement and awning windows, and swinging and sliding patio doors are featured in a 16-page color catalog. Photographs show a range of door and window styles and a variety of frame sections. Malta, Div. of Philips Industries, Inc., Malta, Ohio. Circle 403 on reader service card



Ceramic tile

A 48-page color catalog depicts the manufacturer's glazed, ceramic mosaic, quarry, and specialty tile. The literature gives the characteristics and dimensions of each line and shows available colors. A section details the tiles' heat-storage properties. American Olean Tile, Div. of American Gypsum Co., Lansdale, Pa. Circle 409 on reader service card



Track lighting

A 48-page color catalog illustrates the manufacturer's line of track lights and compatible connectors and mountings. Sectional drawings of each lamp style include dimensions, and charts list such accessories as barn doors, louvers, and filters. Juno Lighting, Inc., Des Plaines, Ill. Circle 404 on reader service card



Boilers

An 8-page color brochure describes multiple gas-fired hot-water boilers. Diagrams depict piping systems, and charts list technical data. The literature also reviews a design engineering manual that contains templates for boiler system design. Weil-McLain Multiple Boiler Systems, Div. of Marley Co., Michigan City, Ind. Circle 410 on reader service card



Technical lighting

A 24-page guide to cost- and energyefficient lighting for industrial plants discusses such subjects as lighting and productivity; light quality, quantity, and color; and how to choose the appropriate lamp and luminaire. Each section contains technical data. General Electric Co., Cleveland. Circle 405 on reader service card



Office furniture

Panel-hung and freestanding modular office systems are described in a 32-page color catalog. Photographs show panels, work surfaces, and lateral cases.
Lighting, wiring, and data/ telecommunication cabling capabilities are also detailed. Steelcase, Inc., Grand Rapids, Mich. Circle 411 on reader service card



Circle 79 on inquiry card





A 12-page color brochure features the manufacturer's built-up roofing products and single-ply roofing membranes for commercial applications. Photographs illustrate the manufacturing and installation processes. A variety of examples is included in the literature. Evanite Permaglas, Inc., Corvallis, Ore. Circle 412 on reader service card



Floor coatings Chemglaze Z-Line and A-Line polyurethane coatings for concrete floors are featured in a 6-page brochure. The literature explains surface preparation and coating procedures for new and old uncoated and previously coated concrete and lists recommended thinners, catalysts, and clean-up products. Lord Corp., Erie, Pa. Circle 418 on reader service card



Lamps

Incandescent, halogen, and fluorescent lamps for commercial and residential use are featured in a 50-page color catalog. Seven styles are shown, including hanging, table, floor, and task lamps; wall swingers; torchères; and sconces. Dimensioned diagrams of each model are included. Nessen Lamps, Inc., Bronx, N. Y. Circle 413 on reader service card



Light panels

Floor and deck panels composed of concrete grids with 6-in. by 6-in. glass inserts are described in a 4page color brochure. The panels, which are precast and come preglazed, are shown with concrete. wood, and terrazzo finishes. Construction details and specifications are also given. Circle Redmont, Wallingford, Conn. Circle 419 on reader service card



Bathrooms

Bathroom fixtures and storage units in 11 different styles are depicted in a 28-page color booklet. The components are available in lacqueur, wood, and laminate with wood trim. The literature also shows coordinated accessories such as soap dishes and towel racks. Poggenpohl USA Corp., Allendale, N. J. Circle 414 on reader service card




Floor covering A 16-page color brochure features stair and floor coverings. The literature describes and gives specifications for marbleized or plain rubber stair tread and landing tiles, vinyl stair treads, fluff cord tiles, riser materials, and corner guards. Adhesives are recommended. The R. C. Musson Rubber Co., Akron, Ohio. Circle 420 on reader service card




Fiber insulation

A 20-page color booklet describes Kaowool, an asbestos-free ceramic insulation that can be installed in bale or blanket form, molded into rigid shapes, stamped into gaskets, blended with liquid binders, and woven into rope and cloth. Charts detail the product's physical and chemical properties. Babcock & Wilcox Co., Augusta, Ga. Circle 415 on reader service card



Prefabricated panels

The features of Ballywall prefabricated, insulated exterior panels are reviewed in an 8-page color brochure. The panels, which have metal, plywood, or aggregate exterior skins, are joined by means of a patented locking system that is shown in the literature. Bally Engineered Structures, Inc., Div. of Allegheny International, Bally, Pa. Circle 421 on reader service card



Single-ply roofing

An 8-page color brochure features the manufacturer's single-ply roofing and waterproofing membranes. Photographs and diagrams show three installation methods: loosely laid with ballast; fully adhered, for steep roofs; and mechanically fastened, for light structures subject to wind. Sarnafil, Inc., Čanton, Mass. Circle 416 on reader service card



Office furniture


A 14-page illustrated color catalog features office, lounge, and computer-support furniture. The products are available in a variety of modern and traditional styles and in a range of finishes, including oak, walnut, and mahogany veneers and solids. Alma Desk Co., High Point, N. C. Circle 422 on reader service card



Blinds

A 14-panel fold-out color card contains 137 swatches in matte and metallic finishes for the manufacturer's Bali line of miniblinds. Photographs show a variety of residential applications.

Measuring and ordering instructions are included in the literature. Marathon Carey-McFall Co., Montgomery, Pa. Circle 417 on reader service card.



Shades

Duette pleated fabric shades, which have a white exterior face and an inner face that can be specified in a variety of colors, are featured in a 12-page color brochure. Photographs show the shades in standard and custom shapes and in a variety of residential applications. Hunter-Douglas, Inc., Maywood, N. J. Circle 423 on reader service card



## 128 MILLION SQ. FT. OF BRAI ROLLED OUT ACROSS AMERICA IN 1985

U.S. Intec is the world's largest producer of A.P.P. modified bitumen, used to manufacture our Brai single-ply roofing systems. And Brai is being used more everyday.

There are loads of reasons for Brai's acceptance, from its extraordinary heat resistance and low-temperature flexibility, to the exceptional warranties and ease of application and inspection. But what's made us the tops is Brai's performance.

Our roofing systems have proven they can stand up to virtually all climates and the most difficult design projects. Brai is a clean, costeffective choice.


Brai has passed the tests of time and the demands of the most demanding architects, contractors and building owners. Our company and our product are on a roll and here to stay.





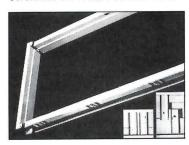
Glazing panels

Vision Control glazing units feature extruded aluminum louvers mounted inside hermetically sealed double glazing. This design is said to create a noise barrier 140 percent more effective than conventional air-spaced glass panels, and is also said to offer low-maintenance operation. Panels are available in a variety of colors and finishes. ACA Products, Inc., Swampscott, Mass. Circle 302 on reader service card



Downlighting fixtures

The manufacturer's high-intensity discharge, recessed downlighting fixtures are available with mercury, metal halide, or high-pressure sodium lamps. In addition, wall washer and ellipsoidal downlights are available in a range of apertures, lens styles, and optical designs. The units are UL listed and suitable for damp locations. Halo Lighting, Elk Grove Village, Ill. Circle 303 on reader service card




Expandable door frame

A one-piece expandable door frame has a sliding mechanism that allows the frame to be widened or contracted to match the required wall width. The galvanized steel frame can be used with walls 4 5/8 in. to 7 5/8 in. thick, is adaptable to masonry construction, and carries a 90-minute B-label fire rating. Therma-Tru Corp., Toledo, Ohio. Circle 304 on reader service card



Floor coverings

Cork-o-Plast and Wood-o-Cork floor coverings have a 20-mm-thick vinyl surface guaranteed for 10 years against wear. The floor coverings are available in planks or 1/8-in.-thick tiles with a ribbed vinyl backing. Cork-o-Plast comes in 20 patterns, and Wood-o-Cork is available in teak, cherry, mahogany, and red and white oak. Expanko Cork Co., Inc., West Chester, Pa. Circle 305 on reader service card



#### Bathtub

The manufacturer's Europa tub, which features handgrips and an optional whirlpool system, is available in both 5- and 6-ft models. The tub comes in 11 colors with matte and gloss finishes, and the fittings are available in white, chrome, gold, antique brass, brushed chrome, and pewter finishes. Villeroy & Boch, Inc., Pine Brook, N. J.

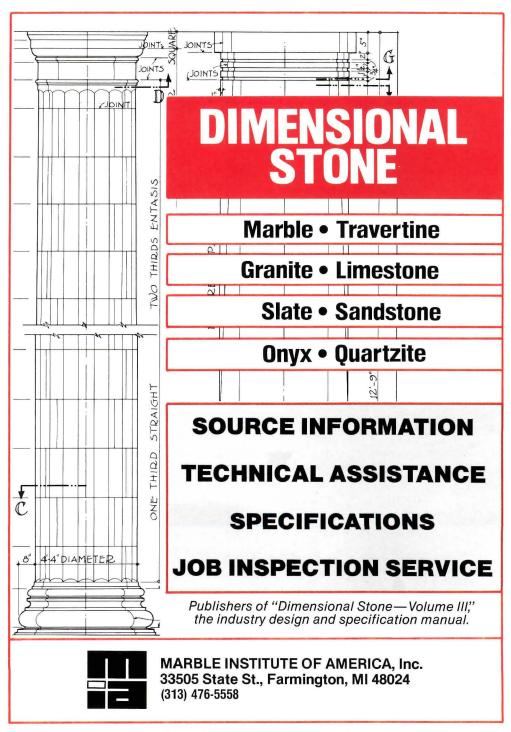
Circle 306 on reader service card





#### **CRT** turntable

The manufacturer's ergonomically designed CRT Multi-Mode Turntable can be adjusted in three ways: the turntable can be tilted up to 22 deg to minimize glare, moved forward or backward up to 4 in., and rotated 360 deg so the unit can be shared. Marvel Metal Products Co., Chicago.

Circle 307 on reader service card Continued on page 165







ater adds immeasurable value to an environment. A source of powerful fascination or peaceful inspiration, its vital presence transforms the ordinary into the extraordinary. Its sight and sound invite people to gather, relax and enjoy.

What makes fountains and waterscapes even more attractive investments is the exclusive WaterWorks® series of fountain systems from Imperial Bronzelite. These state-of-the-art modular systems are available with a direct-burial enclosure or skid-mounted for easy equipment room installation. Each one is custom-tailored, pre-engineered, pre-assembled and pre-tested to virtually eliminate design, installation and maintenance problems for high performing, economical water features of any type and size.

Before you begin your next project, invest a few moments to call or write for our new *Architectural Fountain Systems Catalog*, Bulletin 8005. It will be time well spent.

Imperial
Bronzelite

a GENLYTE company

Architectural Fountains and Lighting

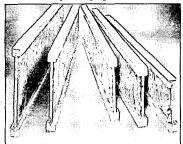
San Marcos, Texas 78667

(512) 392-8957

P.O. Box 606


Two of the unique effects at the Imperial Bronzelite WaterWorks® installation at Home Savings of America Headquarters in Irwindale, California. Landscape Architects: Fong and Associates (Costa Mesa, California)

Circle 82 on inquiry card



The GNW Metal Web Truss System made from galvanized 20-gauge steel is lightweight and stackable due to an inverted rib design. The system is available in four sizes for truss depths of 9 1/4 in., 11 1/4 in., 14 1/4 in., and 15 3/4 in., and its patented tooth design is said to grip instantly when pressed into wood chords. Gang-Nail Systems, Inc., Miami.

Circle 308 on reader service card



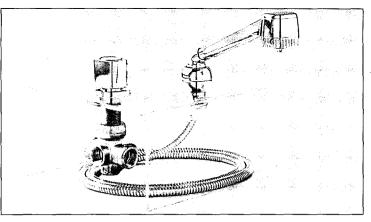
Swinging chair The manufacturer's Swinger chair/ chaise longue swings 90 deg from an upright position and can be locked into position at any point in between. The chair features a onepiece leather cushion and comes in beech with any of five wood stain finishes, polished chrome-plated steel, or high-gloss black polyester-coated steel. Plycraft, Inc.,

Lawrence, Mass. Circle 309 on reader service card




Worksurfaces

The manufacturer's Conference II worksurfaces are available in "P" or "D" shapes. The "P"-shaped surface comes in three sizes and the "D"-shaped in five. Both shapes are available in laminate surfaces with vinyl edging or wood veneer with lumberband edges. The column base can be adjusted from a 26-in. typing height to a 30-in. work height. Westinghouse Furniture Systems, Grand Rapids, Mich. Circle 310 on reader service card



Shower system A deck-mounted shower system features a concealed hose, a fiveport diverter with 3/4-in. inlets for hot and cold water, a 3/4-in. outlet to the tub spout, and two 1/2-in.

outlets for shower installation. The system is available with a variety of handsets and in a selection of finishes. Ondine, Div. of Interbath, Inc., City of Industry, Calif. Circle 311 on reader service card



Wool broadloom Tisca semiworsted wool carpeting made by a one-step double shearing process has a 59-ounce pile and 9/64-in. gauge. The carpeting features *Tex-Bac* latex and cotton backing said to be pull-resistant, and is available in 19 colors for both residential and commercial use. Merida Meridian, Syracuse, N. Y. Circle 312 on reader service card Continued on page 167

## FOUR REASONS STONECAST EXTERIOR PANELS ARE MORE THAN THE SUM OF THEIR PARTS

Stone and wood have their place. But together they reach new levels of excellence. Stonecast exterior panels combine the beauty of stone with the muscle of APA plywood. Here's why they're ideal for new construction or renovation in wood or metal-frame buildings.

1. They're durable. Stonecast panels have 25 years of field use. Factory assembled, with stone and wood permanently bonded by a special industrial epoxy, they're warranted for 15 years.

2. They're easy to install. Stonecast panels can be nailed or screwed in place. Standard 4' x 8', -10' and -12' sizes are easily fieldcut to fit, or may be ordered factory

3. They're attractive. Textures and colors range from earthtone beach pebbles to grey granite aggregate. Make joints blend or feature them with contrasting moldings and battens. Colored nails and screws keep fasteners hidden.

4. They're economical. Stonecast exterior panels promote savings for the life of your building through low initial cost, simple installation and a long, low-maintenance life. Stonecast Fire-Rated and Granex integral aggregate panels are also available.

Ask for samples and literature from Sanspray Corp., 630 Martin Avenue, Santa Clara, CA 95050. Phone (408) 727-3292 or (800) 538-6882.



# GLASWELD




## FASCIA SYSTEMS

Glasweld Fascia Systems are designed to offer the aesthetic and performance characteristics demanded in contemporary shopping center architecture. These systems are engineered for rapid installation and low maintenance. If Glasweld, an opaque non-asbestos fiber reinforced cement panel, is available in a spectrum of permanent architectural colors. Glasweld provides flatness and color consistency not found in any other architectural panel. Best of all, both Glasweld and Glasweld Fascia Systems are economical. A network of distributors, supported by Eternit's Engineering Group, is dedicated to assisting the designer with system selection, detailing, budget pricing and specification. For more information call 800-233-3155.




SANCTUARY SHOPPING CENTRE, BOCA RATON, FLORIDA. ARCHITECT: ALLEN DAVIS, DEERFIELD, FLORIDA




### Slide dimmers

Preset n-Touch slide dimmers for residential and light commercial applications are available in 600, 1000, 1500, and 2000 watt versions. The dimmers feature a vertical slide intensity control and a silent on/off control, have a UL listing through 1000 watts, and can be installed in a single-gang backbox. Prescolite Controls, Carrollton, Tex. Circle 313 on reader service card



### Water cooler

A barrier-free water cooler, made of heavy-gauge stainless steel, features a one-piece shielded antisquirt bubbler and self-closing pushbutton valve for water control. The polished chrome pushbutton is located in the front of the unit, making it easily accessible for handicapped users. The cooler is available with a satin or Sienna Bronze finish. Haws Drinking Faucet Co., Berkeley, Calif. Circle 314 on reader service card



### Pushbar device

Futurabar heavy-duty pushbar exit device, constructed of extruded aluminum with steel channel reinforcements, is available in 36-and 48-in. widths. The pushbars come in a variety of finishes and configurations for rim, vertical rod, and narrow stile applications. Trim accessories including levers, knobs, and escutcheons are also available. Corbin, Div. of Emhart Hardware Group, Berlin, Conn.

Circle 315 on reader service card Continued on page 169

# Rauland the better choice in communications systems

Rauland  $TELECENTER^{ ext{@}}$  better for schools

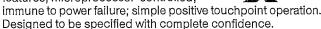
 $extit{TELECENTER}^{ ext{ iny}}$  Provides multi-link  $extit{internal}$ communications between administrators and between administrators and classrooms, plus full interconnect to outside lines. Features: Conference call capability, instant schoolwide or "zone" paging, call display in order received, with priority for emergency calls. Includes a wealth of user-programmable features; simple touchpoint operation; fully expandable to meet growing needs. Unmatched for administrative communications management.

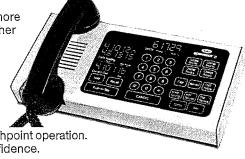


 ${\it TELECENTER}^{\it B} 5000$  This very affordable microprocessor-controlled system provides instant 2-way conversation between the Control Center Station and up to 48 classrooms. Userprogrammable features: room numbering, architectural or otherwise; "zone" or area assignment; distribution of optional program sources (cassette, phono, radio); built-in program clock to distribute class change signals. Simple touchpoint operation: classroom privacy; immunity to power failure-all at remarkable low cost.

# RESPONDER® better for health care

 $\pmb{RESPONDER}^{\texttt{®}}\,\, \underline{\mathbb{II}}\,\, \text{Selected by more}$ hospitals nationwide since 1982, than any other nurse call system. Offers 24 exclusive new features, including "hold" and "recall" capability, one-button automatic staff search, independent utility display, automatic staff "follow" in code blue, 14 priority levels; includes a host of user-programmable features; microprocessor-controlled;





**ESPONDER**® Designed for smaller hospitals
System 3000 and nursing homes, to combine reliable, versatile communications with unmatched economy. Microprocessor design features user-programmable room numbering, room priority status, paging by specific "zone" or facility-wide. Includes staff "follow"; 7 levels of call priority; call display in order received, with priority for emergency calls; immunity to power failure, night service from a single floor control station. Maximum efficiency with economy.

AT YOUR COMMAND: One of our nationwide network of Authorized Rauland Communications Specialists with system design expertise and full installation and service facilities is available to you for consultation and demonstration without obligation. For full details about the systems and your nearest Rauland Specialist, write or call today, or use the reader service card.



### **RAULAND-BORG CORPORATION**

3535 W. Addison St., Chicago, III. 60618 • 1-312-267-1300 In Canada: Rauland-Borg Corporation (Canada) Inc. • 6535 Millereek Dr., Unit 5, Mississauga, Ont., Can. L5N 2M2



# Few things from the sixties have worn as well as **KYNAR** 500°-based architectural coatings.

Introduced in the mid-sixties as "a premier long-life coating system," KYNAR 500 has proven to be exactly that. Architectural coatings based on KYNAR 500 resins still retain their original color and beauty on curtain wall, fascia, and other exterior components in monumental structures around the world.

For twenty years now, buildings protected with KYNAR 500-based finishes have withstood the test of time. And weather. And solar radiation. And chemical attack from pollution. Few things from the sixties

have worn as well as KYNAR 500.

Coinciding with our 20th Anniversary celebration is the opening of a new plant in Thorofare,

New Jersey, which will double our capacity

New Jersey, which will double our capacity to produce KYNAR 500 grade resin, now and in the years ahead.

Our special thanks to the thousands of companies that have helped us grow during our *first* twenty years.

In performance, in enduring beauty, KYNAR 500 truly is "the fluoroplastic that's tough"—to beat!



# Design tools that keep pace with your imagination.

I magine what would happen if a company  $oldsymbol{1}$  were to look at the advancements in microcomputer technology with a vision toward the future of architecture. What if this company were to see a new generation of design and production tools that would help architects coordinate the many critical decisions each building design requires.

Imagine a company dedicated to the development of these tools for the progressive architectural office; a company which understands the design process from the simplicity of a good parti to the complexity of accurate contract documentation.

Imagine a company with a commitment to the introduction of a series of integrated programs which would help revolutionize the way architects design our environment. The company would grow with your firm, serving your needs now and in the future.

Imagine that this company's first CAD product was so advanced and so simple to use, that it set new standards for the industry.

There is such a company with integrated software products and a vision for the future.

Its name is MICROTECTURE.

Just imagine that.

For the name of the MICROTECTURE dealer nearest you, please call or write:


MICROTECTURE 218 West Main Street Charlottesville, Virginia 22901 (804) 295-2600

Dealer inquiries welcome.

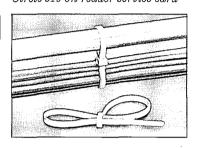


Circle 87 on inquiry card


Continued from page 167



Expanding foam sealant Will-Seal 150, a precompressed, chemically resistant foam sealant is available in either self-adhesive rolls or sticks. Designed specifically for vertical construction joint applications, the sealant is said to be vandal-resistant and unaffected by repeated cycles of expansion and compression. Will-Seal Construction Foams, Troy, Mich. Circle 316 on reader service card



Cable ties Double loop, lashing-style cable ties, designed to provide 50 lbs of protection, are available in 1.1/4-, 3-, and 4-in. lengths. One tie gathers material into a bundle while the other loop secures it to a pipe or second grouping. The ties are available in white, black, and ultraviolet-resistant materials. Heyco Molded Products, Inc., Kenilworth, N. J. Circle 317 on reader service card




Coffee table The Odyssey 1 coffee table features two horizontal stainless steel X's attached by four vertical bars, a 16 1/2-in. base, and a 3/4-in.-thick glass top with polished edges. The top is available as a 24-, 30-, or 36-in. square, or a 30- or 36-in. circle. The base comes in 125 matte or highgloss colors. Scope Furniture, Ltd., New York City.

Circle 318 on reader service card Continued on page 171

# McGraw-Hill **Bookstore**

Here is the first book to explore this new area of architecture



-Building Design to Accommodate Recent Technological Advances

## INTELLIGENT BUILDINGS

Strategies for Technology and Architecture

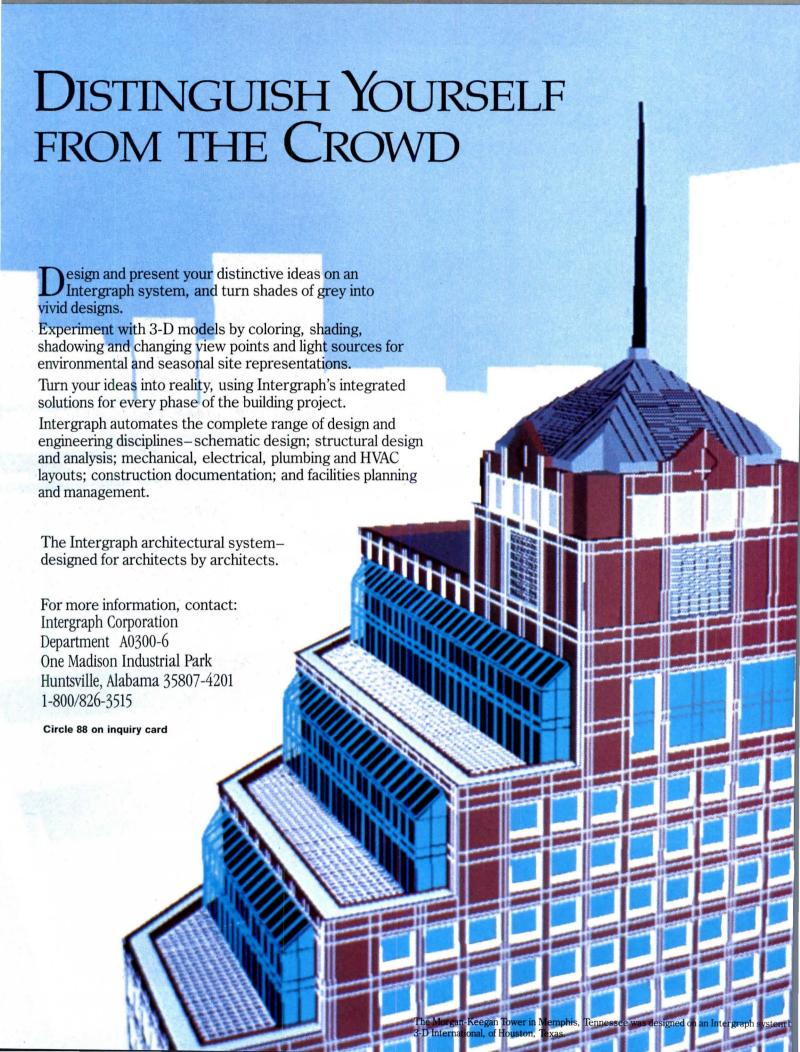
Multi-tenant buildings built so that tenants share costs of high-tech systems through a centrally managed information system. The benefits and technologies of these intelligent buildings include:

- local area networks (LAN)
- PBX networking
- systems integration/ interconnection
- shared-tenant telecommunications

Intelligent Buildings is essential for those developers, architects and tenants who are looking to opportunities in the next decades.

Contents: Defining an Intelligent Building
• The Issues • The Anatomy of an
Intelligent Building • IBIS Integration • Information Technologies • Implementa-tion • Environmental Requirements • IBIS Reference Section • IBIS Glossary 250 pp. \$29.95

!
McGraw-Hill Bookstore 1221 Ave. of the Americas New York, New York 10020
Please send me copies of Intelligent Buildings @ \$29.95 each.
Check, money order, or credit card:
Visa MasterCard Amer. Express
Account NoExpires
Name
Address
City State Zip Add applicable sales tax, plus \$2.50 for postage and handling.





Circle 89 on inquiry card



Low pressure blowers

The manufacturer's line of low pressure blowers consists of 18 models designed to accommodate exhaust applications with moderately corrosive vapors. The blowers feature steel housing and impellers with phenolic plastic coating, gravity belt tighteners, and adjustable sheaths to allow finetuning at installation. Labconco, Kansas City, Mo. Circle 319 on reader service card

Ceiling finish

A cold-mix decorative finish for ceilings and walls can be applied to plasterboard, existing plaster, and concrete using stipple brushes, combs, and other tools. The mix is said to stay workable for hours without heating water on site. Wondertex, Ltd., West Sussex, England.

Circle 320 on reader service card



#### Windows

The manufacturer's Perma-Shield circle top windows are designed to complement casement, double hung, and awning windows of various widths. The units are available in white or Terratone and can be ordered with optional vinyl grilles, colonial casing for double-hung units, and ranch casing for casement windows. Andersen Corp., Bayport, Minn.

Circle 321 on reader service card

that the complete series is built to withstand the rigors of commercial use. Kroin Sanitary Fittings: for those who Most important, everyone should know available in 10 bright epoxy colors, Plus, the complete collection is Circle 8 on information card. polished brass or chrome. know the best. specially designed handicap handle and What a lot of people ought to know is that Kroin offers an entire system of counter and wall-mounted fixtures for ntegral pop-up as well as a unique Most don't know that it accepts a everything from temperature, to he kitchen, lavatory and bath. selection of valves to control volume to flow duration. A lot of people don't recognize this lavatory faucet designed by Danish architect Arne Jacobsen Kroin Incorporated © 1985, Kroin Incorporated



# NO MATTER WHAT YOUR ROOFING BUDGET, WE'VE GOT YOUR NUMBER.

The right roof at the right price is easy to find when you come to the experts— Owens-Corning.

With three membranes and three types of insulation to choose from, you can simply custom-design the roof that's best suited to your project.

### THREE OUTSTANDING MEMBRANES

Choose DERBIGUM® roof membrane for the performance of a 3-ply roof in a single layer. A proven success in Europe and the U.S. for 17 years, it's the largest selling modified bitumen membrane on the market. Excellent for all roof types—dome, barrel, peaked or flat.

PERMA PLY®-IV roofing felt gives you quality plus economy in a built-up roof. It meets or exceeds every industry standard. At a competitive price. And PERMA PLY-R® roofing felt delivers a premium built-up roof of exceptional strength. You can count on its continuous strand construction for long lasting high performance. The proof? Over 6 billion square feet successfully installed since 1964.

### THREE EFFECTIVE INSULATORS

You've picked the right membrane. Now mix 'n match with a quality insulation at the right price.

You can't beat FIBERGLAS® roof insulation for a truly superior roof. Available in a range of thicknesses and R values, it's the standard of excellence in the industry. It conserves energy. Helps reduce operating costs. And can save on initial

equipment costs as well.

Choose OCFOAM™ roof insulation for exceptional resilience and dimensional stability. You'll find it in a full range of thermal values. At a price that's reasonable.

And if you want an inexpensive roof insulation that's also versatile, you can't do better than Owens-Corning WOOD FIBER. For roof leveling, reroofing and recovering, it's simply the finest wood fiber insulation you can buy.

Of course, we back all our roofs with the best warranties and guarantees in the business. So if you're in the market for roofing, contact Owens-Corning. Where finding the perfect roof for your needs and budget is as easy as 1, 2, 3.

Call your Owens-Corning sales representative. Or write B.Z.S. Meeks, Owens-Corning Fiberglas Corporation, Fiberglas Tower, Toledo, Ohio 43659.





© O.C.F. Corp. 1985

# MAKING COLOR LOOK



### BETTER BY DEGREES.

The General Electric Specification Series fluorescent lamps have been carefully engineered to enhance color rendition without sacrificing energy efficiency.

Compared with standard fluorescent tubes, their good color quality will make people look better, merchandise more appealing, and your business environment more attractive in general. And with Watt-Miser, Maxi-Miser and Optimiser SP lamps to choose from, you're assured of excellent operating efficiency as well as superior lighting quality.

The GE Specification Series fluorescents also come in a wide range of sizes, wattages and color temperatures. So you can select precisely the right amount and color of light for the job at hand.

The SP30 produces a warmer color temperature of 3000K that enhances yellows and reds. The SP41 provides cooler light of 4100K that emphasizes blues and greens. While the SP35, at 3500K, is best suited for areas where a broad spectrum is present.

To see the degree of difference with your own eyes, contact your local GE Lamp Distributor for a demonstration in living color. Or call GE toll-free 800-626-2001, ext. 550.

We bring good things to life.



# STOP SETTLING FOR AND BEAUTY OF ALL

What windows should you specify for a commercial project?

For years the standard answer to that standard question was standard aluminum. Aluminum windows offered the best combination of performance characteristics. Never mind that they left something to be desired in terms of insulation and beauty.

Now you have a beautiful and efficient alternative. Marvin Magnums. Wood windows that shatter commercial standards.

ENGINEERED TO OPEN THE MIND.

Where could you use a

commercial wood window?
Practically anywhere you might use an aluminum window.
High rise, low rise, hospitals, schools, renovation projects or new construction. The only limitation is your imagination.

Because these commercial wood windows perform.
Beautifully. Tests on a 48" x 64"
Marvin Magnum Tilt-Turn yielded these numbers:
Air infiltration: .01 cfm @ 25 mph. .02 cfm @ 50 mph.
Wind loads: 200 mph positive pressure. 256 mph negative


pressure.

Water infiltration: 0 @ 66 mph. R values: as high as 4.55. U values: as low as .22.

MARVIN MAGNUMS PERFORM BECAUSE MARVIN PEOPLE PERFORM

Those test results didn't happer by accident. They came about because Marvin people put all their pride and skill into every Marvin Magnum we make.

We don't warehouse an inventory of standard sizes. We make every window to order. Only the most precise hardwar will do. And we specialize



# THE WARMTH AINUM.

extras such as weatherripping that's welded at all ur corners for the tightest ssible seal.

Marvin people are with you ery step of the way. From ir design service up front to ir field representatives, each us is dedicated to making ese windows the best choice u could possibly make.

### ERYTHING IS OPTIONAL. JALITY IS STANDARD.

arvin Magnums come in variety of styles.

Our Tilt-Turns swing into the om for cleaning or tilt in for ntilation. Choose the simple, egant lines of our basic It-Turn or consider a Round p or simulated double hung. or maintenance, there's a ationary unit with a system



of keyed locks. You can also specify the tilt-only hopper or an authentic double hung with sash that tilts into the room for washing.

Glazing options include 1/8" insulating, 1" insulating, solar bronze, solar gray, solar cool, Low-E or Low-E with Argon. For easy maintenance, most Magnums are available in medium bronze aluminum cladding or Polycron finishes. Even if you should want

Circle 92 on inquiry card

to investigate your options, we'll gladly work with you.

### YOUR TELEPHONE CALL WILL BE WARMLY RECEIVED.

We want to tell you much more about the Marvin Magnum series. Please call toll-free at 1-800-328-0268 (in Minnesota 1-612-854-1464). Or write Marvin Magnum Windows, 8043 24th Avenue South, Minneapolis, Minnesota 55420.

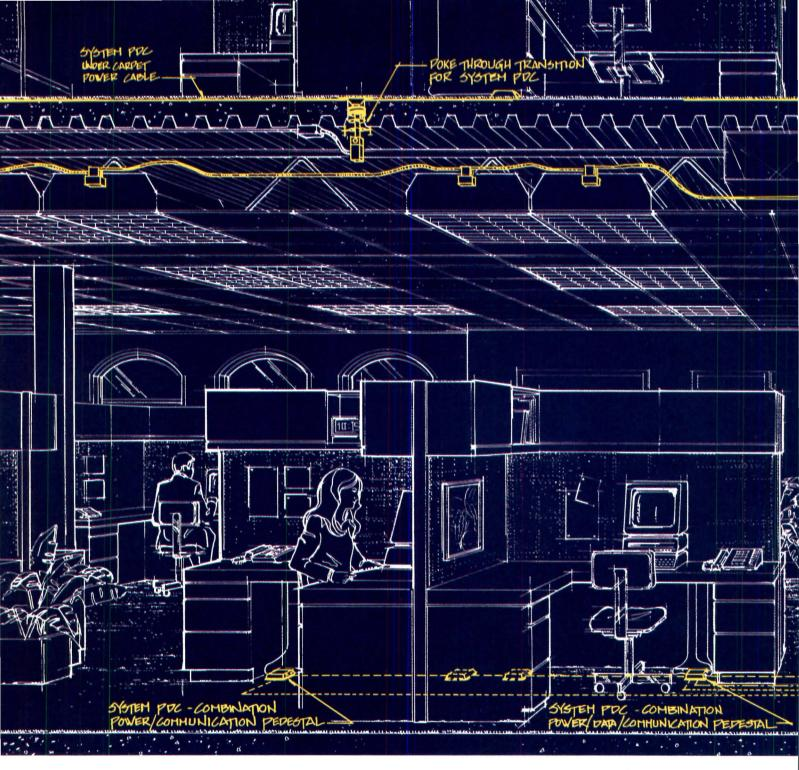
We'll show you how the future looks better through a warm, beautiful Marvin Magnum.

# MARVIN

**ENGINEERED TO** OPEN THE MIND.







### Why the power in wiring devices is als

Hubbell has long been known as the power in wiring devices. From our Switches, Wall Plates and Receptacles to our Twist-Lock® and Straight Blade Plugs and Connectors.

But Hubbell is more than your best source for quality and breadth of line in wiring devices.

We're also the source of a complete line of wiring systems. Including our Power Poles, Floor Boxes, Fire-Rated Poke Throughs and Flexible Wiring.

Not to mention our unique System PDC™. whose state-of-the-art transition device makes it the most flexible. compatible undercarpet wiring system ever made.

### We've got everything you need to choose the right wiring system combinations.

Hubbell's System PDC and Hubbell's Flexible Wiring are both complete systems in and of themselves—and designed to interface with other Hubbell products.

For example Hubbell Power Poles, Fire-Rated Poke Throughs and Floor Boxes all work with System PDC, whose revolutionary transition fitting, called the "Intrafacer", makes it the only undercarpet system on the market with this integrating capability.

Similarly, Hubbell's Flexible Wiring is designed to power Hubbell Fire-Rated Poke Throughs, Power Poles, and System

PDC. As well as our wall-mounted switch and receptacles.

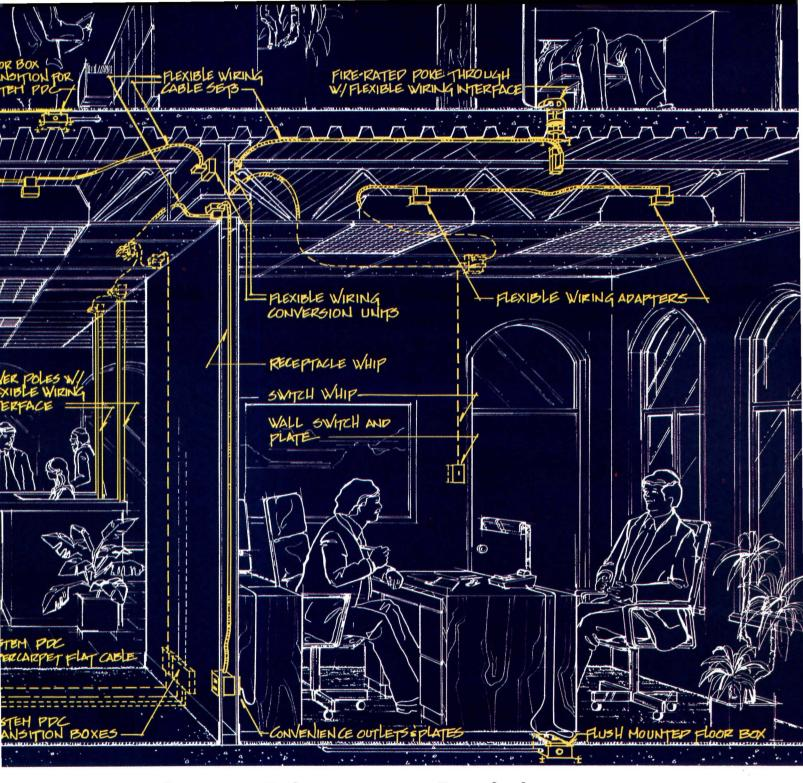
### Nothing beats Hubbell compatibility.

In addition to combining with our own systems, Hubbell products are de signed to be compatible with other wiring systems.

Like our Flexible Wiring feeding to and partitions, or raised access floor systems.

Or Hubbell Lo-Con® service fittings terfacing with floor duct, or cellular d

Whatever your wiring challenge, Hul has the wiring devices, wiring systems, wiring know-how to help you choose right wiring combination for your nee



### e power in architectural wiring systems.

### elp you organize Iternatives.

ve organized all the wiring alternaavailable to you in a comprehensive book which is the only one of its n the industry.

'Guide to Architectural Wiring ms" both analyzes the options. And nts a powerful new evaluation tool easuring the options against your esign and system priorities.

guide's DEM, or Decision-Making ation Matrix, defines five essential of evaluation. Cost, system capastem flexibility, ease of installation, esthetic value.

ating wiring alternatives according

to these criteria, then ranking them by your project's individual priorities, DEM yields an objective, numerical value for each alternative. So you not only select the best option—or combination of options—for your project. You can also use DEM to illustrate your recommendations.

### We can put the power in your hands.

For your copy of Hubbell's "Guide to Architectural Wiring Systems," and its introduction to the powerful new DEM evaluation tool, just send in the coupon

And let the power in wiring devices make you the power in complete architectural wiring systems.

☐ Please send me a copy of the "Guide to Architectural Wiring Systems." ☐ Please have my Hubbell representative present the "Guide" with a complete introduction to using the DEM tool.						
Wiring Device Division						
State Street & Bostwick Avenue, Bridgeport, CT 06605						
Name						
Title						
Company						
Type of Business						
Street						
City State Zip						
Telephone ( )						



The Power In Wiring Devices



### New!!! Design Estimator Demonstration Kit

from Dodge MicroSystems

### Prepare cost estimates easily, quickly Save time and money

If you have an Apple II or IBM Personal Computer or compatible equipment, you should get this new Demo Kit right now.

You'll see how easy it is, and how fast you'll be able to put an estimate together.

The kit is complete with a full set of instructions and two discs

(one for the demonstration system, one for the data).

The cost for the kit is only \$15.00, and we deduct this charge from the purchase price if you buy the **Design Estimator Program** which is \$795.00, including an update six months after purchase.

Call 1-800-257-5295 now,

In N.J. call (609) 426-7300 (ask for Pat Carr) and place your order for the Design Estimator Demonstration Kit.



Cost Information Systems
North Office Bldg.
Princeton-Highstown Rd.
Highstown, N.J. 08520

D \*\*\* (CH / B \*\*\* \*\* | M | F \*\* |

ONSTRATION KIT

# The personal computer that raised high performance to new heights.

## If you work with high volumes of information, you need answers fast.

You need a personal computer that's up to the task.

Which is why IBM created the Personal Computer AT® system. It's changed a lot of ideas about business computing.

The idea of "fast" has become much faster. The idea of "data capacity" has become far greater.

There are new definitions of "power" in a stand-alone PC. While phrases like "sharing files" and "multi-user systems" are being heard more often.

And surprisingly, words like "affordable" and "state-of-the-art" are being used *together*.

Clearly, the Personal Computer AT is different from anything that came before. And what sets it apart can be neatly summed up in two words.

Advanced Technology.

If you've ever used a personal computer before, you'll notice the advances right away.

To begin with, the Personal Computer AT is extraordinarily fast. That's something you'll appreciate every time you recalculate a spreadsheet. Or search through a data base.

It can store mountains of information—literally thousands of pages' worth—with a single "hard file" (fixed disk). And now you can customize your system to store up to

30,000 pages with the addition of a *second* hard file.

The Personal Computer AT runs many of the thousands of programs written for the IBM PC family. Like IBM's TopView, the program that lets you run and "window" several other programs at once.

Perhaps best of all, it works well with both the IBM PC and PC/XT. Which is welcome news if you've already made an investment in computers.

You can connect a Personal Computer AT to the IBM PC Network, to share files, printers and other peripherals with other IBM PCs.

You can also use a Personal Computer AT as the centerpiece of a three-user system, with your existing IBM PCs as workstations.

Most important, only the Personal Computer AT offers these capabilities and IBM's commitment to quality, service and support. (A combination that can't be cloned.)

If you'd like to learn more about the IBM Personal Computer AT, see your Authorized IBM PC Dealer, IBM Product Center or IBM marketing representative. For a store near you, call 1-800-447-4700 (in Alaska, call 1-800-447-0890).

# The IBM Personal Computer AT, for Advanced Technology.

IBM, Personal Computer AT, PC/XT and TopView are trademarks of International Business Machines Corporation.



©Copyright IBM Corporation 1985





# The Com System – it makes the work ethic worth it.

The Com Worksurface and Storage System works productively – from single desk configurations in closed-door offices, to multi-person configurations in open, task management settings. Whether the work suggests quiet concentration or team interaction.

With its extensive choice of components, including new acoustical panels and privacy screens, Com easily accommodates the worksurface and storage requirements of the task oriented office. And its beam infrastructure, incorporating wire management, allows Com to be unusually adaptable for growth and change.

Com's modularity and materials efficiency, coupled with its Italian design legacy, give it a rational beauty at a reasonable price.

The Com System was designed by F. Frascaroli and C. Biondi for C.O.M., Bologna, Italy, and is distributed under license by Krueger. Write to Krueger, P.O. Box 8100, Green Bay, WI 54308-8100 or call (414) 468-8100 for details on the system that makes the work ethic worth it.

Location: Credit Department, Vektronics, Carlsbad, CA



Technical innovation . . . by design

Circle 96 on inquiry card





### abrics for the innovative office.

Vicrtex, the world's leading manufacturer of contract wallcoverings has spent years in the development of the ultimate fabric system. Now, it is possible to coordinate walls, panels and seating from one comprehensive textile collection.

Available exclusively from Vicrtex. For more information, please contact your local representative or write Vicrtex, Wharton, NJ 07885.

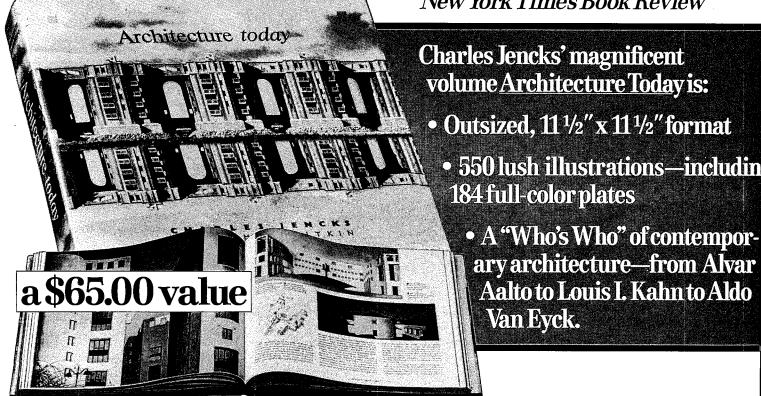


Design by Margaret Campbell ASID/Campbell Associates, Inc.

© L.E. CARPENTER & COMPANY 1986 Circle 97 on inquiry card

### "Absolutely up to the minute...a visually sumptuous work

-Paul Goldberger New York Times Book Review



### Take ARCHITECTURE TODAY

for only \$395 when you join the

You simply agree to buy 3 more books—at handsome discounts—within the next 12 months

ARCHITECTURE TODAY is a stunning presentation of the world's most dynamic and diverse recent architecture. The 550 dazzling illustrations -184 in full color—and thought-provoking text by Charles Jencks, the prolific writer and polemicist for what has come to be known as Post-Modernism, combine to produce a definitive catalog of the most important architecture of the last decade from around the world.

Professional and layman alike will be dazzled by the exciting and controversial designs of New York City's AT&T Building and Japan's Fujimi Country Club in Oita. Further projects covered include: the Centre Georges Pompidou in Paris (Piano and Rogers), the East Building of the National Gallery in Washington, D.C. (I.M. Pei), and the Portland Public Service Building in Oregon (Michael Graves).
ARCHITECTURE TODAY is truly a

glimpse into our future homes and cities as they're being built around us today. Publisher's Price: \$65.00.

The Architects & Planners Book Service's exciting selection of books will keep you informed about all the issues and latest trends in architecture—interior design, urban planning, landscape architecture, and graphic design. It's the only book club that brings you books you must have to keep up-to-date. Covering everything from new designs to planning methods and policies, from energy conservation to government regulations, from building materials to housing. What's been done in the past, what's relevant today, and what the trends are for tomorrow-you'll find it all in the Architects & Planners Book Service.

### 4 Good Reasons to Join

1. The Finest Books. Of the hundreds of books submitted to us each year, only the very finest are selected and offered. More-

ach year, only the very finest are selected and offered. Moreover, our books are always of equal quality to publishers' editions, nevereconomy editions.

2. Big Savings. In addition to getting Architecture Today for
only \$3.95 when you join, you keep saving substantially, up to
30% and occasionally even more. (For example, your total savings as a trial member—including this introductory offer—can
easily be over 50%. That's like getting every other book firee!)

3. Bonus Books. Also, you will immediately become eligible to
participate in our Bonus Book Plan, with savings of up to 70%
off the publishers' prices.

4. Convenient Service. At 3—4 week intervals (16 times per year),
you will receive the Architects and Planners Book Service
News, describing the Main Selection and Alternate Selections,
together with a dated reply card. If you want the Main Selection, do nothing, and it will be sent to you automatically. If you
prefer another selection, or no book at all, simply indicate your
choice on the card and return it by the date specified. You will
have at least 10 days to decide. If, because of late mail delivery of
the News, you should receive a book you do not want, we guarantee return postage. antee return postage.

Please accept my application for trial membership and send me Architecture Today (34384) billing me only \$395, plus shipping and handling. I agree to purchase at least three additional Selections or Alternates over the next 12 months. Savings range up to 30% and occasionally even more. My membership is cancelable any time after I buy these three additional books. A shipping and handling charge is added to all shipments.  No-Risk Guarantee: If I am not satisfied—for any reason—I may return Architecture Today within 10 days. My membership will be canceled, and I will owe nothing.
Name
Name of Firm
(If you want subscription sent to your office)

Architects & Planners Book Service

Riverside, New Jersey 08075

City	
State.	7in
(Books purchased for professi	
ible expense. Offer good in Co	

Architectural Record 3/86

Address

### DESIGNING THE FUTURE

How does the Hartsfield Atlanta International Airport manage 45 football fields of facilities? With CADVANCE. The PC-based professional architectural Computer-Aided Design system.

DMA Architects Inc. maintains the entire airport design on CADVANCE—including more than 130 gates at 5 concourses, 4 runways, and an underground transit system. And that lets DMA's 5-person firm operate at a 25-person level.

DMA uses each of CADVANCE's 127 layers to define one aspect of the drawing. From walls to plumbing. From landscaping to aircraft configurations. So it's easy to consider proposed modifications.


configurations were developed in 20 minutes.

Hartsfield has been called the airport of the future. And CADVANCE helped make it happen. CADVANCE is the latest in a continuum of CalComp design products from PC-based software to large systems. No wonder CalComp has the most CAD products installed among architects and facilities planners. Call (800) CALCOMP for the name of your nearest CAD-VANCE dealer. Or write: CalComp, 200 Hacienda Drive, Campbell, CA 95008 (TELEX 188746).

And start designing the future yourself.

# EVEN THE **ISN'T TOO BIG**

Deryck Muehlhauser, A.I.A.



THE ARCHITECTURAL CAD SYSTEM.

Circle 98 on inquiry card




Insight and Outlook. Views of British Design. 36th International Design Conference in Aspen. Sunday, June 15 to Friday, June 20, 1986. Aspen '86 explores the diversity and vitality of British design today. Conference Co-Chairmen Kenneth Grange, Pentagram London, and Rosamind Julius, Julius International, are asking – Why Britain? Is British design strong despite or because of a hostile cultural environment? Why do young designers go it alone? Historical heritage – millstone or milestone? Do national characteristics of eccentricity, irony and understatement affect design in today's international business world. Topics range from fashion, photography, film, graphics, advertising, architecture, interiors and product design to theatre and gardens. Speakers include architects Norman Foster and James Stirling; photographer Norman Parkinson; artist David Hockney; film producer David Puttnam; fashion designer Bruce Oldfield; graphic designers Alan Fletcher and Michael Peters; cartoonist Ralph Steadman; Head of Royal College of Art Jocelyn Stevens; Director of The Victoria and Albert Museum Sir Roy Strong. Work of emerging young designers will be shown in presentations, workshops and exhibitions. Special events: fashion show, workshops, a week of British films, "Spitting Image" comedy event, pionics and British foods, cricket match. Steering Committee: Niels Diffrient, Milton Glaser, Frank Stanton. Regular registration: \$425 (US dollars). Early bird registration: \$375 (If received by May 1). One additional member of household: \$200. Full time student: \$125. (photocopy of current ID required with registration). List all applicants by name. Make check payable to IDCA and mail to: IDCA c/o Bank of Aspen, PO Box O, Aspen, CO 81612. Further information: IDCA, PO Box 664, Aspen, CO 81612, (303) 925-2257.

I am enclosing: O Regular registration: \$425 (US dollars) O Early Bird registration: \$375 (if received by May 1)
O One additional member of household: \$200 O Full time student: \$125 (photocopy of current ID required with registration)

Name(s)	Address	
City, State, Zip Code		
Profession	Firm Affiliation	<del>.</del>

Staying in Aspen, if known



A project with this many circles and ellipsoids can send even the best draftsman back to the drawing board. Draw. Erase. Draw. Erase. The only thing that wears thinner than your patience is your paper.

Unless it's Clearprint.

With Clearprint 1000H vellum, you can erase the same line 12 times or more—without impairing reproducibility. No wonder it's the one paper draftsmen prefer.

Clearprint 1000H vellum is manufactured of 100 percent new cotton fiber by a proprietary process we perfected more than 50 years ago.

containing all the tools you need **LEARPRINT**®

Clearprint paper doesn't crack.

Or discolor with age. It has a

unexcelled transparency.

CAD/CAE applications.

consistent drafting surface and

anteed 100 percent. Our process

includes 38 individual quality

control checks. And our paper

is tested for both manual and

Test it yourself. Return the

All of these qualities are guar-

Making paper <u>work</u>


coupon below for a free kit

Circle 99 on inquiry card

to prove that Clearprint always gives you a second chance to make a first impression.


	Please send me my free kit. Mail to: Clearprint Paper Co P.O. Box 8703 Emeryville, CA 9466 AR/M/36			
Name	Phone			
Title				
Company				
Address				
City	StateZip			
	B			

### What Do These Prestigious Buildings Have In Common?



Lincoln Square of Fordham University New York, NY Architect: The Perkins & Will Partnership

> **United Airlines Headquarters** Libertyville, Illinois



Carpenter Center For The Visual Arts Harvard University Cambridge, Massachusetts Architect: Le Corbusier



SEALED WITH POLYSULFIDE 1966




To find out about other prestigious buildings that have been sealed for more than 15 years with Morton Thiokol LP® polysulfide base sealant, send for your copy of, "It All Started Here".


Morton Thiokol, Inc. Morton Chemical Division Mkt. Comm. Dept AR CN 5305 Princeton, New Jersey 08540

here's no sunspace project too tough for our 53 years onstruction experience. Judge for yourself: The Gallery za in Knoxville called for 10,000 square feet of canopy zing. Bays were specially designed on 30" centers. ey roofs were added to facilitate turns. Eaves were ned on-site to assure a perfect fit.

Utah, we opened-up Fryer Tucks restaurant to the the moon and the stars. First floor bars were extended to achieve the desired height. All glass was customized the vestibule, assembled on site, matched the contour he building.

your specs call for one of our 37 standard units or ative glazing that's both functional and fashionable, cify with confidence - specify Sun System.






A low voltage, high intensity unit to illuminate small objects and highlight larger ones. This minimal design is as functional as it is unique. For an information kit, write on your letterhead to: Lighting Services Inc, 150 East 58 Street, New York, NY 10155







This exquisite new low voltage light uses state-of-the-art MR-16 miniaturization techniques to achieve a great variety of intensities and beam spreads. For an information kit, write on your letterhead to: Lighting Services Inc, 150 East 58 St., NY, NY 10155

Circle 103 on inquiry card



Vanderbilt Motor Parkway, Dept. AR, Commack, NY 11725 • 516 543-7600

Distribution Worldwide. See us in Sweets, 13.2c/Sty

SOLAR GREENHOUSES

### Hartco Pattern-Plus.

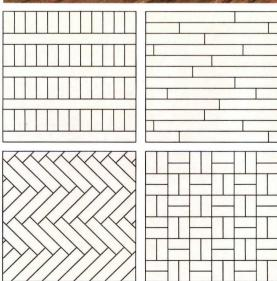


### One tough oak floor. Thousands of designs.









Pattern-Plus has four lengths, one width, three colors. Mix or match to create thousands of designs.

Hartco designed Pattern-Plus for designers. And engineered it for the future.

The Pattern-Plus system of modular hardwood flooring units offer you unparalleled freedom. To create almost any design your mind can conceive. Four lengths, one width, three colors—to mix, match, combine in a dazzling variety of patterns.

And Pattern-Plus is made tough enough to take it—even in high-traffic commercial installations. Acrylic and stain are forced under pressure all the way through the oak to make it harder than hardwood. It resists stains, spills, scarring. Color won't wear away.

Tongues and grooves are engineered and precisely machined to lock together, give you a smooth, even floor every time.

Pattern-Plus. Designed for designers. Engineered for the future.

For more information on Pattern-Plus, call your Hartco distributor or write Hartco, Inc., P.O. Box 1001, Oneida, TN 37841-1001.



Circle 104 on inquiry card

# PPG gives you

More colors than ever

before-including

eight brand-

new ones. For a wider range of aesthetic possibilities than ever




before. More than anyone else can give you. And all

from PPG.

Pewters. silvers, opals, blues, coppers, grays, browns, pinks, greens. It's a remarkable selection.

And it's all a matter of simple multiplication.



Dark Gray.

Five Solarban™ coatings times four substrates equals twenty colors to work with. But

that's only the start. In most

**Smokey** 

Topaz.

cases, we can coat the #3

surface instead of #2, which changes the look. And that means there are nearly twice as many colors.



**Rock Crystal.** 

But the possibilities don't stop there. You can match, harmonize, or contrast vision units with spar drel units. Which multiplies

your options

even more.

And with a range of colors this wide, it's easy to let your imagination run free.



Dark Brown.

Investigate totally new ideas. Consider new possibilities

Cool Gray.

in all glass facades. Imagin combinations with other materials.

The mind ree Of course, the are always practic

# nore to work with.

Rose Cinnabar.

considerations.

3ut with hese vindows, oracticalty doesn't nold you

oack.

Гhese are all

Twindow® high-performance

insulating units. Every one has a

Topaz.

shading coefficient below .42, some as low as .14.

And every

one has a U value pelow .45, some as

you won't be stuck

oetween dramatic

effects and

good energy sense.

> So Pewter. think about colors. All kinds of colors in all kinds of combinations.

No matter how you count

them-20, 40, or something times 40-PPG has more colorful, high-



Fire Opal.

performance

Blue

Green.

Dark

Green.

insulating window units than anyone else.

And you have

more to work with.

For more information, contact your PPG sales representative, or write

PPG Industries, Inc.,

Glass Group Advertising, One PPG Place, Pittsburgh, PA 15272.

**Spinel** 


Crystal.



Gray Pearl.



opper Topaz.



# Introducing Cordura for upholstery. Made tough to survive the corporate jungle.

Contract upholstery will never be the same, now that DuPont orings CORDURA\* to the office. CORDURA nylon has proved itself tough enough for backpacks and luggage, durable enough for hunting gear and boots.

It exceeds the standard Wyzenbeek Double Rub Abrasion Test by such a wide margin hat an even more stringent Wyzenbeek Test had to be

developed (see results at right).
And CORDURA is a soft touch ndoors. We've given it a luxurious nand, a satisfying touch and a smart ook that make the most of fabrics for contemporary or classic furniture.

More stringent modified Wyzenbeek Abrasion Test.



Polypropylene failed at 164 double rubs.



Spun nylon failed at 445 double rubs.



CORDURA hardly affected after 445 double rubs. Failed at 1,464.

Fabrics of CORDURA nylon are available in a whole range of colors, styles and weaves. In 1000/280 denier, or newer 2000/560

with an even softer surface.

For good looks with strong character, ask about CORDURA. Contact Du Pont at (215) 855-7765, and let us give you samples, specifications and names of suppliers.

CORDURA. The survivor.



Registered trademark of the Du Pont Company for its air-textured, high-tenacity nylon fiber. Du Pont makes fiber, not fabric.

### **COMPUTER SOFTWARE**



Open Plan is the full-function project management system which is total-ly integrated with dBASE III, so that you can run your project the way YOU want to. Ideal for integrated (cost & schedule) project control on the IBM PC.

- arrow & precedence networks
   up to 32,750 activities per network
   any number of networks on a system
   up to 12 characters alpha node names
   time analysis & resource scheduling
   network plotting
   user-defined screens, files, reports
   command-driven report generator
   full access to dBASE III features

- WELCOM SOFTWARE TECHNOLOGY

1325 South Dairy Ashford, Suite 425 Houston, TX 77077 Tel (713) 558-0514

IBM PC is a trademark of International Business Machines Corporation, dBASE III is a trademark of Ashton-Tate Inc., and Open Plan is a trademark of WST Corporation.



sociates

Laurel Road. Pound Ridge, N.Y. 10576 Telephone 914/764-4072

GEOCAD is a low-cost, yet sophisticated drafting system developed by architects for architects. The system is based on the AUTOCAD 2.1 program, the most popular graphics program in the world for microcomputers.

GEOCAD uses the NEC APCIII computer with full color graphics, 640K of RAM, one floppy and one 20 megabyte internal hard disk, and an 8087-2 math coprocessor. The system comes equipped with a Hitachi digitizer with stylus and a Houston Instrument D-size DMP-42 plotter. The GEOCAD application package contains approximately 800 menu addressable commands, macros, and architectural and engineering symbols with excellent graphic representations.

The cost of the GEOCAD turnkey system installed, including 2 days of on-site training is \$12,600.00.

GEOCAD applications software is also available for users of AUTOCAD 2 on IBM PC's and compatibles at a cost of \$600.00.

Group 4, Inc. now has available the Disk service for **MASTERSPEC\*** Specifications System. This automated specification production system will save you time and money.

The MASTERSPEC Disk Library is available for use with WordPlus-PC and Word Perfect word-processing software systems for IBM and IBM-compatible desktop computer systems. It is available in the Basic and Short Language Versions.

The Disk Library is easy to use. No special training is necessary. You can use the MAS-TERSPEC Disk Library immediately upon

Call (409) 775-7472 today for more information on the Group 4, Inc.-MASTERSPEC Disk Library service.

suite 200 121 north main street bryan, texas 77803 409/775-7472

### **Announcing**

### DESIGN **ESTIMATOR**

### **Dodge MicroSystems**

The first self-contained microcomputer program that allows you to access the Dodge Cost Information Data Base, and produce fast, accurate, reliable estimates.

**Call Now** 1-800-257-5295

In New Jersey 1-609-426-7300 (Ask for Pat Carr at either number)

Cost Information Systems

McGraw-Hill Information Systems Co.

### **MOBIUS II**®

Architects' Management System
Project generated. MS-DOS/hard disk resident. Free

demo disk. Call:

MORIUS IIC (212) 334-9100

Billing and Job Costing using the Apple Macintosh. . . Applied Micronetics, Inc 1078 Carol Lane, Suite 202 Lafayette, CA 94549 (415) 283-4498

> CALL IN YOUR CLASSIFIED ADS

212/512-2556

### **POSITIONS VACANT**

### DIRECTOR/COMMERCIAL **BUSINESS DEVELOPMENT**

National Architectural/Engineering firm seeks experienced architect to lead commercial marketing effort for its 100+ person office in Orlando. Challenging, opportunity to direct project teams and lead the commercial business development effort. Requires architectural registration, a minimum of 8 years experience, and a proven track record in the design and marketing of large scale commercial development projects. If you are a dynamic, results oriented individual who wants to play a key role in the growth and continued success of a nationally recognized firm, we invite you to submit your resume, including project listing, to:

### HANSEN LIND MEYER

455 South Orange Ave., Suite 400 Orlando, FL 32801 An Equal Opportunity Affirmative Action Employer

### FACULTY POSITIONS VACANT

Auburn University's Department of Archite ture is seeking applicants for nine month, facuty positions beginning Fall 1986. The Depart ment offers degrees in architecture, interior disign, landscape architecture and communi planning. The Department anticipates openin for design faculty positions with supporting e pertise in history and theory, computer applic tions or professional management. Applican should possess a terminal degree in appropria discipline and have professional and academ experience. Teaching responsibilities included design studio, lecture and seminar in area of a plicant's expertise, scholarly research and se vice. Salaries are competitive. Forward resun and representative examples of work to: Profe sor Wayne Drummond, Head, Department Architecture, Auburn University, Alaban 36849, Auburn University is an Equal Opportu ity Affirmative Action Employer.

University of Cincinnati, School of Archite ture and Interior Design. Assistant Professor Primary responsibilities: Teaching of Designand Aesthetics of Light and Sound. Desirab though, not essential, experience and bac ground in Computer Graphics. Master's Degr minimum qualification, with some profession experience and/or academic research experience. Ph.D. desirable. Send curriculum vit and examples of design and scholarly work May 1, 1986, to John Meunier, Director, Scho of Architecture and Interior Design, College Design, Architecture, Art, and Plannir University of Cincinnati, Cincinnati, Of 45221-0016. Telephone (513) 475-6426. Aff mative Action Employer. Women and Minor Candidates Encouraged To Apply.

Architecture Faculty/Clemson University Three tenure track positions available for F 1986, Department of Architectural Studi Rank and salary commensurate with experien and qualifications. Professional degree or Pl required. Send resume and references by March 1986 to: Gerald Walker, Chairman, Fac ty Search Committee, Department of Arc tectural Studies, College of Architecture, Cle son University, Clemson, SC 29631. Clems University is An Affirmative Action Equal O portunity Employer.

### **POSITIONS WANTED**

Architect/Land Architect/Land Planner H ticulturist — District of Columbia area, pre A-E approach, MASLA/CLARB, 11 yrs. div sified experience in all phases of developme with focus on land planning and urban re talization. Paul Denny Mawicke, 343 Northw 76th Street, Seattle, WA 98117. (206) 789-618

Architect seeks position leading to own ship/partnership. Main interest and talents in the areas of marketing. Very strong leaders skills in design, planning, contract developm and administrative functions. Experience cludes housing, commercial, hospital, hot sports facilities and institutional projects. Re PW-4075, Architectural Record. Architect — Provides professional service in design of buildings, plumbing and electrical work. Oversees operation and installation. Supervises workers, advises on value of buildings to be acquired. Must speak Spanish, be able to travel. Job requires Architectural degree, five years experience to include practical engineering studies or Engineering experience. Hours 8 AM-5 PM, Mon-Fri. Salary \$10.00 per hour for 40 hours week. Job Order No. 4464465. Send resume to: Pat Ganno, Job Service of Florida. 2312 tume to: Pat Ganno, Job Service of Florida, 2312 Gulf-to-Bay Blvd., Clearwater, Fla. 33575-8696.

Interior Architect — Thoroughly experienced in hotel, commercial office and corporate headquarters design required for leadership position n South Florida based Architectural firm. Marketing and Public Relations skills essential. Salary commensurate with experience. Send resume to Barretta and Associates, 400 South Dixie Highway, Building #2, Boca Raton, Florida

Architect/Project Manager — Grow with us in our \$500 million capital expansion program in the beautiful Finger Lakes Region of New York. The successful candidate will be responsible for the capital capital than the capital capital than the capital capita The successful candidate will be responsible for managing major architectural projects for the University in a fast paced, high pressure environment. Minimum 7 yrs. well-rounded experience, licensed, B.Arch., and excellent verbal and written communication skills are required. Personal computer experience a real plus. Very competitive salary and benefits. Send resume to: Mr. Doug Hoover, Cornell University, 104 Maple Ave., Ithaca, NY 14850 or call (preferred) at 607-256-4941. An Affirmative Action/Equal Opportunity Employer.

Architectural Designer — BS degree in Archiecture plus 2 years experience. Salary \$30,000 per year. Prepare project documents including drawing and specification such as design, plan ay-outs, materials, equip., estimated cost and building time. Ability to prepare engineering eports. Job site and place of interview — Paadena, CA. Send this ad and your resume to: ob #NOF5499, PO Box 9560, Sacramento, CA 15823-9560 not later than April 5, 1986.

Wanted: Architectural Engineer for industrial ouildings — principally vehicle facilities terminal and maintenance); coordinates design of projects including exterior details and interor finishes. Coordinates design and implemenation of structural, mechanical and electrical systems in all phases of design. Coordinates design of functional layouts of projects. Determines building code requirements and compliance with the same. Researches and recompliance with the same of pliance with the same. Researches and recomnends suitable material for projects. Works with clients at preliminary design and working frawing stages. Required: B.S. in Industrial Architecture and 3 years experience on job or as issistant architect. Experience may be part of inprenticeship for registration. Must have experience in industrial building and vehicle facility design. 40 hours plus 15 O.T., 8 AM-4:45 PM, i31,050 per year. Send resume to: Illinois Job iervice, 910 S. Michigan Avenue, Room 400, Chicago, IL 60605, Attn: J. Haight, Ref. #5120-H. An employer paid ad.

Irchitect — Young dynamic and expanding arhitectural firm seeking a registered Architect vith 3-5 years architectural experience, a ledication to quality design, and a commitment o client satisfaction. Send resume to: Barron E. tallman, A.I.A., President, The Design Alliance trchitects/Planners, 75 Market Street, Portand, Maine 04101. (207) 773-1756. ANNOUNCEMENT

### FEMALE INTERIOR ARCHITECTURE FACULTY KING FAISAL UNIVERSITY-DAMMAM, SAUDI ARABIA

College of Architecture and Planning, King Faisal University offers Faculty positions for Female Academic Staff to teach in the Department of Interior Architecture for girls.

The positions provide opening effective August 1986. Requirements for applicants for this program are a higher degree in Interior Design or Architecture (Masters or Ph.D.) and full command of the English Language is essential. Teaching experience in Design courses and related professional subjects is also required. Interviews will be conducted in Washington, D.C., U.S.A.

Those interested should apply immediately by forwarding resume selected portfolio examples of design work and

Mr. Ghazi Sahal Al-Otaibi, Dean College of Architecture and Planning King Faisal University P.O. Box 2397 Dammam 31451 Saudi Arabia

### The Royal Arts Experience

Study Interior and Environmental Design at London's Royal College of Art This Summer.

- July 13-August 2
- August 3-23

The UCLA/Royal College of Art Program is a special program of study with the faculty of one of Europe's leading art schools.

Courses include:

- The Architecture of London
- The English Country House
- The London Town House
- London Architecture and Interiors
- · Photographing London.

For complete information on these and 11 scheduled, write courses UCLA/Royal College of Art Program-AR, 10995 Le Conte Avenue, Los Angeles, CA 90024 or phone (213) 825-9496.

### - DESIGNER / REGIONAL -SALES MANAGER

We are one of the leading manufacturers of custom designed interiors for bakeries, confectionaries and deli shops. New sales / design offices are to be opened in the following areas: IL, FL, TX, and several other East Coast

Requirements for position: excellent sales skills, design in metric system, willing to travel.

Duties include the following: preparation of proposals and factory drawings, support customers in preparing site for installation. Command of the German language would be an advan-

Send resume in confidence to: P-4089 Architectural Record Class. Adv. P.O. Box 900, N.Y. N.Y. 10020

Omniarchitecture has openings for registered architects and job captains with minimum 2 yrs. experience. Career opportunity. Salary open. Design oriented. Commercial, multifamily, corporate interiors firm. Send resume to: Omniarchitecture, 2070 Independence Center, Charlotte, NC 28246.

### **ARCHITECTS**

Expanding architectural division in a well estab-lished engineering and architectural firm has an immediate need for individuals in our district of-

Cleveland, Ohio—This position offers you an opportunity to combine marketing skills and design capabilities. You'll be responsible for business development, project scheduling and design for architectural projects in the northeast Ohio region. You must be a registered architect and have a minimum 5 years experience, preferably in commercial and institutional projects

Parkersburg, W.V.—You will assist the architectural director in Parkersburg with concept design, schematic presentations, client consultation, contract document production and supervision. You must have a bachelor's in architecture, a minimum of 2 years experience under a registered architect, preferably in commercial and institu-tional projects.

We offer excellent salaries and benefits. If interested. send resume in confidence or Call Collect at (614) 459-2050 Human Resources Department.



Burgess & Niple, Limited

Engineers and Architects

5085 Reed Road • Columbus. Ohio 43220



### PROFESSIONAL SERVICES

### -ARC DESIGN CONSULTANTS-(UK) LTD.

London-based architectural firm with extensive experi-ence of large overseas projects offers comprehensive support services to U.S. practices with commitments in Europe, the Middle East and Africa.

Take advantage of the favorable overhead and production costs that having a base in Europe will give you today. Our teams are fully experienced in the use of CAD for working drawings, and also provide specification, quantity

surveying and engineering support.
Enquiries: Arc Design Consultants (UK) Ltd.,

1 Cambridge Gate London NW1 4JN

Telephone: 01-935 3464 Telex: Telefax:

295617 ARCH G 01-935 5950 (Groups 2 & 3)

### FOR SALE

100 yr. old cherry butler's pantry taken from landmark mansion, about 28 ft. long. Base cabinets with drawers, tall upper cabinets with sliding etched glass doors, small uppers with doors, pass-through, copper sink. Photos avail-

(617) 325-1249

### **POSITIONS VACANT**

The New York Chapter of the American Institute of Architects, located at the Urban Center in the Villard Houses, New York City, seeks an individual to succeed its executive director who is retiring after 17 years. Applicants should be prepared to recommend Chapter programs as well as to implement them; to communicate effectively within the Chapter and to the public, including public presentations of Chapter positions; to work closely with architects in matters of professional practice; and to be responsible for the administration of the Chapter. A job de-scription is available. Resumes should be addressed to the Search Committee, New York Chapter/AIA, 457 Madison Avenue, New York, NY 10022. The New York Chapter/AIA is an Equal Opportunity Employer.

Senior Architect — Licensed. Minimum 7 years design & production experience in commercial, industrial, and governmental project development. The person we seek is a responsible, take charge individual with demonstrated design, project mgmt., and marketing experience. To be seriously considered, you will have to convince us you can: Manage a variety of projects
— Control staff and expenses — Write effective
proposals. We're not interested in standard resumes. Please send a letter proving to our satisfaction that you meet the above needs. Boyle Engineering Corporation, Architect/Engineer Division, Attn: Personnel Coordinator, P.O. Box 3030, Newport Beach, CA 92658-9020. An Equal Opportunity Employer M/F.

### **BUSINESS OPPORTUNITIES**

Arizona Architectural Firm will consider sale of 25 year old small, but highly profitable and reputable practice. Principal is nearing retirement. Average annual net to principal has been in excess of \$100,000. Reply to: BO-2807, Architectural Record.

### **SELLING OPPORTUNITIES AVAILABLE**

Sales Reps — We are looking for a few good Reps who wish to add quality architectural products to their current line. We manufacture quality wooden ceiling and wall grilles, tam-bours, metal ceilings and modular furniture. We are ten years old in 1986 and it looks like we'll have a lot to celebrate, so now is the time to join us. Please send sales history and current lines to: Shogun International Corp., 22 West Ontario Street, Chicago, Illinois, 60610 Attention: Sales Manager.

### TO ANSWER BOX NUMBER ADS

Address separate envelopes (smaller than 11" x 5" for each reply to:

Box Number (As indicated) Classified Advertising Center Architectural Record Post Office Box 900, NY 10020

### Manufacturer sources

For your convenience in locating building materials and other products shown in this month's feature articles, RECORD has asked the architects to identify the products specified

### Pages 107-112

Red River Auto Diesel by IKOY Architects Corrugated metal skin: PPG 1200 Series; Duracron finish. Glazing: PPG. Rolling doors: Richard Wilcox

### Pages 125-128

Jimenez Studio

by M. Carlos Jimenez

Masonry block: Houston Concrete Products. Roofing: Owens Corning. Windows: Marvin. Door: Plywood Distributors, Inc.

Pages 127-128—Paints: Martin Senour. Sofa: Charles Eames (Herman Miller). Red chairs: Knoll. Chairs: Stendig. Lamp and outdoor settees: Carlos Jimenez Designs.

### Pages 129-136

Horton Plaza-Retail Mall Building by Jerde Partnership Inc.

Pages 129-133—Globe lighting standards: Sternberg Lighting; Sterner Lighting Fixtures; Marco. Paints: Sinclair Paint Co.; Donn Edwards. Preformed flashings: Thycurb, Inc. Obelisk tile, black and white mosaic tile: Imprunetta. Stained concrete: Davis Color Co.

Page 131—Escalator: Montgomery Elevator Co. Built-up roofing: Manville Corp. Tempered glass: PPG.

Page 133—Indoor lighting: Prudential Lighting.

### Pages 136-145

Seely Mudd Hall, Vassar College by Perry Dean Rogers Architects Pages 136-141-CMU: Hudson Valley Block Co. Precast concrete: Steindl Cast Stone. Solar wall and steel windows: Hope's Window's. Roofing: Carlisle. Paints (throughout), exterior coatings: Tnemec. Glass block: Pittsburgh Corning. Custom steel frames: Poughkeepsie Iron & Metal. Steel doors: Johnson Metal Products. VCT flooring: Azrock. Hardware: Stanley; Rixon; Von Duprin; Schlage.

Pages 142-144 (top)—Signage: Karman Ltd. Upholstered seating: Thayer Coggin; Sunar. Tables, desks, chairs, settees: Kinetics. Carpeting: Stratton.

Page 144 (bottom)—Stools: Adjusto. Lab casework, fume hoods: Hamilton Industries. Trim fittings: T&S Brass & Bronze. Light fixtures: Lightron. Modular lounge furniture: Nemschoff,

1	Exxon	
2	General Motors	
3	Mobil	
4	Ford Motor	
5	IBM	
6	Texaco	
7	E.I. du Pont	
8	Standard Oil (Ind.)	
9	Standard Oil of Cal.	
10	General Electric	
11	Gulf Oil	
12	Atlantic Richfield	
13	Shell Oil	
14	Occidental Petroleum	
15	U.S. Steel	
16	Phillips Petroleum	
17	Sun	

# Americans the price.

Every year, functional illiteracy costs American business billions.

But your company can fight back...by joining your local community's fight against illiteracy. Call the Coalition for Literacy at toll-free 1-800-228-8813 and find out how.

You may find it's the greatest cost-saving measure your company has ever taken.


A literate America is a good investment.




### Attention All 1986 Exam Candidates.

Whether you are planning to take the entire nine-division Architect Registration Examination, or just parts of it, these NCARB-published 1986 Handbooks are structured to satisfy your particular needs. Volume 1 offers comprehensive help in preparing yourself for Division A, B, and C (Pre-Design, Site Design, and Building Design). Volume 2 covers subject matter in the other six Divisions—D through I (Structural Technology—General; Structural Technology—Lateral Forces; Structural Technology-Long Span; Mechanical, Plumbing, Electrical, and Life Safety Systems; Materials and Methods; and Construction Documents and Services).

NCARB's two new Handbooks are now available to help you get ready for the June exam.



- Expert crits of actual solutions from last year's exam
- Sample questions from last year's Divisions A and B
- Contents of the test information booklets for the 1985 Site and **Building Design Tests**
- Practical advice from NCARB on how to prepare yourself for the June exam



### Volume 2

- Official test information provided for last year's candidates taking Divisions D through I
- A definitive sample of the actual questions from Divisions D through I of the 1985 Architect Registration Examination.

### Your Handbooks Order Form

The 1986 Architect Registration Examination Handbook is published by the National Council of Architectural Registration Boards. Please allow up to 4 weeks for delivery.

Payment must be included with order. No phone orders accepted. UPS does not deliver to Post Office boxes: Please give a street address. Someone must be at the address given on coupon during business hours to receive delivery.

VOLUME	QUANTITY		TOTAL
Set of two Volumes		370.00	
Volume 1 (covering Divisions A,B,C)		\$50.00	
Volume 2 (covering Divisions D thru I)		\$30.00	
Price includes UPS postage		Total	
Vame			
Address			
City	State		Zip
AR 3/86	Suite 700 1735 New York Avenue Washington, DC 20006		NCARB

# INTRODUCING ARCHIBUS. THE FIRST SOFTWARE INTEGRATED FOR ARCHITECTS BY ARCHITECTS.

Now, instead of your trying to adapt software to suit your needs, ARCHIBUS™ gives you a drop-in, modifiable framework within which you can manage both your architectural projects and administrative support functions.

ARCHIBUS functions as an architect-specific framework for CADPLAN, AutoCAD, CADVANCE, MultiMate, Power-Base, dBase III, and Lotus 1-2-3, by combining the power of these "blue-chip" software packages with the technological and management expertise of one of the country's foremost architecture and planning firms.

architecture and planning firms.
For example, the ARCHIBUS CAD framework can save you 400 to 600 hours of start-up time in defining your procedures. The CAD tutorials take you step-by-step through the creation of a single detail to the creation and manipulation of an entire CAD library.

Furthermore, with ARCHIBUS, you can move files from database to word processing, from spreadsheet to database. ARCHIBUS allows you to access

specific information from any area to help you manage and complete projects with greater efficiency and control.

ARCHIBUS provides entry level ease of use; but, not at the expense of capacity or capabilities. Each component within ARCHIBUS is the most powerful within its class.

ARCHIBUS finally gives architects what we've all been looking for: the ability to manipulate large amounts of information quickly, easily and accurately . . . and therefore, spend more time being creative and less time gathering information.

Numerous tutorials include word processing for project reports, specifications (MASTERSPEC™ on MultiMate™) and marketing correspondence; database management for client/marketing lists, door, window and room finish schedules and personnel; spreadsheets for profit/loss projections and time management.

The ARCHIBUS Reference Handbook includes a management system for the entire construction documents phase,

including working drawings, specifications checklists, and a comprehensive construction administration guide.

You'll find all of the functions architects need to manage a practice, in a fraction of the time, at a fraction of the cost. Plus, a helpful toll-free 800 number to call for any technical or operating assistance you might require.

So, if you have been searching for the ideal architect-specific software, your

quest is over.

ARCHIBLS

ARCHIBUS is here.
The first affordable, fully integrated software for architects.
Developed for architects. By architects.

ARCHIBUS is a total software solution from Jung/Brannen Research & Development Corporation, 177 Milk Street, Boston, MA 02109.

For additional information, or to find out where to see the ARCHIBUS demo, please call 1-800-541-ARCH. In Mass., call 1-800-992-ARCH.

**ARCHIBUS** 



Each of the following products is a trademark or a registered trademark of the company listed after the product name: ARCHIBUS-Jung/Brannen Research & Development Corporation; AutoCAD-Autodesk, Inc.; CADPLAN-CalComp Group, Sanders Associates, Inc.; MultiMate-Multimate International; MASTERSPEC-AIA Service Corporation; Power-Base-PowerBase Systems Inc.; dBase III-Ashton-Tate, Inc.; 1-2-3 and Lotus-Lotus Development Corporation.

### BELZONA MOLECULAR® "The Right Stuff"

What keeps a floating city like the USS Kitty Hawk, all 80,000 tons of her, ready for action? A crew of 5,000, constant attention, and lots of Belzona Molecular products. Every day, at sea or at dockside, "The Right Stuff" is in use, rebuilding sea water valves and piping, pumps and condensers, struts and rudders

on the Kitty Hawk and countless other vessels.

Whatever your maintenance needs, you'll see substantial savings in replacement costs and downtime when you add "The Right Stuff" to vour resources.

We began developing and applying our molecular technology in 1952, and are still finding tough new problems it can solve. From engine blocks to flooring, heat exchangers to conveyor belts, Belzona

Molecular can make them good as new. Maybe better.

### "The Right Team



Belzona Technical Consultants are available around the clock - for advice on ideal solutions to maintenance problems and to

provide technical support that takes the questions out of the job. Belzona Molecular, your local Technical Consultant, and You — "The Right Team." For more information and the name

and phone number of the Belzona Consultant in your area,

CALL 1-800-542-6789 (in New York State 516-542-1000)



CONSERVATION OF MAN-MADE RESOURCES

MOLECULAR METALS • MOLECULAR ELASTOMERS • MOLECULAR MAGMA QUARTZ • MOLECULAR MEMBRANES


BELZONA MOLECULAR, INC.

100 Charles Lindbergh Boulevard, Uniondale, Long Island, New York 11553 • (516) 542-1000, Telex: 6455 49 • FAX: (516) 222-6259

BELZONA MOLECULAR LIMITED

Claro Road, Harrogate, HG14AY, England • (423) 67641, Telex: 57938 • FAX: 423:55967







# The Marsh finds a center of balance on a challenging site. And Pella Windows and Doors prove physically fit.

The Marsh™ in Minnetonka, Minnesota, is called "A Center for Balance and Fitness." And everything about the building reflects this theme. In this unusually complex project, Hammel, Green and Abrahamson have created a balance of action and reflection, the solitary and the communal, a center for equilibrium of body, mind and spirit.

The building is oriented toward the protected view of a broad marsh to the north. The moment you walk into the Marsh, the feeling is one of calm, warmth and healing rest. You sense the openness and serenity of the marsh through soaring custom triangular Pella Windows and Pella Sliding Glass Doors. The feeling is carried out by deliberate residential scale and shapes, as well as by the carefully thought-out lighting, acoustics, colors and materials. So, indoors, no less than the warm wood beauty of Pella would do.

A major shaper of the building was the site, wedged between a busy thorough-fare and the marsh below, and dotted with mature oaks. HGA designed the building around an existing house which was later razed to make room for the volleyball court. The site also had to accommodate an outdoor running track and a children's play area.

The indoor running track, which lends such character to the exterior, was actually added late in the program. A ribbon of Pella Awning Windows at eye level gives the relatively narrow track the feel of an outdoor space, especially with the windows open. As for maintenance, Pella Awning and Casement Windows at the Marsh are easily washed from indoors.

### Pella doors used as windows.

Exercise studios have 3000 square feet of spring-cushioned floors. And here, Pella Sliding Glass Doors are used rather than windows, to let in as much light and breeze as possible. An exercise bar mounted across these doors neatly redefines their function and provides safety.

These Pella Doors are extremely energy efficient, with Pella double glass providing up to ¾ inch of insulating air space between panes. Pella's gliding door panel is placed on the outside, so the harder the north wind blows

against it, the tighter the door seals.

seais.

### Pella thermal control.

At the Marsh, where each area has a different mechanical system and where outdoor temperatures can vary 130°F in six months, Pella's exceptional thermal control is essential. Pella of-

fers seven standard glazing and shading options to save heating and cooling costs from Minnesota to Sarasota. One of these is Pella Type E Slimshade® blinds. Installed between the panes of the Double Glass Insulation System, these blinds help give Pella Windows a low U value of .23, actually outperforming triple glazing. And Pella Windows stop air infiltration up to 16 times better than industry standards.

Pella custom shapes, sizes and clad colors offer unlimited flexibility to suit the mood and scale of each project, with anything from monumental circleheads to integral muntins to your choice of colors in low-maintenance aluminum exterior cladding.

Your Pella distributor can tell you more. For information, look for Pella in the Yellow Pages under "Windows", call Sweet's BUYLINE or send the coupon below.

Please send me the latest literature on Pella for

replacement and ne	w construction.
Name	
Firm	
Address	
	Zip
Telephone	

### This coupon answered in 24 hours.

Mail to: Pella Windows and Doors Commercial Division, Dept. T31C6, 100 Main Street, Pella, IA 50219.
Also available throughout Canada. © 1986 Rolscreen Co.

### The significant difference in windows and doors.

Ruth Stricker's The Marsh™ Minnetonka, Minnesota Architects Hammel, Green & Abrahamson Minneapolis, Minnesota Contractor Crawford-Merz Company Minneapolis, Minnesota



### What looks like a bargain up front



### can end up a bad investment.

Annual return
Oolonent:

Annual return on investment:

At about \$2.19 a lamp,\* the standard 40-watt fluorescent appears to be a better buy than the Sylvania SuperSaver® fluorescent lamp.

But it will end up costing you money in the

Because the Sylvania SuperSaver lamp uses 7 watts less than the standard 40-watt fluorescent. At the national average electric rate of 8 cents per kilowatt hour, the SuperSaver lamp cuts energy costs by \$11.20 over the operating life of the lamp.

You pay a little more for a SuperSaver fluorescent, but the savings in energy costs alone will give you a 173% annual return on your investment.

If you already are using Sylvania Super-Saver fluorescents, we can still save you money. Our SuperSaver Plus® lamp saves another 2.5 watts, which means an additional

\$4.00 savings in energy costs or another 134% annual return on your investment.

Also, when it comes to actual re-lamping, we can show you a variety of ways to improve your investment by working with our Sylvania Lighting Services organization.

To find out how much you can save with Sylvania SuperSaver or SuperSaver Plus lamps, call **1-800-LIGHTBULB**. (If you prefer, contact your IED Independent Electrical Distributor or write GTE Products Corp., Sylvania Lighting Center, Danvers, MA 01923.)

Once you see the return you can earn, we think you'll understand why so many companies are investing in Sylvania energy-saving lamps for the long run.

\*Manufacturer's suggested resale price.

**SYLVANIA** 



Circle 110 on inquiry card

### INVEST IN THESE.

New expanded data for '86! New separate retrofit volume!



### DODGE REMODELING AND RETROFIT COST DATA

The most comprehensive cost reference book ever published in remodeling and retrofit. Over 200 pages of accurate costs for every type of renovation project. *Indispensable in today's building market.* 

Extra low cost: \$35.00

NEW! Doors and finishing hardware section.



### DODGE CONSTRUCTION SYSTEMS COSTS

For high-speed, accurate calculation of alternate designs at the programming, schematic, and preliminary stages. With new Space Planning Guide expanded to 100 different building types.

Cost: \$64.50

NEW! Expanded HVAC Section.



### DODGE MANUAL FOR BUILDING CONSTRUCTION PRICING AND SCHEDULING

All the "real-world" data needed for estimates, scheduling, and check change-orders—at any project stage, for any building type. Covers over 12,000 building materials paired with rates for 22 building trades.

Cost: \$48.50

NEW! Innovative graphics and expanded expanded source data.



### DODGE DIGEST OF BUILDING COSTS AND SPECIFICATIONS

The only reference available using actual "real world" building costs for the fastest "ballpark" estimates ever. Includes more photos and floor plans, and nearly 6,000 case histories for comparisons.

Cost \$186.50

NEW! Updated features on methods and equipment.



### DODGE GUIDE TO PUBLIC WORKS AND HEAVY CONSTRUCTION COSTS

Indispensable for creating or evaluating estimates with the highest degree of accuracy. Includes all critical cost factors—labor rates, production output, material unit costs, equipment unit costs—fully adjustable to over 600 U.S. and Canadian Cities.

Cost: \$52.00

Suddenly all other construction cost estimating libraries are obsolete.

The 1986 Dodge Construction Cost Information System Library is more than just updated numbers. Which are crucial in themselves.

We've also added sections, expanded data, and made *innovative* graphic changes.

Plus we've added a totally new volume on Remodeling and Retrofit Cost Data, reflecting retrofit's projected 50% of the 1986 market.

All of which means you could be at a tremendous competitive disadvantage without the 1986 Dodge Estimating Data.

And the sooner you order, the sooner your firm will have the best estimating advantage in the business.


Complete 5-volume sets are delivered in rigid organizer sleeves for easier desktop usage. Cost for the total set: \$386.50



### GET THESE FREE.

### Hot new releases worth \$98.75! Great reading, great gifts!

Who was to blame?




PEARL HARBOR: The Verdict of History

By Gordon W. Prange with Donald M. Goldstein and Katherine V. Dillon

A dramatic seguel to the author's great best seller, At Dawn We Slept. This time Prange analyzes the roles and degrees of culpability of Roosevelt, Stimson, Hill, J. Edgar Hoover, General Marshall, General Short and Admiral Block, among others.

Value: \$19.95

The latest scoop on "Give 'em Hell Harry."



TRUMAN

By Richard Lawrence Miller Includes previously unpublished information about his life before the White House. Including sometimes shady dealings, bankruptcy, and problems with wife Bess.

Value: \$19.95

Make your wife laugh. Yourself too.



FOUR OF A KIND

By Erma Bombeck Four of Erma Bombeck's best sellers in one volume.

- THE GRASS IS ALWAYS GREENER OVER THE SEPTIC TANK
   IF LIFE IS A BOWL OF CHERRIES WHAT AM I DOING IN THE PITS?

 AUNT ERMA'S COPE BOOK
 MOTHERHOOD – THE SECOND OLDEST PROFESSION Great gift, especially for mothers.

Value: \$16.95

Blockbuster about a bundle of dynamite.



**MARY LOU** 

By Mary Lou Retton and Bela Karolyi with John Powers Family reading, inspirational for budding athletes. Has your favorite kid read it?

Value: \$16.95

"Little Tramp" was really a giant.



CHAPLIN His Life and Art

By David Robinson The biography of the genius who could make America laugh during the Depression when nothing else could but bootleg gin. Previously unpublished information, including private letters and records obtained from his widow

Value: \$24.95

### **Special Offer:**

**FOR EVERY 1986 DODGE ESTIMATING BOOK YOU BUY GET ONE OF THESE** BESTSELLERS FREE.

Buy 2, get 2 free. Buy 5, get 5. You can even take 5 Chaplin books for gifts for \$124.75 value. And if you're a multi-set office. you could make a real killing.

CALL TOLL FREE 1-800-257-5295 In New Jersey, 1-609-426-7300. Ask for Chris Day at either number. (VISA, Mastercard, American Express)

**Cost Information Systems** McGraw-Hill Information Systems Company P.O. Box 28 Princeton, NJ 08540

### HOLGUIN's New BoardBuster® PC Solution Leaves You Only One Sizeable Problem...

What To Do With The Drafting Table?



### HOLGUIN PC Solutions automate the drafting process and obsolete the drafting table.

Sure it's tough to dump an old friend. But once you get your hands on a HOLGUIN BoardBuster™, your faithful old drafting table will look like something out of the stone age.

The BoardBuster™ PC Solution is so powerful, so productive, and so easy-to-use you'll wonder how you ever did without it. BoardBuster™ is innovative CAD software that runs on low-cost IBM PC compatible hardware. It's a system that can grow from a single workstation to a fully-integrated, multi-user, multi-functioning network.

But that's on down the road. Right now you've got a real problem with that drafting table. You can't just throw it away. It's good wood.

Get more information on BoardBuster™ and a Free Poster, just send your business card to - Attention: Bill BoardBuster.

5822 Cromo Drive • El Paso, Texas 79912 • 915 581-1171 1 800 351-1061, In Texas 1 800 592-1061

HOLGUIN has sales offices throughout the U.S., and is represented in over 27 countries worldwide.



### Payroll Savings really works ...and that's no CROCK!





### The Unit of Measure

VIP Enterprises first developed the concept of elastomeric, waterproof sealants and coatings 30 years ago. Since then, our pioneering efforts and dedication to research have led to the development of elastomeric products to cover your every waterproofing need.

While our success has spawned many imitators, no other product delivers the long life, waterproofing protection and satisfaction you'll receive from the unit of measure in elastomerics for 30 years...the Original...VIP Enterprises.



VIP Enterprises, Inc. Dept. AR-386 9690 NW 41st Street Miami, Florida 33178/(305) 592-6045 National WATS: (800) 327-7479 Florida WATS: (800) 432-4615 Circle 112 on inquiry card

@ 1986 VIP



Circle 113 on inquiry card

### Advertising index

Bold face—page number Italics—Reader Service number

A
Alumax Building Specialties, 74; 67
[G-L-D]
(717) 656-4106
American Standard, 48; 54 [G-E-L]
(800) 821-7700
Andersen Corp., 20-21; 18 [G-L]
Archibus, 204; 107
1-800-541-ARCH
Architectural Millwork, 215; 114
(316) 663-8375
Archsoft Consultants, 32Wf; 44
Armstrong, Cov.II-1; 1,2-3; 2
[G-D]
Atrium Door/Moulding Prods., Inc., 82; 71
(800) 527-5249

B
BeadeX, 32; 32 [G]
(206) 228-6600
Belzona Molecular, Metalife, Inc., 205; 108
Bilco Co., 32; 30 [G-E-I-L]
(203) 934-6363
Blue Giant Equipment Corp., 69; 64
[G]
1-800-USA-BLUE
Bradley Corp., 40; 50 [G-E-I]
(414) 251-6000
Buckingham-Virginia Slate Co., 32Ec; 35 [G]

Calcomp Systems Div., 189; 98 (800) 858-6384 Capaul Corp., Cov.III; 115 Cheney Co., 22; 22 [G] Chicago Faucet Co., 70; 66 [G-E] (313) 694-4400 Clairson International, 80; 70 [G-D] Clearprint, 191; 99 (415) 652-4762 CNA Insurance, 24; 25 (312) 565-2424 Compaq Computer Corp., 153 to 156 Consolidated Aluminum Corp., 158; 78 [G-I] (314) 878-6950 Cost Information Systems, 180-181; 94, 210-211 Crown Metal Mfg. Co., 22; 23 (312) 873-3833

D
Datagraphic Systems of Virginia,
Inc., 169; 87
Dover Elevator Systems, 94 [G]
(601) 393-2110
Dow Chemical Co., Styrofoam Brand
Prods. Div., 78; 69 [G-E-I]
(800) 248-2345
DuPont - Cordura Upholstery Fabric,
198-199; 106
(302) 999-3284
DuPont - Textile Fibers, 26-27; 27

E Edison Electric Institute, 85 to 88; 74
EFCO Corp., 76; 68 [G-E-I]

F Forrer Chemical, 171; 89 [G] Franke, Inc., 32Ee; 86 [G] (215) 822-8014 Futura Coatings, Inc., 83; 72 (314) 521-4100

G
General Electric Co., Lamp
Marketing Dept., 174-175; 91
GII - Eternit, Inc., 166; 84 [G]
Grace & Co., W.R., 23; 24, 25; 26, 89; 75 [G-I]
(617) 876-1400
GTE Sylvania, I/C Lighting, 208-209; 110
(617) 777-1900
Gyp-Crete Corp., 84; 73 [G-L]
(612) 478-6072

H
Haller Systems, 32Wc; 40
Hamilton Industries Drafting
Equipment, 160; 79 [G]
Hartco, Inc., 194-195; 104 [G-D-L]
(615) 569-8526
Haworth, Inc., 54
(616) 392-5961 ext. 3289
Holguin, 212; 111
Hubbell, Harvey, 178-179; 98 [E]
Hurd Millwork, 91 to 93; 77 [G-L]
1 (800) 224-4873

I IBM, 182-183; 95 Imperial Bronzelite, 164; 82 (512) 392-8957 Intergraph Corp., 170; 88 Iron Craft, Inc., 32Wf; 48 (415) 632-4612

K Kawneer Co., Inc., 11 to 13;  $\delta$  [G] Kroin, 171;  $\delta$  [G] (617) 492-4000 Krueger, 184-185;  $9\delta$  [G] Kynar Div. of Pennwalt Corp., 168;  $8\delta$  [E]

L
Laminated Safety Glass Association,
18; 14
Lapeyre Stair, Inc., 16; 12 [G-I]
Laticrete International, Inc., 52;
56 [G]
(800) 248-4788
LCN Closers Div. of Schlage Lock
Co., 62; 59 [G-E-I]
(815) 875- 3311
Leviton Mfg. Co., 6; 4
(212) 229-4040 ext. 6384
Lighting Services, Inc., 193;
102,103

For detailed data, prefiled catalogs of the manufacturers listed below are available in your 1985 Sweet's Catalog File as follows:

M Macmillan Book Clubs., Inc., 188 Manville - Holophane Div., 56; 57 [G-E-I-D] Marble Institute of America, 163; 81 Marvin Windows, 176-177; 92 [G] (800) 346-5128 McGraw-Hill Bookstore, 169 McNichols Co., 69; 68 [E-I] (800) 237-3820 Mercer Plastics co., Inc., 90; 76 Monarch Tile, 44; 52 [G] Monsanto Polymer Products, 65 to 68; 61 [G-E] (314) 694-2672 Morton Thiokol, Inc., Morton Chemical Div., 192; 100 [G]

N Naturalite, Inc., 50; 55 [G-I-L] (800) 527-4018 Normbau, Inc., 22; 19 [G-L] (312) 628-8373 Nucor Corp., 58-59; 58 [G]

O Owens-Corning Fiberglas, 48B to 48E; 20,21, 172-173; 90 [G-E-I-L] (800) 537-3476

P
Peerless Lighting, 34; 47
Pella Rolscreen Co., 206-207; 109
[G-D-L]
Pershing Square Management
Association, 17; 18
Philips CPMS, 64A; 62
Pioneer Plastics, 38; 49
Pozzi Window Co., 32Wb; 89 [G]
1-800-821-1016
PPG Industries - Glass, 196-197;
105 [G-E]
Prestressed Concrete Institute, 64;
60
(312) 346-4071

Rally Racks, 18; 16 (707) 938-4744 Rauland-Borg Corp., 167; 85 (312) 267-1300 Robertson Co., H.H., 14-15; 9 [G-E-I] (412) 928-7508 Rock of Ages Building Granite Div., 32Ef; 87 Roto Frank of America, Inc., 16; 10 [G] (800) 243-0898 (G) General Building & Renovation (green)

(E) Engineering & Retrofit (brown)

(I) Industrial Construction & Renovation (blue)

(L) Homebuilding & Remodeling (yellow)

(D) Contract Interiors (white)

Sanspray Corp., 165; 83 San Valle Tile Kilns, 32We; 42 Saunders-Roe Developments, Inc., 213; 113 Shakertown Corp., 32; 31 [G-L] (800) 426-8970 Shaw-Walker, 36; 48 Sloan Valve Co., Cov. IV; 116 [G-E-I] Spacesaver Corp., 69; 65 [G-I] (414) 563-6362 Stendig International, Inc., 32Wa; (212) 838-6050 Steel Joist Institute, 16; 11 Steelite, Inc., 32Eb; 34 [G-I] (412) 734-2600 Sto-Industries, 28-29; 28 [G] (802) 775-4117 Sun System Solar Greenhouses, 193; 101 [G] (516) 543-7600 Sunar/Hauserman, 30-31; 29 (203) 866-3100

T Tischler und Sohn, 32Ea; 33 [G-L]

U
United Airlines, 72
United States Gypsum Co., 5; 8,
19; 17 [G-E-I-L-D]
(312) 321-4180
U.S. Intec, 162; 80 [G-I]

V Venterama Skylight Corp., 32Na; 45 [G-L] (516) 931-0202 Vicretex Div. of L.E. Carpenter & Co., 186-187; 97 [G-D] (201) 866-2020 VIP Enterprises, Inc., 213; 112 [G] (800) 327-7479

W
Walker, 10; 7 [G-E]
(804) 485-1611
Weather Shield Mfg., Inc., 8; 5 [G]
(715) 748-2100
WilsonArt, 46; 58 [G-D]
(800) 433-3222
Wiremold Co., 42; 51
(203) 233-6251
Won-Door Corp., 32Sa; 46 [G]
(800) 453-8494
Worthington Group Ltd., 18; 15
(404) 873-1608

### Sales offices

### Main Office

McGraw-Hill, Inc. 1221 Avenue of the Americas New York, New York 10020

Publisher/Vice President Paul B. Beatty (212) 512-4685

Administrative Asst. Donna O'Reilly (212) 512-4686 Director of Business and Production Joseph R. Wunk (212) 512-2793

Director of Marketing Camille Padula (212) 512-2858

Classified Advertising (212) 512-2556

### District Offices

Director of Sales/East George Broskey

3 Parkway Philadelphia, PA 19102 (215) 496-3821

4000 Town Center, Suite 770

### Atlanta

4170 Ashford-Dunwoody Road Atlanta, Georgia 30319 Gregory Bowerman (404) 252-0626

607 Boylston St. Boston, Massachusetts 02116 Louis F. Kutscher (617) 262-1160

### Chicago

645 N. Michigan Ave. Chicago, Illinois 60611 Anthony Arnone, (312) 751-3765 Cheryl L. Shores, (312) 751-3705

Edward R. Novak, (312) 658-7133 ER&J Associates, Inc. P.O. Box 348, Algonquin, IL 60102

### Cleveland

55 Public Square Cleveland, Ohio 44113 George Gortz (216) 781-7000

7400 S. Alton Ct. Suite 111 Englewood, Colorado 80112 John J. Hernan (303) 740-4634

4000 Town Center, Suite 770 Southfield, Michigan 48075 Thomas J. Shaw (313) 352-9760

### Vice President Market

Development Federal Government Paul R. D'Armiento 1750 K Street NW Suite 1170 Washington, D.C. 20006 Director of Sales/West

John W. Maisel Southfield, MI 48075 (313) 352-9760

### Houston

7600 W. Tidwell, Suite 500 Houston, Texas 77040 Lockwood Seegar (713) 462-0757

### Los Angeles

3333 Wilshire Blvd., Suite 407 Los Angeles, California 90010 Stanley J. Kassin (213) 487-1160

### New York

1221 Avenue of the Americas New York, New York 10020 Theodore C. Rzempoluch (212) 512-3603

### Philadelphia

Three Parkway Philadelphia, Pennsylvania 19102 Blair McClenachan (215) 496-3829

6 Gateway Center, Suite 215 Pittsburgh, Pennsylvania 15222 George Gortz (412) 227-3640

### San Francisco

425 Battery Street San Francisco, California 94111 Stanley J. Kassin 1 (800) 621-7881

### Stamford

777 Long Ridge Road Stamford, Connecticut 06902 Louis F. Kutscher (203) 329-3001

Cost Information Systems McGraw-Hill Information Systems Co.

Percival E. Pereira P.O. Box 28 Princeton, N.J. 08540 Toll Free 800/527-5295 N.J. (609) 426-7300

### **Overseas Offices**

### Frankfurt/Main

(202) 463-1725

Elsa-Brandstroem Str. 2 Frankfurt/Main, Germany

### Sheffield

146 West St. Sheffield S14ES, England

### Milan

Via Baracchini No. 1 Milan, Italy

17, rue Georges Bizet 75 Paris 16e, France

2-5, 3-chrome Kasumigaseki, Chiyoda-ku Tokyo, Japan

### South America

Empresa Internacional de Comunicacoes Ltda. Rua da Consolação, 222 Conjunto 103 01302 Sao Paulo, S.P. Brasil

# Revolutionary

Architectural Millwork offers you a beautiful design solution.

### **NOT STEEL!** MOOD!



### Guardwood® hardwood door frames. U.L. approved 20-minute fire rated.

Now you can preserve design aesthetics and still meet 20-minute fire code with affordable Guardwood solid hardwood frames and casings. Your imagination is limitless with over 50 of the world's finest hardwood species to select from. Design any grain, tone, color or mood and we will meet your specifications. See our brochure in Sweet's, 8.3 ARC.

### Builder tested and approved.

Thousands of Guardwood door frames have been installed in projects from coast to coast. So when you select Guardwood you know you're getting a proven product from an industry leader.

Let us show you what a beautiful solution and good investment Guardwood can be. Send for a free brochure, specifications and installation list.

If you need a quote call us, our computerized pricing system enables us to get the information you need in one day if necessary.





Circle 114 on inquiry card

### **READY TO DO BUSINESS?**

# Architectural Record Record introduces Sweet's Sweet's 800.

ARCHITECTURAL RECORD presents BUYLINE\*
—the toll-free telephone information service for construction product manufacturers and readyfor-business specifiers.

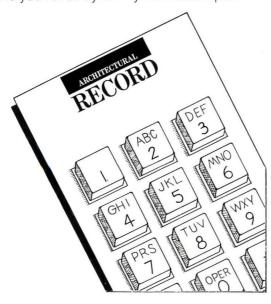
### All you need is a phone.

Here's how it works. You see an ad in ARCHITECTURAL RECORD. You want to specify the product. Call the toll-free BUYLINE® number:


### 1-800-447-1982

any time of the day...any day of the week... 365 days a year.

You will immediately receive the name, address, and telephone number of the nearest sales representative...and you're ready to buy. It's that simple.



# Use your STAC card!



eed product information fast? Your Architectural Record Subscriber Telephone Access Card can help speed information to you about any product or service in these pages.

When you key your more-information requests directly into our computer via touch-tone telephone—through Architectural Record's *exclusive* STAC system—you save days, even weeks of mail-delivery, handling and processing time.

The day after you call, advertisers can access your request by phone from our computer, and begin the process of mailing you the materials you requested. When you need information for a right-now project, fast, free help is as close as your STAC card. And STAC service is available to you 24 hours a day, seven days a week.

### **BEFORE YOU DIAL:**

- Write your STAC ID number, as imprinted on your STAC card, in the boxes in Step 4 below. Do not add 0s.
- 2. Write the Reader Service numbers for those items about which you want more information in the boxes in Step 6 below. Do not add 0s.

### CALL STAC:

3. Using a standard touch-tone telephone, call 413/ 442-2668, and follow the computer-generated instructions.

### ENTER YOUR STAC NUMBER AND ISSUE NUMBER:

When the recording says, "Enter your subscriber number..." enter your STAC number by pushing the numbers and symbols (# or \*) on your telephone keypad. Ignore blank boxes. Enter:

		$\Box$				#	#
$\Box$	$\Box$	$\overline{}$	-	-	$\Box$	"	11

**5.** When the recording says, "Enter magazine code and issue code..." enter these numbers and symbols:

2 5 # 3 6 # #

### **ENTER YOUR INQUIRIES:**

6. When the recording says, "Enter (next) inquiry number..." enter the first Inquiry Selection

Number, including symbols, from your list below. Ignore blank boxes. Wait for the prompt before entering each subsequent number (maximum 17 numbers).

1.		#	#
2.		#	#
3.		#	#
4.		#	#
5. 🗌		#	#
6. 🗌		#	#
7.		#	#
8.		#	#
9.		#	#
10.		#	#
11.		#	#
12.		#	#
13.		#	#
14.		#	#
15.		#	#
16.		#	#
17.		#	#

### **END STAC SESSION:**

When you have entered all you Inquiry Selection Numbers and the recording prompts, "Entenext inquiry number," End the call by entering:

	9	1	#	#
$\Box$			"	"

If you are a subscriber and need assistance, call 212/512-3442. If you are not a subscriber, fill out the subscription card in this issue, or call Architectura Record Subscription Services at 914/628-0821.

	Soundsoak 60™ Acoustical Wall Panels	CapCell™ Acoustical Wall Panels
Washable Standard Finish	NO	YES
C.O.M. Option	NO	YES
Standard Colors	16	40
Noise-Reduction Coefficient (NRC)*	.60	.70
Speech Privacy Range*	.69	.85
Square or Radiused Edge Detail	NO	YES
Impact-Resistant Honeycomb Core	NO	YES
Velcro® Reusable Mounting	NO	YES
Matching Wall Covering	NO	YES
National Distribution	YES	YES

Armetrona

Canaul

# CapCell 10 Soundsoak 1

The facts are on the table. When you put Capaul's CapCell Acoustical Wall Panels up against the comparably priced Armstrong Soundsoak 60™, CapCell wins all the contests that really count. Like better acoustical performance. Richerlooking woven fabric that resists the toughest punishment and stains. More standard color choices—plus a C.O.M. option for virtually unlimited design possibilities. And our exclusive Velcro® mounting system makes CapCell the most portable, practical panel anywhere.

In fact, CapCell's advantages are too important to keep quiet any longer. And too good to pass up on your next acoustical wall treatment. To find out why more and more designers are including CapCell in their specifications write Capaul Corporation, 1300 Division Street, Plainfield, IL 60544, or call Capaul toll-free today.

Ten to one, you'll be glad you did.

Have a project that can't wait? Call 1-800-421-8368 for more information. In Illinois call 815/436-8503.





<sup>\*</sup>Panel mounted directly against wall.



### "There's no gambling on efficiency or comfort in the Tropicana Hotel and Casino with Sloan OPTIMA® No-Hands system."

Atlantic City's Tropicana Hotel and Casino never leaves the service and accommodations of its patrons to chance. Their concern for comfort and cleanliness amid the glitter of neon and mirrors was the main



reason for installing Sloan OPTIMA® No-Hands

automated flushometers in the casino washrooms.

A Sloan OPTIMA system uses an electronic device to "sense" the user and automatically flushes the sanitary fixture—or turns the faucet or appliance on or off—only as needed. This insures that faucets and hand dryers are turned off after use and eliminates unflushed urinals and toilets.

The results: Improved comfort and convenience for patrons with more sanitary washrooms. Reduced costs for management with fewer repairs, reduced water usage and less daily maintenance.

The Sloan OPTIMA system meets all building code requirements and installs easily—and unobtrusively—in any new or retrofit situation. The

system also adapts to soap dispensers, hand dryers, shower heads, and more.

Ask your Sloan representative about Sloan No-Hands automated systems. Or write us.



SLOAN VALVE COMPANY
10500 Seymour Avenue, Franklin Park, IL 60131

A Tradition of Quality and Pride