TOKYO BUZZ CLUB'S CULTURE COPING

POSTRIO RESTAURANT'S RIBBON EGGS


MEXICAN HATDANCE'S PALE PERFECTION

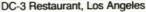


Introducing something you'll never see again: Invizilite

It's halogen! Finally – true white light is available in a strip. One that's *functional*, not just decorative. It's Invizilite®: so new and different, it's patented! It uses miniature 7W tungsten-halogen bulbs on 8" or 4" centers, for clean, white, usable light. Plus the low voltage, low heat and long bulb life that are making halogen the industry standard.

> It's flexible! It curves, up to 180°; it bends at right angles. Its size alone means Invizilite fits places you couldn't reach before: it's only ½" wide, and comes in lengths up to 20'. With its adhesive back, you can attach it almost anywhere.






That means you can conceal Invizilite almost anywhere. Coves and niches and nooks. Stairs and bannisters and cabinets. You can even focus attention on the finest crystal, and bring out the brilliance of jewelry or art objects (and do it without excessive heat). And all CSL Lighting halogen products are dimmable, too.

> Invizilite doesn't replace anything you've been using...because no other product can do what this one can. See Invizilite, for the first time, at your local showroom. Or contact CSL for your nearest distributor.

> > You may never see Invizilite again. But you'll applaud its effects for a long, long time.





Hilton Hotel, Chicago

Light years ahead.

25070 Avenue Tibbetts, Valencia, CA 91355 • (805) 257-4155 • FAX: (805) 257-1554 Circle No. 1 on product card.

It pays to compare.

Compare the construction of our rugged, extruded aluminum track sections. Scrutinize the high quality paint and the mirror-like plated finishes on our line and low voltage track fixtures. Try to match our simple, easy to install recessed housings in fluorescent, incandescent, low voltage and HID light sources. Or the many high quality trim options.

> When you're done comparing, who wins? You do! Because our quality and service are very affordable. We do it by selling direct from the factory to electrical contractors and distributors.

But don't just compare our track and recessed lighting. Take a good look at our outdoor, security and industrial lighting too. You can start your comparison right now with just a phone call. We'll answer your technical questions and send you a free catalog.

800-558-7883 In Wisconsin: 800-236-7500



Circle No. 2 on product card.



VOLUME 4, NUMBER 2



COVER PHOTO BY STEINKAMP/BALLOGG CHICAGO



34 MUTS, BOLTS,

DESIGN FEATURES

- 22 SEVEN COURSE SERENDIPITY Chicago-based designers Bill Aumiller and Keith Youngquist share insights on how layered yet cohesive design elements have been incorporated into Hatdance, Scoozi, and Zarosta Grill Restaurants
- 28 TOKYO'S BUZZ CLUB Ken Billington reveals how he coped with cultural differences while designing colorful and kinetic lighting effects for this surrealistically themed Japanese video club
- 34 **NUTS, BOLTS, IMAGINATION** Copper-ribbon "eggs," lavender neon, and hand-blown glass pendants have been created by Pam Morris to grace Postrio, San Francisco's latest dining hotspot
- 38 LIGHT FARE An uplighted vaulted ceiling, and French Country decorative sconces are used by Kevin White to achieve a soft, warm, "candlelit feel" in New York City's Restaurant Bouley

PLANNING & TECHNIQUE

16 CREATING A VIEW WITH LANDSCAPE

LIGHTING Whether the landscape is spacious or compact, Janet Lennox Moyer's tips on balancing interior and exterior light levels will help enhance the property's best and most beautiful features

COLUMNS

- 6 EDITORIAL Seeing The Shape Of Light
- 8 CALENDAR
- 10 SPOTLIGHT Bollards Highlight Topeka's Hypermart
- 14 **SPOTLIGHT** Orthodontic Office Embraces Colorful Concept
- 41 NEW PRODUCTS
- 46 PRODUCT LITERATURE
- 47 PRODUCT REVIEW
- **48 MARKETPLACE CLASSIFIEDS**
- 49 INDEX TO ADVERTISERS
- 50 **REFLECTIONS** Air Bubbles and Metal Sails At Expo '92



ARCHITECTURAL LIGHTING (ISSN 0894-0436) is published monthly by Gralla Publications, a member of United Newspapers Group, 1515 Broadway, New York, NY 10036. Phone (212) 869-1300. **Subscriptions:** U.S. and possessions—1 year (12 issues) \$54; 2 years (24 issues) \$86. Canadian—1 year \$97; 2 years \$167. Other foreign—1 year \$125; 2 years \$215. Single copy price: U.S.—\$8 plus postage; outside the U.S.—\$10 plus postage. **Subscription Information and Address Changes:** Write to ARCHITECTURAL LIGHTING, Circulation Dept., 1515 Broadway, New York, NY 10036. Allow 4 to 6 weeks for change of address; provide old mailing label and new address, including ZIP or postal code. **POSTMASTER:** Send address changes to ARCHITECTURAL LIGHTING, Circulation Dept., 1515 Broadway, New York, NY 10036. Second class postage paid at New York, New York and additional mailing offices. ¹⁰ Copyright 1990 Gralla Publications. All rights reserved.

The First Family of Low Voltage Outdoor Lighting

Ist in the INDUSTRY We invented the 12-volt outdoor lighting system over 25 years ago and have built our reputation on innovation ever since. Our many new products and constant improvements have kept Nightscaping the industry leader with the best low voltage outdoor system you can buy. t in SERVICE

Nightscapin

Our technical staff is always ready to assist you in the design process and to answer your design questions effectively. With our nationwide network of distributors ready to serve you, Nightscaping products are easy to use – and factory support is as near as your phone.

Call us for a catalog.

First and Finest in 12-Volt Outdoor Lighting

We're Also Proud Of Our Spanish Arabians

Nightscaping

LORAN INCORPORATED 1705 East Colton Avenue • Redlands, California 92373 • (714) 794-2121 Circle No. 3 on product card.





Imagine this Spacebird airborne and soaring, elegantly floating in orbit, it's brilliant light beam emulating the sun. When docked to LSI track, it's identified as our SB16.

For a SB 16 series information kit, write on your letterhead to: Lighting Services Inc Industrial Park, Route 9W, Stony Point, N.Y. 10980



Publisher

Editor Wanda P. Jankowski Executive Editor Charles Linn, AIA

Managing Editor
Catherine Schetting Salfino

Assistant Editor Christina M. Lamb

Art Associate Ronald M. Gabriel

Production Director: Barry Miller Assistant Production Director: Susan Benvenuto Assistant Production Manager: Jill Abramson Group Circulation Manager: Brenda Boothby Classified Ad Director: Nancy Leffler Berman Corporate Art Director: Richard Zoehrer Director of Marketing: Michael Hyman Marketing Services Director: Thomas Flannery Marketing Services Manager: Ken Charney Market Research Manager: Robert Leibson Market Research Manager: Selma Book Market Research Assistant: Christine Lafemina Central Marketing Services Director: Gloria Marshall Merchandising Services Manager: Jennie Clay

Editorial Advisory Board

Charles C. Benton; Alfred R. Borden IV, IALD; John R. Brass, IALD, IES; Carol Chaffee, IALD, IES; David L. DiLaura, FIES; M. David Egan, PE, FASA; Raymond Grenald, FAIA; David Lord, PhD, MIES; Mojtaba Navvab, MIES; Fran Kellogg Smith, ASID, CSI

Advertising Representatives **Art Golden**, Publisher Gralla Publications 1515 Broadway New York, NY 10036 (212) 869-1300 FAX 212-302-6273 TELEX #6973314GRAL

William Loeb, Midwest/Eastern Sales Gralla Publications 6160 N. Cicero Avenue Suite 122 Chicago, IL 60646 (312) 545-0700

Doyle Peck, West Coast Sales Gralla Publications 6355 Topanga Boulevard Suite 246 Woodland Hills, CA 91367 (818) 348-1943 FAX: (818) 346-7222

Publishing Vice President Real Estate, Design & Construction Group: Mark Gross

Gralla Publications

Chairman of the Board: **Clifford D. Jakes**; President/Chief Executive Officer: **Robert N. Boucher**, Jr.; Vice President/Chief Financial Officer: **Daniel J. Mills**; Vice President/Operations: **Morton Silverman**; Vice President/Gralla Expositions: **Harvey Owen**; Vice President/Editorial Director: **Dan Shannon**; Vice President—Special Projects: **Milton**

Gralla; Executive Consultant: Lawrence Gralla; Publishing Vice Presidents: Jane Edelstein, Mark Gross, Stephen G. Stoneburn


Other Gralla Publications


Bank Systems & Technology, Commercial Property News, Contract, Corporate Travel, Facilities Design & Management, Gift & Stationery Business, Health Care Systems, Impressions, Kitchen & Bath Business, Meeting News, Multi-Housing News, National Jeweler, Premium/ Incentive Business, Resorts & Incentives, Sew Business, Sporting Goods Business, Travel Agents Marketplace, Trendings. Advisory Enterprises Division: Contact Lens Forum, Ophthalmology Management, Optometric Management.





norbert belfer lighting







orbert Belfer Lighting, the architectural lighting designers source for specification grade linear and specialty lighting . . . products that curve, twist and flex . . . that pinpoint, highlight and accent.


- Low voltage lighting products
- Cove and valance light strips
- Marquee and facade accents
- Halogen wall and ceiling luminaires


We offer staff engineers for technical and planning assistance and a reputation for timely delivery, quality workmanship and budget cost control.

We invite your inquiry. Call or write.


norbert belfer lighting

1703 Valley Road, Ocean, NJ 07712 FAX (201) 493-2941 • (201) 493-2666 Circle No. 5 on product cord.













Hanover Lanterns '89 catalog supplement #9037 includes 7 <u>NEW</u> series of cast aluminum lanterns, some with beveled glass and solid brass accents, additions to the Terralight landscape lighting line, plus in-ground burial ballast housings with H.I.D. accent spot/floodlites.



Circle No. 6 on product card.

EDITORIAL

Seeing The Shape Of Light

common observation among a growing number of lighting designers is that clients and other design professionals less deeply involved in lighting seem to be placing an increasing emphasis on what fixtures look like in a space, accompanied by a detrimental, diminishing concern for what the light from those fixtures does to the space.

Fixtures are easy to see, to touch, and even to visualize light isn't. So how does one better understand what light looks like?

Robert Prouse, lighting designer with H.M. Brandston & Partners Inc., has developed an illustrated "Shapes of Light" glossary to encourage the mental visualization of types of lighting effects. Entitled "Beams And Blobs—Seeing The Shape Of Light," it will be featured in next month's issue.

Another way to understand light is to see it first-hand in a place like the Reggiani Light Gallery in New York City.

"We are selling lighting effects, not fixtures," says Barry White, vice president, Reggiani USA Inc. Illumination. The gallery is an experiment for Reggiani, set up to educate both consumers and design professionals, according to White.

"We want people to understand the product and the results before they specify," White says. "Many don't understand accent lighting, for example, and mistakenly try to use it as a general lighting source."

The Reggiani Light Gallery is also an experiment because although the works of art on display are for sale, the lighting fixtures are not sold on the premises.

Here's to "seeing the light."

WANDA JANKOWSKI EDITOR



THE REGGIANI LIGHT GALLERY, 800A Fifth Avenue, New York, NY, opened in Fall 1989. It provides a showcase for Reggiani lighting forms via application-type settings that feature fine art objects, jewelry and fashion, and furniture. Babi D. Sommer has been appointed the gallery's manager.

A TOWERING ACHIEVEMENT.

TAKE KEITH THOMPSON'S EXPRESSIVE TALENT. ADD THE INNOVATIVE LIGHTING TECHNOLOGY OF FIBERSTARS. YOU'VE GOT A BRILLIANT COMBINATION, AND THIS YEAR'S I.E.S. INTERNATIONAL WINNER FOR EXCEL-LENCE IN OUTDOOR LIGHTING.



illuminators allow longer runs of

fiberoptic light on

this '89 Waterbury Award winner.

FIBERSTARS' NON-ELECTRIC BANDS OF FIBER-OPTIC LIGHT GAVE KEITH THE ELEGANT, LEAN LINES HE DESIGNED, WITH THE NON-GLARING SUBTLETY HE DESIRED.

H.I.D. PROJECTION UNIT, UL-APPROVED FIBERSTARS PRODUCES EVEN BRIGHTER LIGHT, AND LONGER LAMP LIFE. AND, LIKE KEITH, YOU CAN DESIGN WITH A BRILLIANT PALETTE; CHOOSE FROM A RANGE OF


COLORS WITH THE OPTION TO CHANGE CONTIN-UALLY FROM ONE TO ANOTHER.

THERE'S NOTHING TO BREAK OR BURN OUT, SO YOU CAN ILLUMINATE INACCESSIBLE AREAS EASILY-AND ECONOMICALLY. (OUR NEW 301 LIGHT PROJECTION UNIT DRAWS A MERE 1.8 AMPS.) AND FIBERSTARS' PLIABLE, UNBREAKABLE MATERIALS WORK ANYWHERE-UNDERWATER, AROUND CURVES, WHEREVER YOUR IMAGINATION LEADS YOU. WHICH FOR KEITH WAS RIGHT TO THE TOP.

FOR MORE INFORMATION, CALL 1-800-FBR-STRS or write: 47456 Fremont BLVD., FREMONT, CA 94538




Circle No. 7 on product card. See us in Sweets. ©1990 Fiberstars





CALENDAR


When you want the finest . . .



Circle No. 8 on product card.



Relampable Tubular Lighting Select from a wide variety of styles



SYLVAN DESIGNS, Inc. 8921 Quartz Ave., Northridge, CA 91324 (818) 998-6868

CONFERENCES & EXPOSITIONS

MARCH 19-22 NCGA '90. Anaheim Convention Center; (703)698-9600.

MARCH 23-26 1990 WAVM Market. Showplace Design Center, San Francisco; (415)431-1234.

MARCH 23-28 Furnidec '90. Helexpo Fairgrounds, Thessaloniki, Greece; 031-222.233.

MARCH 30-APRIL 1 Seventh Annual Advanced Residential Construction Conference and Exhibition. Leominster, MA; (802)254-2386.

APRIL 8-11 National Lighting Conference. Robinson College, Cambridge, England; CIBSE, Lighting Division, Conference Committee, Delta House, 222 Balham High Road, London, SW12 9BS, England; 91-6755-5211.

APRIL 10-12 Lightfair. New York Hilton, New York City; (404)220-2107.

APRIL 11-12 Southwest Builds '90. Phoenix Civic Plaza, Phoenix, AZ; (213)477-8521.

MAY 19-22 AIA Conference. Houston; (202)626-7396.

JUNE 14-16 Lighting World/ Chicago. McCormick Place, Chicago; (212)391-9111.

JUNE 18-20 16th Annual Conference of the Solar Energy Society of Canada. World Trade Convention Centre, Halifax, Nova Scotia; (613)236-4594.

JUNE 19-21 International Lighting Exposition. Metro Toronto Convention Centre, Toronto, Ontario, Canada; (416)890-1846.

SEMINARS & WORKSHOPS

MARCH 7 Chicago Illumination Design Awards, (IES seminar). Merchandise Mart, Chicago; (312)527-7981.

MARCH 13 Landscape lighting, (DLF event). San Francisco; (415)626-1950.

MARCH 13 IIDA Award Presentation. Stevenson Haus, Hazel Park, MI; (313)237-9038.

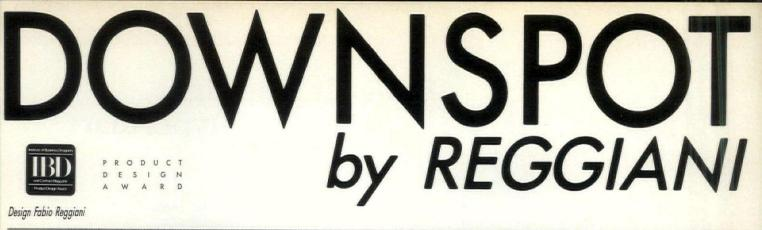
MARCH 14 Wiring and controls, (IES course). San Francisco; (415)495-7711.


MARCH 15 Recent physiological findings affecting lighting designs, (IES event). Golden Gate Park, San Francisco; (415)495-7711.

MARCH 17 Landscape lighting, (IES workshop). San Francisco; (415)982-9832.

MARCH 19-21 "Reflector Design—Theory and Practice." Stapleton Plaza Hotel, Denver; (508)745-6870.

APRIL 5 Lighting Building Exteriors," (IES seminar). Merchandise Mart, Chicago. (312)527-7981.





Low Voltage MR11-MR16-35-75W Low Voltage Superspoi-50W & Par36 50W

Single Ended Tungsten Halogen 100W Linear Double Ended Tungsten Halogen 100-300W Metal Halide-Single Ended HG 100W-Sylvania 70-

HQT-Double Ended 70-150W Linear Tungsten Halogen 100-300W High Pressure Sodium 70-100-150W White-Son

U M

NC

DOWNLIGHT+SPOTLIGHT=DOWNSPOT

ADJUSTABLE V 60° VERTICAL C 356° HORIZONTAL . FOUR SIZES IN ONE UNIFIED DESIGN



POLYBLOK - New system for ventilation and lamplglass retention Downspots are UL listed and IBEW made. Two recessed

housings accomodate entire series - 3-5/8" recess depth for MR16, Par36, and linear halogen, HQI. Metal Halide and HPS-8" recess depth.


Specification catalog available covering complete "Downspot" Series.

Circle No. 10 on product card.

ACTORY: 65 RIVER ROAD - NEW WINDSOR, NY 12550 - PHONE 914565-8500 - FAX 914-562-3082 SHOW ROOM: REGGIANI LIGHT GALLERY - BOOA FIFTH AVENUE, NEW YORK, NY - PHONE 212-421-0400

SPOTLIGHT

Bollards Highlight Topeka's Hypermart



LIGHT UP THE BARREL: Metal halide lamps light the entryway of the Hypermart (above) and, used in bollards, illuminate the exterior of this giant-sized general merchandise and grocery store (below right).

DETAILS

PROJECT: HYPERMART*USA LOCATION: TOPEKA, KS CLIENT: WAL-MART STORES, INC., BENTONVILLE, AR; DOUGLAS BRYANT, senior staff architect; MARK ENDECOTT, staff architect LIGHTING DESIGNER: LARSEN ENGINEERING, INC., Columbus, OH

ARCHITECT: BSW ARCHITECTS, TULSA, OK; JANET S. MERK, AIA, studio principal

ELECTRICAL ENGINEER: JT/A, INC., TULSA, OK; JOHN D. TRUSKETT, PE, principal

PHOTOGRAPHER: JON PETERSEN, JON PETERSEN PHOTOGRAPHY LIGHTING MANUFACTURERS: HOLOPHANE CO., INC.; GTE SYLVANIA, INC.: exterior light bollards; STERNER LIGHTING SYSTEMS, INC.; GTE SYLVANIA, INC.: entry (inside barrel vault); HOLOPHANE CO., INC.; GTE SYLVANIA, INC.: exterior screenwall.


BACKGROUND: The hypermarket concept, which is based on a warehouse merchandise approach, was begun by the Carrerfour grocery in France in 1960. Wal-Mart's flagship Hypermart*USA in Garland, TX, was christened in December 1987, after 11 months of design and production teamwork by Wal-Mart and BSW Architects. The HyperMart complex contains general merchandise and large grocery sections with 50 checkout lanes, as well as leased space offering services from banking to child care, rest areas, and a food court. **DESIGN PROCEDURE:** From previous projects, the WalMart/BSM team developed a service-oriented Project Delivery System which documents responsibilities, lines of communication, timetables, and procedures. BY CHRISTINA LAMB ASSISTANT EDITOR

CHALLENGE Wal-Mart Stores wanted to illuminate the exterior of its 222,500-square-foot discount/grocery store, Hypermart*USA, in Topeka, KS, maximizing its visual appeal, while minimizing electrical costs.

DESIGN/TECHNICAL CONSIDERATIONS The clients requested that the lighting not obstruct the store's sign and blend with the lighting in the adjacent parking lot.

METHOD Bollard fixtures, rather than poles, are placed in the center section of the building to highlight the sign. The easily-maintained bollards utilize 400-watt metal halide lamps and are made of glazed concrete block, resistant to damage by shopping carts and delivery trucks. Aesthetically, the bollards create a uniform appearance: they are the same width and color as the delivery doors. Also, the same lamp type is used in the adjoining parking lot, so there is no transition in color. Exterior screen walls, on both sides of the center section, are illuminated by 175-watt metal halide lamps and the barrel vault, by using 250-watt metal halide lamps and full-height entrance glazing, becomes an additional exterior lighting source.

CONCLUSION The project, from design development to grand opening, was completed in less than a year. The clients have opted to use the same lighting techniques in designing other Hypermarts nationwide.



ILLUMINATING **READING**.

IF YOUR DESIGNS **REQUIRE LIGHT, EVERYTHING** YOU NEED IS IN HERE.

GENERAL LIGHTING PRODUCT CATALOG

The OSRAM General Lighting Catalog is a thorough source of information on every one of our energy saving lamps for general, task and accent lighting.

It features complete specifications for each lamp, including luminance, efficiency and dimensions-and detailed schematics too.

In the guide you'll learn more about:

BI-PIN Lamps: Bi-Pin tungsten-halogen incandescent low voltage lamps offer a high luminous efficacy



of up to 25 Im/W-for concentrated light in a sturdy, compact package. They are available in both axial and transverse filament construction to accommodate a wide range of reflector designs. They are the perfect fit to light small spaces and burn in any position, and have a lifespan of more than 2000 hours. The Bi-Pin is suitable for wall decorations as a working or supplementary light, for small showcases, and for highlighting in store windows, museums and galleries.

HQI Lamps: HQI metal halide lamps offer a high luminous efficacy and the highest level of CRI available. Their long life, high lumen output and low heat radiation make them the right choice for



indoor lighting systems in showrooms, store windows, trade shows, hotels and restaurants-any place where high quality and economical operation are a requirement.

PAR-36 Lamps: A unique aluminum reflector is responsible for the tungsten halogen PAR-36 lamp's light weight and antiglare characteristics. It offers excellent color rendition, a 2000 hour life and tight beam control. Applications include: display

OSRAM and accent, landscape.

track and downlighting, disco and spot lighting.

DULUX® D Compact Fluorescents: DULUX D

is a single-ended compact fluorescent that lasts more than 10 times longer, and consumes up to 75% less energy than a comparable incandescent, while providing the same light output. The DULUX D combines quality of light, excellent color and a high lumen package, making it suitable for small, unconventional fixtures, shallow downlights and modern lighting systems. The DULUX D is available in 2700 K, 3500 K and 4100 K color temperatures, and in

OSRAM lamps have a reputation as the standard that others follow. If you're the kind of designer who likes to lead the way, you should make them your standard. Whether you're lighting a space, or designing a new fixture, we'll work with you to make it better than you would ever imagine.

standard and dimmable versions.

For your personal copy of the catalog write or call OSRAM Corporation, P.O. Box 8116, Trenton, NJ 08650.

1-800-338-2542. In Canada, call 1-416-673-1996.



TECHNOLOGY BROUGHT TO LIGHT

OSRAM

If you're not specifying MagneTek energy-efficient ballasts,

Magnélèk energy-efficient ballasts can help your clients reduce lighting energy costs by up to \$2 per fixture per month. Payback is typically less than two years. And that's just for starters.

The average life of MagneTek energy-efficient ballasts is double that of conventional ballasts, so ballast maintenance costs are cut in half. Cooler operation reduces air conditioning requirements. And since less energy is needed for lighting, more power is available for adding computers, copiers, production machinery and other equipment, particularly in buildings with energy consumption limits.

fluorescent lights may not be all your clients are burning.

Magnélèk lets you give clients the widest choice of energyefficient ballasts, all complying with the new Federal energy law. You can specify the right one for your clients' capital and operating requirements. Depending on lamp type and kilowatt hour rate, they can save up to:

- □ 28% with low cost Universal[™] CBM certified energy-efficient electromagnetic ballasts.
- □ 35% with our Universal Plus[™] ballasts which combine electromagnetic and electronic technology.
- □ 42% using our premium Triad[™] electronic ballasts. With over

a decade of proven performance, we have millions more electronic ballasts in the field than all our competitors combined.

Magnélèk energy-efficient ballasts offer optional performance features like multi-level dimming for even greater energy savings and parallel circuitry for single-lamp replacement convenience. We back them with a full 3-year warranty covering ballast and replacement labor.

Call us at 1-800-BALLAST, or write Magnelek, PO. Box 3028, Paterson, NJ 07509 for information. Unless your clients don't mind burning their money every time they burn their lights.



MagneTek means energy-saving ballasts.

Circle No. 12 on product card.

SPOTLIGHT

Orthodontic Office Embraces Colorful Concept

BY CHRISTINA LAMB ASSISTANT EDITOR

CHALLENGE Dr. Clarke Stevens, DDS, wanted his orthodontic office in Omaha, NE, to be pleasant—a place that would make his patients want to return.

DESIGN/TECHNICAL CONSIDERATIONS "We introduced splashes of primary colors into a bright open space," says Scott Oglesby, AIA, architect and lighting designer for the project. This creates more of a diversion for patients who return several times to have their braces adjusted. While colorful lighting may provide a "pleasant distraction" for those in the chair, it is especially important that sufficient task lighting be provided for the orthodontist.

METHOD The coordination of lighting and contemporary furniture creates a distinctive atmosphere in the treatment area. Neon lights match both the chairs and the orthodontic tool handles below each fixture. The surrounding spacewalls, ceiling, cabinets-are a subdued white to accentuate the impact of the colors. Above each chair, four 2 foot x 2 foot parabolic troffers, containing two U lamps, provide the required task lighting. The fixtures are efficient, easily maintained, and are controlled independent of the neon lights. In addition to the fixtures, an extensive use of daylightingclear, double glazed windows—and mirrors help to produce a bright space.

CONCLUSION The bright and colorful treatment area creates a comfortable, interesting atmosphere that aims to occupy the patients with thoughts other than braces. This project, completed in approximately six months, has been awarded the 1989 Edwin F. Guth Memorial Award of Merit of the International Illumination Design Awards Program of the IFSNA



PROJECT: ORTHODONTIC OFFICE LOCATION: OMAHA, NE CLIENT: DR. CLARKE STEVENS, DDS, ARCHITECT: APA ARCHITECTS.


SCOTT OGLESBY AND IVAN VRTISKA LIGHTING DESIGNERS: SCOTT OGLESBY, AIA, AND IVAN VRTISKA, AIA CSUCCS

MS

ELECTRICIAN: BENDER ELECTRIC PHOTOGRAPHER: MIKE WHYE LIGHTING MANUFACTURERS:

LITHONIA LIGHTING: parabolic troffers; HALO: downlights; ALKCO: undercounter fluorescent lights; OMAHA NEON SIGN CO., INC .: neon fabricators

TECHNIQUE: Colorful neon and bright fluorescent lighting create a pleasant and workable atmosphere. **PRIMARY OPTION: Neon adds** dashes of primary colors to the dental work area (above) and reception area (below).



HADCO's Latest Landscape and Decorative Product Introductions



HADCO's newest Landscape Lighting offerings include low voltage Step Lights, new Spread and Flood fixture designs, Mushrooms and Tulips in Cast Bronze and low voltage Decorative Post Fixtures.


We also have a new NightLife Landscape Video that shows just how easy it is to install landscape lighting and the beautiful effects that can be achieved from HADCO's extensive line.

Our new NightForms Outdoor Decorative catalog includes brilliant Solid Brass

fixtures with beveled glass, several elegant series in Cast N' Brass and Cast N' Copper, new standard powdercoat finishes in Rustic Red and Almond and a line of portable Patio Post Lights.

Contact Your HADCO Sales Representative or call HADCO for your copy of the new NightForms Decorative catalog and a copy of our NightLife landscape video.

For your best choice in landscape lighting and decorative fixtures, choose HADCO!




A GENLYTE COMPANY The Leader in Lighting

100 Craftway P.O. Box 128 • Littlestown, PA 17340 • Phone: 717-359-7131 • FAX: 717-359-9289

TECHNIQUE

Creating A View With Landscape Lighting



SEEING THE INS AND OUTS: The interior and exterior for this living room are carefully balanced for viewing both from the inside and outside. The interior lighting includes separate controls for all vertical surface illumination. PHOTOS BY MARY NICHOLS

ASID, IES

The author is principal of Jan Moyer Design, Berkeley, CA.

Revealing a view is the essence of landscape lighting. Skillful lighting techniques can show off a garden for people who are viewing it from both inside and outside.

Landscape lighting affords people a view into their gardens when they cannot be used at night due to inclement weather. Properly coordinated lighting also visually expands the landscape, and eliminates the black mirror effect of windows at night.

Even in the summer, creating a view is the major purpose of landscape lighting. When out in the garden, the lighting provides the opportunity to see the landscape at night.

In starting the lighting design of a garden, be it commercial or residential, imagine the various viewpoints from which people could see the landscape: from inside buildings out into the garden; from the garden into buildings; and from within the landscape to other areas of the landscape, or to adjacent property.

The idea of revealing a "view" brings up several issues to be considered by the landscape lighting designer.

CONSULT WITH INTERIOR DESIGNERS

The design of the land-

scape lighting needs to be coordinated by many design team members. These are designers that might not seem obvious to include in the landscape lighting planning.

For example, interior designers need to be included because they create the indoor environment and can help identify important views out into the garden based on use of the interior space.

The interior lighting designer (if different from the landscape lighting designer) needs to provide ample light switch locations and power for the landscape lighting, as well as coordinate the balance of brightnesses from inside to outside.

With view a main purpose

of landscape lighting, the coordination of lighting levels from inside to outside becomes critical. This lighting balance determines if and how viewing will occur.

BALANCE LIGHTING INSIDE/OUTSIDE

Interior lighting levels at night are significantly higher than exterior levels. Interior levels of approximately 20 to 50 footcandles are typical, while in the landscape, levels range from 0.35 to 10 footcandles.

To create a view from the inside looking out, the lighting outside needs to be a higher level than that on the inside. Without coordination, you may not see the il-

CONTINUED ON PAGE 19

PARTIAL VIEW: Sometimes, the view from inside is limited to objects just outside the window. Past the tree ferns outside this kitchen is a street. Stopping the view at the ferns adds to the feeling of seclusion for the owners.



CONTINUED FROM PAGE 16

luminated landscape from the inside.

USE MUTLIPLE SWITCHING INSIDE

Higher interior levels may seem like a stumbling block, but multiple switching groups and dimmers can overcome any imbalance problems.

Since viewing windows are typically vertical, it is vertical surfaces opposite, and, to a lesser extent, adjacent to the window that reflect in the glass and prevent viewing into the garden. If these lights are on separate controls, they can be dimmed substantially without making the entire room dark, or they can be turned off entirely to eliminate the vertical surface brightness that masks the view of the garden.

To provide viewing from the outside into the interior, the lighting level on the inside needs to be brighter than the landscape level. If viewing from both directions is important, the levels on both sides need to be relatively balanced. This requires a good knowledge of the interior lighting for planning appropriate levels and control strategy.

PLAN VISUAL

To achieve the landscape's visual composition guidelines should be considered. A high level of light just outside the windows or doors of the interior helps to make a visual transition from the higher interior levels. This may or may not be the brightest level of the landscape lighting.

To expand the perceived size of the landscape, a high level of light at the boundary of the view is needed. If this is not as bright as the area just outside the door, it probably will not knock the visual composition off balance, as long as most of the transition light from the interior to the exterior is horizontal light.

LIGHT CAN CREATE DEPTH

A general rule in visually expanding the view is to make the boundary the brightest; the foreground, the second level of brightness; and the midground, the softest level. (This does not necessarily include the interior/exterior transition, as mentioned above.) This will make the garden look the largest it can. But, often there are reasons to break this general rule.

There may be a huge expanse of space and no need, or not enough budgeted funds, to light the entire space. In this case, it's possible to limit the view of the garden at some logical point before the physical boundary.

Create the visual boundary by providing the brightest light level at that location. To create a sense of further depth in the garden, a hedge, wall, tree, or shrub beyond the visual boundary can be lit softly at a lower level, or with a different shade of light. When using this technique to expand the space, an uneven lighting effect works the best.

AVOID 'CIRCUS EFFECT' WITH FILL

Sometimes, main focal interests occur both in the mid-ground and in the background. In this case, introduce the highest level onto specific objects in both areas. Carefully done, this can provide the required visual balance between these objects.

An uneven number of focal points can offer a visual impact. Three objects forming a triangle creates a strong, yet stable, composition. The addition of a soft fill light in the middle and far areas between these focal points provides the transition for a comfortable visual scene.

Multiple areas of interest occurring in a garden can often mean that several viewing directions exist. This may dictate inserting the brightest level of light into several areas throughout the garden. Create the balance by stepping brightness down in the space between one focal area and another. Fill light between areas of interest is critical to avoid a "circus effect."

Providing fill light can be difficult. When the garden has a large expanse of grass and no buildings or trees for mounting downlights, the options for introducing fill light become limited. In this case, consider lighting the side boundaries to provide

CODE UPDATE

A change to the National Fire Protection Association's 1990 National Electric Code (NEC) now clearly states that outdoor lighting fixtures and associated equipment may be supported by trees for landscape lighting. An article in the 1987 NEC, although immediately amended, had implied outdoor lighting could not be affixed to trees. The confusion that ensued regarding the issue led to the prohibition of tree installations by many inspectors.

the visual connection from the foreground to the background. Sometimes, there will be specimen trees or sculptures in this expanse of grass and they can be lit to the appropriate level—probably one or two steps down from the brightest level—to provide the visual connection from the foreground to the background.

MOONLIGHT FROM TREE MOUNTS

Large, mature trees or structures at the side or in the expanse of grass may offer a mounting location for downlight washes onto the grass. A moonlighting technique can be created by mounting fixtures so they shine down through the branches and leaves to create patterns of light on the grass.

Use caution in doing this because the visual effect of the entire tree needs to be considered. Part of the tree will be brightly lit using this technique. Additional fixtures to light the canopy either up in the tree or on the ground may be required.

BEWARE OF GLARE

Always consider the aiming angles of both downlights and uplights to minimize fixture glare. Nothing ruins the beauty of landscape more than when the fixtures are the most visible part. To avoid glare from the fixtures during inside-thegarden viewing, keep the aiming angle below 35 degrees. If glare is taken care of inside the garden, there should not be a problem on adjacent properties.

There are times, however, when wider anales can be used to prevent glare. With limited viewing angles from within the garden and tall, dense screening plant material beyond the fixtures. alare should not travel into adjacent properties. Also, make sure that the lighting effects are contained within the property. Overspill of light into adjacent gardens or onto adjacent buildings can cause problems between owners.

CONSIDER THE AGE OF

Issues that affect the choice of appropriate lighting levels include the uses of the landscape, age of people occupying the space, and adjacent lighting levels.

For landscapes in remote or secluded areas, where no other properties are lit and/ or no street lighting occurs, plan to keep lighting levels low. Public space landscapes, such as parks or plazas, call for higher levels than residential spaces.

Often pathways should have one of the brightest levels of the visual scene. However, lighting pathways alone is not enough to make the garden feel comfortable and safe. Provide some accent lighting on the plant materials surrounding the paths. This minimizes worry about personal safety while walking through the gardens, and shows off the beauty of the garden.

AVOID HARSH BRIGHTNESS CONTRAST

Remember that older people need not only higher light levels than younger people, but a lower contrast of brightness in their field of view. Uneven lighting levels on paths at retirement communities and in public parks may discourage the elderly from taking walks at night. Using low-wattage, high-intensity discharge sources in path lights creates high light levels on paths.

AVOID DARK SPOTS BETWEEN FIXTURES

Be careful not to space fixtures too far on center. This will create dark spots on the paths between the fixtures, exaggerate the brightness contrast, and cause the elderly visual discomfort. This discomfort can translate into fear of lack of safety. Since we are trying to encourage people to enjoy and use the landscape at night, lighting should take into account emotional and psychological comfort. Light Shapes The Environments You Design... Lighting World Provides The Resources!

IGHTING NORLD

June 14 - 16, 1990 McCormick Place North Chicago, Illinois

Creative use of lighting can greatly enhance the overall look — and effectiveness — of your designs. At LIGHTING WORLD, you'll acquire the techniques and technologies you need to be as creative with lighting as your imagination allows!

Only LIGHTING WORLD offers you ----

- · the industry's most spectacular lighting exposition
- · "hands-on" experience with the newest products
- · an opportunity to share ideas and experiences with your peers
- "hot-topic" seminars designed to expand and update your knowledge of lighting products, techniques and trends ...and much, much more.

Plan now to attend LIGHTING WORLD CHICAGO. For more information call (212) 391-9111, FAX (212) 819-0755, or, clip, complete and mail the coupon provided here.

Lighting World... Your Source For Bright Ideas Into The '90s



Owned and Produced by National Exposistions Company, Inc. 15 West 39th Street, New York, NY 10018 Circle No. 18 on product card.

ere.		I Expositio	ns Co. Inc.	1
Mail to: LIGHTING W 15 West 39th Street, No () Yes, Tm interested details when avail () Yes, Tm interested	able.	ase send me ease send me	complete e a floor	
() Yes, I'm intereste plan and exhibit Name	information of the second s	• Title	8	-
Company	0	0	<u> </u>	0
Address	8	State	Zip	
City		•	•	

Seven Course Serendipity

Three diverse eateries exemplify the design philosophies of Aumiller Youngquist

BY WANDA JANKOWSKI EDITOR

Designing the unexpected is what Bill Aumiller and Keith Youngquist, Aumiller Youngquist P.C., Mount Prospect, IL, do best. Their whimsical interior and lighting designs have been popping up in restaurants all around Chicago—and the country—for the past 10 years.

"We like to make our designs slightly serendipitous," Youngquist says. "Our goal is to impart a feeling of basic familiarity to patrons, while allowing them to experience something out of the ordinary."

Though rife with diverse details, the restaurant design concepts are always cohesive, unified wholes.

"They are not superficial solutions, or merely roundups of details," Youngquist says. "We produce layers of interesting elements so when patrons return they will discover something new. Our designs have depth."

Each restaurant takes on a fresh and unique character because, Aumiller says, "that's the owner's personality coming through. We visualize it for them.

"Occasionally, owners have asked us to come up with the total concept and it makes us nervous," Aumiller explains. "Some owners don't realize the importance of their roles. The restaurant should have some of its owner's personality in it. We prefer creating unified design solutions developed in conjunction with the owner's basic idea."

The three projects shown here—Scoozi, Hatdance, and Zarosta Grill—illustrate the multi-layered, expressive style of architects/designers Aumiller and Youngquist. All three restaurants serve moderately priced fare and are located in the Chicago area.

PHOTOS BY STEINKAMP/BALLOGG

SCOOZI

"WE SET OUT 10 YEARS AGO with the desire to help our clients communicate and market their businesses, not just make them look good," Bill Aumiller says. "We wanted to help our clients create a total design that goes much further than merely the superficial aesthetics."




INTERIOR DESIGN

Scoozi's interior design is intended to give patrons the impression that the space was formerly an artist's or sculptor's studio in Italy that has been transformed into a restaurant.

"We had a large space," Aumiller says, "and left it wide open. To the walls we added sketches and studies of works in progress, like one would find in an artist's studio."

The restaurant can seat approximately 325 diners, with an additional 125 at the bar. The space the restaurant occupies had been a rustproofing garage. The existing wood beam trusses have



A VISIT TO ITALIA: Sunlight floods Scoozi's windowed bar area by day (opposite page). Contemporary and traditional styled pendant fixtures are blended (above). Subtle details, like backlighted dentil moldings (below), add character.

been painted a deeper color than they were previously; the ceiling has been painted a lighter color.

LIGHTING The restaurant had to have a traditional feel, and yet contain contemporary elements as well. This concept has been carried through in the lighting. Contemporary track



SCOOZI CONTINUED FROM PAGE 23

downlights and Italian pendant fixtures are juxtaposed with traditionalstyle rectangular glass box fixtures, "like you would find in an Italian cafe in France," Aumiller explains.

Pendant fixtures also illuminate booths around the perimeter of the space. Subtle sawtooth dentil molding details are brought out by lighting concealed behind them.


The large expanse of windows behind the bar allows in ample daylighting. By night, low-voltage track units spotlight shelving.

Though varied fixtures are used, the lighting is relatively unobtrusive because the track and pendant units are not hung below the level of the trusses. The ceiling is about 29 feet high, and the trusses come down about 14 feet.

DETAILS

PROJECT: SCOOZI LOCATION: CHICAGO, IL CLIENT: LETTUCE ENTERTAIN YOU ENTERPRISES ARCHITECT, INTERIOR AND LIGHTING DESIGNER: BILL AUMILLER, principal designer, AUMILLER, principal designer, AUMILLER, VOUNGQUIST RC. CONTRACTOR: CAPITOL CONSTRUCTION ARTIST: MADE IN CHICAGO PHOTOGRAPHER: STEINKAMP/ BALLOGG CHICAGO LIGHTING MANUFACTURERS: WILMER SNOW, EMCO; ATELIER INTERNATIONAL; ARTEMIDE, ROBER SONNEMAN. MEL BROWN

INTERNATIONAL; ARTEMIDE, ROBERT SONNEMAN, MEL BROWN, FOSCARINI; TRAK LIGHTING; HALO LIGHTING



HATDANCE

"YOU CAN HAVE WONDERFUL interior design," Bill Aumiller says, "but without good lighting it loses its power. In Hatdance, lighting was important in enhancing textures and playing off the varied shades of white."

INTERIOR DESIGN The

decor of the 8,500–square– foot Mexican restaurant contains an eclectic blend of Oriental, Mayan, and Aztec influences. A soft, romantic atmosphere is achieved through the use of a blend of ivory hues accented by touches of neutral and pastel colors.

Each column, for example, features a different fine-lined

vignette, drawn in great detail with black oil-based markers. Colors like pink and teal appear at the base of some columns, in floor tiles, and in chairs.

LIGHTING Several types of decorative chandeliers and sconces are used, including circular chrome pendant fixtures retained from the restaurant that previously occupied the space. These units provide both direct downlight and indirect uplight.

Curving coves supply downlight on perimeter tables, as well as soft uplight. Downlights and concealed cove units graze and highlight textures and three-dimensional scupltured details on the walls. Lowvoltage spotlights highlight the tops of the columns.




SOFT AND SUBTLE: Aztec and Mayan motifs (opposite page) grace Hatdance's columns. Downlight grazes sculpted walls (above). Floor tiles add touches of color to the basic white/ivory decor (right).

DETAILS

PROJECT: HATDANCE LOCATION: CHICAGO, IL CLIENT: LETTUCE ENTERTAIN YOU ENTERPRISES ARCHITECT, INTERIOR AND LIGHTING DESIGNER: BILL AUMILLER, principal designer, AUMILLER YOUNGQUIST P.C. CONTRACTOR: CAPITOL CONSTRUCTION ARTIST: MADE IN CHICAGO MOSAICS: CYNTHIA WEISS PHOTOGRAPHER: STEINKAMP/ BALLOGG CHICAGO LIGHTING MANUFACTURERS: HALO LIGHTING, JUNO LIGHTING, manufacturing of existing antique

chandeliers unknown



ZAROSTA GRILL

"AS TIME GOES ON, DESIGNING CREATIVELY becomes more challenging because we challenge ourselves," Keith Youngquist says. "We don't want to fall into a rut; rather, we want to make each project new and different."

INTERIOR DESIGN

Zarosta Grill has been designed to act as a theatrical stage set for food. "We wanted to bring the

kitchen and the dining area together," Youngquist says. Faced with a long, narrow space—45 feet wide and 85 feet deep—the designers ran the food preparation areas the bar, rotisserie, pizza oven, and kitchen—along the right side of the



restaurant. The patrons are seated on the left side of the space. The large air duct that runs the length of the space visually divides left from right.

Faux marble columns comfortably divide the areas without the need for full partitions.

LIGHTING Above the countertop, low-voltage fixtures fitted with theatrical barn doors have been mounted on a truss system.

"Usually," Youngquist explains, "when a finished


DETAILS

PROJECT: ZAROSTA GRILL LOCATION: OAK BROOK, IL CLIENT: ERRANT ENTERPRISES, INC. INTERIOR AND LIGHTING DESIGNER: KEITH E. YOUNGQUIST, AIA, principal designer, JEFFREY EVERETT, JERRY PARSETICH, design team; AUMILLER YOUNGQUIST P.C. MECHANICAL ENGINEERS:

DIVERSIFIED ENGINEERING SERVICES, INC. ceiling isn't put in, the exposed unfinished ceiling is painted all black to conceal it as much as possible. Here we didn't hide it, but instead painted it white and used it as a reflector."

Circular pendant luminaires are suspended about 6 feet down from the 15 foot ceiling. They not only provide direct downlight, but cast light up onto the ceiling so it can bounce off and down. The resulting illusion makes the whole ceiling area appear to be illuminated.

PHOTOGRAPHER: STEINKAMP/ BALLOGG LIGHTING MANUFACTURERS: ATELIER, ARTEMIDE, PRISMA, TRAKLIGHTING, and ULTRA BEAM. NEON CLOCK: IAN MACARTNEY MURALS: MADE IN CHICAGO LAYERS OF LIGHT: Track and pendant fixtures illuminate the long, narrow space (opposite page). The white ceiling is a reflector for uplight (opposite page, bottom). The air duct visually divides dining and food preparation areas (below).



DEVELOPING DESIGN CONCEPTS



BEGINNING WITH BRAINSTORMING Aumiller

and Youngquist use the initial phase of the design process to

strengthen the concept of a restaurant with the client via "a lot of talking and brainstorming," says Aumiller. "We then confirm what we learned and developed with a written concept statement. We highlight design elements and list anticipated concerns, which we review with the client before beginning design."

"Ensuring conceptual agreement at this early stage not only saves the client time and money, but also establishes a 'comfort level' for effective communication, important to the creative process," Aumiller explains.

FLUSHING OUT CLIENT IDEAS "We often find ourselves in the position of challenging a client to

move beyond the original concept," Youngquist says. "This approach enables us to work as a team and integrate some ideas that may not have been part of the initial vision."

FULL SERVICE ENSURES UNITY Launched strictly as an architectural firm (which handles a variety of project types in addition to restaurants), Aumiller Youngquist P.C. has opted to expand its services.

"Several of our early projects were restaurants," Youngquist says. "We realized that our architectural work would be far more effective if we were involved in the interior design and kitchen planning processes as well. With this kind of cohesive approach, design solutions can be consistent throughout every aspect of a project. When one firm is responsible for coordinating everything from engineering to fabric selection, the client always knows who to contact with new ideas, questions, or problems."

Colorful, kinetic lighting enhances the video club's surrealistic New York City rooftop theme

DETAILS

PROJECT: BUZZ CLUB LOCATION: TOKYO, JAPAN CLIENT: A-PROJECTS LIGHTING DESIGNERS: KEN BILLINGTON, JOHN MCKERNON, AND JASON KANTROWITZ, KEN

BILLINGTON INC. INTERIOR DESIGNERS: SAM LOPATA AND BARBARA PENSOY, SAM LOPATA, INC

MURALISTS: SERPENTINE STUDIOS PHOTOGRAPHER: HIROYUKI HIARI LIGHTING MANUFACTURERS:

COLIBRI: motorized fixtures; CAPRI: stationary fixtures; DAIKO: chandeliers and work lights; EXPRESSION THEATER CONTROLS: control board and monitor

KEY QUOTE: "I don't know how we would have completed these projects without FAX machines."—Ken Billington

VIDEOMANIA: The Buzz Club entry elevators (top) are behind the leaf-covered gate and underneath the blue neon signage. A gate also divides the seating for video watching (middle) from the bar area behind it. The dance floor lighting (bottom) includes motorized, 50-watt fixtures and xenon flash tubes.



NO STANDING ROOM: It is not customary to stand at bars in Japan. Hence, a comfortable seating area is provided lit with 20-watt gelled units.

BY WANDA JANKOWSKI EDITOR


hen presented with the challenge of integrating illumination with the Buzz Club's unusual decor—like three-foot flies, a water tower, and black asphalt flooring—Ken Billington, John McKernon, and Jason Kantrowitz, Ken Billington Inc., New York, NY, responded with a collection of colorful and kinetic effects. The video club is designed to represent a surrealistic New York City rooftop, according to the interior designer, Sam Lopata, Sam Lopata Inc., New York, NY.

The Buzz Club is located on the fifth floor of a 10-story building filled with small nightclubs in the Roppongi nightclub district in Tokyo, Japan. What makes Buzz different from most other Japanese clubs is the thematic design and dedication to videos.

"It's the first video club in Japan," Lopata says. "In a disco, video is just part of the entertainment. In a video club, the entire club, including the sound system, is designed to follow the videos. It's the next generation of nightclubs."

Though the abundance of video screens posed no problem, the lighting design for the approximately 40foot x 60-foot space was significantly influenced by the

PHOTOS BY HIROYUKI HIARI



SURREAL SOPHISTICATION: Trompe l'oeil clouds on a blue sky, giant multi-colored flies, and black flooring resembling tar paper bring to life the surrealistic New York City rooftop theme.

limited amount of electricity available—10,000 watts (see Culture Coping sidebar on p. 31). Billington drew from his extensive theatrical lighting design background, which includes five Tony award nominations, to achieve colorful and dramatic results with a lighting plan that is relatively simple. The basic design is built around two types of fixtures:

• computerized, motorized, 50-watt, MR 16 spotlights, fitted with varied-colored gel filters that create kinetic effects in the dance floor area; and

• non-motorized, 20watt, MR 16 track units, fitted with varied colored glass dichroic filters, for constant illumination in the seating and bar areas.

Other special effects include:

Iinear xenon flash tubes

CLUB CULTURE

LIGHTS

SEATING IS CUSTOMARY

AT BAR The design of the space and integral lighting had to take into account how

the club operates. For example, the bar area is small, because it is not customary to stand or sit at a bar in Japanese clubs. Patrons are greeted near the entrance by a maitre d' who seats them at a table from which the drinks are ordered.

ALL CLUBS SERVE FOOD Each nightclub serves

food, which is included in the price of admission. The extensiveness of the menu varies from one club to another. The admittance fee for the Buzz Club is about \$30 for women and \$40 for men. **NO TIPPING ALLOWED** No tipping is allowed,

including for coat check. Lockers are also available for holding purses or other belongings safely. Videotapes from the U.S. are used in the club (about 200 were needed to start with), which had to be reviewed by the Japanese censors. en Billington Inc. has designed the lighting for four other theme clubs (Java Jive, Java Bay, Camels, and El Escenario), and one restaurant (Maison de Caviar) for A-Projects in Japan in addition to the Buzz Club. Following are Ken Billington's insights on how to adapt to differences in culture and construction procedures between the U.S. and Japan. DISTANCE LIMITS TROUBLESHOOTING "SINCE THE PROJECT IS SO FAR AWAY, you can't troubleshoot as it is being built. For example, if there's an air duct coming through

> unexpectedly in a different location than had been indicated on the floor plans, the Japanese crew might

> > install the lighting equipment, out of respect for our lighting design, exactly where the lighting plan has indicated, instead of adapting to changed circumstances. We arrive at the job

site in Japan about two weeks before a club opens. It's easier and less expensive for us to make last minute

changes close to the opening date than for the club owner to fly us over several times throughout the installation process."

ACCOUNTING FOR TIME DIFFERENCE ""I DON'T KNOW HOW WE WOULD HAVE COMPLETED these projects without FAX machines. There is a 12-hour time difference, so we FAX material at the end of our day, and they receive it when they come to their office the next morning." LOW-CEILINGED HIGH RISES ""THE CEILINGS IN THE HIGH-RISE buildings that house the nightclubs are an average of 8 feet high, and may

peak at about 10 feet. At the Buzz Club, we opened up the ceilings and exposed everything to get the maximum usage of

WORKING WITH CULTURAL DIFFERENCES

space available to accommodate the lighting and other equipment." LIMITED ELECTRICITY "THE AMOUNT OF ELECTRICITY AVAILABLE is limited. The total available for the entire project was 20,000 watts. Of this,

10,000 watts was used for video and sound equipment. This left 10,000 watts of 100-volt, 50-cycle, 60 amp electricity for the

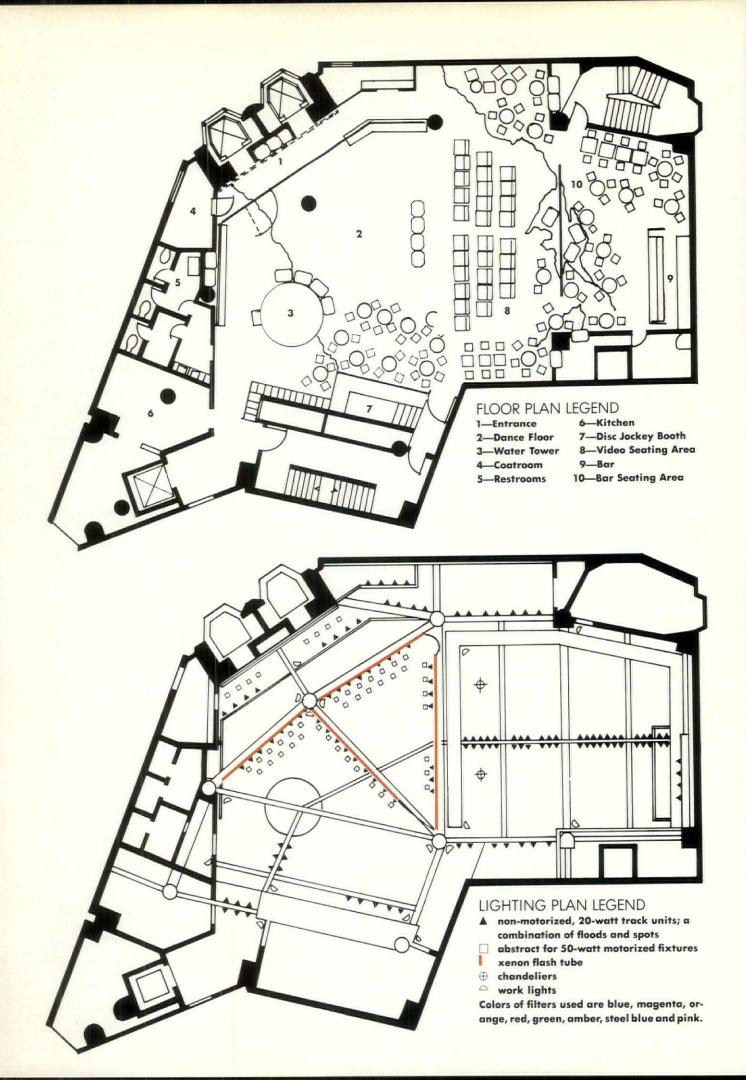
lighting. To clarify the limitation, in theatrical terms, that wattage can power about 10 Leko units. I used 1,000 Lekos to light the Broadway production of *Meet Me in St. Louis* that recently opened."
LANGUAGE DISSIMILARITIES
"SINCE JAPANESE WORDS DON'T MATCH DISTANCE GAP

anything in English, you can't guess meaning based on similarity


as you can with some European languages. Trying to communicate was frustrating at times when we worked on the first club, because we didn't have a translator. Since then, we located, through theater connections, Ken Lammers. Though Lammers is an American, he was born and raised in Japan, and is familiar with customs and codes of behavior, as well as the language. He also has training in stagecraft. So putting all that together, he knows who to go to in the chain of command, and how to make requests so no offense is caused. Occasionally, a FAX will arrive at our New York office in twisted English from Japan. We will FAX that to Ken Lammers, and ask him to ask them what they want, so there's no misunderstanding." (According to Sam Lopata, the name of the club originally was "BZZZ," but this had to be changed because "BZZZ" is pronounced in Japanese like the word for "ugly girl." "BUZZ" in Japanese has no meaning.)

BRIDGING THE

LANGUAGE AND



WATERLESS TOWER: The water tower is used for storage. Beneath it are mounted 50-watt motorized fixtures. Lockers, where patrons can safely keep belongings, can be seen on the left. The club is directed toward the 17- to 25-year-old set.



for blasts of bright light

 neon signage that chases, over the elevators and bar

• gel-colored, 50-watt motorized units mounted beneath the mock water tower (which is used for storage)

• smoke machines that produce "steam" that rises from stylized manhole covers in the floor.

Over one hundred lighting cues have been created by Billington, McKernon, and Kantrowitz for programming into the club's massive computer. It took about two weeks for cueing and focusing the fixtures, which are controlled from the disc jockey booth.

The client, A-Projects Inc., welcomed the use of U.S. equipment because, Billington says, "it's cheaper for them than Japanese fixtures, based on the strong value of the yen. There is no import duty in Japan, so they pay only cost plus shipping."

The client owns and operates dozens of nightclubs in the Rippongi district.

"Most nightclubs operate on a hand-to-mouth basis," McKernon says, "but A-Projects has warehouses of equipment stored to keep their clubs running smoothly."

"Most of the Japanese clubs are also, what I call, of the 'Saturday Night Fever' variety," Billington says, "with luminous dance floors, colored light bulbs and mirror balls. In contrast, we've introduced conceptual clubs with strong design statements and sophisticated lighting."

Of course, more sophisticated lighting demands more maintenance. "There's a lot of color that burns out, but there is a regular maintenance crew who keeps the lighting design intact," Billington says. "I go to Japan about every four months, and when I'm working on the design of another club, I check the maintenance on the ones I've already done."

Though A-Projects uses international designers to produce environments unusual for Japan, Billington says, clubs like Buzz successfully attract visiting Westerners as well.

Nuts, Bolts,

BE-RIBBONED FOOS- ministing light sculptures are suspended above the main dining area of Postrio, a trendy San Francisco restaurant. Hand-bent copper ribbons appear to tumble out of plastic skylight domes (opposite page).

Imagination





Copper ribboned light sculptures make the medium the message at San Francisco's Postrio

BY CHARLES LINN, AIA EXECUTIVE EDITOR

hether you call her simply an artisan or a sculptor who uses lighting to stir up emotions, Pam Morris, of Exciting Lighting By Pam Morris, Larkspur, CA, wants to make one thing clear up front: "I don't just do decorative lighting.

"Clients who come to me aren't buying light fixtures," Morris says. "They can buy light fixtures at a showroom. They're coming to me to buy an effect something to make their customers want to be there."

Morris calls a lot of the lighting she sees today 'avant glare,' claiming many of the designs are very cerebral. "They don't touch the heart or the gut," she says. "I

PHOTOS BY DENNIS ANDERSON

DETAILS

PROJECT: POSTRIO RESTAURANT LOCATION: SAN FRANCISCO, CA CLIENT: POST STREET RENAISSANCE PARTNERS ARCHITECT/INTERIOR DESIGNER: KULETO CONSULTING & DESIGN; PAT KULETO, CHARLES THOMPSON, SANDY KELLY—PROJECT TEAM CUSTOM LIGHT FIXTURES: EXCITING LIGHTING BY PAM MORRIS LIGHTING MANUFACTURERS: DECORUM: grill area pendants; MODERN ELECTRICS: lower area sconces; HALO LIGHTING: downlights PHOTOGRAPHY: DENNIS ANDERSON KEY QUOTE: "I don't just do decorative lighting. Clients come to me for effects."—fixture sculptor, Pam Morris



really strive to create a whole-body experience, and a reaction in people-a visceral response created through color and form."

The architectural space at Postrio, a trendy dining spot in downtown San Francisco. determined what the lighting would be, Morris says.

The space that forms the new restaurant adjoining the Prescott hotel is multi-leveled.

"You enter the bar at street level," Morris explains, "and then descend to a mezzanine, which contains part of the restaurant seating. You then descend again to the lower floor, which is

the main dining area of the restaurant."

Patrons catch their first alimpse of the most striking and extensively used light sculptures as they look from the mezzanine level to the main dining room, over which a series of huge, luminous, alabaster-like disks

THE LOOK OF LAVENDER: Purple and red handblown glass urns house MR 11 lamps that, along with the floor ribbons, create a party-like atmosphere in the bar area. All Pam Morris' fixtures are UL approved.

are suspended.

"I interpret them as 'ribbon eggs.' In other words, they had split in half and the ribbons fell out of them," Morris says. "Conceptually, that's how all those ribbons that start at the front of the bar and flow throughout this physically disconnected space got all over the carpeting and the inlaid marble floor. They also express the philosophy that at Postrio, the finest cuisine is tied to the best decor."

Morris, who is also fond of calling these great art pieces "the spheres of infinite possibilities" and "idea piñatas," fabricated the fixtures from a combination of



CREATING FIXTURES

"What happens in the beginning is that I'm given just a few of the requirements, like the dimensions and locations of the fixtures, and the kind of feeling the lighting needs to achieve. Then I come up with a design that fulfills those needs. I don't even necessarily know what materials are going to be used at the time," Morris says.

"I don't just draw a sketch of a light fixture and then have somebody make it," she says. "I find all the parts and assemble them in my studio. I go to scrapyards, mill yards, industrial hose shops, hobby shops, surplus stores-not the normal sources of lighting supplies. Once I have my concept, I go hunting, looking for pieces that I can either adapt or have made."

THE GRAND ENTRANCE: With her distinctive fixtures, lighting designer Pam Morris aims to diffuse attention away from diners who may be intimidated by making such a spectacular entrance into Postrio's dining room.


found objects: 36-inch diameter plastic skylight domes painted to look like alabaster rimmed by torch-cut iron bands.

Hand-bent polished copper ribbons are suspended from a yoke-shaped hybrid of bent aluminum tubing, stainless steel mesh, bronze tubing, and handblown crystal, and are lit from within by a pair of compact fluorescent lamps. The yoke is suspended by a pair of ornamental metal pendants that are topped by trumpet-bell shaped escutcheons.

The shadows of more copper ribbons suspended inside are cast against the translucent surface of the alabaster-like domes by a pair of pink, 60-watt A lamps.

The bar area near the street entrance has delicate, smaller-scaled fixtures, and a relatively low level of brightness. Here, Morris collaborated with Frank Niedhardt to develop a series of low-voltage uplights that look like hand-blown Tiffany vases balanced below pairs of high-tech clothesline wires that run through the space.

The fixtures have an MR 11 lamp housed inside hollow purple and red hand-blown glass urns. Triangularshaped polished copper reflectors suspended below the urns from circular steel hoops bounce most of the



light upward, making the glass glow, and casting a circular shadow onto the ceiling over each fixture.

"The 'shadow-balls' on the ceiling are a decoration that reinforces that sense of streamers, balloons, and festivity," Morris says. "They are like stepping stones that lead you to the end of the bar area, and into the restaurant."

At the end of the bar area, patrons pass beneath a neon sconce made of a hollow piece of copper, curved to echo the arched ceiling, with an edge-lit piece of glass at the top. The copper shape encloses three pieces of neon, whose light combines to form a lavender glow. A slot pierced in the top of the curved copper enclosure allows the neon to edgelight the glass.

"I chose the lavender color because it was exotic enough to be used in this world-class place, but it was also relaxing; it is a sublime color," Morris says.

Light Fare



The French-country decor of Restaurant Bouley captures kudos in New York

BY CATHERINE SCHETTING SALFINO

MANAGING EDITOR

ew York's Restaurant Bouley is rating high these days, as much for its decor as for its highly touted haute cuisine.

The French dining spot, designed and lit by architect Kevin C. White of New York, is rated third in decor in the 1990 Zagat New York City Restaurant Survey, fifth overall in New York.

But it's not flashy or splashy, nor is it stuffily reserved. "Our design was a simple concept with a simple execution as well," White says. "The whole idea was to give the restaurant a South France-type look with simple lines and muted tones. Giving it a warm glow—a romantic look—was part of that."


Since the restaurant is located in a 19th Century Romanesque loft building, two rows of double-barreled vaults were created to diminish the scale of the airy dining room.

"The indirect uplighting was a natural way to show off the vaults," White says. "We used R 20 incandescent PAR lamps in the coves of the pillars in the center of the

PHOTOS BY BILL KONTZIAS

TASTEFUL ILLUMINATION: The barrel vaulted hall of New York's Restaurant Bouley is softly lit with French sconces (below, left). Antique windows and doors (below, right) lead to the spacious dining room (opposite page). Indirect light from the room's columns and pilasters wash the double-barrel vaulted ceiling. Sconces and table lamps provide added illumination.





DETAILS:

PROJECT: RESTAURANT BOULEY LOCATION: NEW YORK, NY OWNER: DAVID BOULEY LIGHTING DESIGNER, ARCHITECT, INTERIOR DESIGNER: KEVIN C. WHITE PHOTOGRAPHER: BILL KONTZIAS

LIGHTING MANUFACTURERS: LUMIRAM ELECTRIC CORP .:

Chromalux R 20 incandescent PAR lamps; ANGELO BROTHERS CO .: Abco 25-watt pink candelabra base lamp; SATCO: 40-watt standard base incandescent lamp; MAISON DE LUMIERE: wall sconces, table lamp fixtures. PROJECT BUDGET: \$7.500

KEY QUOTE: "Our design was a simple concept with a simple execution as well."-Kevin C. White, architect/lighting designer

room, and in the pilasters by the walls. The beams splash up on each curve of the vaulted ceiling. And in the curves of the ceiling I installed 25-watt PAR lamps for emergency lighting."

White and restaurant owner/chef David Bouley found the table lamps and wall sconces while on a shopping trip for antique doors and window frames in France. The table lamps are a traditional decorating piece in France, according to White.

"The table lamps have wrought iron bodies and little linen shades," White says. "They give a candlelit appearance since they're so small and use only 25-watt bulbs "

The electrical cord of each table lamp runs across the top and down the side of each table, and is plugged into one of many floor outlets. The grid of outlets al-



DEVELOPING AMBIENCE



White says the soft, warm colors of the dining spot are taken from the china pattern by Bernardaud Limoges. The rose and blue hues of the tableware's tiny flowers

are echoed in the tapestry cloth of each armchair and followed up in the solid teal green banquette.

"We wanted the French country look," David Bouley says. "And although we didn't have the specific decor in mind, we knew we wanted the room to look very serene. We wanted the candlelit feel. Nothing dramatic-just a soft glow with warm colors."

lows for greater flexibility in table arrangements, White SCIVS.

Once the low-level and high-level lighting was achieved. White says midlevel illumination needed to be established in the room.

"We chose the wall sconces to get that smooth look in the room," White says. "They offer indirect

wall lighting with 40-watt lamps, and demi-shades unlike anything we have seen in the United States. They're supposed to be turned the other way," White says, "but we turned them upside down because we like that look better."


Luncheon patrons dine by the dazzling sunlight that floods in from two large EUROPEAN FLAVOR: Bouley's cozy lounge and bar area is lit with linen wall sconces and light that pours in from the dining room through hall windows.


arched windows in the front of the restaurant. At night, the windows' ivory muslin curtains are washed with linear AKA incandescent lamps that are concealed behind a mahogany valance.

The restaurant's atmosphere is further enhanced by original Claude Chevalley paintings, which are illuminated with 40-watt brass picture lamps.

The French country scenes depicted in the artwork reflect the tone of the establishment and set the mood for dining in this popular urban restaurant.

NEW PRODUCTS






REGGIANI'S SPEC-ULAR SPOTLIGHT SERIES is for track use with an electronic power supply built into the fixture. The units are made of die-cast aluminum

accommodate lowvoltage MR 16 50watt lamps, and can be adjusted to 358-degree horizontal rotations and 90-degree angulations. The series is available in white or graphite. Reggiani USA, New Windsor, NY. *CIRCLE 25*

PRESTIGELINE HAS EXPANDED ITS COLLECTION OF DECORATIVE WALL **UNITS** with more incandescent and quartz halogen fixtures. A variety of colors, shapes, sizes, and finishes are available including gun-metal and polished brass. Prestigeline, Inc., Brentwood, NY. CIRCLE 26






CONSISTING OF MR 16 LAMP FIT-**TINGS** mounted on two low-voltage aluminum tubes, the Simon Cornell Lightsystem will accommodate up to 3,000 watts. A trapeze drop fitting is available in red, turquoise, or black and the geometric-shaped fittings come in chrome, black matte, and gold finishes. The lamp swivel mountings have 360-degree horizontal and vertical rotation. Simon Cornell, Los Angeles, CA. CIRCLE 27


MULTIWORLD LIGHTING'S DIHEDRON SUSPENDED FIX-TURE, designed by Giovanni Grignani, features a cast aluminum body with stainless steel reflectors. Illuminated by a 300-watt halogen bulb, the Dihedron also comes with adjustable height and a fully adjustable beam of light. Multiworld Lighting, Falls Church, VA. CIRCLE 28

NEW PRODUCTS



McGRAW-EDISON'S CREDENZA SERIES OF EXTERIOR LIGHTING PROD-**UCTS** features three different styles, 10 colors, three lampholder mountings, and 15 optional packages. The Dome Top model can accommodate 250-, 400-, or 1,000watt metal halide lamps or HPS lamps. The Low Profile version features a cylindrical flat-topped fixture and, like the Dome Top model, is available in three sizes with three mounting options. The Luminous Dome features a translucent dome. Units are offered in a variety of colors. McGraw-Edison, a division of Cooper Lighting, Elk Grove Village, IL. CIRCLE 35






LITEFORM DESIGNS OFFERS SEVEN SE-**RIES of California** redwood outdoor lighting fixtures. Available in wall, path, post, and bollard styles, heights range to 72 inches. Light sources include incandescent, fluorescent, and highpressure sodium. Liteform Designs, Portland, OR. CIRCLE 36

FABIO LOMBAR-DO'S PRISMATIC OMENETTA WALL SCONCE, FROM FLOS, produces softly diffused light through closely spaced horizontal colored or clear glass tubes. A 300-watt double-ended halogen lamp provides a combination of direct uplighting and diffused forward and downlighting. Flos Inc., Huntington Station, NY. CIRCLE 37

BRINGING THE PAST ...






LIGHTING SER-VICES' SB-16 SPACEBIRD is made of lightweight extruded aluminum, and is adjustable in all horizontal and vertical planes. The unit is powered by an integral electronic transformer, which accommodates all brands of MR 16 lamps, from 20- to 75-watts in a range of beamspreads, and comes with a built-in multiple accessory holder. The SB-16 is finished in black, white, and silveraluminum. Lighting Services, Inc., Stony Point, NY. CIRCLE 38

PARAGON'S EC71ST SUN-TRACKER LIGHTING CON-**TROL** eliminates the need to connect photoelectric cells to lighting controls. The unit electronically calculates the movement of the sun to turn lights on at dusk and off at dawn, and features two SPDT relays, 15A resistive and inductive; 24-hour programming with skip-a-day; 365-day calendar; and 100 hours of battery carryover at 70 degrees. **Paragon Electric** Co., Inc., Two Rivers, WI. CIRCLE 39

"LIGHT SEEKING LIGHT DOTH LIGHT OF LIGHT BEGUILE"








V

iew Craftsman, Victorian and Neoclassic lamps and fixtures in a whole new light. Request our catalog of fine, solid brass reproductions.



REJUVENATION LAMP & FIXTURE CO. 901 N. SKIDMORE PORTLAND, OREGON 97217 (503) 249-0774

NEW PRODUCTS

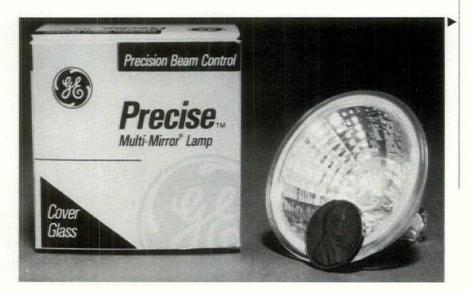




NU CENTURY COL-LECTION'S IO DESK LAMP, designed by Herbert Fruchtnicht, measures 16 inches in height. The shade is hand-formed cast acrylic with solid brass columns and capitols of hand-polished, beveled acrylic. Nu Century Collection, Port Richey, FL. CIRCLE 29

DEREK MAR-SHALL'S OSIRIS WALL SCONCE features a wrought iron finish and measures 16 inches × 6.5 inches × 6.5 inches. The fixture uses one 100-watt incandescent or one 13-watt miniature fluorescent source. Derek Marshall Lamps & Accessories, Center Sandwich, NH. CIRCLE 30






BOYD LIGHTING'S CIRRUS TABLE LAMP, DESIGNED BY GARY CROSS, measures 22 inches in height and is made of alabaster, aluminum, and brass. Specified for two incandescent A-19, 40-watt lamps, the table lamp provides general, ambient, and task lighting. Boyd Lighting Co., San Francisco, CA. CIRCLE 31

GE LIGHTING HAS EXPANDED ITS LINE OF PRECISE LAMPS with MR 16 cover glass lamps. These lamps provide 4,000 hours of light and have a 7-15 percent increase in light output compared to standard PAR and R lamps. Interchangeable with Precise lamps and fixtures, the cover glass lamps are available in 20, 50, and 75 watts and a range of beam patterns. **GE Lighting**, Cleveland, OH. CIRCLE 32




INTERMATIC'S LIGHT EXPRES-SIONS

FLOODLIGHTS feature a high-impact polymeric housing, an articulated hinge, which allows the light to be adjusted, and a thermoformed reflector housing with an ultra-efficient metalized reflecting surface. **Colored** lenses that can be rotated 90 degrees are available. Intermatic Inc., Spring Grove, IL. CIRCLE 33



WOODFORM'S MODEL 4515-37 REDWOOD OUT-DOOR LIGHT FIXTURE accommodates low-wattage metal halide lamps. Series 4000 fixtures utilize performance optics and a concealed reflector assembly to maximize light distribution and minimize glare. There are 16 styles available in heights ranging from 37 inches to 84 inches. Woodform, Inc., Portland, OR. CIRCLE 34

b



Circle No. 15 on product card.

PRODUCT LITERATURE



Halogen Lamps

Gilway's 28-page 1990 Engineering Catalog 160 features miniature halogen lamps, focused lens-end lamps, precision mount halogen lamps, linear filament lamps, and halogen lamp sockets. Advance application and engineering notes, lamp analysis charts and graphs, and lamp mounting techniques are included. Gilway Technical Lamp, Woburn, MA. CIRCLE 40



Architectural And Display Lighting

Times Square's 21-page catalog on architectural and display lighting features products such as lowvoltage fixtures, PAR lights, lowvoltage and line voltage track heads, and track components and accessories. Times Square Lighting, Stony Point, NY.

CIRCLE 41

AC Capacitors

Aerovox's 28-page AC capacitor catalog details the company's line of AC capacitor offerings, including those for HID and fluorescent lighting. Also featured is a general technical section, which includes extensive design criteria and service life curves based on voltage, temperature, and capacitance. Aerovox, Inc., New Bedford, MA. CIRCLE 42


Emergency Lighting Series

Holophane's four-page brochure details the features and advantages of its Director Series of emergency lighting products. Also included is ordering and available accessories data as well as illustrations and dimensional details. Holophane Co., Inc., Newark, OH.

CIRCLE 43


Reflector Systems

Capri's architectural lighting catalog features a wide range of reflector systems including multipliers, ellipsoidals, lensed downlights, and compact fluorescent downlights in addition to new 6-inch and 8-inch diameter multipliers for use with HQI lamps. Lamp wattage for incandescent recessed downlights and accent lights are listed. Capri Lighting, Los Angeles, CA. CIRCLE 44



Circle No. 17 on product card.


















CON-TECH'S FIXTURE EXTEN-**SIONS and stem** kits are designed to bring light fixtures closer to the desired area of focus. The LA-1018-LV is used for 12-volt fixtures and has an 18-inch stem. The LA-1018 is a line voltage track fixture extension with an 18-inch stem. Both models are available in black or white. The LA-5018 18inch pendant stem kit and the LA-5018A pendant stem kit, which can be used with 6-inch, 12-inch and 24-inch stems, are also available in black or white. Con-Tech Lighting, Deerfield, IL. CIRCLE 50

RENOVATION OF THE TOPEKA **PERFORMING ARTS CENTER** included the reproduction of original ceiling light fixtures by **Appleton Lamp**lighter. The ceiling fixture is 28 inches square, 8 inches deep and is made from 1.5inch × .25-inch painted aluminum barstock. The lenses are opal and clear etched glass, and the fixture uses four 150-watt A-21 lamps. Appleton Lamplighter, custom manufacturer, fulfills specific requests. Appleton Lamplighter, Appleton, WI. CIRCLE 51







I)

ARROYO CRAFTS-MAN'S EVERGREEN COLUMN MOUNT is available in two sizes and is one of three styles of column-mounted fixtures, Each fixture comes with optional overlays, is available in a choice of four glass colors, and features a verdigris patina finish. Arroyo Craftsman Lighting, Inc., Duarte, CA. CIRCLE 52

SAXE PATTERSON'S TORN PAPER AND TORN GRAPH PAPER SERIES of wall mounted lighting fixtures feature paper-like textures with torn edges. The fixtures are available with incandescent or **PL** lamping for indoor or damp location use, and in standard or custom sizes and textures. Saxe Patterson Taos, New Mexico. CIRCLE 53

WINONA LIGHTING'S FRANKLIN WALL SCONCE measures 16 inches × 61/2 inches and utilizes one 120-volt 60watt A-19 bulb. The fixture is finished with black nextel paint and features a rectangular stem and an opal glass shade. Winona Lighting, Winona, MN. CIRCLE 54

RATES

The Marketplace is a monthly feature of Architectural Lighting, offering readers easy access to lighting products and services for commercial, industrial, and institutional applications. Listings in this reference section are sold on an annual basis. First Line (Bold Face) \$990/yr. Additional lines \$690/yr. Mini Display \$3600/yr., \$1990/6 months.

Career Opportunities, Situations Wanted and Used Equipment For Sale Ads are sold on a monthly basis. Ads are \$28 per line with a 4 line minimum. Mini Display ads are \$160 (1X), \$140 (6X), \$110 (12X).

For full information and closing dates, contact Nancy Berman 800-950-1314 or 212-869-1300.

ACCENT AND DISPLAY LIGHTING (INTERIOR)

ACCESSORIES AND COMPONENTS

AMBIENT LIGHTING SYSTEMS (INTERIOR)

AREA LIGHTING (EXTERIOR)

BIEBER LIGHTING CORPORATION (See ad below)



BIEBER LIGHTING CORPORATION


One of America's leading manufacturers. Offering a complete product line of commercial and residential luminaires and accessories for a wide variety of applications: automobile dealerships, shopping centers, sports facilities, industrial, landscape lighting, and extensive custom capabilities. U.L. listed, HID, and fluorescent. Call for local representative. 970 W. Manchester Blvd., Inglewood, CA 90301 FAX 800-537-2892 PH. 800-544-4871

WESTERN LIGHTING INDUSTRIES (see ad below) NEW HEAVY-DUTY SW • U.L. "Wet Location" listed • Full 180° rotation • Use on fixtures to 20#

DAYLIGHTING PRODUCTS

CONSTRUCTION SPECIALTIES INC., 55 Winans Ave., Cranford, NJ 07016 (Sight & Sunscreens) 201-272-5200

EMERGENCY LIGHTING



DYNARAY EMERGENCY LIGHTING

2000 Series: Attractive ivory enameled, economical, compact emergency lighting, Dual 120/277 VAC input—6 VDC output. Capacity range of 12-30 watts is capable of powering up to 8 light sources. Maintenance-free battery life expectancy is 8 to 10 years. 100% solid state circuitry, LVD, brownout, lockout and short-circuit protection are standard. Units available with either top or side mounted lampheads. 253 Norfolk St., Cambridge, MA 02139 FAX 617/661-4400 TEL 617/876-9220

LAMPS

LANDSCAPE LIGHTING

LIGHTING DESIGNERS AND CONSULTANTS.

LIGHTING POLES (WOODEN)

OEM MANUFACTURERS.

EDWIN GAYNOR CO., 200 Charles St., Stratford, CT 06497 ... 203-378-5545, outside CT 800-EGAYNOR or FAX 203-381-9019 For more information about fluorescent wiring devices, switches and lamp holders, call and ask for Jill Sapak.

SPACE FRAME/TRUSSING

MEROFORM.MERO Structures Inc., P.O. Box 610, Germantown, WI 53022 Fax 414-255-6932 414-255-6553 Manufacturer of MEROFORM Spaceframe, MEROTRUSS, and MERODOME Modular Systems.

CAREER OPPORTUNITIES

Do You Have A Position Open That You're Looking To Fill? If So, Advertise It In ARCHITECTURAL LIGHTING'S MARKETPLACE

CONTROLS

Western Lighting Ind.

3540 Valhalla Dr., Burbank, CA 91505

818-841-7896 (FAX: 818-841-8910)

Index to Advertisers

CSL Lighting, Inc. Circle 1 Cov. 2
Fiberstars Circle 7
Hadco Lighting Circle 13
Hanover Lantern Circle 6
Hinkley Lighting Circle 17
LightFair Circle 14 Cov. 3
Lighting Services Inc. Circle 4
Lighting World International Circle 18
Lithonia Lighting Circle 19 Cov. 4
Magnetek Triad Circle 12
Nightscaping/Division of Loran, Inc. Circle 3
Norbert Belfer Lighting Circle 5
Osram Corp. Circle 11
Reggiani USA Circle 10
Rejuvenation Lamp & Fixture Co. Circle 1643
Ruud Lighting, Inc. Circle 2
SRB Technologies Circle 15
Sun Valley Lighting Circle 8
Sylvan Designs, Inc. Circle 9

STATEMENT OF OWNERSHIP, N	nal Service	
Required by	39 U.S.C. 3683)	
A. Title of Publication	18. PUBLICATION NO	
ARCHITECTURAL LIGHTING	0 8 9 4 0 4	3 6 12-20-89
Frequency of lasue Monthly	3A. No. of Issues Published Annually 12	38. Annual Subscription Price \$54,00
Complete Mailing Address of Known Office of Publication Gener, City, Ca	unity, State and ZIP+4 Code) (Not printers)	AT
Gralla Publications 1515 Broadway New		
Complete Mailing Address of the Heedquarters of General Business Offic		
Gralla Publications 1515 Broadway New		
Full Names and Complete Mailing Address of Publisher, Editor, and Mana	iging Editor (This item MUST NOT be blan	17
abitahar (Name and Complete Mating Address)		
Art Golden 1515 Broadway New York, N.	Y. 10036	
Sitter (Nome and Complete Mailing Address)	A STATE OF STATE	
Wanda P. Jankowski 1515 Broadway New	York, N.Y. 10036	
turnaging Editor (Name and Complete Mailing Address)		
Catherine Schetting Salfino 1515 Broad	Way New York, N.Y. 100	036
Overset (If owned by a corporation, its name and address must be stared and olso 1 percent or more of ional amount of stock. If not owned by a corporation, the was or other unincorporated firm, its name and address, as well as that of each indivi- name and address must be stared.) (Item must be completed.)	immediately thereunder the names and valdre nes and addresses of the individual owners m but must be given. If the publication is public	ttes of stockholders owning or holding ust he given. If owned by a partnership whed by a nonprofit organization, its
Full Name	Complete Ma	illing Address
	Complete Malling Address	
Gralla Publications	1515 Broadway New York, N.Y. 10036	
United Newspapers,plc (Stockholders)	23-27 Tudor St., London EC4Y-OHR ENGLAND	
Known Bondholders, Mortgagess, and Other Security Holders Owning or Securities (If there are name, to alore)	Holding 1 Percent or More of Total Arm	wint of Bonds, Mortgages or Other
Full Neme	Complete Ma	illing Address
NONE	Constantine of the second s	
NONE		
For Completion by Nonprofit Organizations Authorized To Meil at Special	Ratan (DMM Service 42), 12 only)	
The purpose, function, and nonprofit status of this organization and the a	exempt status for Federal income tax pu	rposes (Check one)
(1) NOT APPLICABLE (2)	ill changed,	publisher muss submit explanation of his statement (
Has Not Changed During Has Changed During		Ais statement, J
LJ Preceding 12 Months LJ Preceding 12 Month		1
	Average No. Copies Each lasue During Procesting 12 Months	Actual No. Copies of Single Issue Published Necrest to Filing Date
). Exterit and Nature of Circulation (See instructions on reverse side)	Average No. Copies Each Jasue During	Actual No. Copies of Single Issue Published Necret to Filing Data 58,300
0. Extent and Nature of Circulation (Der Intrinsition on reverse side) 3. Tatal No. Copies (Net Press Ren)	Average No. Copies Each lasue During Preceding 12 Months	Published Neerest to Filing Date
 Estent and Nature of Circulation (Ser aurosissis on reverse side) Total No. Copies (Nor Press Aw) Paid and/or Requested Circulation 	Average No. Copies Each lasue During Preceding 12 Months	Published Neerest to Filing Date
Estent and Nature of Circulation Ger animation on events adds Crotel No. Copies Dire Press Real Totel No. Copies Dire Press Real Totel and/or Repeared Circulation Sales Enveloping dealers and correns, street vendors and counter sales Mail Subsergrition (Pail addor repeared)	Average No. Copies Each Issue During Preceding 12 Months 58,979	Published Nerrest to Filing Date 58,,300
Estent and Nature of Circulation Ser ausmittee on inverter add? Total No. Copies (Per Pres Red) Total No. Copies (Per Pres Red) Total Polis (Section 1) Sales through dealers and corriers, street venders and counter sales Mart Stoppenjation Total Poli and/or frequential Total Poli and/or frequential Section 1080	Average No. Copies Esch Issue During Preceding: 12 Months 58, 979 - 55, 758	Published Naerest to Filing Date 58,300 - 56,202
Stant and Nature of Circulation Set Annualism on inverter skel Stat No. Copies (Ner Pers' Reil Reil and/or Requested Caculation Tatel No. Copies (Ner Pers' Reil Net States) State States and or repeated States and/or repeated States and/or repeated States and/or repeated States and or	Average No. Copies Each Jasue During Preceding 12 Months 58,979 - 55,758 55,758	Published Nearest to Filing Data 58,300 - 56,202 56,202
Stant and Nature of Circulation Der Jammelium on inverter Jule? Total No. Copies Silver Press Real Total No. Copies Silver Press Real Total Ander Requested Circulation Total Ander Requested Circulation Total Pois and/or Requested Circulation (Ball and (202) Free Distribution Nor Mail, Carrier or Other Magnes Samels, Componency, and Other Free Copies Total Distribution (See of C and D)	Average No. Copies Each laws During Preceding 12 Months 58,979 - 55,758 55,758 2,373	Published Harves to Filing Data 58,300 - 56,202 56,202 1,144
Esterit and Nature of Carolation Set Ammunities on invester skell Total No. Crobes (MP Prove Amil Total No. Crobes (MP Prove Amil Total Section (Section No. 1996) Mail Subscription Mail Subscription Mail Subscription Mail Subscription Carol Paid and/or Inspected) Total Paid and/or Mail, Carolar on Other Means Benetics, Complementary, and Other Free Copies E. Total Distribution (Ben of C and D) Copies Not Distribution	Average No. Copies Each laws During Proceeding 12 Months 58,979 - 55,758 55,758 2,373 58,131	Published Harves to Filing Data 58,300 - 56,202 56,202 1,144 57,346
Stant and Nature of Circulation See Annualism on inverse skel Stant No: Copies Okn Press Real Total No: Copies Okn Press Real And Subscription (find and/or Requested Circulation	Avertage No. Caples Each laws During Proceeding 12 Months 58,979 - 55,758 55,758 2,373 58,131 848	Published Measures to Failing Data 58,300 - 56,202 56,202 1,144 57,346 954

Your Vote Counts

ARCHITECTURAL LIGHTING will present Readers' Choice Hall of Fame Awards in recognition of individual contributions to the lighting industry and lighting design/engineering profession during LightFair April 10-12, 1990 at the New York Hilton

We invite you, our readers, to decide who will be inducted into the lighting Hall of Fame. Honorees nominated should have demonstrated outstanding accomplishments in any of the categories listed below.

Please fill out and return the coupon below, or drop us a letter or postcard by MARCH 10, 1990.

I NOMINATE the following industry leaders to the Hall of Fame (more than one nomination in each category can be made):

LIGHTING DESIGN/	
ENGINEERING:	
PRODUCT DEVELOPMENT:	
RESEARCH	
EDUCATION:	
OTHER:	

Please attach a note briefly stating WHY each nominee deserves to be recognized.

NAME OF SUBMITTOR _

DEADLINE FOR RECEIPT OF NAMES IS MARCH 10, 1990.

Mail to:

ARCHITECTURAL LIGHTING

Hall of Fame Gralla Publications 1515 Broadway, 34th Floor New York, NY 10036

Air Bubbles And Metal Sails At Expo '92


INTRODUCING AIR BUBBLES

THE BUILDING'S FACADE OF FALLING WATER will symbolize the ocean which separates Europe and the U.S., and serve as a lighting element. Water becomes visible when light reflects from its surface, or when impurities, such as air bubbles, are introduced into it. When the water is rendered translucent by the introduction of air, it can be used as a wall or screen for projected images, or it can serve as a diffuser for light sources concealed behind it. Slide or motion projectors mounted behind the water wall can be combined with a preprogrammed dimming system to create dramatic presentations.

o much of the social life in Spain occurs after the sun goes down that the U.S. Pavilion has to be designed so that it will be as powerful at night as it is during the day," says Barton Myers, Barton Myers Associates, Los Angeles, CA, architect and design team leader for the U.S. Pavilion at Expo '92 in Seville, Spain. Raymond Grenald, Grenald Associates, Ltd., Culver City, CA, is the project's lighting consultant.

Here's a preview of some of the lighting effects proposed.





METAL SAILS ILLUMINATED

ABOVE THE ROOF OF THE PAVILION, there are three shade sails. They will be fabricated from perforated stainless steel. The opportunity exists to exploit another characteristic of light—irradiation. Light sources swell in appearance with distance. If neon tubing is placed behind the perforated metal panels, the panels become virtually transparent. If this is combined with uplighting onto the face of the panel, the apparent location and appearance of the sails is altered in space. Uplights mounted on the roof can also focus on the sails.