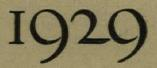
THE LIBRARY OF THE MINIMEAPOLIS COLLEGE OF ART & DESIGN ARCHITECTURAL FORTECTURAL FORTECTURAL IN TWO PARTS

ARCHITECTURAL ENGINEERING & BUSINESS

PART TWO

JUNE



SHOP AND STORE REFERENCE NUMBER PRICE \$3

•••• One Proven Responsibility for Elevator Door Operation

0

Every elevator door requirement is met by R-W equipment: Hangers, closers, checks, interlocks, electric operation and SIGNAL SYSTEMS OF ALL MODERN TYPES. Write for catalog.

Floor Space Saved Pays for Equipment

0

In space saving alone, R-W closers are revolutionary. Single type closers require no space behind doors. Two and three speed types require only one-half inch clearance behind doors, compared with 5 to $7\frac{1}{2}$ inches ordinarily required.

Closer and check are separate mechanisms, giving more power in closing doors and demanding less effort to open them.

Equally important exclusive features belong to R-W hangers and interlocks, truly noteworthy contributions to elevator door engineering.

You can depend on R-W equipment and the PowR-Way Electric Door Operator for complete service in meeting all conditions required by building and safety codes.

Standardize on R-W Exclusive Principle Closers, Hangers, Interlocks.

Call in an R-W engineer any time.



June, 1929

THE ARCHITECTURAL FORUM

FOR THE PROTECTION OF STEEL WORK

NATCO STRUCTURAL CLAY TILE IS THE RECOGNIZED STANDARD

It is essential that steel columns, and the girders and beams projecting below the floor slab, be protected by at least two inches of fireproofing material. Experience has proven that well-burned hollow tile (vitrified at a temperature of about 2000°, and so immune to flame) has no equal as a covering for structural steel or iron, both to bar fire, and guard against corrosion.


Natco Girder and Column Covering saves from 50 to 75% in weight over concrete or brick covering. There is a shape to fit almost any condition. The fireproofing can be put in place *complete* for close to the same price it costs to erect box forms about the beams to receive concrete. No forms are needed to hold the tile in place, and there is no period of waiting for shores or forms to be removed. And the tile provides an ideal plastering surface, on which only two coats are needed.

In case of a serious fire, the integrity of the entire structure depends on the *proper protection* of the steel-work—a responsibility that Natco Girder and Column Covering has demonstrated its ability to adequately meet.

NATIONAL: FIRE · PROFING · COMPANY General Offices: Fulton Building, Pittsburgh, Pa.

Branch Offices: New York, Chanin Bldg; Chicago, Builders Bldg; Philadelphia, Land Title Bldg; Boston, Textile Bldg. In Canada: National Fire Proofing Co. of Canada, Ltd., Toronto, Ontario





NATCO THE COMPLETE LINE OF STRUCTURAL CLAY TILE

TURN TO

THERE IS ONLY ONE FUEL THAT IS REALLY AUTOMATIC.

FOR HOUSE-HEATING WITH GAS THE ONE OUTSTANDING BOILER IDEAL GAS BOILER

EQUIPPED WITH

Throttling Gas Supply Valve—Vitreous Enameled Jackets Pin Type Heating Sections—Controls of Simplest Design Vapor-Tension Thermostatic Pilot

THE COST IS REASONABLE


PRODUCT OF

AMERICAN RADIATOR COMPANY

SOLD BY

AMERICAN GAS PRODUCTS CORP.

376 Lafayette Street New York



GAS

June, 1929



TIRTUALLY a one-piece pile—that is the result obtained by the Raymond Method of joining the timber to the concrete in this type of 1-o-n-g pile. It is as perfect in the ground as on paper, as this cut-away section demonstrates.

RAYMOND CONCRETE PILE COMPANY NEW YORK: 140 Cedar St. CHICAGO: 111 West Monroe St.

Raymond Concrete Pile Co., Ltd., Montreal, Canada

ATLANTA BALTIMORE BOSTON

BUFFALO CHICAGO CLEVELAND DETROIT HOUSTON KANSAS CITY


LOS ANGELES MIAMI MILWAUKEE

PHILADELPHIA PITTSBURGH PORTLAND

SAN FRANCISCO ST. LOUIS ST. PAUL

WASHINGTON, D. C. LONDON, ENGLAND


CAST IN PLACE PILES COMPOSITE PILES PRECAST PILES PIPE PILES Apile for every		BUILDING FOUNDATIONS BULKHEADS AND DOCKS UNDERPINNING ETC. BRIDGES	
--	--	---	--



117

KEWANEE STEEL BOILERS RIVETED

Spread the Original Cost of the Heating Boiler over the 25, 30 and more years a Kewanee will be "on the job" and the purchase price becomes relatively unimportant. The first few extra years of service more than offset any small additional amount originally paid.



On top of that, a Kewanee will save fuel every year of its existence. So that in the end it actually is the most economical boiler that can be had. Owners know that a Kewanee in the basement adds to the value of any building. So they "Build from the Boiler - UP," invariably selecting Kewanee.

For hard coal, soft coal, oil—no matter what the fuel—there's a Kewanee properly designed and built to burn it economically.

KEWANEE BOILER CORPORATION Kewanee, Illinois Branches in 40 Principal Cities

118

Genasco Trinidad Bonded Roofing —backed by a surety bond for 10, 15 or 20 years!

That's something which will interest you, Mr. Architect—because this newest development in roofing will also be of interest to your clients. A line of Genasco Trinidad Bonded Roofing, backed by a surety bond issued by The United States Fidelity and Guaranty Company, Baltimore, Maryland!

When you specify Genasco Trinidad Bonded Roofing, you are absolutely sure of satisfactory service—and once the roof is on you need never give it another thought. Applied in accordance with our specifications by Genasco approved roofing contractors—thoroughly experienced in applying our roofings—Genasco Trinidad Bonded Roofings are guaranteed for ten years, or fifteen years, or twenty years—depending upon the type of construction.

There is a Genasco Trinidad Bonded Roofing for buildings of every type—for flat or steep roofs—for use over boards, concrete, gypsum, or tile.

Genasco Trinidad Bonded Roofings, made with alternate layers of Trinidad Lake Roofing Asphalt—nature's own waterproofer—and layers of Genasco all-rag felt, now include the following:

Genasco Trinidad 20-year Bonded Roofing with slag, crushed stone or gravel surfacing. Class A Underwriters' Laboratories Classification —guaranteed twenty years by The United States Fidelity and Guaranty Company, Baltimore, Maryland.

Genasco Trinidad 15-year Bonded Roofing with slag, crushed stone or gravel surfacing. Class A Underwriters' Laboratories Classification —guaranteed fifteen years by The United States Fidelity and Guaranty Company, Baltimore, Maryland.

Genasco Trinidad 10-year Bonded Roofing with smooth surface. Guaranteed ten years by The United States Fidelity and Guaranty Company, Baltimore, Maryland.

Our Engineering Department is at your service to work with you on any of your roofing problems, and will gladly give you their opinion as to the best type of roof for any building you have on your boards.

The Barber Asphalt Company

New York Chicago Pittsburgh PHILADELPHIA St. Louis Kansas City San Francisco



Trinidad Bonded Roofing

ARCHITECTURAL ENGINEERING AND BUSINESS

Part Two

R. H. MACY & CO. USES Five G&G TELESCOPIC HOISTS

THE Model D Electric Hoist, illustrated at right, is one of five G&G Electric Hoists in use in buildings of R. H. Macy & Co. (The World's Largest Department Store), New York, N. Y., Robert D. Kohn, Architect.

There are many prominent buildings throughout the country for which G&G Ash Removal Equipment has been selected. Among these are the U. S. Capitol, Washington, D. C.; Independence Hall, Philadelphia; U. S. Chamber of Commerce, Washington, D. C.; Roosevelt's Birthplace, and Holland Tunnels, New York, etc.

More than 1,800 schools use G&G Telescopic Hoists for ash removal, as well as Banks, Office Buildings, Churches, Factories, Hospitals, Garages, Theatres, etc. 168 Bell Telephone Buildings are G&G equipped.

G&G Telescopic Hoists are noted for their economy in operation, long life and freedom from repairs. Many installations are over 20 years old. The cost of operating the electric models is remarkably low, unbiased tests showing 78 cans of ashes and more raised and lowered at a cost of one cent for current. Hand models, too, for buildings with small volume of ashes to be removed.


Full safety is provided by the G&G Sidewalk Doors and Spring Guard Gate, operating automatically and completely protecting the sidewalk opening at all times. Complies with all municipal ordinances.

GILLIS & GEOGHEGAN, Inc.

(Managing also G&G Atlas Systems, Inc.)

544 West Broadway New York, N. Y. 407 Dominion Bank Bldg., Toronto

Catalog in Sweet's Archt. Cat., 23rd Ed., pp. C3729-37 Catalog in Specification Data, 1929 Ed., pp. 226-227





THE ARCHITECTURAL FORUM

June, 1929

IN THE WORLD'S LARGEST DEPARTMENT STORE

121

R. H. MACY & CO., New York, N. Y. (Robert D. Kohn, Archt.), has 327 Pneumatic Tube System lines in the Old Building. Formerly, these were operated by THREE 80-h.p. Connorsville Positive Blowers. Two were operated *constantly* and one held in reserve. G&G Atlas Power-Saving Controls were installed on all lines. This made it necessary to use only ONE of the 80-h.p. blowers. The second was placed in reserve and the third was taken out.

The 19-story addition to the Macy store is equipped throughout with a G&G Atlas Pneumatic Tube System, and there are now 507 tube lines in both buildings, operated from same power plant, serving 904,283 square feet of selling space.

Other large Department Stores using G&G Atlas Pneumatic Dispatch Tube Systems are Joseph Horne & Co., Pittsburgh; The Halle Bros. Co., Cleveland; L. S. Ayres, Indianapolis; Abraham & Straus, Brooklyn; Stern Brothers, New York; Woodward & Lothrop, Washington; Strawbridge & Clothier, Philadelphia; D. M. Read & Co., Bridgeport; Wise, Smith & Co., Hartford; and many others.

Banks, hotels, hospitals, newspapers, libraries, mailorder houses, retailers, wholesalers, factories and large offices of all kinds use G&G Atlas Pneumatic Dispatch Tubes for speedily distributing mail, telegrams, interoffice papers and light-weight articles among scattered departments. "Mechanical Messengers are faster and more dependable than human messengers."

Catalog in Sweet's Archt. Cat., 23rd Ed., pp. C3740-41 Catalog in Specification Data, 1929 Ed., pp. 228-229

G&G ATLAS SYSTEMS, Inc. (Under Gillis & Geoghegan Management) 544 West Broadway 407 Dominion Bank Bldg., Toronto

Republic Steel Pipe Assures Enduring Service

Tudor City Apartments NEW YORK Financed, designed, constructed and managed by FRED F. FRENCH COMPANIES

> Film Center NEW YORK Architects BUCHMAN & KAHN

Longwood Towers Apartments BOSTON, MASS. Architect HAROLD FIELD KELLOGG



Concord High School CONCORD, N. H. Architects J. D. DELAND & CO. June, 1929

Detroit Free Press Building DETROIT, MICH. Architect ALBERT KAHN

PRODUCTS

Pig Iron Semi-Finished Steel Bars and Shapes Hot and Cold Rolled Strip Skelp



Masonic Temple DETROIT, MICH. Architects GEORGE D. MASON & CO.

Built deep in the walls of many of the finest skyscrapers and public buildings, are their Republic Steel Pipe systems carrying water, heat, air and drainage.

Important to the maintenance of healthful living conditions in the buildings, these hidden structures of tubular steel are in daily service, year after year. They must be dependable; they must endure; they must not fail.

The name "Republic" written in your specifications for Steel Pipe insures to the builder a quality that meets such unyielding demands.

Branch Offices

Birmingham	Detroit
Boston	El Paso
Buffalo	Los Angeles
Chicago	New York
Cincinnati	Philadelphia
Cleveland	Pittsburgh
Dallas	San Francisco
Denver	Seattle
	Louis




Jennings Vacuum Heating Pumps are furnished in capacities ranging from 4 to 400 g.p.m. of water and 3 to 171 cu. ft. per min. of air. For serving up to 300,000 sq. ft. equivalent direct radiation. Write for Bulletin 85.

040	640	C40
A CONTRACTOR OF		

The Savoy Plaza Hotel, New York, N. Y. Mc-Kim, Mead & White, Architects; Baker, Smith and Co., heating contractors.





Serving where service comes foremost

CONTRIBUTING to the comfort of suites and guest chambers in the luxuriously appointed Savoy Plaza Hotel, where careful thought is given to the most minute details of service, are two Jennings Vacuum Heating system clear of air and condensation, these pumps assure an instant flow of steam to every radiator whenever heat is needed.





Part Two

THE ARCHITECTURAL FORUM

June, 1929



A. HOLTHAUSEN'S in Union City, New Jersey, is another department store that protects profits and patrons with Exide Emergency Lighting.

NO LIGHT FAILURE

Architects specify Exide Emergency Lighting Batteries for *reliable* protection


MODERN department stores guard against sudden darkness. They know that current failure might mean confusion, loss of sales ... loss of goods ... loss of important good will. That's why architects are specifying Exide Emergency Lighting Batteries to *dependably* protect department stores.

Specially Designed . . . Automatic

Should the normal current supply fail, for any reason, lights are switched to Exides *instantly* and automatically . . . without a hand touching a switch. And the devices that charge and control these batteries are automatic, simple and foolproof. No added men—no expert experience—needed to attend them.

All over the country these dependable batteries have proven their worth to hospitals, auditoriums, theatres and other places where light failure might have serious consequences.

Five Vital Characteristics . . . Forty-one years of build-



THIS 60-CELL Exide Battery assures A. Holthausen's store of good lighting at all times.

in Modern Department Stores



ing batteries for every purpose stand behind the Exide Emergency Battery. In this battery are combined to the highest degree these five important qualities: (1) long life, (2) absolute power dependability, (3) freedom from trouble, (4) moderate initial cost, (5) low operating cost.

An experienced Exide representative is at your service at any time. Consultation entails no obligations. Just write what time is convenient.



THE ELECTRIC STORAGE BATTERY COMPANY, Philadelphia Exide Batteries of Canada, Limited, Toronto

ARCHITECTURAL ENGINEERING AND BUSINESS

Architects: Graham, Anderson, Probst and White.

Heating and Ventilating Contractors: A. R. Brueggeman Company.

In the NEW Terminal Tower

FIFTY-TWO stories above the Public Square in Cleveland the tower of the Terminal Building reaches skyward.


In keeping with the size and character of this building, more than ordinary consideration was necessarily given the planning of its pumping and ventilating systems. The fact that Westinghouse motors were selected to drive the main circulating pumps, the fire pumps and the ventilating fans, stands as evidence of the recognized dependability of this equipment. Modern in design, of smooth and quiet operation, these motors assure years of consistent performance.


WESTINGHOUSE ELECTRIC & MFG. COMPANY EAST PITTSBURGH PENNSYLVANIA SALES OFFICES IN ALL PRINCIPAL CITIES OF THE UNITED STATES AND FOREIGN COUNTRIES



Products for buildings include --

Circuit-Breakers Elevators Fans Fuses Heaters Insulating Materials Lamps Lighting Equipment Motors and Control Panelboards Safety Switches Switchboards Transformers Turbines Wiring Devices









n New York's prominent buildings

THROUGH the years, as new principles of construction justify themselves Titusville adopts them.

Today as during yesterday and as will be tomorrow, Titusville Boilers keep a step ahead —built better than the needs of today, but justified in their performances of tomorrow.

That is why you'll find them in many of New York's prominent buildings.

THE TITUSVILLE IRON WORKS CO.




Series "W" Welded Fire Box Boiler



ARCHITECTURAL ENGINEERING AND BUSINESS

Part Two

"KENEX" PLUG & RECEPTACLE



A PRACTICAL QUICK, SAFE METHOD FOR THE INSTALLATION OF WALL BRACKETS ETC.

The Plug and Receptacle Principle applied to Lighting Fixtures for Walls

"KENEX" plug and receptacle have many advantages beside that of practical easy installation. Their use enables the electrical contractor to finish and test his work, as fixtures may be quickly attached at any time, without soldering or taping of wires. There are no protruding, taped wires dangling from outlet boxes, endangering the decorator's finishing work. A satisfactory selection of fixtures is assured as they can be easily "plugged in" "on the job" instead of on their confusing selection in crowded showrooms or from catalog. Fixtures can be readily taken down for refinishing, cleaning, replacement or when redecorating.

"KENEX" is installed in a standard switch outlet box and requires no more especial alignment or centering than is given to any switch or convenience outlet device. All wiring connections are made to binding screw terminals. The electrical connection is made by "plugging in". The mechanical support of the bracket is completed by anyone of three

standard methods-threaded stud, two screw or French hook.

Complete bulletins on "KENEX" sent on request.

ORDER THROUGH YOUR JOBBER

THE BRYANT ELECTRIC COMPANY BRIDGEPORT, CONN., U. S. A.

NEW YORK PHILADELPHIA CHICAGO SAN FRANCISCO

Manufacturers of "Superior Wiring Devices" since 1888-Manufacturers of Hemco Products

June, 1929

GENFIRE announces the last word in Roof Decks



RIGIDECK FOR ROOFS

Insulated to any Degree and Waterproofed

The Most Advanced Type of Roof Construction

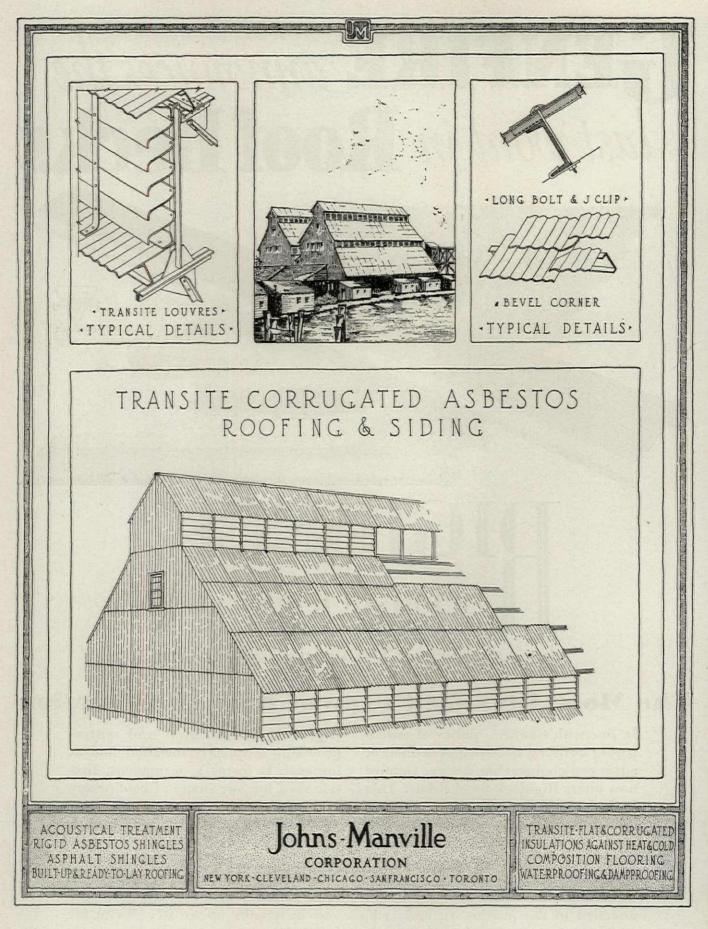
In line with Genfire's policy of anticipating building needs with products of advanced engineering design, Genfire now offers Rigideck Steel Roofs. This high quality Roof Deck consists of ArmcoIngot Iron units which interlock throughout their length, forming rigid reinforcing ribs and a smooth, continuous, unperforated roof surface. These 6" wide units are positively attached to the purlins on each rib, with all joints staggered. Rigideck — insulated and waterproofed—is quickly installed and at low cost. It forms a permanent, firesafe roof for any shape of roof or any kind of building. It is of sufficiently light weight to effect economies both in field labor and supporting framework. Furnished in 6" wide units of either 18 or 20 gauge Armco Ingot Iron with $1\frac{1}{4}$ " and $1\frac{3}{4}$ " depth of ribs and in lengths up to 30'. Write for full information.

HOITAJUE

GENFIRE STEEL COMPANY, YOUNGSTOWN, OHIO Warehouses and Offices in all Principal Cities. Dealers Everywhere

ARCHITECTURAL ENGINEERING AND BUSINESS

Part Two



• ARCHITECTURAL SERIES PLATE Nº 4 • • ENTIRE SERIES SENT ON REQUEST. •

130

Materbuilt Hardened Pust- CONCRETE

Plus Omic Bor

CONCRETE FLOORS are subjected to two kinds of wear-abrasion and disintegration. Abrasive wear is best minimized by Master Builders Metallic Hardner. Disintegration, however, is caused by solutions deposited upon concrete surfaces by precipitation and traffic. The attack of these mild chemical solutions, so insidious and commonplace as to pass unnoticed, is none the less real. Through their action the concrete is gradually weakened and prepared for disintegration. In the case of floors, abrasion caused by the wear and tear of traffic produces the final and visible step in the breaking down of this weakened mass. Q Nine years ago the chemists and engineers of the Master Builders Research Staff set themselves the task of finding the "something hidden" which would check this disintegration. Month after month, year after year, they labored with test tube and test blocks seeking for a something which, perhaps, did not exist. At times they felt that success was very close at hand, only to come against dead ends and blank walls which meant that months of wearying effort had proved futile. Q Then came a new clue. Q A new avenue of possibility was explored. A new ingredient was evolved, it was tried, and - the long sought results were achieved. This new ingredient, this discovery of Master Builders Research Laboratory was christened Omicron. ~ ~

THE EXPLORER

"Something hidden. Go and find it. Go and look behind the Ranges. Something lost behind the Ranges. Lost and waiting for you. Go!" RUDYARD KIPLING

Materbuilt Heers, HARDENED PUST- CONCRETE

ETALICRON FLOORS CHECK DISINTEGRATION -as well as Abrasive Wear

OMBINED with Master Builders concrete hardners, Omicron fostered a new family of products—the first of which is Metalicron. [*]

Metalicron [Master Builders Metallic Hardner Plus Omicron] comes forward out of a background of nearly twenty years of successful service. During this period Master Builders Metallic Hardner has given building owners protection against abrasive wear. Scores of early installations have stood the test of wear under severe traffic conditions for

\$



The floors in many plants and warehouses are continually covered with substances that cause and accelerate disintegration of the concrete. The condition pictured here is commonly observed.

almost two decades. Today, with the addition of Omicron as a new ingredient, Metalicron is destined to provide an even greater degree of permanence in industrial floors.

Corrosion Ever Present Checked by Omicron

The effect upon concrete of the salt thrown upon icy sidewalks is well known; the short life of concrete drain tile in alkali soils needs no mention; the effect of sea water and the pitting of concrete near equipment containing even mildly corrosive liquids are equally obvious. These injurious factors are not restricted to special isolated conditions but, in one form or another, are present and active on practically all concrete surfaces, attacking the soluble particles that remain in the set concrete.

Other members of the family are Colormix, which produces colored, wearproof concrete, and Master Mix, the integral hardner so widely used in commercial building construction.

Materbuilt Hardened Pust- CONCRETE

Omicron, now a constituent of the new Metallic Hardner, Metalicron, checks such disintegration by reducing the ratio of these soluble particles, converting them from liabilities to strength-giving factors in the structure. Mild acids and alkalis, which from one source or another come in contact with most floors, particularly in industry, now find this point of attack fortified.

So, not only is abrasive wear checked, but disintegration, that insidious and ever present enemy of concrete floors, is given no chance to weaken the structure and make it more susceptible to abrasive wear.



Abrasive wear from beavy equipment or loaded trucks is at best a severe test. Failure starts at spots where oil drippings have been absorbed and the concrete weakened by the consequent disintegration.

And in addition-Greater Strength

Combining the proved capacity of Master Builders Metallic Hardner to resist abrasive wear, with the proved capacity of Omicron to check corrosive disintegration, Metalicron also greatly increases the tensile and compressive strength of the concrete.

Exhaustive tests of compressive strength of Metalicron concrete compared with ordinary concrete show an increase of over 31%. Tensile tests indicate an increase of over 42%. Metalicron concrete, after 21 days in a mild sulphuric acid solution, showed a tensile strength of 780 pounds per square inch, ordinary concrete but 400 pounds. After 21 days in sulphate solutions, the tensile strength of Metalicron concrete tested 990 pounds, ordinary concrete 350 pounds. These are the facts — indisputable evidence of new high levels in concrete floor construction, far-reaching in importance to architects, engineers and building owners.

Thus Omicron has, practically overnight, antiquated all outstanding specifications for hardened concrete. It has brought new high standards of serviceability and permanence to industrial floors. The whole story of protection from abrasive wear and from the disintegration to which all concrete is subjected, is told in a 28 page book: "The Fifth Ingredient." Send for a copy.

INGREDIENT

Materbuilt Hardened PUST- CONCRETE

Installations of Metalicron Concrete Floors

With Omicron as the fifth ingredient in the concrete, these floors are protected from corrosive as well as abrasive wear

Kay Steel Wheel Company's Alhambra, California Foundry operates on a Masterbuilt Metalicron Floor.

> Metalicron floor in the compounding plant of the Independent Oil and Gas Company, Okmulgee, Oklahoma, ubbere corrosite solutions are ever present,

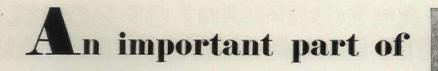
This Metalicron Floor in the plant of the Columbus Rendering Company, Columbus, Obio, is continuously covered with waste products of packing plants and chemicals present in the rendering process.

THE REAL PROPERTY OF THE REAL

Masterbuilt Metalicron Floors under construction in the factory of the American Lace Paper Co., Milwaukee, Wis.

THE MASTER BUILDERS COMPANY Cleveland, Obio Manufacturers of Metalicron, Colormix, Mastermix, Dycrome, Stainproof, Saniseal

In the Kaffee Hag Company's Cleveland Plant, Masterbuilt Metalicron Floors carry coffee storage and manufacturing processes.



important buildings everywhere

HEN you specify a Barrett Specification Roof, you specify expert application by a Barrett Approved Roofer-a man who has proved his ability to meet the high standards of Barrett Inspection Service. You specify bonded freedom from roof annoyance for 20 years*, but records show that the owner will probably receive anywhere from 10 to 30 years of service over and above the bonded period-an "extra dividend" which Barrett Roofs have declared hundreds of times

Such is the Barrett reputation that most important new skyscrapers and civic buildings seem almost automatically to go Barrett-thus joining the ranks of the country's best-protected buildings. A roll-call of Barrett-roofed buildings would list an imposing array of the country's best-known industries and finest structuresnew and old.

Minneapolis' new 25-story Rand Tower-a striking, monumental structure erected by Rand Laboratories, consulting engineers-is a typical example. It will be one of the Northwest's finest buildings. Yet it is only one of many enterprises of similar importance throughout the country for which Barrett Specification Roofs have been chosen.

If grouped together these buildings would make a city of such importance and proportions that even laymen would fully realize why architects and builders everywhere have confidence in Barrett-and always are able to support their judgment by showing nearby examples of Barrett Roofs of Coal-tar Pitch and Felt and gravel which have stood the test of time for 30, 40 and even 50 years.


*The Barrett Company also offers a Specification Type "A" Roof which is bonded for 10 years. This type of roof is adaptable to a certain class of buildings. The same high-grade materials are used, the only difference being in the quantities.

Barrett Specification Roofs are constructed of alternate layers of prime quality tarred felt and the finest coal-tar pitch, armored and fire-safed with surface-imbedded gravel, slag or tile. They are laid by Barrett Approved Roofers according to the Barrett Specification and bonded by Barrett against repair or maintenance expense.



Inspected and Bonded by Barrett

THE BARRETT COMPANY, 40 Rector St., New York ~. In Canada ~. THE BARRETT COMPANY, Ltd., 5551 St. Hubert St., Montreal, P.Q



tect: Holabird & Root, Chicago, Ill. General Contractor and

AGAIN VAN EQUIPMENT OF MONEL METAL IS SELECTED FOR A SAVARIN RESTAURANT





Left, a general view of the superb kitchen of the new Savarin Restaurant in the New York Life Building, New York. Cass Gilbert, Architect.

It is interesting to note that approximately twelve tons of Monel Metal were used in the new Savarin. The John Van Range Company—the largest single user of Monel in kitchen equipment field, has long been famous for its Monel Metal Equipment.



Once more Van Equipment has stood the most exacting test of all—the test of actual service. After having proved its worth, efficiency and superiority of design in the beautiful Graybar Savarin in the Graybar Building, New York—Van Equipment of gleaming, durable Monel Metal was again selected for the marvelous new Savarin Restaurant in the New York Life Building. This is one more instance in the long record of cases in which Van equipment was chosen after extensive tests, trials and minutest scrutiny. Not by chance has Van Equipment maintained for more than seventy years its reputation as the "standard of the world." Above, a view of the counter section of the Savarin. This equipment was designed and built in the great Van Factory.

> See SWEET'S, pages C4040 to C4045 for important architectural information.

ATLANTA CLEVELAND



DIVISION OF ALBERT PICK-BARTH COMPANY, INC.

Chicago Sales Office 1200 West 35th Street Detroit Sales Office 180 East Larned Street New York SalesOffice 38 Cooper Square DALLAS NEW ORLEANS

Cincinnati Sales Office

Oakley

THE ARCHITECTURAL FORUM



BLOXONEND FLOORS FOR CONDE NAST PUBLICATIONS



Nearly all prominent school architects specify BLOXONEND for gymnasiums and shops.

wise onto baseboards.

Pictured above is a Conde Nast Plant, Stamford, Conn.—one of three plants of that Company floored with a total of 100,000 sq. ft. of BLOXONEND.

Highly glazed paper used in VANITY FAIR, HOUSE & GARDEN and other Conde Nast Publications, is transported on lift trucks. To prevent dislodgement of cargo (with subsequent damage), and to permit the movement of loads with ease, safety and rapidity requires a vibrationless, *lastingly smooth* trucking floor. BLOXONEND MEETS THESE RE-QUIREMENTS. It also affords a clean, comfortable, working surface for employees.

America's greatest industrials are finding BLOXONEND a profitable floor investment because it speeds up traffic and eliminates floor upkeep.

Write for specifications and sample. CARTER BLOXONEND FLOORING COMPANY Kansas City, Missouri Branch Offices in Principal Cities—See Sweet's.

Boxonend is made of Southern Pine with the tough end grain us, It comes in 8 ft. lengths with the blocks dovetailed end

June, 1929

137

ARCHITECTURAL ENGINEERING AND BUSINESS

Part Two



SUBSTITUTION of lumber of cheaper species and lower grades than called for in the Architect's specifications has always been difficult to detect and prevent.

Now the architect can make substitution impossible.

You need simply specify 4-Square Lumber of the species and grade you desire. 4-Square Lumber is packaged for *identification* and *protection*. The *species* and *grade* are marked on the label and *guaranteed* by Weyerhaeuser.

It comes to the job in the *original* packages under the *original* label—for you to see and check. There can be no "mistake."

4-Square finest lum-Lumber, grade for grade, is the ber you have ever seen. It is properly COULDED TO THE Second Second

Furthermore, 4-Square Lumber is cut to exact lengths

Reliable lumber dealers are now prepared to supply-and

reliable contractors are using-4-Square Lumber in the items of finishing lumber now manufactured under the

WEYERHAEUSER FOREST PRODUCTS

ST. PAUL, MINNESOTA

and trimmed square at both ends-eliminating needless

hand trimming at the job.

4-Square brand.

TRIMMED SQUARE .. PACKAGED . . READY TO USE .. GUARANTEED

138

June, 1929

OTHEOMECO AIR



A REMARKABLE ALLOY CAST IRON PIPE THAT CAN BE CUT

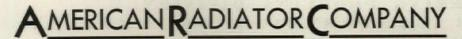
MEDICAL ARTS BUILDING Cleveland, Ohio

AND THREADED WITH STANDARD PIPE TOOLS. Arco Metal Pipe is made from a special analysis nichrome alloy iron, and cast by a process which gives it greater ductility and tensile strength and, also, greater corrosion and erosion-resisting qualities than ordinary gray cast iron—yet it can be cut and threaded with the same tools used on wrought steel and iron.

Arco Metal Pipe has overcome all of the limitations of cast iron and retained all of its superior qualities.

Arco Metal Pipe is made in the following sizes— $1\frac{1}{2}$ ", 2", $2\frac{3}{2}$ ", 3", 4", 5", 6", with the same dimensions as extra strong wrought steel and iron pipe. Each length is tested by hydrostatic pressure from 300 to 1000 lbs. per square inch. All standard flow tables for extra strong wrought steel and iron pipe can be used in figuring capacity for Arco Metal Pipe.

Arco Metal Pipe will insure permanence in sanitary and heating lines and all installations where corrosion is a factor.



40 West 40th Street, New York BRANCHES in all PRINCIPAL CITIES "Our experience with the installation of ARCO METAL PIPE in the Medical Arts Building has been satisfactory in every way. We used about eight carloads of your pipe for soil, waste, and vent lines, including branches of the plumbing system. This pipe was all assembled with screw thread joints. Our men cut and threaded the pipe on the job with the same tools used regularly for wrought steel and iron pipe."

(Signed) A. R. BRUEGGEMAN, President A. R. BRUEGGEMAN COMPANY

Write today for catalog giving complete information

ARCHITECTURAL ENGINEERING AND BUSINESS

Part Two

Beresford Apartment (NEW YORK)

will be equipped with

RCA CENTRALIZED RADIO

WERY suite in the Beresford Apartment, now under construction in Central Park West, New York, will have a radio outlet connected with an RCA Centralized Radio system.

The antenna problem will be solved for both tenants and owners. Three aerials on the roof will serve 182 apartments, and give each tenant the opportunity of "plugging in" his favorite receiver (of any type) as though he had his own individual aerial. Radio reception by this simplified RCA system is very much better than with a multiplicity of antennae.

RCA Centralized Radio is being adopted by hotel and apartment house builders as necessary equipment in modern residence construction. It is available in two principal forms:

I A single antenna connected with a distribution system to radio receivers in rooms throughout the building. As many as 80 radio sets of different makes can be independently operated from this common antenna, by plugging into wall outlets—and far more satisfactorily than by the use of individual antennae. Additional central antennae may be installed, if required, for additional groups of 80 receivers.

2 Centralized radio receiving equipment to distribute broadcast programs to as many as 3000 rooms throughout a building. Equipment may be installed to transmit a single program, or to make available the choice of programs from two, three or four broadcasting stations.





The first method is ideally adapted for apartment houses, dormitories, office buildings, etc., where tenants desire to have their own receiving sets. It does away with the unsightly multiplicity of individual aerials, and the inconvenience of connecting them with distant rooms. Beresford Apartment, 219 Central Park West, N.Y. Emory Roth, Architect

The second method is particularly designed for hotels, hospitals, sanitariums, schools, passenger ships, etc., where transient occupants of rooms may enjoy radio programs from loudspeakers or headsets, all operated from a central receiving instrument.

Descriptive pamphlets of these two systems, and of the special apparatus designed for them, are available for architects, builders and building owners.

The Engineering Products Division, Radio-victor Corporation of America, at any District Office named below, will answer inquiries, and prepare plans and estimates for installations of any size.

ENGINEERING PRODUCTS DIVISION RADIO-VICTOR CORPORATION OF AMERICA 261 FIFTH AVENUE NEW YORK CITY

Chicago, Illinois 100 West Monroe Street 261 FIFTH AVENUE, NEW YORK CITY Atlanta, Georgia Dallas, Texas 101 Marietta Street Santa Fe Bldg.

San Francisco, California 235 Montgomery Street

BOOK DEPARTMENT STAGE LIGHTING REVIEWED BY

ROBERT L. AMES

HE interest of the present-day theater is due to a variety of causes, among the chief of which is the use of accessories which in the hands of certain modern wizards of stagecraft might almost seem to have been given their utmost imaginable exploitation. The modern drama originated within the walls of cathedral or church, with ecclesiastics as actors and the gray stone of nave or choir as a setting, the action dealing with some sacred or scriptural theme or else developed in the form of a "mystery" or a "miracle" play. With the setting up of the stage outside the church, though still often using the church as a background, the playing was done by laymen; only when the drama moved from the church into the market place or into the courtyard of an inn did it wholly part with its ecclesiastical tradition,-and such was its status when Shakespeare found it in the sixteenth century. The beginning of the use of scenery marked a vast change in the life of the drama, for with scenery there might be made some attempt at creating a setting which would heighten the illusion and make more true to life the drama being worked out upon the stage. But the development of lighting was still in its childhood,-in fact its infancy. The stage, however, made the best use

of what means of lighting existed; candles gave way to oil lamps, the lamps yielded to gas, and we are now living in the period when gas has made its final, unconditional surrender to electricity, and electricity in the hands of theater men of the twentieth century is being made to work marvels in the way of stage lighting.

This excellent work presents an exhaustive study into every phase of lighting as applied to the modern stage. It has been prepared by one well trained in the technique of stage lighting and fully experienced in the use of the technique. The volume possesses a high value to architects, for architects are finding that each year the matter of equipment becomes more complex and more important, and that almost as necessary as skill and taste in designing and care and accuracy in construction is the matter of planning equipment,—all the countless and intricate details which are included in that most comprehensive term. When one remembers that the utility of even the costliest theater depends wholly upon the skill with which its stage is lighted, the importance of the subject may be realized by architects and their assistants.

STAGE LIGHTING. By Theodore Fuchs. 500 pp. 6 x 9 ins. Price, \$10. Little, Brown & Company, Beacon Street, Boston.

American Theaters of Today

By R. W. SEXTON and B. F. BETTS With a Foreword by S. L. Rothafel ("Roxy")

A^N extremely valuable and practical work on the modern theater, its design, plan, construction and equipment of every kind. The volume deals with theaters, large, small, and of medium size; with houses designed for presentation of various forms of drama and with other houses intended for the presentation of motion pictures. Lavishly illustrated, the work shows the exteriors and interiors of many theaters in all parts of America, giving their plans and in many instances their sections to show their construction, while the text deals with every part of the theater, its lobby, auditorium, stage or projection room, and with every detail of equipment,—heating, cooling, ventilating, lighting, stage accessories, its stage mechanism, etc. A work invaluable to the architect who would successfully design a theater of any size or description.

175 pages, 9¹/₄ x 12¹/₂ ins. Price - - \$12.50 Net

THE ARCHITECTURAL FORUM 521 Fifth Avenue New York

Architectural Construction

By WALTER C. Voss and RALPH Coolidge Henry

DEALS with all types of construction, from the simplest suburban structure of wood to the more complex fire-resistant construction of our large cities, fully illustrated and described. The work consists of 358 plates, 9x11½ ins., 381 figures and 1246 pages and includes complete working documents of executed buildings, photographic records of results accomplished, with original drawings, details and specifications by a number of well known American architects.

PRICE \$20

THE ARCHITECTURAL FORUM 521 FIFTH AVENUE NEW YORK

Books reviewed or advertised in The Forum will be supplied at published prices. A remittance must accompany each order. Books so ordered are not returnable.

REAL ESTATE MERCHANDISING

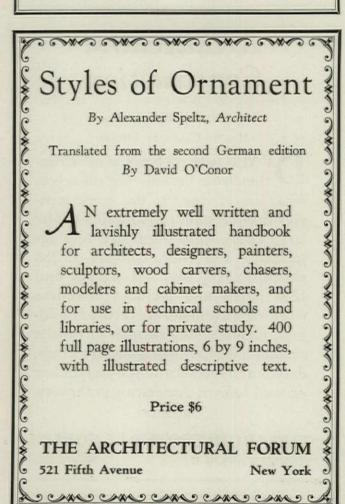
By Albert G. Hinman and Herbert B. Dorau Assistant Professors of Economics, Northwestern University School of Commerce; Research Associates, Institute for Research in Land Economics and Public Utilities

20

A complete review of the business of dealing in real estate. It deals with the conducting of an active real estate business, with the buying and selling of realty by private investors, and with the improvement and holding of property for revenue. An eminently practical work on an increasingly important subject.

363 pp., Price \$6

THE ARCHITECTURAL FORUM 521 Fifth Avenue New York



SCHOOL BUILDING PROGRAMS IN AMERICAN CITIES. By N. L. Engelhardt, Professor of Education, Teachers' College, Columbia University, 566 pp., with many maps and diagrams. 6 x 9 ins. Price \$5. Bureau of Publications, Teachers' College, Columbia University, 525 West 120th Street, New York.

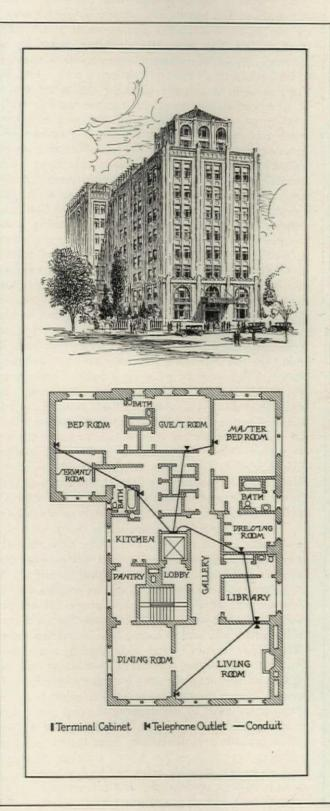
HERE are few buildings involving greater annual expenditures than schools. It is estimated that the average cost of school buildings in the United States per year is about \$400,000,000. The spending of this enormous amount of money presents a problem that in fairness to the taxpayers, as well as to the pupils who are to attend the schools, should be solved in a way to insure the utmost possible return in terms of utility and service, as well as in æsthetic worth. In approaching this problem, those who are charged with the responsibility may well profit by the example of modern business. It is a well known fact that much of the tremendous progress being made in industrial and business fields is due to the fact that every move is carefully planned in advance and is justified by a careful scientific investigation of existing conditions and those likely to arise in the future. Thus money and labor may be expended in the most efficient manner possible. For example, telephone companies lay cables and construct exchanges not only to meet present or isolated conditions, but in terms of estimates of future patronage. Any enterprise that is planned for the purpose of serving the public should be founded on a similar scientific and exhaustive survey.

One of the characteristics of present day building is the quickness with which buildings become obsolete and have to be replaced. In some instances this may be due to unavoidable causes, such as rapid growth, or to conditions and developments that could not have been foreseen. In many cases, however, such wasteful operations are made necessary by a lack of foresight or sufficient study on the part of the planners. This is particularly true in the case of school buildings, as is shown by numerous reports on school building programs. Such careless planning produces, among other things, various conditions in school systems. 1. Sites have been chosen without regard to their desirability from a standpoint of immediate environment, growth and population needs. 2. Small buildings have been constructed with greatly overlapping tributary areas. 3. Buildings have been erected which do not adequately safeguard the health and safety of pupils. 4. Traditional educational practice rather than the more recent trends of educational thinking and practice has dictated the space relationships and the sizes of buildings. 5. New school buildings have been erected without the possibility of making future additions, thus adding unnecessary cost to the school building program. 6. Because of the character, construction, inadequacy of planning, or faulty location, much money has been expended for buildings which could be used for but a few years and which proved to be poor investments. Such unsatisfactory results could very largely be avoided by the preparation of a carefully thought out building program, based on scientific investigation which would permit school boards to plan in terms of the larger policies of school administration, and to ignore private or political interference with the expenditure of school funds which are entrusted to them.

In making such a program, careful investigation should be made of all the factors involved or likely to

Books reviewed or advertised in THE FORUM will be supplied at published prices. A remittance must accompany each order. Books so ordered are not returnable.

Complete Telephone Convenience ... for Every type of Building



June, 1929

Telephones wherever they are needed . . . planned in advance . . . for efficiency, better appearance, and flexibility of service


PLANNING in advance for telephone convenience is important for every type of building ... apartments, residences, factories, office structures.

For complete telephone convenience, telephone outlets should be sufficient in number, and so located as to bring the greatest comfort and ease in the use of the service.

Architects, especially, recognize the improvements that come from planning for telephone arrangements *in advance*. Better appearance. Protection for wires and apparatus. Service more easily matched to the immediate and ultimate requirements of users.

The Bell System is distributing two booklets containing general information and technical data, to guide architects and others in planning for those telephone arrangements which will give greatest convenience and satisfaction. In addition, your local Bell company is always glad to help you "custom fit" telephone facilities to individual building projects. If you have not received these booklets, or wish further information of any kind, telephone the nearest Business Office today.





By far the most complete and authoritative work on this important subject, it is a study of lighting fitments of all the historic styles of architecture and decoration. Carefully written by Mr. and Mrs. G. Glen Gould and lavishly illustrated, the volume is a dependable guide in the designing of fixtures for the most severely simple or the most elaborate interior.

> 274 pp., 6 x 9 ins. Price \$3.50

THE ARCHITECTURAL FORUM 521 Fifth Avenue New York



to plan and design the facades to small buildings, making them practical as well as architecturally attractive. 104 pp., 9³/₄x12 ins. Price \$7.50 THE ARCHITECTURAL FORUM

521 Fifth Avenue

New York


have an influence on the construction and maintenance of schools in the community. In the first place, the existing school plant must be carefully investigated and analyzed. Conditions unfavorable to the pupils of the community as a whole must be noted, and the various schools may be rated on a percentage basis. In this way it may be decided what schools may be retained, which buildings altered and improved, and which, if any, must be condemned as unfit for use. By such an analysis much is learned regarding conditions that must be guarded against in planning new buildings. Another important branch of the study deals with the growth and distribution of the population, since it is in this way that it may be estimated what are the needs which must be met during the years the, building must be used.

Since the school architect often acts as adviser to the school board in all matters connected with school buildings as well as actually planning the structures, it is quite essential that he should become familiar with the making of school building programs, and with the various factors on which they are based. Such knowledge can be gained by a study of the school building programs of such cities and towns as already have them. Unfortunately, these reports are not always readily available, and it is to overcome this difficulty that N. L. Engelhardt, Professor of Education, Teachers' College, Columbia University, has edited and published in a bound volume the school building programs of ten representative cities in the United States. These reports have been carefully selected in order to give, as nearly as possible, a complete cross section through the educational conditions for the whole country. The cities selected were: Lynn, Mass., an established New England industrial town; Watertown, N. Y., a wealthy trading and industrial center in the St. Lawrence valley; Fort Lee, N. J., lying on the Palisades just opposite New York; Paducah, Ky., a rapidly growing industrial community of the middle west; Greensboro, N. C., a thriving city of the Piedmont region; Augusta, Ga., a noted tourist, industrial and agricultural center; Jacksonville, Fla., one of the most important commercial points in the south; Beaumont, Tex., representative of the great southwest; West Aurora, Ill., industrial suburb of Chicago; and Rye, N. Y., a wealthy suburban community near New York. In the case of southern cities, school systems for both colored and white pupils are given consideration.

These ten reports represent school building conditions and needs in the various cities at the time the surveys were made. In each instance the survey has brought about significant changes in the local situation. With these programs as a model, it will be possible for school officials and advisers to make surveys of their own schools and prepare building programs for their communities which will lead to lasting benefit and improvement. The subject matter is well illustrated by maps showing methods of studying population distribution and the selection of advantageous sites for future buildings. There are also many illustrations of school buildings in the various cities, most of which serve to point out conditions which should be remedied. These, together with many tables and the text discussion, form the basis for an intelligent approach to the school building problem and will serve as a valuable reference book for any architect who in either a professional or a private capacity is concerned with planning and erection of school buildings.

Books reviewed or advertised in THE FORUM will be supplied at published prices. A remittance must accompany each order. Books so ordered are not returnable. June, 1929





Freedom —from oppressive maintenance

Independence Hall-symbol of freedom from political oppression.

Dixon's Industrial Paints—symbol of freedom from oppressive maintenance.

Both seasoned by generations of time.

Dixon's Industrial paints have given Industry a new conception of paint service—ten—fifteen—twenty years of absolute protection. A service measured in terms of decades rather than in terms of years.

And now these paints may be obtained in fourteen different colors, light shades as well as dark. Each color, each drum of paint carries the responsibility of upholding Dixon's reputation for long life and quality.

Consider this when buying paint. This nation was not made in a day-the same is true of good protective paint.

Dixon also makes a complete line of Floor Paints for the protection of wood, composition, cement and concrete floors.

And we are now offering an additional service-that of matching special colors.

Bulletin 224-B

Paint Sales Division

Joseph Dixon Crucible Company Jersey City New Jersey Established 1827

DIXON'S INDUSTRIAL PAINTS Known for more than 65 years as Dixon's Silica-Graphite Paints

145

HOUSE PAINTING, GLAZING, PAPER HANGING AND WHITEWASHING. A Book for the Householder. By Alvah Horton Sabin. 196 pp., 43/4 x 71/4 ins. Price \$1.80 Net. John Wiley & Sons, Inc., 440 Fourth Avenue, New York.

USE of paints, stains, varnishes and similar materials, perplexing even to most architects and writers of specifications, is generally completely baffling to home owners who attempt to use such materials themselves. To the experienced painter nothing probably appears so simple as to use these products to produce the desired result and to give the necessary wear, but many a home owner finds himself possessed of painted floors which refuse to dry, of varnish which no amount of heat will prevent from being sticky, or outside paint which is washed off after only a few rains.

This is the fourth edition of Mr. Sabin's work, "a book for the householder," but equally valuable to architects and the writers of specifications, to builders, and to others who use painting materials of any sort. It covers glazing, paper hanging, whitewashing, and other operations which ordinarily apply to structures of a residence character. "For every man, woman, and child in this country about two gallons of paint are used every year; and the relative amount is increasing. Paint is a necessity; its use is an economy; it is a means of sanitation; it helps us to keep clean; it keeps us warm in winter and dry in summer; it brings light into dark corners; it raises our assessments; the most ignorant enjoy its benefits; and even the most highly developed people, whose culture is so profound that they have forgotten all they ever learned at college, retain its apprecia-

tion. A subject so various in its uses, so universal in its appreciation, deserves attention,-and indeed it merits intelligent study. It is not proposed in this little book to enter largely into the theory of paint manufacture, nor to describe its use for carriage painting and the thousand and one purposes for which special paints and varnishes are made, but to tell simply and plainly the use of preservative coatings of one sort and another for the protection and ornament of common houses, as they are known, or should be, to every one of the author's fellow countrymen. An experience of many years in the manufacture and use of paints and varnishes is the foundation of such knowledge as may be set forth, and while on many points even experts disagree, it will be the intention to set forth fairly sound and safe practice." In 196 pages the author covers all the subjects likely to interest the home owner and deals with them in such a way that scarcely anyone could make a mistake in painting exteriors, interiors, floors or furniture, or in glazing and paper hanging. In fact he even deals with some matters which ordinarily do not concern the home owner. The author dwells sufficiently upon one of the chief of the many functions of paint, which is to act as a preservative, since it spreads over the surface painted a durable film which prevents the penetration of moisture that might cause decay. The use of stains, of course, involves a wholly different result, since the stain penetrates the material, where it is wood, and the coloring produced by the stain cannot be removed, though it may usually be hidden by using over it another stain of a darker color. The work abounds in data.

"Hotel Planning and Outfitting"

EDITED BY

C. STANLEY TAYLOR and VINCENT R. BLISS

Here is a volume which for the first time adequately reviews the entire subject of the modern hotel,—its planning, designing, equipping, decorating and furnishing. It covers every detail, from the beginning of sketch plans to the registration of guests when the house has been completed and opened. All the different types of hotels are dealt with,—the Modern Commercial Hotel, the Residential or Apartment Hotel, the Resort Hotel, and the Bachelor Hotel. The volume is replete with views of hotels in different parts of the country; their exteriors and interiors, and in many instances their plans are included and fully analyzed. The editors have been assisted in the preparation of the work by widely known hotel architects and interior decorators and by actual operators of hotels,—practical men, experienced in the management of the "back" as well as the "front" of a hotel. The volume's treatment of hotel furnishing and equipping constitutes the final word on this important subject. There are included views of hotel restaurants, cafeterias, kitchens, pantries, "serving pantries," refrigerating plants and all the departments which are necessary in a modern hotel of any type. The work is of inestimable value to architects and engineers, as well as to practical hotel men.

438 pages, 8½ x 11½ inches—Price \$10

THE ARCHITECTURAL FORUM 521 Fifth Avenue, New York

Books reviewed or advertised in THE FORUM will be supplied at published prices. A remittance must accompany each order. Books so ordered are not returnable. June, 1929

Be CERTAIN of perfectly aligned plates..

On uneven walls Screwless Plates align automatically

PERFECT alignment of Screwless Plates does not depend upon even walls or careful buildingup. By specifying Hubbell Screwless Plates of

Bakelite the architect can be certain that the appearance of a house or building will not be marred by plates which project awkwardly from the walls. Screwless Plates must hug the walls closely. Perfect alignment on uneven walls is automatic... building-up unnecessary.

An exclusive feature, the Hubbell Metal Under-plate which is screwed to the switch or outlet, automatically brings the device flush with an uneven wall as it is fastened to the outlet box. Then the "deadfront" Screwless Plate of Bakelite is simply snapped fast to the Under-plate.



Through the development of a special plate finishing process, Hubbell can provide the architect with Screwless Plates which duplicate the color and

> material of the background to which they are affixed. Any wood, marble, textured plaster, or color tone can be faithfully reproduced. The architect need only supply specifications or sample of the material to be simulated.

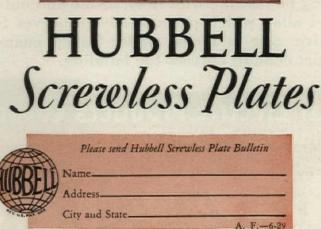
> Mail the coupon below to our nearest office for detailed information about Hubbell Screwless Plates.

HARVEY HUBBELL, INC. BRIDGEPORT, CONN.

Boston, Mass., 176 Federal St., Atlanta, Georgia, H. C. Biglin, 138 Marietta St.; New York, N. Y. 122 East 42nd St.; Chicago, Illinois, 818 W Washington St.; Denver, Colo, The Sales Service Co., 1109 Broadway; Philadelphia, Pa., Fifth St., Philadelphia Bourse, (Exhibition Dept.); San Francisco, Cal., Garnett Young & Co. 390 Fourth St.

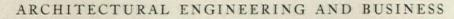


1 Screw Metal Under-plate to switch — when wiring is done





2 Fasten switch to outlet boxno "buildingup" necessary.



148

Part Two



SHERARDUCT Conduit is the safest protection for electrical wiring, everywhere. Sherardizing bonds zinc with steel, inside and outside of the conduit, -forming zinc-steel alloy which permanently preserves Sherarduct against corrosion. Protective zinc is sealed under baked enamel which is acidresistant. Sherarduct conduit outlasts the building.



LIBRARY OF THE MINNEAPOLIS COLLEGE OF ART & DESIGN

CONTENTS THE ARCHITECTURAL FORUM

JUNE, 1929

180

181

Paul Chalfin

Henry C. Pelton

Patout

Shop and Store Reference Number PART ONE—ARCHITECTURAL DESIGN

Lentheric Shop, New York

Shop for Revillon Freres, New York

La Petite Jeannette, Paris

Cover Design: Sketch for a Modern Shop Front From a Water Color by Edward A. Batt	
	ntispiece
PLATE ILLUSTRATIONS Architect	Plate
Sketch for Proposed Store Building, New York	161
Sketch for Proposed Shop	162
Sketch for an Entrance Floor	163
Jay-Thorpe Shop, New York Whitman & Goodman	164-165
Proposed Abraham & Straus Building, Brooklyn Starrett & Van Vleck	
George Allen Store Building, Philadelphia Clarence E. Wunder	166
Horn & Hardart Building, Philadelphia Ralph B. Bencker	
Dorothy Gray Shop, New York	167
Detail, Dorothy Gray Shop, New York Kohn & Butler	168
Store Building, Fifth Avenue, New York Buchman & Kahn	169
The Milgrim Shop, New York Forzina, Inc.	170-172
Colbee Candy Shop, New York Wolfgang & Pola Hoffmann, Inc.	173
Colbee Candy Shop, New York Wolfgang & Pola Hoffmann, Inc.	
Nat Lewis Shop, New York Nat Lewis	174
Nat Lewis Shop, New York Nat Lewis	175
Remington Typewriter Shop, New York Goodwillie & Moran	176
Foot Saver Shoe Shop, New York S. S. Silver & Co.	177, 178
Shop for Mrs. Franklin, Inc., Chicago Tilden, Register & Pepper and Walcott & Work	179
PART TWO-ARCHITEC	TURAL

Foundation Work, Strawbridge & Clothi Department Store, Philadelphia		ispiece -
LETTERPRESS	Author	Page
Merchandising and Building Constructio Arthur T		917
Mechanical Equipment of the Departme E. E. Ash		921

Store Fixtures and Interior Equipment George F. and Louis A. Axt.

Holabird O Root	
Warner Store Building, Pasadena Marston & Maybury	
William Wilson Company Building, Pasadena Marston, Van Pelt & Maybury	184
Warner Store Building, Pasadena Marston & Maybury	185
Bonwit, Teller Store Building, Philadelphia Clarence E. Wunder	186
Grace Nicholson Studio Building, Pasadena Marston, Van Pelt & Maybury	187
Louis Sherry Restaurant, New York McKim, Mead & White	188, 189
	190, 191
Salford Building, Pasadena Cyril Bennett & Fitch H. Haskell	
Store Group, Santa Barbara Soule, Murphy & Hastings, and Edwards, Plunkett & Howell	192
LETTERPRESS Author	Page
The Modern European Shop and Store Ely Jacques Kahn	789
Shop Fronts in Country Towns and Smaller	
Cities Harold Donaldson Eberlein	869
Small Parisian Shop Fronts Leigh French, Jr.	885
A New York Perfume Shop Joseph Merman	895
Architecture and Trade Marks Shepard Vogelgesang	897
The Spanish Stores of Morgan, Walls &	
Clements Donald E. Marquis	901

Saks-Fifth Avenue, Chicago 182, 183

ITECTURAL ENGINEERING AND BUSINESS

Store Elevators and Escalators Theodor Carl Muller	941
Kitchen Equipment for Department Stores William Doessereck	945
Building Situation	948
Heating and Ventilating the Department Store William S. Gaylor	949
Plumbing, Sprinkling and Vacuum Cleaning Systems Harry H. Bond	955
A Modern Store Alteration Arthur T. North	957

PARKER MORSE HOOPER, A.I.A., Editor

935

KENNETH K. STOWELL, A.I.A., Associate Editor

Contributing Editors:

Harvey Wiley Corbett; Aymar Embury II; Charles G. Loring; Rexford Newcomb; C. Stanley Taylor; Alexander B. Trowbridge Published Monthly by

NATIONAL BUILDING PUBLICATIONS

DIVISION OF NATIONAL TRADE JOURNALS, INC.

521 Fifth Avenue, New York

H. J. Redfield, President and Treasurer; Howard Myers, Vice President and General Manager; Joseph E. Browne, Vice President; John Thomas Wilson, Vice President; C. Stanley Taylor, Vice President; James A. Rice, Vice President; Henry J. Brown, Jr., Secretary. STRUCTURAL STEEL CREATED THE SKYSCRAPER




TO LEAP A FLOOD AND TIE THE SHORES

HIGHWAYS of metal... bridges of steel —more immense ... more defiant of the impossible do they become every year. Steel has strength, safety, security ... and time cannot destroy them. Steel lends courage to design, inspiration to imagination.

A steel bridge not only offers greater artistic possibilities but provides the kind of structure that can always be kept secure ... modernized, reinforced, altered—even removed with speed and economy.

Steel has such ready adaptability, such preparedness for its duty, that a steel bridge can be erected faster, with less handling of material, with less regard for weather than is required when any other material is used. Steel's quick suitability, its efficient fitness, recommend it for economy. Its versatility makes steel the first consideration where beauty is a factor.

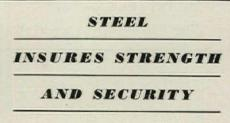
A Technical Service Bureau is at the disposal of architects, engineers, owners and others who have need of any information which can be supplied through the American Institute of Steel Construction, Inc.




A reproduction of this rendering by Hugh Ferriss, suitable for framing, will be mailed free of cost to any architect


AMERICAN INSTITUTE OF STEEL CONSTRUCTION, INC.

The co-operative non-profit service organization of the structural steel industry of the United States and Canada. Correspondence is invited. 200 Madison Avenue, New York City. District offices in New York, Worcester, Philadelphia, Birmingham, Cleveland, Chicago, Milwaukee, St. Louis, Topeka, Dallas and San Francisco. The Institute publishes twelve booklets,



one on practically every type of steel structure, and provides also in one volume, "The Standard Specification for Structural Steel for Buildings," "The Standard Specification for Fire-proofing Structural Steel Buildings," and "The Code of Standard Practice." Any or all of these may be had without charge, simply by addressing the Institute at any of its offices.





FOUNDATION WORK

Photo, L. C. Davis

STRAWBRIDGE & CLOTHIER DEPARTMENT STORE PHILADELPHIA

SIMON & SIMON, ARCHITECTS

The Architectural Forum

THE ARCHITECTURAL FORUM JUNE 1929

NUMBER SIX

MERCHANDISING AND BUILDING CONSTRUCTION

ARTHUR T. NORTH

S UCCESSFUL merchandising is dependent up-on an increasing and continued patronage due to what is commonly called "consumer loyalty." Patronage is highly susceptible to many influences both favorable and unfavorable. It is the everpresent problem of the merchant to provide favorable and to avoid unfavorable conditions, both of which, in a large degree, are influenced by the character of his building. Occupancy and structure must coördinate to secure maximum utility. and it follows that the necessities of the occupancy will determine the character of the building. The nature of the occupancy must be ascertained first, and merchandising is here defined as a contact between a buver and a seller of merchandise which results in an exchange. There are certain conditions which facilitate this exchange, and many of them depend upon the character and functioning of the building. Of these, the more important requirements are intended to display the merchandise in a suitable and attractive manner and to provide rapid, comfortable and safe circulation of buyers within the building.


VOLUME L

Illumination is one of the most important factors in the proper display of merchandise. The improvement in the design of show windows, show cases and display cabinets has been accompanied by a corresponding improvement in the type and effectiveness of artificial illumination, both resulting largely from the production of more valuable and beautiful merchandise. The general illumination of a store is very important, since it affects the first impression of the buyer upon entering, and it should be of sufficient intensity to produce a cheerful and inviting aspect. This effect is best secured with a high ceiling in which the beam and girder projections are of minimum size or eliminated entirely, and column spacings are made maximum. The general lighting units should be as few in number as possible and of such a kind as to not distract attention from the display plane or level. The specific illumination in show windows, show cases and display cabinets should be of much greater intensity, and the lighting units be concealed. The subordination of structural interferences with the general illumination adds immeasurably to the appearance of spaciousness and dignity of the store.

Buyer traffic is horizontal through aisles and vertical by stairs, ramps, elevators and escalators. Horizontal traffic is the more difficult to make rapid and comfortable because it is in opposite directions within the same aisle. The requisite aisle area is most effectively secured by the maximum elimination of columns and obstructions.

The most important structural features of a merchandising building are the height of the stories, the design of the ceiling, and the spacing and sizes of the columns. Consideration must be given also to the concealing or exposing of the automatic sprinkler system, if it be used. The treatment of these problems in a highly successful manner is illustrated here in their application to three commercial buildings. The mercantile building owned by L. M. Blumstein, Inc., New York, is L-shaped in plan with the principal stem 87'6" wide and 200'0" long, with the smaller stem used for the elevators, stairways, toilets and utility shafts and a very considerable display and sales area. The two rows of interior columns in the principal stem are spaced transversely 23'4", 37'6", and 23'8", respectively, where three rows of interior columns would be used ordinarily. In the longitudinal direction the column spacing varies from 23'0'' to 25'0''. The floor panels are generally $23'0'' \ge 37'6''$ and continue through the center of the store. The floor beams are spaced from 7'6" to 8'2" on centers and have a depth of 15". These floor beams cope into and flush with girders of the same depth. These girders are made of two heavy 15" beams which pass on either side of the interior columns and project 7'0" beyond the center of the column into the center span, leaving a span of 23'6" in this span to be filled with two beams of equal size and weight designed as simple beams suspended on the ends of the cantilever girders.

The continuous cantilever girders are each reinforced at the columns by two $9'' \ge 3/4'' \ge 9'0''$ flange plates required to resist the bending mo-

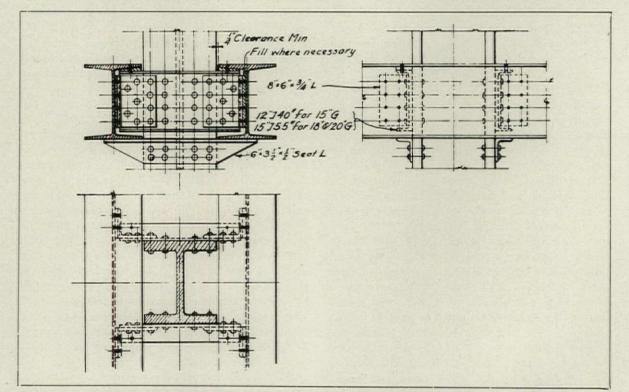


Portion of Plan, Showing Cantilever Type Girder Framing L. M. Blumstein, Inc., Store, New York Robert D. Kohn and Charles Butler, Architects Associated

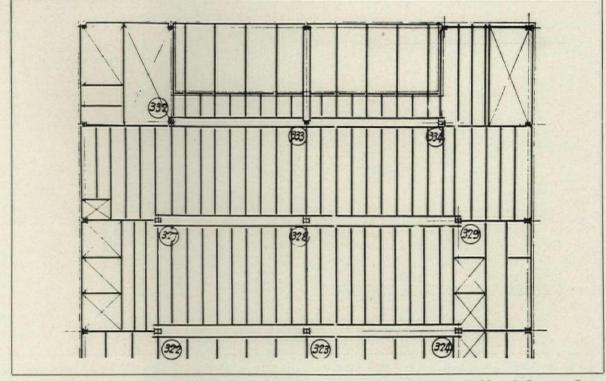
ment at place. The girders are supported by channel diaphragms which are riveted to the columns. The spaces between the girders, adjacent to the columns, are utilized for the passage of ventilating ducts, pipes and conduits that are incorporated in the fireproofing of the columns. The uniform depth of the beams and girders makes possible an unbroken ceiling which increases the appearance of spaciousness and aids in the distribution of the illumination. The automatic sprinkler system piping is concealed in the floor construction and is evidenced only by the unobtrusive projection of the inverted heads.

A similar but heavier construction is found in that portion of the store of R. H. Macy & Com-

pany, Inc., which was erected in 1923. The ground area covers a space 125'0" wide and 197'6" long. The transverse column spacing, east to west, is 18'11", 41'11", 40'10" and 20'0", and 25'0" to 30'0" is the longitudinal column spacing. The narrow side bays are used largely for elevators, escalators and utility shafts. This arrangement provides a central space of about 83'0" x 195'0" in which there are only six interior columns, the floor bays being about 30'0" x 41'0" in size. In general, the floor beams are 15" deep, reinforced with 7" wide coverplates of different thicknesses, and spaced about 8'0" apart. It was decided to use girders of comparatively small depeth so that they would project about 6" below the suspended ceiling



Details of Typical Connections for Cantilever Construction Shown in the Plan at Top of Page. Seat Angles Are Not Designed to Carry the Load, Which Is Supported by Channel Diaphragms



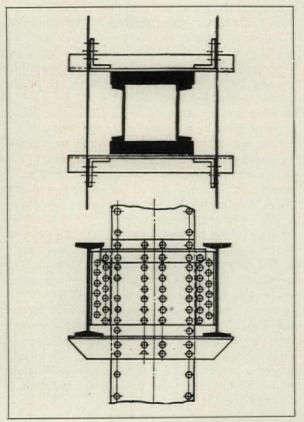
Framing Plan Showing Elevator Shafts; Large Shafts for Motor Truck Elevators, R. H. Macy & Company Store, New York

Robert D. Kohn & Associates, Architects

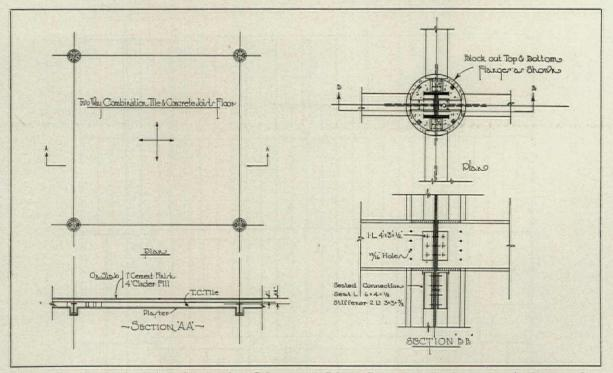
level. These girders are made of two 24" beams placed on either side of the supporting columns and are 3'1" apart, center to center. They are reinforced with 10" wide coverplates of various thicknesses and lengths. Between these girder beams are placed plate and angle diaphragm separators, and the girders are attached to and supported on the columns by a heavy plate and angle diaphragm.

The girder-column connections are designed to take their proportion of the wind-load stresses so as to eliminate many of the undesirable features usually introduced in wind-bracing designs. This type of connection eliminates the usual gusset and angle bracket for large girders. In this building an angle is riveted to the column on which rests the girder for erection purposes only. This type of connection eliminates those structural details which commonly project materially beyond the column and interfere with the architectural treatment of the column head.

There is a cantilever projection of the girders of about 7'9" beyond the center of the central row of columns, the end of which supports girder beams of similar depth designed as simple beams. Sprinkler mains are passed through holes in the webs of the girders around which suitable reinforcing plates are riveted. A ceiling which conceals all of the horizontal pipes of the automatic sprinkler system, is suspended below the floor beams. The sprinkler heads are inverted in the



Typical Cantilever Connection, R. H. Macy & Company Store. Seat Angles Are Not Figured to Carry Load, Which Is Supported by Plate and Angle Diaphragms



Sections Showing Typical Floor Construction, Columns and Column Connections, Blackmore Danzig Company, Inc., Store, Elmira

Robert D. Kohn and John J. Knight, Architects Associated

usual manner and project below the ceiling. On the ninth, tenth and eleventh floors spaces are allowed for motor truck delivery of merchandise, adjacent to truck elevators. To increase the strength of the floor slabs to support the concentrated loads of the trucks, the floor beams, in general 20" deep without cover plates, are placed more closely together.

The structural frame in each of these buildings is so designed as to contribute a spacious and inviting appearance to the store, and to provide adequate aisle space for the use of customers. The Blumstein building was designed by Robert D. Kohn and Charles Butler, associated, and the Macy building by Robert D. Kohn & Associates.

The store building designed for the Blackmore Danzig Company, Inc., Elmira, N. Y., Robert D. Kohn and John J. Knight, architects associated, is of a different type of construction than the two previously described. This building is irregular in shape, and the floor panels average $20'0'' \ge 20'0''$ in size. There are no suspended ceilings in this building. The floor framing consists of girders only, which support a two-way combination tile and concrete joist floor construction. On this is placed a cinder fill of sufficient depth to enclose pipes, conduits and other utilities and the floor is finished with a 1" cement top.

The columns are of the combination type with a rolled steel H-shaped core encased in spirally hooped concrete reinforced with vertical bars. In the lower stories the steel core is reinforced with two or four angles riveted to the web. The flanges of the girders extending from the spiral hooping to the column are coped to a width of 3" to permit the satisfactory depositing and rodding of the concrete. The lower tier of columns is in fourstory lengths, extending from the basement floor to a point above the fourth floor. These lengths vary from 71'9" to 77'0", with those at the elevator shafts 83'9" long. Three stories and basement are to be first constructed, with provision made for future additional stories. As the steel cores are of uniform section, it necessitated the angle reinforcing in the lower stories as just described. The spiral hooping was slipped over the column in proper sequence before erection and raised and secured in position as the floor girders were erected. These combination concrete and steel columns are designed conforming to the specification of the American Concrete Institute. Eugene W. Stern was associated on all these buildings with the architects, Robert D. Kohn & Associates, as consulting structural engineer.

Merchandising in its many forms is one of the three fundamental elements of commerce which are, in their logical order, manufacturing, transportation and merchandising. They are interdependent, and it is their coincident development that has within a few generations stabilized and expanded American merchandising from that of the pack peddler to the contemporary store.

MECHANICAL EQUIPMENT OF THE DEPARTMENT STORE

BY

E. E. ASHLEY, JR.*

THE store merchant of necessity has recognized the fact that, incidental to the success of his business, the mechanical equipment of his building requires careful design and attention. There is nothing in connection with the mechanical equipment of the modern store building that is a mystery. Consideration must be given to engineering fitness rather than to "sales arguments" when selecting the apparatus and equipment that are required. In building the modern store there are about 50 different mechanical trades to be considered, the major of these being those connected with transportation facilities for persons, packages and cash. These would cover elevators, escalators, spiral chutes, belts and conveyors. Heating and ventilation, sanitation and electrical work are other important considerations. In the modern store building about 30 per cent of the total cost goes into the mechanical equipment, not including in this figure any incidental motorized equipment that goes into the fixturizing; nor does it include the outfitting of such departments as luncheonettes, soda fountains or beauty parlors.

Considering the amount of the investment and the continually increasing cost of labor, it is necessary to conserve every inch of space for selling, and it becomes the duty of the mechanical engineer to think of this in his planning. Too much stress cannot be put on the necessity for providing adequate transportation facilities and proper light and ventilation, for without these the value of the selling space is quickly reduced. It is only within recent years that serious consideration has been given to mechanical equipment.

VERTICAL TRANSPORTATION

The R. H. Macy & Company store, when at 14th Street, New York, had a floor area of approximately 100,000 square feet and used, I believe, eight slow-speed, hydraulic elevators with an average capacity of from 12 to 15 persons. There were, on an average from 20,000 to 25,000 persons entering this store during a busy day, as compared with about 250,000 now entering the present 34th Street store in a similar day. For purposes of determining the transportation facilities, we use the term "transportation area," and this means the area of the building, above or below the first floor, served by elevators and escalators, and used for selling or executive purposes. Until midtown store development, little consideration was given to the scientific study of the


transportation problem. The location of entrances, the width of aisles, or the position of elevators was determined more by the architect's ideas of pleasing design than with any thought to the traffic problem. In fact, it has only been quite recently that this problem has been seriously studied.

Again referring to the old Macy store at 14th Street, the sales traffic density for this store was about one person for every 80 square feet of area, whereas, when the 34th Street store was opened, facilities for traffic were based on a density of one person to 32 square feet. This has been gradually increased until today Macy's has facilities for a sales density of about one person to every 19 square feet and, in talking with the managers, it is found to be their belief that they have not as yet reached the density that can be economically handled in their building. It is quite probable that they will increase their transportation facilities in the near future. This is an exceptional example, and it cannot be used as a criterion for estimating transportation facilities necessary for the average store building.

For the general type of department store structure, it is probably safe to assume a density ratio of one person to 25 square feet of transportation area for all floors above the first, and where the basement is used as an under-priced store, a ratio of one person to every 7 square feet. This latter figure is a result of an investigation of the traffic in some of the most successful underpriced basement stores, and it can be assumed to be a proper figure for similar spaces. However, there are many instances where these requirements, owing to the type or the variety of merchandise sold, will not be necessary. For instance, in a specialty shop, or in a store where the average sales check is very high, there will be no necessity of providing transportation facilities for such densities. In the latter type of building, a density ratio of one person to 40 square feet would suffice.

Each store building is a problem in itself, and it requires very careful analysis. The height of the building and the individual floor areas have considerable effect on the individual requirements, and it is not possible to compare the facilities of stores in one city with those in another, because of the fact that the customs of the people or the shopping habits of the people are very often entirely different. Generally speaking, in a well fixtured store, 70 per cent of the entering people will go to the upper floors of the

*Electrical and Mechanical Engineer, Firm of Starrett & Van Vleck



Elevators, La Salle & Koch Department Store, Toledo Starrett & Van Vleck, Architects

building, and the peak requirements for an hour will be about 20 per cent of the total traffic of the day. The wide-awake merchant is acquainted with the fact that without adequate transportation facilities his store is going to lose trade. Several instances can be given where less than 45 per cent of those entering left the ground floor because of inadequate elevator service. The location of the transportation equipment is as important as the amount of equipment, and to locate elevators or escalators poorly is just as bad as not to provide enough of them. There are instances where buildings are over-equipped with elevators, but where people still complain of the lack of transportation facilities because of the fact that the public cannot find them or because they are so located that only a few of the elevators handle the bulk of the traffic.

There are several important considerations which must be known before the number and the locations of the elevators and escalators can be determined. Among them are:

- (a) Type of store.
- (b) Character of business.
- (c) Relation of building to those of competitors.
- (d) Local street traffic conditions.
- (e) The general arrangement of selling departments on the upper floors.
- (f) Where remodeling or addition to a building is being planned, the traffic count of persons entering the store constitutes a factor.

- (g) Where in a new location, the traffic passing the contemplated building plot must be considered.
- (h) The percentages of people entering the various entrances.

With these conditions or the majority of them known, it is quite simple to establish the traffic densities, and knowing this, together with the size of the transportation area, the amount of equipment can then be decided upon.

Where to place the elevator equipment is another problem. The size of the plot and the locations of the entrances, which should be placed with adequate regard to street traffic, and even the general arrangement of fixturizing and the locations of the distributory aisles, should be taken into consideration. The positions of the elevators or escalators should be such as to prevent traffic jams resulting in loss of business on the first or the ground floor, and planned with regard to the distance to be traveled from the elevators to the various departments on the upper floors. They should be so located as to be easily seen from the principal entrances. For a rough calculation, a modern type elevator, such as is used in a department store, an elevator having a capacity of about 22 persons, will handle about 400 persons an hour in the average tenstory building, and will take about 41/2 minutes for the round trip.

With the total patronage known, it is easy to determine the number of elevator cars needed. For practical reasons, it is not advisable to arrange more than eight cars in one group, and preferably not more than six. When the groups are larger than six, there is too much time lost due to the waiting passengers having to travel from one end of the bank to the other, which, in the case of eight cars, would be approximately 100 feet. This not only delays the elevator service but is vexatious to the customers. Where more than eight cars are necessary, it is advisable to arrange them in two independent banks, and, if the floor area will permit, to arrange these banks or groups facing each other in an alignment. This is not always practical, however, in the shallow or narrow plot.

Escalators. Where more than eight cars are required for passenger service, consideration should be given to the installation of escalators for the efficient handling of the traffic, which then ceases to become a matter purely for elevators and is essentially an escalator problem. Escalators are the most efficient pieces of equipment for handling heavy traffic. For comparison, the elevator handles an average of 400 persons per hour, whereas the escalator, depending on its width, handles from 4,000 to 10,000 persons an hour. When the amount of traffic be-

comes sufficient to warrant the installation of escalators, it is advisable to assume that 70 per cent of the traffic will be handled by them, and that 30 per cent will use the elevators. The escalator should be located in direct line with the heaviest traffic. The fixture architect will probably criticize this location, since it will break up, to some extent, his arrangement of fixturizing on the first floor, but the escalator, to be efficient, should be so located. Escalators should always be installed in pairs so as to accommodate both up and down traffic. An escalator going in one direction only impairs the general transportation facilities of the building, and instead of reducing the burden on the elevators, it increases it. The general arrangement of escalators should provide for a continual flow of traffic from floor to floor, avoiding the long walk from the head of one escalator to the foot of the next. In other words, if the landing is on the second floor toward the center of the building, the escalator to the third floor should start adjacent to this landing point. There are two ways of accomplishing this,-by using either the "scissor" type or the "parallel" type, the latter being in the center of the area or else in between two sets of machines. Where local laws do not make it obligatory to enclose the escalator, it should be left open so as to give the customer every opportunity to look over the selling area. Where it is necessary to enclose the escalator, as much glass as will be permitted should be employed.

Elevator Cabs and Equipment. The size of the elevator cabs is important. They should be shallow and wide; preferably about three fifths as deep as they are wide, and the doors should be center-opening so as to permit the largest possible entrance for quick loading and unloading. The doors should be about four fifths of the total width of the car. This will permit a return on the car for the operator's position. The gates on the car should likewise be center-opening, and, with the modern type of elevator, with its automatically-controlled levering, the doors and the gates should be power-actuated and automatically-controlled so as to open on the arrival of the car and close on its departure.

Too much care cannot be taken in the selection of elevator equipment, for there is no demand on elevator service as severe as that of the department store. High speed is not essential, but speeds between 400 and 500 seem advisable. Of course, this is based on the assumption that the average mercantile building is not over ten stories high. Taking into consideration the type of service and the speeds to be maintained, the gearless machine is the most suitable and, with the adoption of variable voltage, it can be used irrespective of the type of electric current provided.




Elevator Arrangement, Kresge Department Store, Newark Starrett & Van Vleck, Architects

The question of service in store elevators is one that can be answered only by careful study of the individual requirements of the building, for there are so many different methods being employed in the warehousing and storing of stock, and in the handling of incoming and outgoing merchandise and freight, that no set rules can be made for this type of service. Where the customer traffic is handled by elevators alone, it is essential that some cars be provided to handle employes. These same cars can be utilized for the carrying of stock merchandise. The freight cars should be so located as to handle the freight with despatch from the point of entrance to the receiving and marking rooms, and should be liberal in size and capacity. While no set rule can be made for the type of equipment to be used for this service, it is advisable and most practical to standardize on the type of equipment, and to equip all service and store elevators so that they can, in emergency, handle passenger traffic.

HEATING AND VENTILATING

With the planning of the large store building, the problem of ventilation becomes serious, particularly as the basements and first floors are practically hermetically sealed. The two elements which probably cause more fatigue and nervousness, not only to the customer but to the worker as well, are improper ventilation and improper lighting. With the general arrangement of the ground floor, having show windows and en-



Elevators, Davison-Paxon Co., Atlanta Starrett & Van Vleck, Architects Hentz, Reid & Adler, Associated

trances practically closing up the entire periphery of the structure, the only practical way of taking care of the ventilation of the selling space is to supply fresh air mechanically. The air is the medium for heating this space in the winter and for cooling the area in the summer.

Duct Work. How to provide space for the ventilating ducts must be carefully studied so as to avoid the loss of valuable selling space. Very often ducts above the show windows for handling the fresh air, and exhaust ducts located in the stock cases can be so installed as to make a very good arrangement. With the introduction of airconditioning or cooling for the summer, it is necessary to re-circulate approximately 60 per cent of the air, thus requiring considerable additional duct work to bring all the ducts back to the fan rooms. These latter ducts, of necessity, could be run on the ceiling of the basement. There is an objection to this, however, in that every foot added to the thickness of the first floor means that the customers going to the basement have to travel that additional distance. In some instances it has been found practical to excavate below the basement and to run all the ducts in tunnels below the floor; then to have them come up on the columns or sidewalks to the ceiling of the first floor.

The tendency in the most recently planned

buildings is to provide air-conditioning equipment to condition the air of the first floor and basement and, in some instances, also to condition the air in beauty parlors and restaurants. It is my decided opinion that this is only the beginning of the application of air conditioning in store buildings, and I believe that within the next ten years store buildings will be air-conditioned throughout. Where air conditioning has been installed, it has been found that there is less fatigue or illness among the workers, and that there is actually more merchandise being sold. People are sure to go to the building in which it is most comfortable to shop. The problem of the ventilation of the average first floor and basement is affected by the traffic as well as by the tremendous amount of heat given off by both the general lighting and the lighting of show cases. The fresh air inlet is very often carried to the roof and, if not properly located, pulls down fumes and smoke from adjacent chimneys.

Vestibules. The problem of the heating of the vestibules is very difficult. With the amount of traffic coming in and going out, it is almost impossible, without the use of revolving doors, to prevent the inrush of cold air from the street. In the middle west practically all of the store buildings are so equipped. With the use of the revolving door, the depth of the vestibule can be materially reduced. There are some criticisms, however, as to their use, the principal objection being the inconvenience to women with children and to those carrying packages. They reduce or regulate the amount of traffic to be handled during a given time, the average revolving door handling about 1,500 persons per hour.

Where revolving doors are not used, probably the best method of handling the problem is to make the vestibule as large as possible with three sets of doors, and to provide a hot-blast system of heating. The larger the vestibule, the simpler becomes the heating problem. It will simplify the problem if the interior set of doors does not parallel the entering doors. In other words, they can be set at an angle so as to deflect the inrush of air drafts. If this cannot be done, it is advisable to arrange them so that screens can be put directly inside of the vestibule.

Thermostatic Control. With the ever-increasing cost of fuel and labor, careful study of the heating requirements should be made. It will probably be found economical, especially in larger stores, to provide thermostatic control of the direct radiation for the heating of the upper floors and for the control of the tempered air for the first floor and basement. With the large areas above the first floor, it is very often necessary to provide exhaust ventilation for the inte-

rior sections, for it will be found that due to lack of circulation the air may become quite foul. All boiler rooms, locker rooms and workrooms should be thoroughly ventilated by mechanical means; irrespective of how many windows there are, they will not be opened in the cold months.

If street steam is available, there is the question of whether or not it is advisable to install a boiler plant, with the high cost of fuel, the high cost of labor, and the inconvenience of handling fuel etc., together with the value of the space necessary. It then becomes an economic problem whether it is not advisable to abandon the use of a plant and to utilize the street service. Each individual case, however, must be worked out on the basis of its particular conditions.

The arrangement of utilities, such as electric control panels on various floors, the sprinkler control valves, clocks, dismissal and executive calls, needs careful thought. One of the most practical plans seems to be to use a shaft adjacent to the stairways, and to place the electric panel inside so as to be accessible from the selling area of the department store. It is also well to provide a cabinet with a glass door in the stairway, and to place in the cabinet the hose outlet, fire extinguisher and sprinkler control valve.

THE SPRINKLER SYSTEM

The purpose of a sprinkler installation is to afford protection against fire, and it should be so considered. It is not purely a means of reduction in insurance rate, but for the protection against interruption of business. Care should be taken in planning sprinkler piping to avoid all unnecessary, excessively long runs, offsets and other complications which reduce the effectiveness of the system. The "wet" type system should never be installed in any location where there is even a remote chance of its freezing. Often the unexpected happens, and either the system is ineffective in case of fire or a heavy water damage results when the frozen water thaws out. The system is widely used, generally perhaps because a dry system cannot be run concealed, as is the practice in better buildings.

The present tendency is to conceal all sprinkler piping. Generally these pipes are run in behind the furred ceiling; occasionally they are run in the floor fill. The latter method should not be encouraged, as it is very difficult to maintain piping, and the method does not lend itself to expansion or alteration. To avoid excessive furring, the girder beams are drilled so that the sprinkler pipes may pass through them. Sometimes considerable objection is raised to the use of dry systems in show windows, which is re-



Elevator Machinery, Saks-Fifth Avenue, New York Starrett & Van Vleck, Architects

quired owing to the likelihood of sprinklers of the wet type freezing in unprotected or unheated windows. The architect claims that the exposed piping ruins his decorative ceiling. By careful arrangement of heads and piping, however, they can be so placed as to make their detection difficult. In fact, how many persons looking at a show window can tell the kind of ceiling, or whether or not there are pipes in it?

The sprinkler system requires considerable water storage in tanks of the pressure type, which can be placed in the penthouse adjacent to the elevator equipment. This is preferable to using the ugly gravity type placed above the building, which is not only unsightly but difficult to maintain. The layout of sprinkler systems must be flexible to permit of adjustment for the rearrangement of partitions, the location of belts, conveyors and similar equipment, and it is advisable, in sizing the piping, to take these factors into consideration. There should be a special arrangement for flooding such places as rubbish and wastepaper chutes, ammonia compressor rooms, etc., and to amply protect the paper-sorting, packing-paper and excelsior storage houses, so that in case of fire the smoke will not penetrate to the rest of the building. It would seem desirable to use on the doors to such rooms thermal releases so that a sudden change in room

ARCHITECTURAL ENGINEERING AND BUSINESS Part Two

temperature would immediately close the doors, rather than to use the somewhat old type fuse link which takes more time before acting. The thermal release is a very good device to use in connection with the doors at the head of escalator enclosures. This allows of the doors being automatically held open, and closed in case of danger,—allowing free access at all times.

Fire Protection. The general protection of all connecting openings between floors is important, as this is one of the sources of much trouble and raises the insurance rate. This applies particularly to the sheet metal duct work of the ventilating systems, which should always be provided with fire dampers where they go from one fire area to another. The shafts for piping and electric raceways for pneumatic tubes or plumbing stacks should be ample in size to allow ready access to all pipes, but they should be protected by fire cutoffs if a severe penalty in size of insurance rates is to be avoided. Care must also be exercised in the construction of elevator shafts and the doors of such enclosures. Some underwriters require vent openings from the tops of the shafts if they are cut off from the machine rooms by concrete slabs, which, of course, is a necessity with modern chemical equipment.

CONVEYORS AND PNEUMATIC TUBES

The question is often raised as to why one should include such equipment as conveyors, belts and pneumatic tubes in general construction



Pneumatic Tube Room, Davison-Paxon Co. Starrett & Van Vleck, Architects Hentz, Reid & Adler, Associated



Tube Room, Halle Brothers Company Department Store, Cleveland Walker & Weeks, Architects

work. The answer is that for all of these kinds of work certain clearances, shafts, and arrangements of openings in floors, and sometimes the shifting of structural members of the building require checking, and in order to avoid confusion, delay and unnecessary changes in other kinds of mechanical work, it is wise to have it designed and installed with the general construction, putting the responsibility for piping installation up to the general contractor.

Whether the building should have a pneumatic tube system or a cash register system depends entirely on the wishes of the management. However, irrespective of the system selected for the financial transactions, there is still a large field for the use of the pneumatic tube in the transmission of messages, orders or correspondence, and it will pay for its installation cost in the reduction in the number of messengers required and in time saved. The general tube used in department store service is 21/4 inches in diameter, but for messenger service tubes as large as 4 inches by 7 inches may be used. These will handle carriers which, when loaded, weigh about 14 pounds. There are a great many applications of the tube system to reducing operation costs.

The pneumatic tube system requires the installation of tubes to the various departments and counters. These terminate in a central station, which is divided into two parts,—one for handling cash transactions and the other for credit authorization. Sometimes the credit section of the desk is placed at a distance from the cash section. That is, it may be in the credit department, which is placed on an upper floor of the building. Generally, for the most rapid service, the cash desk is located on the basement floor or as near the first floor as possible to minimize the travel of the carriers from the first

floor stations. There are many points in favor of this system: that of central control of all cash; silent authorization; and the saving in the work of cashiers. There is also the fact that with tubes there are many other services to which they can be put,—for orders and messenger service. In some stores there is a combination system, using the tube system throughout and supplementing it with cash registers convenient for the very active sections in the under-priced shops and first floors.

Merchandise Handling. The merchant of today is watching carefully every improvement which will reduce operating costs, particularly in the handling of in- and out-going merchandise. The problem of handling merchandise will vary according to the location of the building. In some locations, the bulk of the merchandise is received from the railroad freight yard or dock. In others, it is delivered from the manufacturer's or jobber's warehouse or from the merchant's own warehouse, and the facilities for handling the merchandise will vary. The elevator equipment must be proportioned accordingly. A little care in arranging the size of an elevator will not only add to the efficiency of operaion, but to the economy of space as well.

The majority of store owners use the upper floors of buildings for receiving, re-marking and stocking merchandise, except where the stock is carried in warehouses. This means that all the merchandise must be transferred from the stockrooms to various departments throughout the building. This distribution may be handled by elevators, dumbwaiters and spiral chutes, or, generally, by a combination of elevators and spirals. In some cases dumbwaiters are used in place of spiral chutes. The objection is sometimes made that merchandise may be damaged in a spiral chute. This may be true if the merchandise is sent down in a carton box without first being placed in a container or a bag to protect it against the rubbing it would receive while passing down the chute. Some chutes have been designed with what are known as "switch outlets" on several floors, and should a package hit one of these, it is very likely to become damaged. It is possible, however, to design a chute with as many as three blades, allocating the blades to various floors. Properly designed chutes may be very effective, and require little or no maintenance or operating power. Bulk merchandise is generally handled on wheelers or in hampers on the merchandise elevators.

Stockroom and Delivery. There is a growing tendency, owing to the value of space in the store building, to reduce stockroom areas to a minimum, carrying all merchandise in the warehouse, and shipping or delivering from the warehouse all merchandise except that which the customers take with them. Practically all furniture and household supplies are shipped by this method, only samples being kept in the store. This system materially simplifies the delivery problem from the store.

The problem of handling the out-going or sold merchandise involves several problems,-that of checking, authorizing (if on a charge account basis), wrapping, routing, and delivering. There are two methods of handling the out-going merchandise: one where the packages are clerkwrapped (wrapped by the clerk selling the merchandise); and the other where they are centralwrapped. Where the latter system is used, the bulk of the merchandise is sent, after its sale, to a central wrapping department. With this system, of course, there is a certain amount of merchandise taken out by customers which, of necessity, is clerk-wrapped. Generally all merchandise on the first floor is central-wrapped with the exception of that taken out by the customer. The packages from the first floor are collected on belts which are hung from the basement ceiling and connected with a tube or cash desk in the rear fixture in the accounting department or square. With the central-wrapped system, the merchandise is gathered in hampers, bags or baskets and sent to the central-wrap. Where china and glassware are sold, it is very often arranged so that the packing accommodations, to-



Package Delivery Room, Davison-Paxon Co. Starrett & Van Vleck, Architects Hentz, Reid & Adler, Associated

A State States

gether with excelsior vaults, are located adjacently to the department, thereby reducing, to a minimum, the amount of breakage. Where furniture is carried and shipped from a store, the finishing and packing room is likewise located adjacently to the department. The tendency, however, is to handle as much as possible of bulk material directly from the warehouse, selling from samples entirely.

Delivery Cars. With the increasing restrictions governing the system of using streets for the parking of automobiles, it becomes necessary to either resort to the route delivery system, or to arrange it so that delivery cars may be taken directly within the building and loaded there. A New York department store uses a system in which the cars are all fitted with cartons just the size of the bodies of the cars. These cartons are unloaded onto special elevators which carry them to the delivery concourse within the building for loading and unloading. Generally these are left in the evening, and the car is sent to the garage. In the morning the car calls and collects the carton, which, in the meantime, has been loaded and is waiting to be delivered.

Package Routing. In collecting packages from the first floor, instead of using messengers and porters, a series of belts is provided on the basement ceiling. These belts are connected with the wrapping or cash desk in each department. After the packages have been wrapped and addressed, they continue on a belt to the inspection and authorization department, and then on to the routing table, where the delivery route number is placed on each package. From there they are tossed onto the delivery belt and then go to the sheet writers' bin, where the delivery sheets are written up. From here they are passed on to the delivery bin to be loaded onto the delivery truck. The packages from the upper floors of the building are generally placed in a delivery blade of the spiral chutes, which discharge on belts and are carried to the central wrapper, following the same route as that for the first floor. For large organizations, where there are many packages, it is the practice to provide two sets of blades in the spiral chutes,-one for semi-wrapped and one for wrapped packages,-so that the wrapped packages are taken direct to the authorizing and writing tables. Mail and express packages are separated at this table.

The question of the value of space used for delivery equipment has caused several stores to remove it entirely from their buildings, using in-

311	HEATING					1.1	. 1-	10	1-1		1.0	Inc	-	BOILERS PLAN	-	Earla Co			
-		FLOOR			26		4 5 27 2			8 9		and the second	TOTALS.	(WATER TUBE)	R. RATING			IN TWO BATTERIES P (ARMANGED TO BURN OIL)	
)EE	RADIATION	MALATOKS	AT										18.699	and the second se	FAR B			. RATING. 10 FT. SETTIN	
100		FIODES		VEST.	VEST.		1	DATE'NT.	-	-	101	1.00	10,000				41 200		
- 24	RADIATION	TYPE OF		YENTS	VINTO		1000		VENTO	-				- ITOKERS	Non	NE.			
	RADIATION		TIMP'L.	1										FORCED	FRNS		12.21.2	The second second	
)			H'TING					-						DRAFT	TUND	2126	NONE		
			TENTS	194	445	365		15 52	1355		1	150	Nordella I	Digiti	13.5		HANT	All sent the second second	
	1. I.	SURPACE					1	18.87	2201	-	-	-							
		IQUIN. DIR		916	0103	0171		25,200	27,600		-		57,496	AUTOMATIC CONTROL					
	TOTAL # R	a desident of the second second	-	-	L	-	-	-	-	-	-	-	16,195		NUMBER	1111	MOTOR IT		
	1	FAN Nº	1 Parting	2	3	5	6	7	-	-	-	-		BOILES FILD PUMP	2	2"	FUE ION II		
	SUPPLY	FUNCTION	TUPPLY	1" R.	BOLLER	YEIT.	VEST.	VEST.				1966		VACUUM TUMTS	2	60 SALL 10	5		
	FANS	CAPACITY												RECEIVER	1	20 244 501		and the second second second	
		C.F.M.		55700	53800	3500	5400	1000				-		DITLER FEED TANK	1	0×6× 5'	1		
		3.2.	114	14	No	VE	42	12		1000				ASH				and the second s	
		A.P.M.	227	247	-			458	1	-		1		REMOVAL			NONE		
5		METOR #	30	25	15	14	3	2	-	-	-	11000		-			HVILL		
	Chillippe and the second	FAN.Nº.	CTION 15 TL. BOILER TOILET		4	0	2	10	11	12	13		THINKED	-					
	XHAUST T	FUNCTION			ROOM TOILET		KITCHN	-01+	INC	T C	DM-	TOILET	ELV. WHET	COAL HANDLING					
	FANS	LAPACITY			0.300 - Nº - 3 - VENTU					-		LOUIPMENT	PROVISSION MADE FOR STORAGE						
		L.F.M.		1000	1	1000	ALC: NO. TO.	-Ha.	and the second	100000		a los losses	VINTURA		3 17.05			"MA.x 19-1%"L.	
4.5		S.R.		5%	<u> </u>	\$/8	1/2	-		D	-	5/8	T.b.	FUEL OIL		PUMPS.	nans- c) big. x 10-1 % L.	
		R.P.M.			342			-	- 11	50		327	1150	EQUIPMENT			PASS ST	RAICHT TOBE OIL HEATERS	
	the state of the s	MOTOR IP.		State of State of State	The	The second se	2			-		7 %		INCINERATOR		12'-0" ×	7-0 (ANSONIA)	
	AIR	FUNCTION	DAS	EMEI	NT JU	PALA	I.w.	TLOOR	205	PLY	10-2		and in	LCONOMIZER	NONE				
		CAPACITY	0	3.4	00		5	5,10	00				CTILL SA	BATECHING & DAMPERS		1000			
	WASHERS	TYPE			"A" 31		17.1			- 91	1			INSULATION			1000		
							-		-					THREADEN & DALER	NONE	-			
-		PUMP P.	4-17	AUER	3. 10	त.	4-5	5"PRE	33. 15	1.	121	VIG	10.512		Nº STO				
	AIR	FUNCTION				104	-	-			-		2.2		12.5				
		TYPE	-	HON	-	-		Not	NE	-		-			5				
	FILTERS	UNITS.	-	-	-	-		100		-	-		-	-	1707				
	MERMOSTATIC			-	-	-		-			-	130		-	1 2.				
	CONTROL													I S ALL ST T	1. 1. 1. 1.				

Summary Charts of Mechanical Equipment Are Useful Records

stead delivery stations located in the various delivery centers. With this system, the merchandise is loaded at the store in hampers, trunks, and, in some few instances, directly in rolls which are transferred to the delivery stations. With any of these route systems, additional elevators will be required to handle the packages. For the handling of furniture and pianos, where they are carried in the building, it is sometimes advisable to provide a van elevator, which will be large enough to bring a furniture van directly into the furniture department, where the furniture may be loaded directly into or out of the van. Whether this method is economical, considering the cost and amount of valuable floor space it occupies, is debatable.

Waste Handling. The problem of handling waste paper, boxes and rubbish is one which requires some thought. It is sometimes possible to sell this refuse, but often it costs more to prepare it for sale than the amount obtained. It is therefore quite possible that a waste incinerator or boiler may be considered as part of the store equipment. In many instances, it has been found that the hot water requirements, and sometimes sufficient steam, can be generated for the cafeteria kitchen from the refuse which would otherwise have to be carted away at expense to the store. To collect the paper and refuse, it is advisable to provide chutes running through the building, with hopper doors on each floor. In large buildings, it is advisable to provide separate chutes for paper and rubbish, carrying the refuse to separate sorting or accumulation rooms. Very often a shredding machine may be installed, and some of the paper may be shredded and recovered for packing purposes. The chutes and sorting rooms should be protected against fires, for these are among the places in a building where fires occur more frequently than anywhere else. For wooden crates a machine called a "hogger" is sometimes installed to break up boxes, and they are then fed directly to the incinerator.

Incinerators. It is important, in the selection of an incinerator, that all the facts as to quantity and type of rubbish to be burned, and what the waste is to be used for, be known, for without full information serious difficulties will follow.

Fur Storage. The handling and the storage of furs in the modern store building require considerable thought, for here is a value which must be protected not only against fire and theft, but

NIC	-PLUMBI	NG	• •		1.00			Nex.						REFRI	GERA	TION	1				FIRE	PRO	TECTIO	DN				
-	EQUIPMENT	ŦU		TI	ON	1	TY	PE		51	Z£	WHIte	Motel	EQUIPM	ENT	S	1	ZE	NUMBER	Heren	JPRINKLER	RI	SERS	DRY PTPE	WE	TP	TPI	
PINIT PINIT		SPR	NKI	RI		-	H.P.	JTT	IEET	IVPI	ny -	- 0		AMMONT	R	cHx61	5.70	YL SINGLE BETIN	1		A CASE AND A CASE OF		SILE	HEADS			HE	ADS
		HOU			- KJ	RI	CTA OP	KCULI	AR 16	X15	×7'	2	1		ESSORS		414					2	6"		1.18			
-		51.0	1-01	Ŧ	14			DALC			8'L.	1		CONDENS	and the second second second	1342	19'1		1	120	185.9		1			123		
	Lange and	JUR			K	-	-	STCAL	and see		K15'L.	1			ECELVERS				1	0	1 1 2 1 2 1			Marshall B				
	TANKS	BOI	-	-				CULF		KG'	Contraction of the local division of the loc	1	I LEGAL	BR	INE COOLING	()	NON	5		1	1							
)	A ROMAN	b.W.				-		ALCA		bta.		1		DIMER	INE-MITCHEN	40 64	1/min		1		1	1000	1	1	Rathu'			
		Contraction in	EIV				LINB	RICA	L 2	D'BIA.	x 60"L	1						CO"HIAD	1	3	1		1	NOME	TOT	AL	30	05
	10/00/2/01/07		PT		37.10	RI			18 5	'x6.5	'x B'	1			INFRISER WATER				1	15	STANDPIPE	2	6"	28 HOSE	007	LET	3	1
. 1			1		1.0	4	bat	-	1. 1	10° 1	NESS.	1			A Dec and	1		THE ALL STA			STAMESE	2	1	C. C. C.			10	125
)		AIR	. Т <i>і</i>	NK	.5	3	b. T 4	5" H14	n. 1	* 00		1	10.50		al Charles	1.11	14	- Angelin	1	1.3	TANK, ETC.	388	UNDER	PLUMSIN	6*	600		- 20
							* 1		100 *		1	12-	BRINKING	WATER	100***	in. 1	50" To 40"	1			Arrestor			1				
	1. 14 1	11						Hear	1	30"		1		COOLE	85		2			1	KITCH	EN	EQUIP	MENT	TN	0	- 0	
	The states				-	1	11	in.		45*		1		AIR WASH		C		1000	Call Call	12	LOCATIO	N	SILE (NUN	NER OF ITCH	5) 44	N. 8 8	+h=	11
	The second se	HOU	51	1.5	100	2	ITHE	YOLUT	TE	- 130	GAL /HI	. 2	25	WATER COO	ILEN	1000				1211			1. 2819		1 23			
	1-	CON	NIG	SER	WAT	ER 2	STACE	Volu	TE 4	-0 641	HIN.	1	15	BRINE C	and the second se	1000	RE H	16'L	2		ROOT KITC		35 ITEMS	(INCLUDES TEFRIC	101	2		1
	1000	D.W.	CIRC	ULA	TING	. [1	INTA	1946	al 2	ZBP	HERD	1	3	and the local data of the second data	URGE TANK				1	1	¢ CAFETE	#18	12.5					
	PUMRS	SUN	P			13	* ¥8	RILC	-	-	Lao any	. 3	7.5	a lo to the lot of the	ZING THEN	FOR Z	-0-	50" CANS	1	1990	JODA	1.63	NOI	NE			1	
-	TUNILU	FIR		22	广大	te	CENTRIFUGAL 1000 GALYHIR				1	1 PLAN	4 BRINE				FILTER 5	1152		TOUNTAINS				-	1		++	
			SPRINKLER				·· 1000 ***				11		COOLING	(BIOCONTRACK) OF COMMON	CHO	-		-	1,000	all and	122	1.4.28	100 A 100 A			-	++	
			VACUUM			1				to say num.		2	5	The second second	ERATOR		-	SILE	NUM	SER			APPROXIMATE LENG		109		-	+
		801	BOILER FEED			ATPEN IEEN		. pr		-		2		Contraction of the second second	ILE CREAM		and the second second	x50 x 2-0"	1	1	BELT					8		
	HEATERS	HOT	140000	2/Chine						1500 G/K. 40 % 170			1	CAFETERSA.	GENERAL B COMPAN	THENT	1	* 0-0" + 0-6"	1	-	CONVEY	ORS		2' 150' 70		1	5 3	5
	-	Section 2.	EM MU	IX. H.W. Non			Nes SIATERS THE					1			SALAD PA	N	L	×5'	1	-	- Constant			2 150 10 ROOM 76'×100		745	-	-
	AIR COMPRESSORS						040.140	HALE T	1.		PRES	-	40	1.7658	100 M 100		-		-				HANDLING	NOON TEX100	; DIN:	, 145	LED ,	ste.
	HILCTORS	10.22	_	_	_	0	041	EX.	8	OPHI-	Ternia 10	0 1	-		-	1-1-1-1	-	The second second	-	-			Inc comments	ON DOUBLE BLAN	-			-
	HOJE					-	-	0.2	1	2915	100	-	-	- Carlo			-	-	-	-	GRAVI		NUMBER		ALC: UNK	DUA LA	1	EP IN
0	VAC. CLEAN. 3YS.		(n	0 11	1)	21	-	-	5	-	-	-	10	-		-	-		-		GRUI	10	THUMBER	16-00	-DIR.	-	-	-
-		681				CONNECTION	1		RIJENS	-	-	-	SER3	TUR		1			14-14		PNEUMA	117	BLOS	WERS	-	-	-	
	PIPING	2		1		NEC		H		*	NATER	TALETC	ALS	AUALI					-	-	TUBE			IZE		M	TOR	1 12
	A AND STREET	ER	₩ -		-		-		WATER	WATER	N	COMPRESSEN	a		The second second		-	-	-	100	SYSTE	M		MESS, AT DISCHAR				15
C	Point State	LEAD	WAS	1105	N	SEVER	VATER	0	TN	COLD V	ANING	TRPRI COMPRI	5	125-21					1. 1.			-	alarita harris					-
-	A CONTRACTOR		3	5	31	5	19	E B	HOT	50			GA			1	101		122.91		LAWATE	24	INO	NE	-	100		-
	and Street Party	6	5	3	3	5-6"	1-61.P	1-4"	4	7	2	1	1	1-110-1			1		1	-	LAUND!	K1	nu	47				
			-	5	-		1000	-	-	-	-	-	-			11294	125	The second	100	101	I I STATE	-	- Anterio					The second
C	FIXTURES	CLASSITS	~	11		-	F VIIS	-		1085	3172	CHAI				1	-		1	-								
			16	TOP	-	O N S	VING	15%	K3		1.4.5	5	AL	ACCUMULAT	TOR 46AS DAYE	N CHO	NET			. iii	A.C.L							
		WATER	URINALS	AVATORIE	BENTRI	URGEONS	MINKING	SHOWERS	1 HIG	BATH	-HLBS	3197	LOI	MOTON G	and other the state of the stat	CNO												
		2	D	-	0	3	100011	5	1000	1.00	1.	1/3 11.0	5	-	ALARM STSTE	CONTR	ESS	A CONDEN	STR									
		123	83	76	1	-	21	3	25	2	- 1	8	292	-	100000		-				1.1.1.5		And In		in the			

This Continues the Summary for the Kresge Department Store, Newark

from moths. There are two systems used in the storage of furs; in one, the furs are thoroughly cleaned and placed in a refrigerated vault; in the other, they are first put into a gas chamber where they are fumigated, and then placed in vaults which are periodically treated with the same fumigating gas. There is considerable difference of opinion as to the merits or advantages of this gas system over those of the refrigerated system.

MAINTENANCE AND UPKEEP

In the large store building, with all its vast amount of equipment, there comes the problem of maintenance and upkeep. Very often the tendency in the design of the building is to minimize the importance of allowing sufficient space for the accessibility to pipes, shafts, and so forth, which results in extremely difficult and costly maintenance. Too much stress cannot be put upon the importance of having large pipe shafts, with the piping so arranged as to be readily accessible. Nor must the accessibility of machinery or equipment be overlooked. Considering the cost of replacing the machinery which cannot be properly maintained due to crowded conditions, it is necessary to consider not only the bare cost but also the inconvenience due to a shut down.

Quality of Materials. In the selection of materials to be used in a store building, it is essential that care be exercised, for it is not merely first cost or replacement cost, but how seriously the replacement will interfere with the operation of the store, that matters. Nothing that is done must interfere with the selling organization. For example, failure of the elevators or the plumbing system during an anniversary week sale would be a catastrophe. Often the engineer is criticized because he wants to use brass water pipes or even return heating pipes. Nevertheless, he has probably been through the mill and is undoubtedly profiting by experience, in spite of the fact that the architect would perhaps rather spend the money involved for more marble in the vestibule or for more extensive decoration.

Considering the fact that the store building is a capital investment to be carried for a term of years, the character of materials should be such that it will require the least maintenance and replacement cost. In the layout and selection of equipment, it is always wise to consider how

31	· PLUM	BING .	1.11.1.1.1.1				IGERAT	NOI				FIRE	PRO	TECTIO	N			
111	EQUIPMENT	FUNCTION	TYPE	SIZE	NUMBER HOTER	EQUIPM	ENT	3	111	NTHESE?	MITOR SP	SPRINKLER	RI	SERS	DRY PIPE	WE'	T PI	PE
Current C		SPRINKLER	PRESSURE	9 000 GAL.	G	AMMONIS	A	SINGLE	נדואב ארת שאש	3	150	SYSTEM	MMALL	SILE	HERDS		1	HEADS
Ja-		HOUSE	GRAVITY	SGOOD GAL	1	COMPRES	SORS		2011 9+9	11	175		2	5.		DASE		13
22	PK Contract	BLOW-OFF	CYLINDAICAN		1	CONDENSE		14:2	19 LANG 12 PIPE HIGH		10	11.56	2	6	1000	In h		1
	-	SURGE TANK	CYLINDRICAL	7.5'DIA-+ 15'	1	LIQUID RE	CEIVERS	and the second	1 -16-0	2	-			10 PLAD		2=0	L'	33
~	TANKS	BOILER FEED	OPEN	ITE BOULTE PLENT	1	BR	INE - CHELING	1100 6	the LOT HEAD	4	20	1.1.2		4 FILL LINE		310	-	54
C		D.W. BALANCING	HET TANKS	4'518. x G'	1	PUMPS M	WE- LAFET. ETC.	150 0	Yn 50"	2	20					5%	i	56
3-51	No. 10		GENENAL	100" PRESS.	1	all a second process	ATEN- ITORE		% 20°	1	15	CALLER	23			Roof		600
Sand &	10.00		FIECTOR	50*	1	14	WATER-THEATRE	1200		1	15	1			92	Tot		4 32
~		AIR TANKS	GEN. CLEANING	90*	1	0.1	WITT - SPARE			1	15	STANDPIR	4	6.	32 HOSE O	UTLE	TS	
0		No. An	ELEVATOR DOORS	35"	1	T CO	NEEHSER WATER	600 G	"A CENTRIFUGAL	3	20	TANKS, ETC.	SEE	MERDING	S UNDER PL	MBI	G	
578		and an and a start of the	THERMOSTATIC CONTROL	15 *	1	DRINKING	S WATER	100 6	"As 85" To 40"	1		Printerson	-		States and states of the local division of the local division of the local division of the local division of the			
231		100 100	SPRINKLER	75*	1	COOLE		CO any	AT 15" CAFETERIA	1		KITCHE	NS	QUIPMI	NT	- weak		
1. 28	- true and and					ATR WAS	HER THEATAS	24,210	AFEFFEC SHELLATURA	1		LOCATION	the statement of		BER OF LTENS	M	5101	SA IL
646		HOUSE	CENTRIFUGAL	TES GAL/HIH	2 15	WATER CO	OLER STORE	2 4, 120	. SHELLE DET THE	12		BAJENT CH	TERIR		ING REFRIGERM	10 2	1	
	-0	CONDENSER WATER		**	1 15	BRINE CO	DOLERS	24:300	. SHELLETASE TIM	2	1	HAIN RES'RAN	TOM	58 C	10 10 10 10 10 10 10 10 10 10 10 10 10 1	2	4	3 1
		D.W. CIRCULATING	THE MERIG	25 GAL/Am. 20"	1 15	BRINE ST	URGE TANK	15'*	6'+4	1		ROOF CAFETI	RIR	£11 -	-	11		
	PUMPS	SOMP	VENT. CENT	2 , 75 GAL /	3 7.5	ICE FREET	TING TANK	FOR	40-50" CANS	1		NON	AST'N'T	5.		11	-	P
r		FIRE	CENTRIPSON	1000 GAL /MOR.	1 150	ABRINE	COOLER	BUHR	ING TILTER	G		FOUNTAINS	FL	TTOMATIC O	ARBONATOR			1
	Land Link	SPRINKLER		1000 GAL ALIN	1 150	COOLIN	G TOWER	95 x1	5 ACTIVE SEEN AREA	10 bra	S HIGH			TILTERID	TILTTH &			
2014		VACUUM	(SHE REATH	DTIMILIAN DESIGN	3 75	REFRIGER	ATORS		3126	TUM	BER							
		BOILER FIEL	CIES BOILER	A CONTRACTOR OF	3 15	ROOF	GENERAL			1		BELT	1	APPROXI	MATE LENGTH			
201	HEATERS	NOT WATER		1000 KE 56'1+150		CAPETERIA	ICE CREAM	Box		1	1	CONVEY	Sec. 1	24 MUT 30 31L	1 363117 42 810	r	2 2	12
	AIN			128 Are. 100		GTH FLOOR	SALAD		5'x 10'x1-6	1		Contraction	12	36' 526	450 164			
	COMPRESSORS			321 Key 100*		KITCHEN	CHEF		5+6-6 +7-6	1	1-1-1			HANDLING ROO	M . 56 x180 , 31M	TISL	ES, YAL	LWATS .
1021	EJECTORS		DUPLEX	So Chim. 200 Link			GENERAL		0-6 = 15-0 x7-6	1	1	-				1.0.	1	
5		12 STEEL REINFORCES	PROVIDE OF COMPARISON OF COMPANY	The Bolt State State State State	Bard of the second s		DAIRY		6-6 + 8-6 + 7-6	1		GRATT			TRIPLE BLADE 3	MEAL I	LUBBI	SN CHET
0		COMPLETE SYS ENTIRE B		12 SWEEPER'S JIMUT	INFOUSLY, 301		SERVICE CB		5-0 × 8-0 = 7-6	1	1	CHUTE		NUMBER	2	-	2	
	JORP SYSTEM		TOLLETS				GARBASE		5-6 110-0 AT-6	1	1						Sedilla.	-
1		MIEN	Her Infi	Jak tak	RONF		STORRAGI		5-6 #21-0 . 7-6	1	1	PNEUMAT	IC .	BLOWE				003,00
		ž	and and a				ICE CREAM		6-4 x2-0 + 2-0	1		TUBE	. 1	IMAN SIZE				RP R.T
0		WATER CLOSETS 47 URINALS 12		3 25 7 0					7 5 + 2 8 + 2 - 10	2		313164	2011	2 13/2 11	SS AT DESCHARGE	ORIFIC	1 75	5 18
	FIXTURES	LAVA TORIES 39		9 24 7 0	G 102	-	MILH BO		3-8 + 2 8 + 1-10	1							120.12	
		BENTAL " 0	0 0 0	0 0 0 0	1 1	CAFETERIA		Contraction of the local distance of the loc	0-8 x 4 6 A1 -6	1		LAUNDR	1		LLOW 10 20,01		in the	
		SURGEONS . D	0 0 0	0 0 0 0	1 1	LARKIMIA	ICE CREA	Sector Sector	5'1" + 2-8 x t-10	1	1		-	TOR	COMPLETE E	JAINE	THIN	1. 20
0		DRINKING FOUNT'S 2	2421	2462	5 29		ICE STOR	NGE	11's 12's 7'6	1		100						
		SHOWERS 1 SINKS C	0 0 0	2 2 9 0	1 2				and the set									
	BATUTUD	BATH - FOOT O	0 0 0	0 0 0 0	1 1	and the second s	OR EGAS DATER	1				100						
						HOTOR GEN SETS		Contraction of the Person Name of Street of St										

The Mechanical Equipment of the Davison-Paxon Co. Store, Atlanta, is Summarized on this Chart, in that Opposite, and the Chart on Page 932

simple it can be made, rather than how complicated. There seems to be a tendency to make equipment complicated, and by so doing give the impression that it must be good, whereas the more simple layout will probably cost considerably less and will certainly function as well. It will also relieve the operating department of the cost of keeping one more especially trained man to look out for it. The days of making engineering mistakes with impunity are gone forever. Equipment that is top-notch today may be obsolete tomorrow. There are no dark secrets, and practically all equipment can be seen or, if not, manufacturers are able to produce enough data to substantiate their claims for it. It is best to avoid, as far as possible, using something entirely new and original, particularly where it will affect the operation of the building. A store is no place for making experiments; only tried equipment must be used. This may seem to be contradicting a statement previously made, but it does not, for while some equipment may not have been applied to store work, it may have been developed for other uses, and it can be readily adapted. There is a tendency among some operating engineers not to put labor-saving equipment into a building, just as they at one time balked at buying public service current,-for fear of "los-



Main Floor, Davison-Paxon Co. Building, Atlanta

ing their jobs." Thought must be given to this phase of the scheme of things, for anything to

LTC.	HEATING		_			130	-		-	-	MATH	-	-	_	BOILER PLA	NI	ONE (17					
1.1.0	DIRECT		BRINK		MEZZ.	2	3	4	5				TOTAL	.3	CWATER TUBE?	RRATING	ONE (1)			-		
2:-	RADIATION	AADIATONS	15	8	9	33	34	35	56	38	36	5	247		FURNACE	FOR	BOILERS			ATING		-
		PERSONAL PROPERTY AND INCOME.							33G1		13634	230	21,07	1	And the second se	Transferration of the later of	ATTC ST		0 10 11		-	1000
STAR STAR	INDIRECT	FLOORS	19	1.7131.	E.TEST.	J. YEST.	M. YES L.	HUDITY	BASE'NT VENTO	INTEL.				-	STOKERS		DRIVEN	AUEUT	à.			
	RADIATION	LINERL	TIND'S	READEIN	MEROTIA	MERSTIN	ALAVIIA	1400	35410	1.1.1.							4001	Botte	S AT	CO07. 841	THE	TO TH MOTOR
C	0.4		HTING	420	420	280	200	1400	1					-	FORCED	FANS	5118 200 1		+*			15 P
12	13.12.	30.FT.	TENS	-200	100	-	~		2432	2736	1	100			DRAFT		ALR SUT	PLY	ROM	BOILER	ROOM	Constant Art
		HERTING	WITING	-	-		-	-	3648		1000	1		1			SUPPLY	DUCT	TO BOI	LERS IN	CONCRET	TE TRENCH
_		FOUTY DIR.		2360	2360	1580	1580	1		38 000		A Seen	7588	0	AUTOMATIC CONTROL	REGULATES	FANS, S	TOKERS	4 DAM	PERS		Frank and a second
C	TOTAL #	ADIATIO	1.	1000		1000	100						96,9	51		TANGE		200 7		THG	28/21	
		TAN Nº	1	2	3	4	5	0	7	14	1					ENHDER	3121	and the state of the	-	100		Par and a
	JUPPLY	TUNCTION	-	BASE'NT		£	3.	Ħ.	BOILER		15.000				BOILER FEED PUMP	5	100 % 100"	15	-			
		TANGUNA	1-11.	3077LY	RITH	VESTIBLE	VESTBLE	mestidu	Room	TORISH		2			RECEIVER		LS'N XG'O'	1.9				
	FANS	CAPACITY	93 (00	84 000	4700	4700	6600	C 600	37000	23 000					BOILER FEEDTANK	1	S'xG'x G'	9		7197	-	Rink
		Car ris	-	11115			1	1-	1	100							EXMANSTE	R SET	1.	12	25 P	HOTOR
	1-1-3	3.P.	1/2	12	3/8	5/8	5/8	578	•4	t 1/4	1	-	-		ASH	AIR PI	PING (12") CONN	ECTS 1	BOT COLLEC	TOR 4.BR	REECESING
		R.P.M. Hotor IP.	251	40	504	2	476	416	12.5	254		1.1.1.			REMOVAL		DUST CO			S TOP S	Sal 1	The second
0		And in case of the local division of the loc	50	A COLORADOR	2		12	13	15	16		18	19	20		and the state of t	STORMAG	the printing in success	sayle method minist	800 C0 F1	1	1
		FAN Nº.	8	9	10	11 TUBE			AVDI-				MALN BY				CED CON				-	
	EXHAUST	TUNCTION	1ª FL	LOCKERS	Torter	ROOM							DH'S R'A		COAL HANDLING		IR TIGHT					
	FANS	Cabacity		MIRAL			A COLORISON	1	1	1				180	EQULPMENT		ID SUPPL					a gradate
	T ALTO	CAPACITY C.F.M.	22000	46,000	23 000	5000	19200	123000	17,700	2200	0000	12200	3300	100	INCINERATOR		9:0' . 9'-0		10 21			COLUMN TO
		3.2.	5/8	5/8	SIB	3/2	\$18	1/2	112	F.D.	F.D	FD	T.D	A	ECOROMIZER		AL /HR 53				-	16 Miles
		R.P.M	226	218	249	509	406	236	1851		398		398		BREECHINGEMANPERS						1.2. 11	ALC: NO.
	1.21.91.23	Maten P.	10	15	10	1.5	3	17.5	15	14	1/4	1/4	A COLORADOR	YG	INSULATION	ALL NECCI	1 35 A RY IN	SU. THCLU	DING B	STLER NH.	CELLING.	
0		FOCTION	A	AIR			F	RJT	FLOO	R	D	AIR			SHREDDER4 DALER	10 P MO	TOR					
	AIR							930		1000	1	84.0		1								
	WASHERS	CAPACIT	-	1,100				1			-			1		1.						
-		TYPE	CAR	RIER	A - N	15D	1	SPEC	IAL	SIZE	SP	ECIAL	3115		Contraction of the							
0	1.	TUNT R		7.	5		11.7	31	1		1	20										
	-	FUNCTION		SEMEN	T 117	PLY	-	1 =10	OR SUI	YZE	0.0		-									
	AIR	TYPE		RILL				REED				10	22.2	120		1						
0	FILTERS	SIZE OWN	us i	20"=20	**4		2	0 A 20	* 4"	- den				0.42		1.5						
-	(includy)	UNITS		10 + 30	. HIGH	90	11 1	Ibf rS	HIGH	. 99												
	THERMOSTATI		1999					1		11-23	Sent.		1000	-								
	CONTROL	1													1 States							

Continuation of the Summary Chart of the Mechanical Equipment of the Davison-Paxon Co. Department Store, Atlanta reduce labor cost must be considered. With the development of the central station, with its turbines producing electricity at the rate of 1 kw. for $1\frac{1}{2}$ pounds of steam, there is little likelihood of any engineer's advising the installation of a private generating plant with all its complications, worries and accompanying disadvantages, to say nothing of the incidental costs and relative value of the space it would occupy if converted into selling area,—for after all, the merchant is selling.—not manufacturing.

Boiler Plant. By the same token, the question of using a boiler plant as against use of central heat, if such heat is available, should be carefully weighed, and where continuity of service is obtainable at suitable working pressures, it is of course to the advantage of the merchant to use the service of the central plant,-again saving space and avoiding the annoyance of handling coal and ashes. The question as to the type of boiler plant used depends on the size of the building and the uses of the steam. Generally, the average store building is of such size as to require boilers of the water-tube type. Though they are a little more expensive than some of the other types, they are more efficient, safer, more economical, and, with reasonable care, have a long life span. The type of fuel used, whether hard or soft coal, or oil, depends on the location of the building and the cost of the fuel. Of the three types of fuel, the oil is probably the clean-

	ELEVATORS	DUTY	SUR.	twe	-	T G GENRED	PE	WEREA		11emct)	-	CAPACT	-	D N	Int IP		FLOORS SERVES
	CLETRINKS	PRISENGER	8	DWT		-	-	-ip		-	Bern	3600	in the second	-	0	14 111	BASE
	1 1 23		1	JUT		LINES	-		-	111	-	1250	-		0	A.C.	IT SE
ł	1.	TREIGHT	1	DWT	and the second		LINUT	-	-		1	4000		and a design		16 MT	
		Herent	2	B.W.T	bolein	-		100.10			-	2000			5		8455 1
	1	JIRVICE	2	LWT	Acres 1	1-		44	1	-	-	3500	-	-	8		PERL .
		SEMEWRITER,		(Bernick)	4.1	-	1.		-	-	-	300	-			A.C.	6
	185-11-12					-			+	-	- 11	100				nie	Ver
ľ	MOTOR	BUTY	BATT	ENY CH	ARCINI		TEL.7	MOS	5.00	n.	UINIG	1. 101	-	1	ELIV	ROTA	5
	GENERATON	K.W. RATING		5	10	-	1	Z				25	-	-5	15 580	-	-
	JETS	HUMBER		4			1	1	25			2	2	1			
ĺ	ILECTRIC		Tis	108	M				heu 29		34	97	5.00	-	Reof	TAL	TOTAL
	JERVICE			IA .	70	00 500	61000	46 891	12.600	4680	0 46 800	15800	46.800	46 800			1
		LIGHT	WAT	IS MA	• C.L.	10	4	t.	Level.	114		-	1	1	200	12.5	S.H.
			TATA	LIMC	1	36	330	253	26	10000	200		192	diane.	12	36	1658
			Cart .	TWALL	345		1780	2340	460	2440	2,544	\$520	2360	2200	1		16,100
			5 MK	I YMEKPL	-						-	1	1		104		Not
				617. BA	A 3		26	51	- 11	33	34	33	34	34	-	100	250
			Can	1.00			1	1000		1		1124		1000			1
	12022	FAN	的首			-	-	48		23	2.5	2,3	23	23			163
	-			-	-		-								05	-	
	FIXTURES	CELLING	-		2	-		61	150	105	105	104	156	147	1000	15	1188
		DRACKET		-	-			37	9	7	11	10	11	0	13	2	100
		BASE NEC	(er)	ACLE	1	2 10	-	48		1	1	4	6	-	20	5	96
		EXIT		a la la bien		-	+	4	14	4	15	4	2	4	2	-	131
		FATEN SI	AN C	TINE	-	-	14	51	14	17	19	0	4	16	1.	-	1507
1		NTG.	-	STATE	-	1	8	4	2	4	4	4	4	5	2		40
		1	SONE	-	-	0	4	2	4	4	4	4	5	2	-	39	
	FIRE			CONE	-	1	0	-	E	1	1	-	7	0	-		- 20
1		W.S.	1	TATIS	10		6	4	2	4	4	4	4	4	2	1 1-2	34
	WATCHMAN																
1	The second	HTG.		TATIO	13	1 1	1	2	5	1	1	1	1	1	4	1000	19
	CLOCKS		1									1	-		1000		
5	NUMBER SILLS			TATIO	63		4	2	2	4	4	4	4	4	1	1	L6
	TELEPHONES	PUBLI	¢ :				PRIN	ATE	1	141	1		1				
ĺ	LALCOTIVE CALL	VISIBS	1 1				AUDI	116					18	TAL	•7		
	LOW TENSION												-	-	-		

Electrical and Other Equipment, Davison-Paxon Co.

est if the burning equipment is properly selected and installed. With oil, the dust from handling the in-coming coal or the out-going ashes is entirely eliminated. The operating cost with oil may be about the same as with soft coal with high grade stoker equipment; for a rough comparison, oil at $4\frac{1}{2}$ cents a gallon is equivalent, in cost, to coal at \$5.50 a ton. The uninitiated should be careful about selecting oil-burning or stoker equipment, for there are many pitfalls.

LIGHTING AND ELECTRICAL WORK

There is no detail in connection with the modern store more important than lighting, which cannot be given too much careful consideration and study. The quality of the lighting has a tremendous bearing on the buying public; it has a certain amount of drawing power, just as a poorly lighted place is repulsive. People will shop in the store where the surroundings are most pleasant, cheerful and inviting. Good lighting does not necessarily involve use of the most extravagant fixtures, for lighting that properly displays the merchandise is not glaring or tiring to the customer, and it is one of the store's best salesmen. It is extremely important to so place the outlets as to distribute the light evenly without glare or excessive brilliance of the lighting units, for there is nothing that will cause more fatigue or injury to the eye, and, in fact, to the entire nervous system, than glare. Often we hear women complain of how tiring it is to shop in certain stores. This complaint can be traced to one of two things,-poor ventilation or lighting. If it is fatiguing to the customer, how must it affect the clerk, who is in the store day after day?

It is not necessary to have extremely high intensities of light to display merchandise, but it is just as harmful to have too little. There are advocates of high intensities of light. In fact, during the past ten years, the recommendations for proper lighting have jumped from about 4 candles per square foot to between 15 and 20. These latter figures are, in my personal opinion, usually excessive and unnecessary, for with the proper spacing of the outlets, and with well designed fixtures, an evenly distributed light can be produced,-a light which will flood the entire space. The effectiveness of general lighting depends, to a greater or lesser degree, on the reflecting properties of the walls, ceilings and floors, as well as on the colors of the fixtures and the general dimensions of the spaces to be lighted. It is well to avoid use of highly polished or glossy finished surfaces, such as the tops of counters, show cases, etc., for these surfaces only cause reflective or specular glare, which is very injurious to the eye. This can be avoided by using mat or

stippled finishes, by shifting the light source, by reducing its brilliance, or by using an indirect lighting unit. Although there are many instances where artificial light of the color approaching daylight might be desirable, habit seems to demand artificial light of a warmer hue. The color of light plays an important part if the source is concealed, for the surrounding colors are made more effective. Where attempts have been made to produce a light resembling daylight in stores, there were so many surrounding influences, such as the color of carpets, furniture, merchandise, and wall and ceiling tints, that the results were negative. Although very extravagant in current consumption, it is believed most practical, where light approaching daylight is desired, for matching colors, etc., that the local specially designed counter unit be employed.

Lighting Fixtures. In the selection of lighting fitments it is wise to avoid the spectacular, for after all, the store is mainly for the sale of merchandise, and not for the exhibition of lighting fixtures. Perhaps the ideal light for a store building is the light from totally different indirect lighting units, which use the ceiling as a medium of reflection and give a diffused light which floods the entire area. For selling certain types of merchandise, such as linens, no better type of light can be used. The objections raised in regard to this type of fixture are usually based on its appearance and on the fact that it uses more current than the usual semi-indirect bowl. It is quite probable that during this year there will be on the market a fixture which will give all the benefits of the indirect, and at the same time be sufficiently luminous, by using horizontal or vertical louvers, to take away the objections to the indirect. The semi-indirect bowl is familiar to all, and this leaves little to say about it except that it should be large enough to properly diffuse the light and to properly distribute it. The lighting units should be suspended and should be outside of the ordinary range of vision. Special fixtures are often required for such departments as the glass and china departments, silver, jewelry, furniture, etc. Often there will be special display rooms where the lighting must be more of the theatrical type, with spotlights for special effect.

Show Window Lighting. The show window is the silent salesman and must be lighted in such a way as to be dignified and still contain enough of the theatrical to attract the widest possible attention. The exact quantity of light needed will depend very largely on the surrounding conditions, for both day and night use. Naturally, on streets which are brilliantly lighted, the windows, to be attractive, must be more brilliant. However,

although a great deal of light is required, it should generally be evenly distributed and not spotty. Usually, reflector lights are provided both at the top and the bottom, near the glass, and these are supplemented by spotlight outlets at either side. All lights in show windows should be arranged so that color screens can be used. It is desirable, although not absolutely necessary, to provide diffusing glass in front of all the border lights. For the best effects it is desirable to keep the top lights well above the top of the window, so that the light source is concealed from public view. The control of the lights should be such that any degree or quality of light may be obtained, as well as any color effect. This is generally accomplished by the use of multiple circuits. Particular care should be exercised in the finish of the backs of show windows. They should not be highly polished, but should have a mat or diffusing surface, which is also more attractive.

In some few instances skylights have been provided over the entire window and the lighting placed behind the skylight, but it is questionable whether the results justify the additional expenditures. For special display it is desirable to obtain as much light as possible, and it is possible, for this purpose, to use efficiently a single flood or spotlight. There are many departments in a store building that will require special lighting, such places as the workrooms, the delivery department, the tube room, the machinery room, the restaurant, kitchen, beauty parlor, etc., all need special treatment.

General Wiring. In arranging the wiring for general lighting, it is well to have control centers at convenient locations, accessible from the general selling areas, and so that the person operating can see the lights he wishes to turn on or off. The preferred location is adjacent to the stairways. Generally, each light should be individually controlled. In arranging general distribution or feeders it is well to separate the general lighting,-the night lights, case lights and emergency lights,-on separate feeders controlled from the main switchboard. It is very important that there be continuity of service of electric supply, for an interruption in the supply of electric current will not only encourage theft, but may result in serious panic. With the ever-increasing demands on electrical service in the department store, it is well to allow at least 25 per cent reserve throughout all the distributing system.

Besides the general lighting, there are case and display fixture lighting to consider. A great many of the more recent buildings, instead of trying to take care of this work from the ordinary lighting currents, have special rectangular wiring ducts run in the floor, to which the cases are attached. The use of these ducts makes it very practical to move and re-locate the cases without having to cut up the floor for new current connections. There are also numerous power requirements,—for in addition to the regular pumps, elevators, ventilating fans, etc., that are in every building, there are the workroom requirements. It is not uncommon, in a modern store, to have about 500 motors of various sizes, from ½ to 350 h.p.

Other Electrical Work. The executive call systems must be considered. These may be of the audible or gong type, or they may be of the silent type, where the executive's number is flashed when he is wanted. There is considerable debate as to which type is the more desirable. However, in some of the most recent buildings, the noise of the audible call was considered objectionable, and the visible type was installed. Then there is the usher's or aisle man's call from each of the several counters or departments. Unfortunately, up to the present time, no call that is entirely satisfactory has been devised. Some calls have numerous light outlets on columns; others use localized lights on the tops of display fixtures; others make use of annunciators; but all are open to some objection.

In addition to these systems, there are the fire alarm, sprinkler supervising alarm, the watchman's signal, clock systems, to say nothing of the network of telephone conduits, for there must be telephones in every department, both executive and selling, throughout the building. The fire alarm and watchman and sprinkler supervisory alarms are so closely governed by city and underwriters' requirements and regulations, that it seems best, except in unusual cases, to lease these systems from established, acceptable companies. With the almost universal adoption of alternating current for use of electrical energy, and with the advent of the telegraph clock, the solution of the clock problem, which has been more or less difficult due to the complications of its batteries, motor clocks, etc., is made easy.

Cash and Credit Handling. For the dispatch of credit and cash transactions, there are two general methods employed,-one using local cash registers and a telephone for authorization for charge accounts; and the other using pneumatic The telephone and register system is extubes. tensively used and is particularly adapted to stores where there is a preponderance of cash transactions. The system requires the installation of special telephones at the various departments and counters, and these terminate in a special control board in the credit department. The telephone has an auxiliary attachment which

stamps the charge ticket, which is operated from the central desk, after the clerk has telephoned up for an O. K. The objection to this system is that it discloses to the public the customer's name and the object of the call, which sometimes causes considerable annoyance.

SPECIAL EQUIPMENT

Among the items which might be classed as special equipment would be those of beauty parlors; soda fountains; cafeterias; restaurants; kitchens; hospital rooms; laundries. The vogue of the beauty parlor has grown to such an extent that it not only requires special plumbing and electrical work, but special ventilation and air conditioning. In some of the modern beauty parlors, there are, in addition to the usual hair dressing, cutting, waving and manicuring compartments, special treatment rooms with their heat treatment, shower and rest rooms.

The soda fountain has developed from the "soda bar," where it was possible to get a soda or a plate of ice cream, to a miniature lunch room where all sorts of sandwiches, salads and pastry are served in addition to broth, soda, tea and coffee. This is generally located in a very prominent part of the store, either on the first floor or in the basement, and it requires very careful ventilation, for there is nothing that will permeate an area more quickly than the odor of coffee.

Besides providing the usual cafeteria for the employes, adjacent to the recreation center on one of the upper floors of the building, there are being installed cafeteria or buffet luncheonettes in basements, some of which serve as many as 3,000 persons during the luncheon period. This naturally requires special equipment and considerable service to handle such a volume of business. The store restaurant is a feature which has to be considered individually.

Every modern store is equipped with a physician's examination room, an emergency room, and rest rooms for both female and male employes. Some even expand this, and have rooms for eye specialists, chiropodists and dentists who take special care of employes. The equipment for these rooms is generally very simple, consisting of a bathroom, emergency toilet rooms and lavatories in each of the special rooms, together with the necessary electrical equipment for the examination and treatment of patients. Very often a small laundry is installed to handle the various uniforms and goods which have become soiled from handling. A laundry of this sort is quite simple; it requires only a few employes to operate it, and it is economical.

STORE FIXTURES AND INTERIOR EQUIPMENT

BY

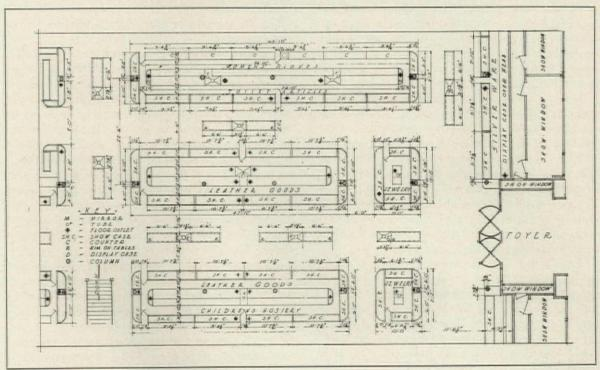
GEORGE F. AND LOUIS A. AXT

HE requirements of the modern department store have become so varied and exacting that the design, arrangement and construction of the store fixtures and interior equipment are almost invariably handled by a specialist, called, quite correctly, the "fixture architect and designer." This branch of work requires a combination of artistic and technical training, a grasp of the architects' and engineers' problems, and an understanding of department store organization in regard to merchandising, delivery, and the handling of stock and personnel. The fixture problems vary, as the store may be a department store, a dry goods, specialty, or jewelry store, or a storeselling furs, shoes, etc. In the larger stores with restaurants, luncheonettes, and beauty parlors, etc., the mechanical requirements demand the closest coöperation between the "fixture architect" and the architect of the building. This coöperation should, and usually does, begin in the preliminary stages of the planning of the store.

Planning. Since the entire department store building project is centered around one primary object,—that of selling merchandise,—the instruments of such selling are the determining factors in every phase of planning and construction. The entire floor space is designed to accommodate, in the most efficient manner, the counters, show

cases, and other fixtures, and all the mechanical equipment is designed with the store fixtures in mind. Even the structural frame of the building is planned primarily in its relation to fixture arrangement, and the column spacing itself is determined by the sizes and arrangement of the store fixtures and the aisles between.

The usual procedure in planning an efficient department store is, first, to have the architect of the building work out with the client the general arrangement of the entrances, the probable locations of the elevators, stairways and escalators, and the probable depth of the show windows. The central selling area is for the time being left blank, without even an indication of locations of the columns. The fixture architect, in consultation with the client and the architect, then makes a layout of the fixtures to show the various counters, show cases, center fixtures, aisle tables and wall fixtures. When this fixture arrangement has been approved by the owner from a merchandising point of view,-and not until then,-are the structural columns spotted on the plans. Naturally, adjustments must be made, and the costs of various column spacings and framing must be considered before the columns are definitely located. The main aisles or the aisles opposite the entrances of the building



Fixture Plan. Meyer Brothers' Department Store, Paterson 935





Side Aisle Showing Wall Fixtures and High Display Cases Meyer Brothers' Department Store, Paterson

are necessarily wider than others, and the columns must be spaced accordingly. The resulting spacing may be any distance from 18 or 19 feet up to 30 feet and more. Obviously, a fairly wide spacing is desirable on account of the large open floor areas. As the interior column spacing often varies, the exterior wall columns are usually spaced more or less independently to fit the exterior design.

Wiring. Store fixtures require electric connections for display lighting, and it is advisable to install an electrical connection at the base of each column or a junction box in the under-floor wiring system to serve each "island." The wiring for the telephone service should be installed in conjunction with the work, serving all desired points. A tube system also requires the installation of a great many pipes, and these must be located by the fixture architect in order that they may be installed during construction.

Ventilation. In the ventilation of a modern store building, the air in the first floor and basement is usually exhausted through outlets in the floor connecting to the duct system, outlets which are distributed throughout the sales area. These must be arranged to come up in the fixtures, and they are usually provided with grilles in the faces of the counters or display cases.

Belt Conveyors. The larger stores usually employ a system of moving "belt conveyors" at

Center Display Case and Typical Aisle Display Case, Saks-Fifth Avenue, New York Starrett & Van Vleck, Architects

the basement ceiling to collect smaller packages from the first floor. Holes are provided in the floor to permit the packages to be dropped onto the belt, and this feature must also be taken care of in the general construction in relation to the store fixtures.

Finished Floors. Since past experience has shown that any floor plan is subject to change and alteration, it is an advisable economy to cover the entire floor surface with a finished floor which may be of marble, terrazzo, linoleum or rubber composition, or wood. By this practice an alteration may be quickly made, new aisle spacing created, and the finished floor is all ready to receive it. It is also desirable to have this floor as level as possible, since the pitch in the floor, if any, must be taken up in the base of the fixture, as the tops and shelves must always be level. A slight pitch in a fixture would cause sliding doors to roll out of position.

Unity of Design. With proper thought and coöperation between the architect and the fixture architect, the interior treatment of the building may be planned in a style which will show harmony of detail and character. Elevator doors, plaster ornament, ceiling panels, wood wainscot and fixtures can and should be so designed as to have something in common, which will create, in the eyes of the customer, an impression of coördinated beauty, and furnish an atmosphere in

THE ARCHITECTURAL FORUM





Spaciousness Demanded by Modern Merchandising Showing Special Display Cases Saks-Fifth A

chandising Wall Fixtures and High Display Cases, Fresh Air Inlet Grilles Above Saks-Fifth Avenue, New York Starrett & Van Vleck, Architects

which it is a pleasure for patrons to shop and buy.

Making of Plans. The type of store, the methods of merchandising, the funds available, and the plans for the future will determine the style, floor plan and details of construction and finish. When it is realized that the initial cost of the installation of fixtures may run to over \$1,000,000 in a large store, and that the average fixture remains in place approximately 31/2 years before it is shifted to another location (with the exception of the first floor fixtures, which are shifted more often), one can comprehend the necessity for making a painstaking analysis of the fixture plans and for having the most complete information available at the outset. After a competent fixture architect has been engaged, the first step is the making of preliminary plans. Every department store or chain of stores of any consequence has or should employ at all times in some official capacity a man who has not only a technical training but a department store training as well. This individual should act as the "liaison" officer between owners, architect and fixture architect.

There are no hard and fast rules for the layout of a department store; what holds good in one city or store may be just the reverse in another location, and there is an exception to every rule. The present and the contemplated future sizes and amounts of business of the various departments, and the ideas of the various buyers, department heads and floor managers, must all be collected and analyzed. For gathering this information the "liaison" man is necessarily valuable. Of course the fixture architect could lay out a new store in a strange city, relying only upon his knowledge and past experience, and there is no question but that in many respects it would be desirable and practical, but it is best to gather information of all the local conditions through all channels possible.

The General Arrangement of Departments. In a large store of five stories or more the arrangement might be:

First Floor. Jewelry, novelties, leather goods, handkerchiefs, neckwear, toilet articles, umbrellas, haberdashery.

Second Floor. Silks, wash goods, corsets, lingerie, blankets, boys' clothing.

- Third Floor. Suits, cloaks, dresses, infants' wear, millinery.
- Fourth Floor. Shoes, sport clothes, beauty parlor, evening gowns, furs.

Fifth Floor. Household furnishings, rugs, carpets, pianos, furniture.

In a taller building, the household furnishings, furniture, art and lamp departments, display rooms, etc., would probably be expanded proportionately on the upper floors. In recent years, the basement, which was once used for delivery or for the sale of hardware, crockery, etc., has become more valuable when used as a so-called "bargain basement." Many merchants have found this floor to be most convenient for the quick sale of lower priced articles covering the general range of cloaks, suits, shoes and wearing apparel. However, any plan decided upon must



938

Special Display Cases Are Often Necessary Saks-Fifth Avenue, New York Starrett & Van Vleck, Architects

be more or less flexible, as all departments are subject to enlargement or contraction, subject to seasonable selling, and a well planned layout will permit of such rearrangement without alterations of any consequence in the fixtures.

Fixtures and Arrangement. Certain manufacturers make fixtures of stock sizes and design which may be incorporated into a general scheme with probable savings in cost. The purchase and use of fixtures manufactured especially for a particular store not only permit the use of a design individual to the store, but may allow for a certain amount of flexibility in planning. The cost and desired effect usually determine the procedure in this regard.

The modern tendency, in the selling of wearing apparel particularly, is to carry a very small amount of exposed stock. This has diminished the number of hanging and clothing cases, the stock being kept in stock rooms directly on the floor, formed by a rectangular arrangement of display cases or partitions enclosing them. With styles changing rapidly, the store may carry a greater or less amount of stock without the fact being apparent to the public. This arrangement usually permits large open areas which are suitably arranged with tables, settees and chairs to enable the purchaser to relax and feel at ease while the individual garments are brought out for inspection. The rapid growth of small "specialty shops" adjacent to large stores has caused the

large stores to construct within their buildings special "salons" or departments of individual design to meet this competition. These are designed to simulate the appearance of a small shop for the sale of a particular style of gown or hat, youths' clothing, important styles, etc. In most stores the constant change of styles, competition, and unusual increase or decrease of sales in certain departments require changes or alterations to the interior arrangements continually during the lifetime of the store.

Aisle Spacing. A 14-foot to 18-foot width between counters for main aisles will provide not only ample room for pedestrian traffic but will also permit the placing of tables and bargain squares at rush seasons of the year. Aisles without tables, which are not main aisles, if made 8 feet wide will be found practical. If tables are placed in the aisles, a minimum width of 4 feet should be provided on each side of the table. Aisles on the upper floors will of course be much wider where the floor space itself is used for selling and display purposes. A minimum aisle width of 2 feet should be allowed at the rear of a fixture as working space for the employes.

Show Cases. The average show case is 40 inches high; 20 to 28 inches wide, and the length varies to suit conditions. The show case usually has a glass top, front and ends, sliding mirror doors in the rear, reflectors and glass shelves on adjustable metal brackets. The exposed bottom of the show case usually has veneered finish, with drawers below if the base is run to the floor.

Display Cases. These are quite similar to show cases in construction and finish. The height varies from 3 feet to 7 feet; width from 6 inches to 4 feet, and length to suit conditions. If small merchandise is to be displayed, glass shelves and mirror back will be used; if larger items are to be displayed and the shelves omitted, a veneer panel back will be more effective.

Counters. The width of counters varies from 1 foot, 3 inches to 4 feet; the average height is about 2 feet, 9 inches, and in most cases the counter top overhangs the body of the counter from 3 inches to 7 inches. All exposed surface should be of finished wood as selected, with a glass or linoleum top over the finished wood counter. The interior of the counter may have drawers or open bin spaces for holding stock as desired.

Tables are of two types; the first is similar to a library table with free-standing legs, and the second type has an entirely enclosed bottom, either with shelves protected by paneled veneer sliding doors or holding drawers. If the drawers are large, they should roll on patent extension drawer slides. The average table height is from

THE ARCHITECTURAL FORUM



Low Center Fixtures Add a Sense of Spaciousness Lord & Taylor Store, New York Starrett & Van Vleck, Architects

30 inches to 33 inches, and a removable rim about 3 inches high is a valuable addition to provide for each table. The length and width vary in accordance with the amount of the space available.

Center Fixtures. These fixtures, behind counters, vary in height from 4 feet, 10 inches to 5 feet, 6 inches. If the height is kept down and a clear view allowed over the entire floor, a pleasing effect of spaciousness is secured. It is advisable that the tops of center fixtures be made of the finished wood. A minimum width of 4 feet from outside to outside will be found practicable with the drawer cabinets or display cabinets, being built in between the pilasters so that they are removable or inter-changeable except where special sizes may be necessary. If cash registers, wrapping desks or tube stations are to be built in as part of a center fixture, the necessary details for receiving pipes, power, etc., must be allowed for. Where stock is kept on shelves, the shelves should be removable, and if a panel back is built into the fixture, it can be quickly converted into a display cabinet. Glass sliding doors held in metal frames on the fronts of these fixtures not only allow the merchandise to be displayed but also keep the dust from reaching it. If a display case is used, the bottom of the case should be kept at least 2 feet from the floor, as the customer cannot see below that point when standing in the aisle.

Wall Fixtures. The average height of a wall fixture proper will vary from 6 feet, 6 inches to 7 feet, including the main cornice. On top of this are often erected display cases or stock storage spaces, the height of which may be from 2 feet to 6 feet, sometimes bringing the total height of wall fixtures to 12 feet. The depth of the wall fixture should be kept at 2 feet, on the average. It has been found that the highest point to which the average sales person can reach, without the aid of a stool or ladder, is 6 feet, and for this reason it is not advisable to erect either a drawer cabinet or shelf any higher than this. If a display case is erected above, it should have panel back, glass sliding doors, and should be illumi-

June, 1929

nated with reflectors. Display cabinets or drawer cabinets in the fixture proper should be built in between the pilasters so as to be removable. Drawers may be either of uniform sizes or built especially to receive the different articles to be held. Bins also should be sized and constructed so as to hold the specified goods or articles designated. In the layout of wall fixtures, allowance must also be made for the entrances to show windows. Space should be provided which will make entrance and exit convenient.

Hanging Cases. With the exception of the children's and infants' departments, hanging cases will average 6 feet, 6 inches in height, with the hanger not more than 6 feet from the floor. The interior may be finished in the same manner as a display case with reflectors. The width should be 2 feet, 6 inches minimum, and the length varying to suit conditions. The front may have either swinging doors or sliding doors of glass in wood or metal frames (the sliding door is preferred). As explained previously, the tendency at this time is to use hanging cases mainly for display.

Fitting Rooms. These should be made as attractive as is possible. The size should be 6 feet, 6 inches by 6 feet, 6 inches. Full length mirrors set at the proper angle with reflectors should be installed so that the customer may have the most advantageous view of apparel being tried on. If natural wood finish is used, there is an opportunity to employ fine veneered wood panels. The average height of the walls is from 6 feet, 6 inches to 7 feet. Proper precautions must be taken to insure ample ventilation.

Special Salons. The special rooms or "salons" for the display and sale of millinery, furs, evening gowns, furniture, etc., afford an opportunity to create a setting of beauty and interest. The rooms may be done in the styles of the different periods or in the mode of the new "modern" which is now so popular. Beauty parlors, restaurants, etc., also permit of special designs not conforming directly to the store architecture.

Column Enclosures. These can be made more than just boxes around the columns by the choice of select veneer, and by special ornament and the installation of mirrors they can be made not only useful but attractive.

Cash Stands, Tube Stations and Wrapping Desks. The location of these stations is very important, and special consideration should be given this question, as the efficiency of completing a sale in the shortest elapsed time depends on the proximity of these units. To all of these, service spaces must be allotted for cash books, paper bags, twine, tube pipes, carriers, etc. The sizes vary according to the amount of business to be handled at any given point. Lumber and Veneers. The term "best quality," when used for cabinet work, should mean nothing but the best. In the past, oak, birch, mahogany and walnut have been used extensively for store fixtures, but in recent years walnut has been used almost exclusively. Rosewood is perhaps the best for show case rails and edges of counters; it has a fine appearance and is a very hard wood, which permits the use of a small cross sectional area, as well as withstanding hard knocks and rough usage from handbags, umbrellas, etc. The "modern" treatment of special rooms has introduced numerous new veneers of beautiful design.

Glass, Hardware, Reflectors, Glass and mirrors have an important effect on the display and should be of the best quality. Hardware is also a very large item in cabinet work, and the selection should be made carefully and a complete schedule furnished. Hardware may be of statuary bronze, brush brass, nickel plate, or other material as desired. Proper illumination plays an important part in the display of merchandise, and tests have proved that by increasing and correcting the illumination on merchandise displayed, the percentages of sales consummated increased from 20 to 40 per cent. The finish of the exposed metal on the reflectors should match the hardware. Provisions for wiring and attaching the lighting equipment must be provided in the construction of the fixtures. The reflectors specified should be selected from the stocks of those firms which have specialized in this phase of lighting.

The marble base, if any, is generally 7/8-inch thick and of height specified, and is held in place by screws, which are countersunk with the heads neatly waxed over so as to be invisible.

Finishing of Wood. The firms with the best standing in the manufacture of store fixtures have gained their prestige in a large measure by the emphasis placed on workmanship in the finishing of their work. Good finishing requires good workmen, good material, and time. The natural wood which will be exposed should be well sandpapered, given one coat of stain, one coat of filler and three coats of shellac or varnish, as may be desired, each coat being well rubbed before the application of the next. The softer wood and unexposed wood should receive one coat of stain to match the general finish, and two coats of shellac.

Setting Up Fixtures. Fixtures should be fitted together in the factory during the course of construction so that they can be marked. When they are brought to the store, it will be necessary only to scribe them and bolt them together, thereby preventing any loss of time. The finish should also be completed at the factory, and no stain or finish should be permitted to be used at the building.


STORE ELEVATORS AND ESCALATORS

BY


THEODOR CARL MULLER

PON the dictates of fashion and the modern science of merchandising rests the solution of the problem of department store traffic. If the architect lives up to the laws of both, he has succeeded, and in so doing he must achieve the chic and the economical by the same means. So long as the chic or tone of a large store depends upon a Spanish Renaissance interior or a building permeated with suggestions of the Roman Empire, his problem is to minimize the incongruity of elevators and escalators. In the domed and bemirrored interior of an elevator he may find a somewhat pleasant compromise, resembling the powder room in some palace of antiquity, but costume the thin steel span of an escalator in the manner of ancient stairways, he cannot. One turns hopefully to the fashion of the so-called modern movement, because it alone offers a flexibility which might incorporate under the same roof, smartness, scientific layout, and the design of elevators and escalators that will beautifully express their inherent qualities.

In the department store inadequate vertical transportation facilities so often exist undetected, even over a period of years, that the necessity of an expert solution of the individual problem is more urgent than in the office building, where faulty planning of the traffic results in recognizable symptoms. Whereas an office building tenanted to the extent of its capacity necessary to its financial success will give immediate indication of unsolved transportation problems in the complaints of tenants, it is not so with the customers of a store who, far from clamoring for their needs, will merely go elsewhere. The clientele quickly and quite imperceptibly proportions itself to the facilities of the store, and out of this distinguishing characteristic there arise the determinants of transportation and traffic service. The proportioning of these to the merchandising capacity of the store is imperative. Ostensibly there is greater danger of limiting that merchandising capacity than in incurring increased overhead due to ample provision for traffic. The expert will begin with the merchandising factors and arrive at a ratio of customers per hour to the transportation area or the square footage above the first floor minus dead space. In an active metropolitan department store this calculation may result in such a ratio as one customer per hour to every 25 square feet, or in some stores it may run as low as 1 to 60. This ratio is usually based on the peak load of an average busy day with due regard for Easter and Christmas rush




Drawings of the Elevator Doors and Elevator Interior, Bedell Store, New York Designed by Joseph Urban, Architect



Model Showing Parallel Arrangement of Escalators in Center of Bay

periods, into which one third of the total annual sales may be concentrated. However, from this proportioning of sales activity to formula, the




Elevator Doors, Bedell Store, New York Designed by Joseph Urban, Architect

expert can arrive at a definite volume of traffic.

In contrast to the office building, where speed and height are criteria, the problem of the department store is quantity transportation, and that is why the escalator unit with a maximum capacity of 8000 passengers per hour figures prominently in the layout. The maximum capacity of the average elevator unit is 400 passengers per hour, -but one twentieth of that of an escalator. While the use of escalators would hardly be substituted for all elevators, their elimination of waiting and crowding places a large proportion of the traffic on them. Their further advantage to the store lies in their continuity of motion, low power cost, independence of operators, and their reversibility, which permits of doubling their efficiency in either direction, a feature useful during the opening of large sales and for the rapidly controlled emptying of the store at closing time. "Data collected from a large number of stores show that with both escalators and elevators there were double the number of customers on the upper floors in proportion to the entrance traffic as compared with adjacent stores of comparable sizes and having elevators only." However, one powerful argument for escalators is their sales promotion quality, carrying customers through departments of the store they might not frequent, and giving them a broad view of the display of goods on each floor. This involves the value of the power of suggestion in merchandising. Determining the escalators in R. H. Macy & Company's store, a total of forty units with a capacity

THE ARCHITECTURAL FORUM



Model Showing Criss Cross Arrangement of Escalators in Center of Bay

of 8000 passengers per hour each, a ratio of 1 to 19 was used, which is the more exceptional considering that a future increase of sales and transportation facilities is expected, lowering the factor of 19 square feet. In this instance the escalators carry 80 per cent of the total transportation. The largest escalator installation will be in the Kaufmann store in Pittsburgh,—a total of 66. This is a far cry from use of the first escalator, operated at the Paris Exposition of 1900.

Good planning generally leads to the placement of escalator units in the main artery of circulation, presenting them as a first choice to the public and offering their view of the entire floor. Elevators are divided into groups and distributed for convenience. Escalators are made in inside dimensions between balustrading of 2, 3 and 4 feet, carrying a maximum of 4,000, 6,000 and 8,000 passengers per hour respectively. They run on the standard angle of 30 degrees and at the standard rate of 90 feet per minute. There are two types. The "flat step type" up, down and reversible, is generally used in fixed direction escalators because reversibility demands a shunt at both top and bottom landings. The "cleat step type" up, down and reversible, has a comb at the landings and may always be reversed. Motors for each unit are placed underneath the floor at the top of the incline.

Three-dimensionally, the escalator may appear extremely large; that is a problem of design, but in actual floor space an escalator having a capacity of 4,000 persons per hour requires only 84 square feet at both upper and lower landings, making a total of 168 square feet on two separate floors. There are two usual arrangements. The parallel arrangement, as shown in the model, or with an aisle between, is generally used when it is required to take passengers from and deliver them into the same cross aisle space. Continuity from floor to floor is possible only where the aisle is provided between. The criss-cross or bucksaw as shown in the model is best used where continuity from floor to floor is desired. If an aisle is placed between, it is crossed by the continuing passengers, so that this arrangement is most effec-



Escalators in the Macy Store, New York Robert D. Kohn & Associates, Architects



Escalators Separated by Show Case in Selfridge, Ltd., Store, London

tive where the escalators are planned to be adjacent.

In planning elevator groups very little arises in the special cases of stores in variance to the general elevator problem. Express cars would only exist in special cases where there are top floor restaurants, auditoriums or exclusive service to a specialty shop. The local cars designed for "quantity" and stopping at every floor should be as large as convenient entry and egress will permit, maximum dimensions being 6 feet in depth and 7 in width. The electric elevator has superseded the plunger and hydraulic elevators because of its economic superiority, but it need not be designed to exceed a velocity of 500 feet per minute. A satisfactory signal system is the "dial and light," whereby the passenger may determine at leisure for which car he (or more often she) will wait. The general practice of stopping at each floor whether signaled or not is advisable in department stores because it may suggest purchases to the passengers each time the door is opened, and it facilitates general circulation, though it may slow up the definite round trip. In design the elevator car and landing doors offer opportunities for luxury and comfort uncalled for in other buildings. The department store elevator is one of the few remaining in which a bench across the back of the car can be justified. Decoration and the placement of frames for posters is a matter of taste, but the use of mirrors in some form, whether covering the upper walls entirely for spaciousness or framed small for economy, is a matter of catering directly to the nature of the store's clientele. In high velocity elevator service mirrors have

been advised against as a distraction and an indirect cause of landing door accidents. In the department store services the danger is less, but remains a factor to be weighed against their popularity.

In the Bedell Store, New York, the architect, Joseph Urban, has designed an extremely decorative car, the effect of which is only suggested in these illustrations, since the colors of the stylized flowers are brilliant against the black lacquered steel. Picture this car operated by a small Japanese girl in jade green pajamas, and you have an example of a *tour de force* peculiar to the problem. Obviously, glass is often favored in the landing doors, but their design should be such that no one need search for them. Certainly with them as with the car itself every detail should be as distinguished as the store itself, and the utmost be made of the chance afforded to impress customers favorably.

Designing escalators seems still to belong to the field of the engineer. The architects' opportunity is in creative design, for while a Renaissance design may conceal a splendid steel elevator cab, nothing can hide an escalator. The escalator will always jeopardize its antique balustrading! Fine materials used honestly will easily redeem it from its stark utility, if necessary. Lacquer colors or fine wood veneers may be applied to its housing. The treads of the steps may be painted, and moving hand rails provided in a variety of cast rubber tones. Whereas lightness of coloration recommends itself to effect spaciousness for confining walls of an elevator cab, for the escalator dark coloration affords a diminution in apparent dimensions,-or in both cases the use of mirrors or highly polished surfaces tends to camouflage with reflections the existence of overpowering forms or planes.

An unusual escalator treatment is that in the store of Selfridge, Ltd., London, where the up and down units of a parallel arrangement are separated by a show case flush with the rail and extending the full available length. At one time the use of advertising and display in the elevators of a large New York store was proposed, but it was rejected not only because distracted passengers might run by their stops but also because of the display limitations. There is some difference of opinion as to the wisdom of using an escalator showcase because of the advantage which lies in the view of counters where actual sales take place. However, the illustration shows that the showcase is hardly visible to the descending passengers who naturally take a better view of the ground floor than those ascending. who are more interested in the second floor.

KITCHEN EQUIPMENT FOR DEPARTMENT STORES

BY

WILLIAM DOESSERECK

HE planning of a kitchen and the arrangement of its equipment call for the consideration of several items: (1) Type of service; (2) Number of meals to be served; (3) Number of persons per meal; (4) Number of persons per seating; (5) Location of kitchen in relation to restaurant; (6) Method of provisioning kitchen; (7) Location of receiving room,-if located on upper floor, what elevator service is available; (8) Disposal of garbage,-what provision should be made for handling and storing of refuse. In addition, light and ventilation must be provided and, where at all practical and a choice of location will permit, the kitchen should be located so as to secure natural light and ventilation, which is preferable to artificial conditions. It should be noted that in some cities kitchens and bake shops cannot be placed in basements or areas without natural ventilation.

Efficient Planning. After the location has been decided upon, the general plan of the kitchen should be developed, keeping in mind the rotation of service and the necessity of having every part of the kitchen accessible in the order of culinary operations so that the service may be continuous with as few steps as possible by cooks, waiters and bus boys. A layout requiring cross travel or counter-rotation of service should be avoided. The layout should be planned to require the minimum amount of help, so that the number of employes may be changed as conditions demand without detriment to the service standards to be maintained. Efficiency and prompt service should never be sacrificed. The location of the kitchen with regard to the dining room should be such that the distance to be traveled between the kitchen and the farthest table in the dining room shall be as short as possible. With this arrangement the hot foods will not be cooled in serving. The arrangement of departments should be in the order of their importance and the type of kitchen, keeping together all work requiring heat, and grouping that requiring chilled or cool service, to permit better control of operation and ventilation. The exact location of the various departments depends entirely on the meals to be served. Cafeteria and "quick lunch" service will require that the kitchen be as close as possible to the service bars and allow direct access for replenishing the supplies.

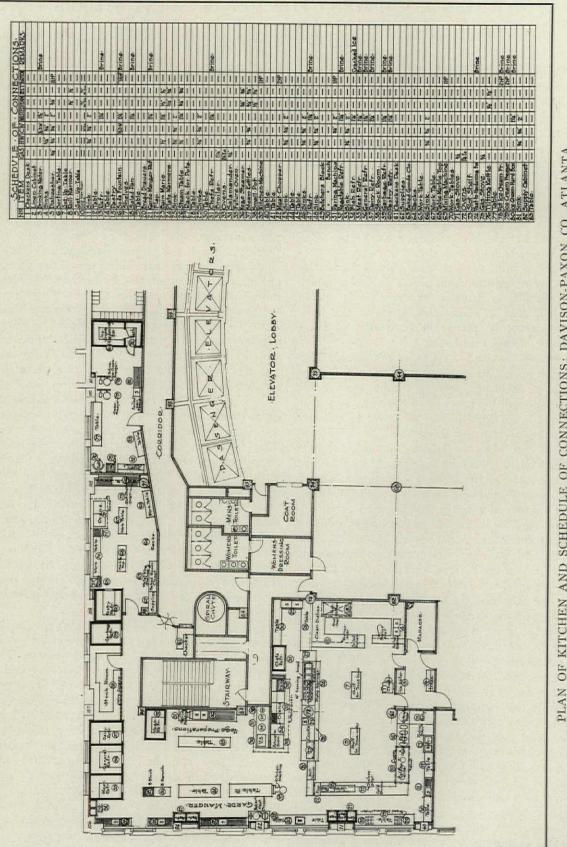
Services. A separate room should be provided for dishwashing in order that the noise and heat may be isolated from the restaurant. Service pantries should be provided as cut-offs between

kitchen and restaurant, thus minimizing noise and aiding in keeping out odors. Ample space should be provided for receiving and storing supplies, arranged to require the simplest system of storekeeping, and allowing for careful supervision of all supplies. There should be but one supply entrance from the outside and into the kitchen. The preparation spaces, bakery, pastry and ice cream shops should be kept as close to the service portion of the kitchen as practical, but still out of the way, bearing in mind that the whole arrangement should be compact and yet spacious enough for proper working, easy cleaning, minimizing the distance of travel for service to patrons. Adjacent to the dishwashing room should be a soiled linen room where the linen may be gathered up and bagged, ready for the laundry. A clean linen service room should be placed adjacent to the service pantries where the linen may be sorted and stored until required for use. Storage space should be provided for spare and surplus stock of dishes, table tops, etc.

Ventilation. The matter of ventilation is of great importance. It should be ample to change the air in the kitchen, pantries, etc., at least every three minutes. Special care should be taken to provide ample ventilation for the service counters or bars, giving particular attention to the hoods over coffee urns, as the odor of coffee will penetrate an entire building if the ventilation is not handled properly. The ventilation of the range and dishwashing rooms should be separated from that of the remainder of the kitchen. The range duct work should be provided with adequate fire dampers and bypass around the fan, and the duct work from the dishwashing room should be made watertight and self-draining.

Garbage Disposal. A refrigerator should be installed for the storage of garbage in cans pending its removal at pre-determined periods. The refrigerator box should be arranged to receive two cans for every 70 persons served. This will allow about 100 per cent of surplus in case of Sunday left-overs, etc. The disadvantage of handling garbage in this manner is the possible loss of silver and theft of merchandise, particularly in department store buildings where articles have been placed in the cans and covered with garbage in order to permit of their transportation out of the building. The importance of careful insulation of a refrigerator box or brine pipe line is a matter deserving special attention, since the value of insulation is only that of its weakest point.

Kitchen Fixtures and Details. The arrange-



OF KITCHEN AND SCHEDULE OF CONNECTIONS; DAVISON-PAXON CO., ATLANTA STARRETT & VAN VLECK, ARCHITECTS; HENTZ, REID & ADLER, ASSOCIATED

ment of the kitchen should be such that it may be readily cleaned and easy to maintain. The floor should be waterproof and the drainage piping arranged so as to be accessible. Piping run above the floors should clear it to avoid dirt pockets. Ample cleanouts should be provided, and provision should be made for flushing lines with steam and hot water. The drains for sinks and dishwashers should be taken through a grease trap, and the trap should be large enough to retain the grease. Monel metal is a desirable material for the use of finished pieces of equipment, except where cost makes it prohibitive, because of its wearing and cleaning qualities. The large kettles may be of aluminum or copper, preferably the former, since at a slight increase in first cost they are readily cleaned. They are also very durable and do not require re-tinning from time to time. The dishwasher should be of copper, as the hot water and washing powder tend to corrode the galvanized type, resulting in short life.

The refrigerators should be carefully designed, giving thought to accessibility and cleanliness. Very often the boxes may be grouped together and built of concrete with cork insulation. The hardware should be rugged and designed for hard service. No set rule has been made as to the exact number of fixtures required. There is a general tendency to over-fixture a kitchen.

In estimating the requirements for kitchen equipment, the size and capacity of principal items can be calculated about on this basis:

Range: One section, 2 feet, 6 inches for each 100 persons.

Steam Kettles: One 25- or 30-gallon kettle and one 25- or 30-gallon roaster will serve from 250 to 300 persons.

> One 40- or 50-gallon kettle and one 40- or 50-gallon roaster will serve from 350 to 450 persons.

> Two 30- or 40-gallon kettles and two 30or 40-gallon roasters will serve from 500 to 750 persons.

> Three 30- or 40-gallon kettles and three 30- or 40-gallon roasters will serve from 750 to 1,000 persons.

Coffee Urns: A 3-piece battery (2 coffee and 1 water) for 1,000 persons. Figure 15 cups of coffee to 1 gallon.

Water Coolers: Cooling capacity 1 pint per person.

Steam Tables: A 5-foot unit (2 meats, 4 pots, 2 gravies) will serve from 100 to 250 persons. A 6-foot unit (2 meats, 4 pots, 2 gravies) will serve from 150 to 350 persons.

A 7-foot unit (3 meats, 6 pots, 2 gravies) will serve from 350 to 500 persons.

(Steam tables generally run the lengths of ranges and steam kettles.)

Ice Cream: A battery of three 20-quart cans will give 600 portions, using a No. 10 scoop.

It is better to provide separate water coolers for furnishing drinking water for the restaurant and cafeteria service of the department store than it is to use water from the general drinking water cooling system of the building. In this way a lower temperature can be obtained, and the amount of water to be circulated through the building is reduced, thus avoiding circulation losses. In many cases the use of ice in the glasses has been eliminated. Provision should be made in the refrigerating plant for cooling boxes, drinking water and a certain amount of cracked ice for kitchen service use. Generally a ton per day for 500 to 1,000 persons is sufficient.

Fuel and Steam. Gas is usually employed for the ranges and ovens in larger kitchens, and steam for the balance of the equipment,—except in remote places where the rates are low enough to warrant the use of electricity. Dishwashers, kitchen mixing machines, vegetable parers, etc., are driven by electricity, and such equipment as toasters and grills require electric connections. In some cases it is necessary to use electricity for cooking in department stores irrespective of cost, where there is no gas available.

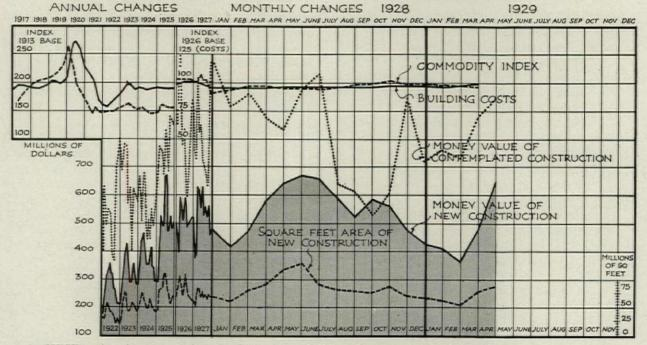
The steam pressure for steam tables, etc., should be not less than 20 pounds or more than 50 pounds, and provided with adequate drips, control valves, etc. Practically all steam fixtures can be arranged for operation with gas with the exception of the double-jacketed kettle. The latest addition to the gas heater appliances is the vegetable steamer.

The average steam requirements for kitchens seating from 300 to 500 persons is 25 h.p., and the annual consumption of steam will be approximately 1,800,000 pounds. For a general restaurant, the current consumption per meal in a completely equipped kitchen will approximate 400 to 500 watts.

THE BUILDING SITUATION A MONTHLY REVIEW OF COSTS AND CONDITIONS

TEW construction figures for April give every indication that the quiet in building activities prevailing during the first two months of this year was a strictly temporary condition, which has now been definitely overcome. In the money value of contracts awarded, the current April total for the 37 eastern states of \$642,060,500 represents the second highest April total on record, according to the F. W. Dodge Corporation. It is 32 per cent above the total for March, just below the high record April of last year, and a monthly total higher than any reached during the record-breaking years of 1926 and 1927. Of the eight districts comprising the territory east of the Rockies, all but Texas showed an increase for April as compared with March, and five of the districts showed more construction than in April, 1928. In the district which consists of New York state and northern New Jersey, April construction amounted to \$169,079,700, which was 52 per cent higher than for March and 12 per cent ahead of April, 1928. In the New England states, April work totaled \$40,930,200. This represented a falling off of 10 per cent from the figures for April of last year, but was 28 per cent higher than that of the previous month. In the middle At-

lantic states, April construction was 80 per cent higher than that of the previous month and 3 per cent above April, 1928. The total was \$106,136,-700. In the northwest the April total of \$10,984,-000 was just double the total for March of this year and was 54 per cent higher than for the preceding April. In the southeastern states also the April construction was higher than either that of the preceding month or the corresponding month of the preceding year. The April, 1929, total was \$65,790,600. This was 52 per cent ahead of March and 19 per cent ahead of April, 1928. Neither the Pittsburgh district nor the central west came up to the April, 1928 totals, but both exceeded the March figures. In the Pittsburgh district the total of \$61,013,200 was 15 per cent ahead of March, but 19 per cent under the preceding April. In the central west the April total was \$169,239,100, which was 6 per cent higher than March but 10 per cent below April of the previous year. In Texas the April construction amounted to \$18,887,000. This was the only state in which April construction fell below that of March, with a drop of 10 per cent. The total was, nevertheless, slightly higher than the April, 1928 total, according to the reports.



THESE various important factors of change in the building situation are recorded in the chart given here; (1) Building Costs. This includes the cost of labor and materials; the index point is a composite of all available reports in basic materials and labor costs under national averages. (2) Commodity Index. Index figure determined by the United States Department of Labor. (3) Money Value of Contemplated Construction. Values of building for which plans have been filed based on reports of the United States Chamber of Commerce, F. W. Dodge Corp., and Engineering News-Record. (4) Money Value of New Construction. Total valuation of all contracts actually let. The dollar scale is at left of the chart in millions. (5) Square Foot Area of New Construction. The measured volume of new buildings. The square foot measure is at the right of the chart. The variation of distances between the value and volume lines represents a square foot cost which is determined, first by the trend of building costs, and second, by the quality of construction.

HEATING AND VENTILATING THE DEPARTMENT STORE

WILLIAM S. GAYLOR

THE science of merchandising, as it is developed in the modern department store, recognizes the necessity and value of providing physical comfort to both patrons and personnel. To this end the heating and ventilating systems are contributing a large share. Conditions in the store must be such that the patron will not be conscious of discomfort even in the most congested area, regardless of existing atmospheric conditions on the street. The conditions in the store must also keep the sales force comfortable so that the employes will be able to give full attention to duty.

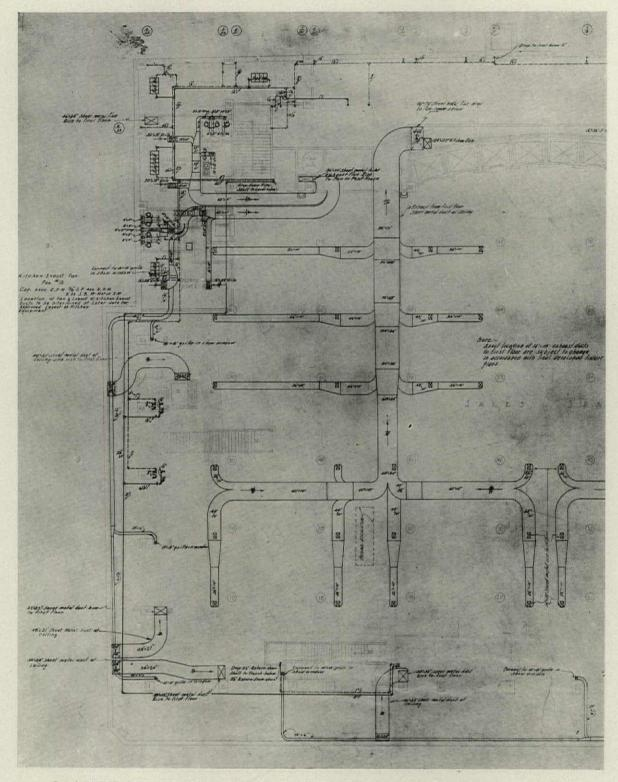
Areas above the first floor are generally heated by direct radiation. Due to the size of the building and the need of rapid circulation for quick heating up, the system best suited for the purpose is the two-pipe vacuum return system. The system should be designed to operate at a pressure of not over 5 pounds. Due to the necessity of keeping the basement ceiling free of large piping, the direct heating system should be of the down-feed type, with the distributing steam mains run on the ceiling of the top floor, exposed if the area is devoted to stockrooms, or in the furred ceiling if in sales space.

If the building is large, it is desirable to keep the size of the main steam riser at a minimum. This main riser carries steam at boiler pressure, with reducing valve at the level of the distributing main. The average store building requires the use of live steam at various pressures. The heating system, both direct and indirect, is usually operated at less than 5-pound pressure; hot water heating with steam at the same pressure; kitchen utensils require steam at from 35- to 40-pound pressure; pressing machines and other workroom appliances require steam at pressures of up to 60 pounds. To provide the necessary steam for these services alone, it is necessary to operate the boiler plant at a minimum pressure of from 60 to 75 pounds.

The space devoted to the boiler room should be kept at a minimum, due to the fact that in many cases this area must be excavated from rock, and also due to the value of space in this type of building. These factors require that the boiler be of such a type as can be operated at sufficient overload to produce the peak load with a minimum size of boiler. The water-tube boiler, with furnace volume for operation up to 200 per cent of rating, has been found to meet the condition required. A boiler of this type should have a height under the front header of not less than 12 feet. During the non-heating season the steam requirements are for hot water heating, for kitchen and workroom use. For this, it is necessary that at least one boiler be provided for summer use only. The steam requirement for the average department store per year amounts to approximately $3\frac{1}{2}$ pounds of steam per cubic foot of space. The steam for hot water heating, kitchens and workrooms will generally amount to 10 per cent of the total annual heating requirements.

The selection of the proper fuel for the boilers is an important item for consideration. Fuel oil is particularly well adapted to this type of building. Good operating efficiencies can be obtained with this fuel. An evaporation factor of $13\frac{1}{2}$ pounds can be obtained with the type boiler mentioned here. Fuel oil tanks are buried below the level of the boiler room : if the excavation is in rock, tanks are installed above this level. The use of a heavy oil of 14° to 16° is recommended in a plant of this type. An added value to the use of fuel oil in a store building is its cleanliness. The delivery of fuel oil is usually made at hours when street traffic is at a minimum, and without inconvenience to the store. There is also freedom from the dirt and labor of handling ashes. In large cities land value is such an important factor that floor area that can be devoted to selling must be figured at the maximum possible. Coal bunker space is naturally large and must be taken out of area that might be devoted to other uses. Even though the plant is to operate with fuel oil, it is necessary that some space be provided that can, in an emergency, be changed over to coal storage. It is also recommended that the boilers be so designed that coal-burning grates can be installed in a short time in case circumstances arise that curtail the supply of oil. The question of the kind of fuel to be used is also governed to a great extent by the geographical location of the plant in question. In certain locations in the middle west and north it is necessary that coal shall be the fuel. Each particular building presents an individual problem.

The direct heating system, as already said, is installed above the street floor level. Generally, the direct radiators are placed below the windows, hung on wall brackets, or, in the case of certain makes of windows, hung from hangers provided as part of the window aprons. Radiators should be hung not less than 8 inches above the floor to eliminate dust pockets. The higher class of construction provides for a pipe space behind the furring, so that all radiator branches from risers



One-half Plan of the First Floor of the Davison, Paxon Co. Department Store, Atlanta, Showing the Heating and Ventilating Layout

Starrett & Van Vleck, Architects; Hentz, Reid & Adler, Associated


to radiators are concealed. In this class of construction the concealed radiator branches should be of brass pipe, due to the fact that horizontal piping is more likely to corrode than vertical

piping. The new tube type of radiation is used generally from 20 to 26 inches in height, depending on the height of the window sill. The arrangement of direct radiators is dependent largely June, 1929

on the layout of the store fixtures. The fixture layout is generally different on each floor, and due consideration must be given to this in laying out the heating system. Usually the radiators placed under the windows will be in an alley between the outside walls and the backs of the fixtures. Care must be taken to see that the design of the fixtures is such that it will permit circulation of air over the radiators. The fixture layout is also a deciding factor in the control of the radiators. Thermostatic temperature control is strongly recommended from the standpoints of both economy and comfort. In open floor areas, the radiators are controlled in groups of three or four from one thermostat, generally located on columns along the wall. When radiators are behind the fixtures they are grouped in a similar manner, and the thermostats are, in turn, grouped under the control of a pilot thermostat located on a column in the open sales area, where the temperature is to be maintained. This is convenient. Main Floor and Basement. The areas in the

average store which require special attention are the main or street floor and the basement sales area. The main floor is usually entirely heated and ventilated by the forced blast system of circulated air, designed to operate successfully during both the winter and the summer. Direct radiation is used on the floor only in such places as service halls, stair landings, passageways, etc. Basement sales areas are entirely ventilated by means of a similar forced blast air system. There is little need of any direct heating surface in basements, generally, as the problem there is usually one of overcoming excessive heat even during the winter months. The air supply for the street floor is usually based on an air volume equal to six changes of the entire area per hour. The basement air supply is based on ten changes of air per hour, which will maintain comfortable conditions.

Air Supply. A properly located fresh air intake shaft from the roof to the fan room insures an air supply comparatively free of dust, but to further clean the incoming air, filters of the so-



A Portion of the Fan Room, Saks-Fifth Avenue, New York Starrett & Van Vleck, Architects

called automatic type are installed in the intake to each fan unit. From the filters the air passes through tempering stacks with automatic temperature control, then through air washers, where the air, passing through a fine misty spray of water, heated to the required temperature, is washed and given the necessary moisture content to overcome a low relative humidity. Passing through the washer, the air is further heated by a re-heating stack to the temperature required to maintain the degree of comfort necessary in the area supplied. From the re-heating stacks, the supply fans discharge the air through a system of ducts distributing it evenly over the area.

In street floor areas, the distributing ducts are usually run laterally in furred spaces above the show windows, discharging the air through grilles above the tops of fixtures back of the show windows. A variation of this method of distribution has the lateral duct run on top of the fixtures furred in to match, and grilles in panels. The present trend toward modernistic treatment, with recessed panels in the ceilings, permits the lateral ducts to be installed in the furred ceiling, discharge openings being continuous around the panels. In the basement area the most practical treatments of the supply ducts are to also run them in the furred ceiling, providing discharge outlets centered at the lighting fixtures. A sheet metal deflecting plate, hung approximately 8 inches below the ceiling, provides for the horizontal distribution of the incoming air, and it also provides a support for the lighting fixture. The introduction of air-conditioning systems for providing cooled air during the summer months necessitates use of this method of air supply to avoid the downward blasts of cold air.

The exhaust systems for both street floor and basement areas provide for drawing the air from the floor line generally through ducts built into the store fixtures at the columns. This exhaust air is carried through vertical shafts to exhaust fans in the roof and is then discharged to the atmosphere. This exhaust air is also by-passed and used to supply air to the boiler room, machinery rooms, and other areas where large volumes of circulating air are needed.

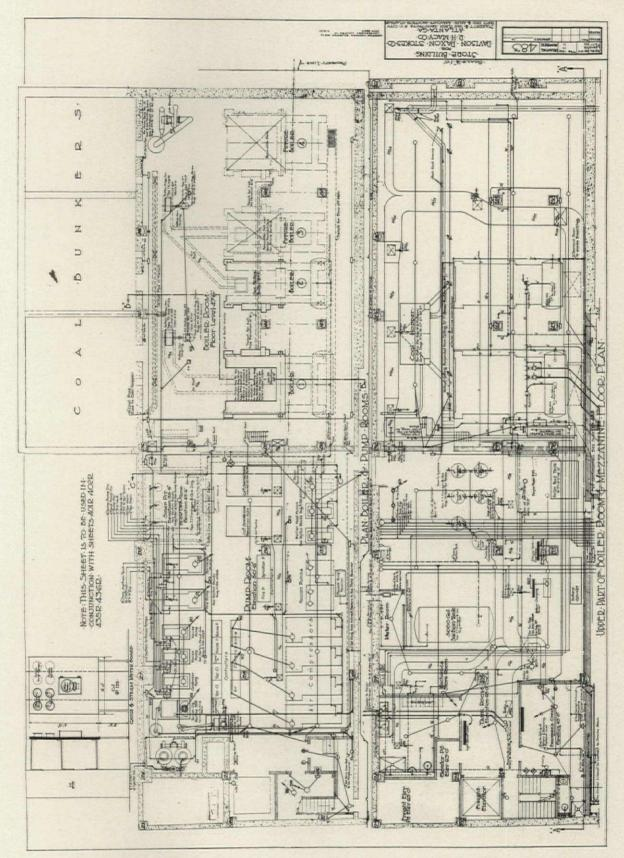
Air Conditioning in Summer. The supply and exhaust systems, as outlined, are primarily for use during the winter months. The same apparatus is used for conditioning the air during the summer. To accomplish this, only slight modifications are made in the systems outlined. To condition the air in the store during the most severe spell of high humidity and temperature, to the point where the temperature maintained in the sales area will be from 10° to 15° below that on the street, with a relative humidity of from 50 per cent to 55 per cent, is the most recent im-

provement in the ventilation of department stores. To condition the air, as outlined, the water sprayed through the air washer nozzles is cooled to the necessary temperature by means of a refrigerating plant. In the air-conditioning plant approximately 70 per cent of the exhaust air is returned to the supply fan units, there reconditioned and mixed with the makeup air of 30 per cent of the volume, and then returned to the sales area. The use of this large volume of re-circulated air is made necessary to keep the size of the refrigerating plant within practical bounds, and to keep the cost of the operation within the range of economy. In the use of a large volume of re-circulated air, it has been found to be advantageous to introduce ozone into the system at the point of discharge from the supply fans to overcome any possibility of odors being carried through and intensified.

Vestibules. The most vital points in the heating of the street floor area develop in the vestibules and the areas adjoining them in the store. The most practical and satisfactory method of treating these areas is to introduce large volumes of heated air into the vestibules through grilles under the show windows, or in the side walls. Each vestibule presents an individual problem, depending upon its size, arrangement, type of door, exposure, etc. Generally an air supply of from two to three times the volume of the vestibule per minute gives satisfactory results. This air is drawn from either the street floor or basement area, re-heated, and then blown into the vestibules. The temperature control for this air is regulated by thermostats adjacent to the entrance, inside, on the street floor.

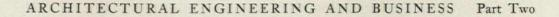
Direct Radiation. Generally, throughout the store above the street floor, the building is heated with direct radiation. Each building presents its own problems. Areas devoted to beauty parlors, dining rooms, kitchens and special display rooms all present problems for individual treatment. Beauty parlors and dining rooms are areas that require air-conditioning systems similar to the street floor and basements. Kitchens, soda fountains and cafeterias require strong exhaust systems to avoid all possibility of odors penetrating into adjacent areas. The use of ozone in these areas is highly recommended as an agent for preventing objectionable odors. The air of the toilet rooms throughout the building is generally changed on an average of 20 times per hour. Exhaust ducts are usually run in pipe spaces back of compartments, with an individual exhaust grille at each compartment. All work spaces in the building are provided with exhaust ventilation. In areas such as general offices, where the occupants are likely to be congested, additional ventilation is sometimes required for their comfort.

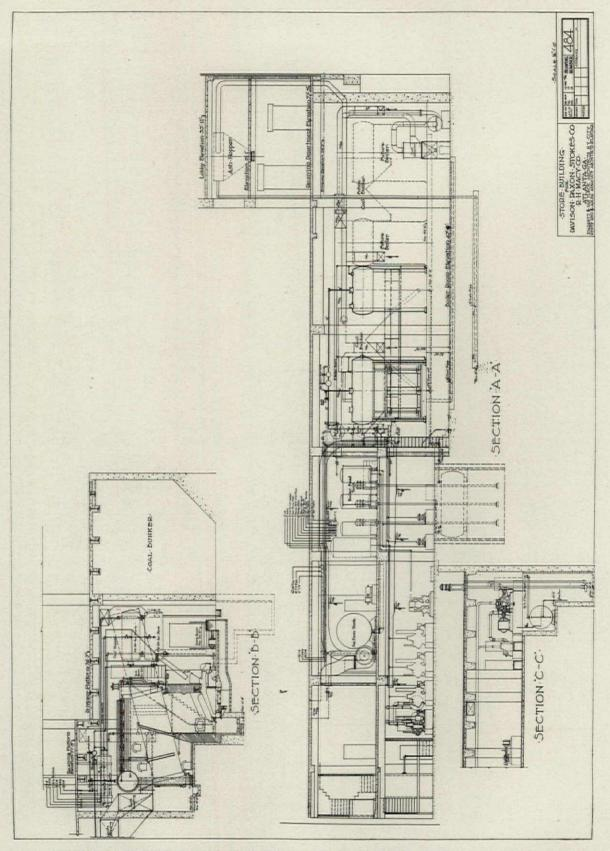
THE ARCHITECTURAL FORUM



PLAN OF BOILER AND PUMP ROOMS, DAVISON, PAXON CO. BUILDING, ATLANTA STARRETT & VAN VLECK, ARCHITECTS; HENTZ, REID & ADLER, ASSOCIATED

June, 1929





SECTIONS THROUGH BOILER AND PUMP ROOMS, DAVISON, PAXON CO. BUILDING, ATLANTA STARRETT & VAN VLECK, ARCHITECTS; HENTZ, REID & ADLER, ASSOCIATED

PLUMBING, SPRINKLER AND VACUUM CLEANING SYSTEMS

BY

HARRY H. BOND

PLUMBING and its associated equipment in the modern department store have grown, in recent years, to be important features, in a way similar to the advancement that has been made in the plumbing of the modern hospital. The plumbing installation is largely controlled by local plumbing codes, with which the engineer must comply. The plumbing pipes, which are of sufficient size, require special shafts, so that the engineer must also take into account the locations of these pipes in connection with the architectural features of the building. In its humble way, plumbing quietly provides "service" in the department store that is essential to the health and comfort of both the employes and the customers. Every architect realizes that it is necessary to have a sufficient number of toilet rooms scattered throughout the building to adequately serve the employes and customers, and he must consider the desirability of having outside windows in such rooms, the desirability of artificial ventilation, and the absolute necessity of providing mechanical ventilation in toilet rooms without windows. It is not desirable to install fixtures which may never be required, but it is even worse to have an insufficient number of fixtures. The number of occupants per fixture for men in department stores is often planned upon this basis:

Water Closets		Urinals		
Average	Maximum	Average	Maximum	
100	200		. 300	
	Lav	atories		
	Average	Maximum		
	100	200		

The number of occupants per fixture for women in department stores is:

Water Closets		Lavatories		
Average	Maximum	Average	Maximum	
75	125	100	200	

In arranging the plumbing fixtures in a toilet room, it has been found good practice to locate the water closets and urinals near the outside of the building, providing swinging doors with a 6-foot marble or metal partition separating the toilet compartments from the wash room which one enters from the store. Consideration should also be given to toilet room locations and their accessibility from all parts of the floor, so that they may be reached without walking a great distance. An economical arrangement would be to place the toilet rooms for each sex adjacent one to the other, so as to allow for the use of the same pipe and vent shafts. Care must be taken,

however, to keep the doors as far apart as possible, and preferably out of sight of each other.

Toilet room arrangements are governed so largely by local conditions in the building that to suggest anything in the nature of a standard arrangement is almost impossible. Therefore, it is well to remember to put the fixtures requiring the most ventilation next to the outside windows; to keep the entrances to the toilet compartments protected from the view of passers-by; to keep the entrances for toilets accommodating opposite sexes out of sight of one another; and not to make the travel distances too great. If these suggestions are carried out, the main toilet room planning demands will have been met.

A slop-sink closet with a slop-sink is also an important feature to introduce closely adjacent, if not in the toilet rooms, and with either arrangement, the same plumbing risers may be used for both toilet rooms and slop-sink closets. Floor drains are generally installed in toilet rooms and have hose cocks placed at the end of the lavatory batteries in order to keep the water seals in the traps of the floor drains.

Wall-hung water closets, urinals, slop-sinks, lavatories and drinking fountains are the most desirable types of plumbing fixtures for the department store, since they permit ready access to all parts of the floor space in and around any toilet room. Flush valves are part of standard equipment for all urinals and water closets, with self-closing faucets for the lavatories. Metal faucets, flush valves and escutcheons are much more serviceable than china-handled faucets and china escutcheons. Soap-dispensing systems, fed from tanks with soap valves over each basin, are now an important detail in the modern department store toilet room. Mirrors with shelves beneath are an added convenience much appreciated by both customers and employes.

In many instances the basement and sub-basement floors of these stores have higher than the average building story heights. This, in turn, often leaves the level of the street sewers above the basement and sub-basement floors, and all plumbing fixtures on these floors have to discharge their sewage into ejector pots which, in turn, pump the sewage up to the street sewers. Sump pumps are also installed to take drips from pumps, tanks, boiler blow-offs, floor drains, etc., that are also below the level of the street sewers. This waste water is drained to a concrete sump pit generally located in the pump or machine room with vertical centrifugal pumps that will start pumping automatically when the water in the pit reaches a certain level, and stop when the pit has been emptied.

With constant use of water in this type of building, and the pressure required for perfect operation of the plumbing fixtures, and instant demand, the use of water directly from the street mains is no longer recommended. Therefore, storage of water in either closed suction tanks or open suction tanks is, together with house tanks in the penthouses, the proper way of serving the plumbing requirements for the store. In case of break downs in the street water mains, tanks designed to hold a water capacity to suffice for several hours will serve the store during such a crisis. In order to transfer the water from the suction tanks to the house tanks, usually a distance of several stories, it is necessary to provide pumps, generally in duplicate and of equal capacity, that will convey a sufficient quantity of water to the house tanks to meet the maximum demand per minute. From the house tanks water is supplied to all plumbing fixtures requiring cold water, to the hot water heaters in the pump or boiler rooms, to the drinking water system, and also to the standpipe system.

Vacuum cleaning systems in department stores afford the owner an arrangement whereby the building may be thoroughly cleaned within a few hours. A stationary vacuum cleaning installation consists of pipe risers with the number of outlets on each floor so arranged that 50-foot lengths of hose attached to the risers will reach any part of the floor, wall, show cases or fixtures. Tools are furnished with an installation of this character, so that the vacuum cleaner can be used for rugs, walls, radiators, etc. The vacuum machine is located in the pump room, and connecting with the machine is the separator into which all dirt, dust, pins, etc., are collected. The separator is easily emptied, and the contents are burned in the incinerator or otherwise disposed of.

The sprinkler system layout for the department store of today is important, particularly because the design must meet with the approval of the local fire prevention bureau, the National Fire Insurance Exchange, the local insurance exchanges, the owner, and last but not least, the approval of the architect. Interference with ventilating ducts, electric conduits, lighting fixtures and steel members must be avoided, and still the system, when installed, must be symmetrical and afford the owners 100 per cent sprinkler protection. Penalties in the form of higher insurance rates will be incurred if the system is not properly designed and installed.

Where the appropriation permits, the neatest ceiling for a department store will be obtained when the entire sprinkler installation with the risers, valves, mains, branches and laterals, is concealed. Such a ceiling will have only the sprinkler heads exposed, evenly spaced with column centers, panels and the lighting fixtures. In some buildings this ceiling scheme is carried throughout, though in others it is applied only in the selling areas, and the sprinkler system is run exposed in the utility spaces. Where the resources of the department store do not warrant installing a concealed sprinkler system, the mains, branches and laterals are all run exposed, and the sprinkler heads are, as usual, evenly spaced with column centers, panels, lighting fixtures, etc. Where the sprinkler system is concealed, a more decorative ceiling can be obtained, and if the sprinkler heads are objectionable, they can often be incorporated in the ceiling design, whether it be elaborate Tudor or simple "modern."

The water supply to the sprinkler system comes from either gravity tanks or pressure tanks, located on the roof or in penthouses. In some instances, a combination of gravity and pressure tanks is used. The gravity system of tanks must have twice as much water as a pressure tank system, as the latter is kept under a pressure of 85 pounds at all times. The amount of water used is based on the total number of sprinkler heads in the average area, times 20 gallons per minute for 20 minutes, times 25 per cent for gravity systems, and times $12\frac{1}{2}$ per cent for the pressure systems. Siamese connections must also be provided on the sprinkler system at each street front.

Where sprinkler heads are so located that they may be subject to corrosion, they must be protected with a coating to make them non-corrosive, and where they are subjected to a higher than average temperature, they must be set to discharge at a higher temperature. Sprinkler heads in show windows must be run from what is known as a "dry" valve on a dry system which contains air under pressure in the lines. When the heads go off in a show window, due to a fire, they release the air in the piping system which, in turn, releases an equalizer in the dry valve, and the water then follows the air to the opened sprinkler heads. The actual time for this operation is in seconds, and it has proved its worth in the few show window fires which have occurred.

A MODERN STORE ALTERATION


ARTHUR T. NORTH

HE fickle nature of fashion with its constant and rapid changes has caused a great expansion of the allied industries and commerce with attendant transformations in merchandising methods,-all of which is manifested in the evolution of the store and shop. In the days of drab fashions, the store and shop were equally as uninteresting. The housing was in harmony with the merchandise. The universal demand for the beautiful, the causes of which do not concern us at this time, has been expressed in beautiful merchandise of every kind which requires equally attractive surroundings for its display and sale. With suitable facilities for display there must be adequate provision for inspection and purchase, which necessitates ample space for the circulation of purchasers.

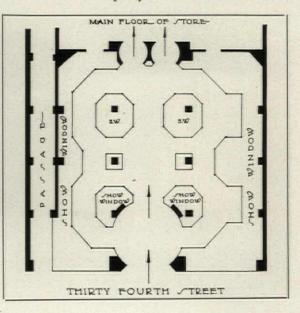
The primary requisite for merchandising is external display to the passer-by,-the potential purchaser. This is had through the medium of show windows. After the attention of the passer-by is attracted to the show window, it is essential to provide conditions which will permit that undisturbed and comfortable inspection which is inducive to purchasing. The congestion of sidewalks by hurrying crowds or hot or inclement weather militates against the ideal condition which is prerequisite to purchasing. To overcome this objection to show window inspection of merchandise, a form of display vestibule has been devised. A recent and most effective construction of this kind is found in the store of The Bedell Company, New York, illustrated on this page. Apparently this feature is considered so important that approximately one third of the first floor of the store area is given over to the display vestibule on the 34th Street front. This display vestibule occupies the entire width of the store.

Large and very attractive show windows are placed on each side of a central, two-story entrance. Between this entrance to the display vestibule and the entrance to the store proper there is a large space which is entirely glass-enclosed. The exterior show windows are glass-enclosed on both sides. Show windows are placed along the side walls of the vestibule and along the front of the store proper. These show windows are very deep and permit the display of merchandise without crowding, giving also spaciousness that is befitting the display of beautiful merchandise. The display vestibule is brilliantly illuminated.

The alterations in this store building have corresponded with its improvements in merchandising methods and with the continuous increase in its volume of business. The first alteration of the show windows and store entrance included the removal of two first-story columns and the erection of a heavy plate girder, extending entirely across the front, to support the columns above. The girder loads were transferred to their original foundations through a load-distributing truss erected in the basement (Figs. 1 and 2). The store was widened recently by including the property adjoining on the east, and the principal feature of the recently altered front consists of a two-story entrance built in the center of the widened store and the complete rebuilding of the show windows. Equally as extensive alterations



Above. New Front of the Bedell Store, New York Designed by Joseph Urban, Architect George A. Schonewald, Architect of the Building Alteration Right. Plan of the shop front, showing unusual arrangement and extent of show windows. The Bedell Store, New York





Bedell Store, New York, before Latest Alteration. The Building at the Right is Incorporated in the New Store George A. Schonewald, Architect for the alteration Joseph Urban, Designer of Shop Front

were made in the structural frame, in the display vestibule, and in the removal of the party walls between the two properties. The successive stages of rebuilding the structural frame of the front are indicated in the diagrams upon this page.

The architectural transformation of this store in its various stages illustrates the ability of the structural engineer to perform the "structural surgery," if one pleases, to make it possible to execute the architectural design regardless of its form and at the same time retain the stability of the structure. George A. Schonewald was the architect for the building alterations; Joseph Urban designed the shop front, and Elwyn E. Seelye was structural engineer for the operation.



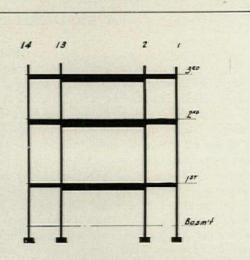
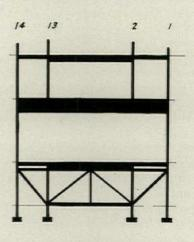
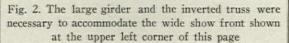


Fig. 1. The original structural steel frame





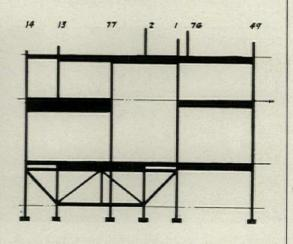


Fig. 3. The alterations in the structural frame shown here were to accommodate the new shop front shown on the preceding page

Tasting doesn't tell

WATERS may taste and look alike but, at the same time, depending upon their sources and treatment, may vary greatly in their effects on plumbing pipe. Purity, from a health standpoint, has no relation to corrosiveness.

In writing plumbing pipe specifications, therefore, the character of the local water supply should be carefully considered. Brass Pipe will outlast rustable pipe under all conditions, but not all alloys of brass will give the same satisfactory service everywhere.

To meet different water conditions, The American Brass Company has developed two alloys of Anaconda Brass Pipe, Anaconda 85 and Anaconda 67.

Anaconda 67 Brass Pipe—Where normal water conditions prevail; that is when waters are not drawn from peaty sources, shallow wells, tubular wells or filter galleries in lowlands along river beds and where filtered waters are not of high permanent hardness, Anaconda 67 Brass Pipe is recommended. This pipe contains not less than 67% copper; is seamless, semi-annealed and guaranteed.

Anaconda 85 Red-Brass Pipe—For distribution lines carrying ground waters and colored surface waters, particularly when drawn from peaty sources and filtered waters which may be high in carbonic acid content and low in alkalinity, Anaconda 85 Red-Brass Pipe is offered as the best corrosionresisting pipe commercially obtainable. This pipe, containing a minimum of 85% copper, is seamless, semi-annealed and guaranteed.



Tasting the water doesn't tell anything about its corrosiveness... Waters that are purest and most healthful may be highly corrosive.

Proved by 16 years of testing

The durability of these two kinds of pipe has been proven by 16 years of exhaustive research during which many copper-zinc pipe alloys were subjected to the action of unusually corrosive water for a period of ten years. Six years' field investigation of actual installations substantiated the laboratory tests and resulted in the adoption of the alloys now known as Anaconda 67 and Anaconda 85.

Service to Architects

The Technical Department of The American Brass Company is prepared to help determine the character of local water supplies. Architects are invited to make use of this service. The American Brass Company; General Offices: Waterbury, Connecticut.

ANACONDA BRASS PIPE FOR HOT AND COLD WATER LINES

ARCHITECTURAL ENGINEERING AND BUSINESS

Part Two



The distinctive Kohler enameled iron Belmore lavatory gracefully complements the Viceroy'recess bath

The importance of COLORED FIXTURES in the bathroom

COLORED fixtures are daily assuming greater importance in the building scheme. And it is safe to assume that their importance will continue to grow.

At the present moment it is strikingly apparent that the beautiful Kohler colored fixtures have much more than their beauty to recommend them. They have a newness which is of great value to the client who is building to sell or rent.

Instances are multiplying to show how Kohler colored fixtures attract buyers or tenants. Builders



of apartments and hotels are gaining marked advantage by installing these fixtures. Architects, accordingly, are examining with increasing interest the possibilities of this ware.

The Kohler colors are delicate, restrained, lending themselves to the creation of tasteful effects of enduring charm. Their variety permits the development of a practically limitless range of attractive color schemes — and affords a most stimulating opportunity to the architect.

We especially invite you to examine Kohler colored fixtures at a Kohler display room. And we shall be glad to send you the new book described in the coupon.

KOHLER Co., Founded 1873, KOHLER, Wis. Shipping Point, Sheboygan, Wis. Branches in Principal Cities




The completing touch—Kohler "Octachrome" fittings in chromium plate

Ner	v
72-PAGE FRE	E
Please mail Kohler Co., Kohle A helpful book for the arc in color. Shows bathroom dries; color schemes; flo	er, Wis., for hitect. Illustrated s, kitchens, laun-
Name	
Street	
City. © 1929, Kohler Co.	State

No more surprise showers with Mueller Automatic Diverter Valve

AND

BRASS



PLUMBING

A N E W Mueller feature especially desirable for hotel and apartment tub and shower installations.

The MUELLER Automatic Diverter Valve eliminates all danger of an unexpected shower for anyone not familiar with the operation of the fitting. It assures of the flow remaining diverted to the tub when the side or control valves have been shut off.

Four styles to choose from—send for complete information on this new improved Mueller quality fitting.

MUELLER CO. (Established 1857) Decatur, Illinois. World's Largest Manufacturers of Plumbing Brass Goods. *Branches*: New York, Dallas, San Francisco, Los Angeles.

Canadian Factory: MUELLER, Limited, Sarnia.

WARE

VITREOUS

ARCHITECTURAL ENGINEERING AND BUSINESS







F OR higher type installations, where enduring beauty, quality, dependability and life-long service are required, there's nothing finer than DOUGLAS Plumbing Fixtures with Nickel Silver Trimmings.

DOUGLAS Solid Nickel Silver Fittings, the ultimate in sanitary plumbing equipment, retain their silvery lustre under hardest usage, thereby giving permanent beauty to the DOUGLAS Fixtures on which they are used. Solid Nickel Silver is nickel color all the way through. No plating to wear off. Will not corrode. Easy to keep spotless.

DOUGLAS closet combinations, urinals, lavatories, sinks, drinking fountains and other sanitary plumbing fixtures are made of Douglas Solid Vitreous China. Will not discolor, crack, craze or dunt. Easy to clean and keep clean. Specified by leading architects; and used in many of the larger schools, hotels, hospitals, office buildings and industrial plants throughout the country.





ANOTHER SOLID NICKEL SILVER INSTALLATION BY MEYER-SNIFFEN°

M^{ODERN} buildings deserve plumbing fixtures that remain permanently attractive and render long service. Fixtures made of Solid Nickel Silver are not

easily marred or broken during installation and retain their attractive appearance through long years of hard service. Their

NICKE

silver-like beauty is comparable to that of Pure Nickel and other high nickel alloys. The hardness, toughness and strength of Solid Nickel Silver assure exceptional wear resistance of valve seats, adding economy to the inherent beauty of these fixtures. The best architec-

> tural opinion is in agreement that plumbing fixtures of Solid Nickel Silver meet the highest standards of quality. Specify

> > NICKI

Solid Nickel Silver fixtures and be insured of permanent beauty, long life and economy in service.

^{*}Diamond Metal is the name used by The Meyer-Sniffen Co. to identify its Nickel Alloy used in manufacturing Nickel Silver plumbing fixtures. This is a solid white metal and contains a high percentage of Nickel.



THE INTERNATIONAL NICKEL COMPANY, INC., 67 WALL STREET, NEW YORK, N.

WOULD review every detail in designing a home, from the standpoint of convenience to women. I would remind myself continually that homes are "lived in" most of all by women; that many appointments of the home continue to ignore the needs of the modern woman.

I would remember that women are shoppers — that one additional household convenience often decides a woman in her choice of an apartment or home. Now there is a modern water closet that is decidBy Mrs. Marion Holloway

edly superior from a woman's point of view.


Countless women have come to know the Improved Madera as the one toilet that really passes a sanitary pad "as easily as a piece of tissue"... that ends forever the fear of embarrassment of stopped-up toilets. Specially built to provide for this sanitary problem, it has an *extra* large trapway, and powerful twin-jet siphon flushing.

I would specify the Improved Madera—if I were an architect—not only because the millions of women who are reading about it in national magazines will instantly recognize this superior appointment, but because it is thoroughly modern and a counterpart of beautiful bathrooms.

were an

rchitect

It is properly quiet. The beautiful Durock body is easy to keep clean. It is hygienically designed . . . long bowl and long comfortable seat. And it is available in white, solid tints and colors, and Blentone colors, to harmonize with any bathroom interior. Thos. Maddock's Sons Co., Trenton, N. J.



The High School at Oyster Bay, L. I., piped with Youngstown steel pipe in both plumbing and heating systems Architects-TOOKER & MARSH Heating Contractor-JOSEPH D. DUFFY Heating Contractor-JOHN E. CURLEY

Come where Steel is Lived

WHEN you are in need of information on any problem relating to the selection of pipe, conduit or sheet steel, let The Youngstown Sheet and Tube Company's staff help you. Each district sales office is manned by experts in steel and familiar with problems similar to yours.

THE YOUNGSTOWN SHEET & TUBE COMPANY

One of the oldest manufacturers of copper-bearing steel, under the well-known and established trade name"Copperoid" General Offices: YOUNGSTOWN, OHIO

DISTRICT SALES OFFICES:

ATLANTA—Healey Bldg. BOSTON—80 Federal St. BUFFALO—Liberty Bank Bldg. CHICAGO—Conway Bldg. CINCINNATI—Union Trust Bldg. CLEVELAND—Union Trust Bldg. DALLAS—Magnolia Bldg. DENVER—Continental Oil Bldg. DETROIT—Fisher Bldg. KANSAS CITY, MO.— Commerce Bldg. MINNEAPOLIS—Andrus Bldg. NEW ORLEANS—Hibernia Bldg. NEW YORK—30 Church St. PHILADELPHIA— Franklin Trust Bldg.

LONDON REPRESENTATIVE-The Youngstown Steel Products Co., Dashwood House, Old Broad St., London, E. C. England

PITTSBURGH-Oliver Bldg. SAVANNAH-M and M T Terminals SAN FRANCISCO-55 New Montgomery St. SEATTLE-Central Bldg. ST. LOUIS-Shell Bldg., 13th and Locus Sts. YOUNGSTOWN-Stambaugh Bldg.



ARCHITECTURAL ENGINEERING AND BUSINESS



· · · new glorification for the American bathroom 4

Part Two

FFECTIVE ensemble ... the dominating rule of fashion by which women select their apparel, is the same rule that is guiding their selection of appointments for the home.

Ensemble of color in the bathroom ... ensemble of bathroom appointments . . . and the final brilliant touch, the perfect ensemble of the silvery metal fixtures.

Speakman's beautiful Artline fixtures in sparkling chromium plate for shower, lavatory and tub (kitchen sinks, also) are not only supreme in their grace and brilliance but are perfectly and harmoniously matched. The same distinguished design is carried throughout the group.

For the brilliant ensemble, no more jewel-like, exquisite fixtures than the Speakman Artline can be found today. SPEAKMAN COMPANY, Wilmington, Del.

SPEAKMAN SHOWERS & FIXTURES

161

CRODON TRADE MARK REG. U. S. PAT. OPF. THE CHROME PLATE

of its increasing popularity



Kebya Realty Corp. Building, 100 East 42nd Street, New York



262 Park Avenue, New York. Sugarman & Berger, Architects, New York.



TO specify "All exposed metal parts in Chromium" is getting to be standard practice.

And where Chromium Plating is concerned CRODON stands for *quality!* In the buildings shown on this page, the permanent brilliance of Crodon Chromium Plate shines from Bath Rooms, Toilet Rooms, and Kitchens. The fittings in the restaurant in the 100 East 42 Street building are Chromium Plated for wearing quality—and because Chromium plate lends itself to modern decoration!

It will be a pleasure to send you names of manufacturers licensed to use the CRODON process—which means Chromium plate on which Architects and Builders may depend implicitly!

Master Builder's Apartment Hotel, New York. Sugarman & Berger, Architects.



Battle Creek Sanitarium.M. J. Morehouse, Architect, Chicago.



Zouri Drawn Metals Company, Chicago, are making a specialty of Store Fronts in Chromium.

TRADE MARK REG. U. S. PAT. OFF. THE CHROME PLATE

Chromium Corporation of America, 120 Broadway, New York, Licensees of

UNITED CHROMIUM INCORPORATED



Executive Offices: 51 East 42nd Street, New York City

Branch Office and Plants: 4645 W. Chicago Ave., Chicago : 114 Sansome St., San Francisco · 3220 Bellevue Ave., Detroit · 3125 Perkins Ave., Cleveland Waterbury, Conn.

ARCHITECTURAL ENGINEERING AND BUSINESS

Part Two



C LOTHES that women wear today do not afford the warmth that men's attire does. It is natural that the uniformly heated home is no longer satisfactory to an entire family.

Paris styles decree the modern heating system that delivers locally to each room as much or as little heat as is required, with no effect on the temperature of other rooms.

With Hoffman Controlled Heat, a touch of the finger on the lever handle of each room's radiator valve commands the radiator to give off full heat, three-quarters heat, half heat, quarter heat or none at all. This system automatically adjusts itself to the hour-tohour need for heat. Only as the call for heat increases, does the supply of steam accumulate.

Hoffman Controlled Heat requires only a few ounces of pressure to heat

large private homes, one pound to heat large buildings, in zero





weather. Close comparative check-ups on fuel costs prove drastic savings.

With any standard boiler and radiators, whether fired by coal, oil or gas, it is easy to add the equipment that makes it a Hoffman Controlled Heat system. This equipment places precise controls over boiler and radiators at every point necessary to assure automatic and amazingly safe and flexible operation.

With every Hoffman Controlled Heat installation goes the written guarantee of a long-established, conscientious maker, of perfect operation for years. The Hoffman Specialty Company also offers expert engineering counsel.

Many architects have expressed keen interest in the Hoffman booklet describing in detail the operation of Hoffman Controlled Heat. You are cordially invited to write for a copy. Address Hoffman Specialty Company, Inc.,

> Dept., EF-6, Waterbury, Connecticut. No obligation.

CONTROLLED HEAT



Design by James B. Clow & Sons, patents pending

The New Clow HOSPAN Closet

Inhospital sequipped with Clow Hospan closets, a very unpleasant duty of the nurses is made easier. With Hospan closets installed in every patient's room or ward bathroom, carrying bed pans through halls to distant cleansing rooms is avoided.

Besides, the Hospan serves all the usual purposes of a closet, with all the usual dependability that makes Clow closets so suited for rigorous hospital work.



Showing ledges for resting bed pan —and outlet for cleansing jet

Furthermore, the Clow Hospan closet is designed so that splashing on floors and attendant's clothing is absolutely avoided.

This practical fixture is just one of a long line of Clow special hospital equipment.

JAMES B. CLOW & SONS 201-299 N. Talman Ave., Chicago Sales Offices in principal cities



PREFERRED FOR EXACTING PLUMBING SINCE 1878

Good bye

SAY good-bye to Reading 5-Point Pipe when it is installed—you'll probably never see it again during your life or the life of the building!

Once in, Reading 5-Point Pipe is in to stay. This pipe is made of Genuine <u>Puddled</u> Wrought Iron, and Genuine Puddled Wrought Iron has proved, time after time, that it will last for generations! Filaments of rust-defying silicious slag are distributed uniformly throughout the structure of the metal by the puddling process. And Reading 5-Point Pipe makes leak-proof joints because it threads so sharply and easily.

At a moderate price, Reading 5-Point Pipe gives proved protection. The name "Reading" is your guarantee.

READING IRON COMPANY, Reading, Pennsylvania

Atlanta · Baltimore · Cleveland · New York · Philadelphia · Boston Cincinnati · St. Louis · Chicago · New Orleans · Buffalo Houston · Tulsa · Seattle · San Francisco · Detroit Pittsburgh · Ft. Worth · Los Angeles · Kansas City

PUDDL

GENUINE

WROUGHT

FROM



June, 1929

The "Te-pe-co" Integral China Mixing Chamber with the Single-stream Integral Nozzle eliminates exposed metal above the slab. The water enters from both sides of the overflow into the Te-pe-co Integral China Mixing Chamber before discharging through the Integral Nozzle,

TE-PE-CO

Integral Supply Lavatory

THE Te-pe-co Integral China Mixing Chamber with Single-stream Integral Nozzle is the most sanitary supply fixture that can be furnished. It makes it possible to wash in running water thoroughly tempered in the mixing. This Integral China Mixing Chamber is exclusively Te-pe-co. It is what makes our integral nozzle lavatory superior to others, since its construction checks the flow of water and thoroughly mixes hot and cold. The result is a splashless stream of water of ample volume and properly tempered.

Many of our country's finest hotels and other buildings have installed this type of Te-pe-co Lavatory along with our other All-Clay Plumbing Fixtures. Every natural, mechanical, chemical and financial resource available is utilized to build one unvarying quality the best—into this Te-pe-co Ware.

Our Guarantee

We make but one grade of ware—the best that can be produced—and sell it at reasonable prices. We sell no seconds or culls. Our ware is guaranteed to be equal in quality and durability to any sanitary ware made in the world. The Te-pe-co trade mark is found on all goods manufactured by us and is your guarantee that you have received that for which you have paid.

THE TRENTON POTTERIES COMPANY Trenton, New Jersey, U.S.A.

National Showroom-New York City 101 Park Ave., Entrance on 41st St. Boston, Philadelphia, Export Office: 115 Broad Street, New York City

[]]

THE REAL PROPERTY.





Warwick Apt. Hotel Philadelphia Frank E. Hahn, Archt.

116 11 1.1.1. 1990 44

Rickley Memorial Hospital Springfield, Ohio Langdon-Hohly & Cram. Archts. Drake Hotel Chicago. Ill. Marshall & Fox, Archts.

TEMPLE BUILDING

Rochester, New York

Did it pay the Baptist Temple, Inc., to change over the heating system in the Temple Building, Rochester, N. Y., from a vacuum return line system to a Dunham Differential Vacuum Heating System? The affirmative answer to this question is found in the record of the system's operation for the period from December 16, 1928, to January 15, 1929, as compared with the same period of the preceding year.

This record, reproduced in facsimile, shows a reduction in the steam consumption of 756,490 pounds, a saving for the period of \$559.80, or 37.92% decrease. The report regarding this reduced steam consumption is made by the Rochester Gas and Electric Corporation, from whom the steam was bought, and is therefore of special interest.

Facts Concerning the Temple Building The Temple Building is located at North and Frank-

lin Streets, Rochester. It contains a total cubage of 2,589,400 cu. ft. and a total radiation of 27,703 sq. ft. The building was erected in 1925 from plans drawn by Gordon & Kaelber and Carl R. Traver, (associated architects). The original vacuum return line system was installed by Bareham & McFarland, Heating Contractors, and was changed over by them to a Dunham Differential System during the latter part of 1928.

C.A.DUNHAMCO. *DUNHAM BUILDING* 450 East Ohio Street, Chicago


Look for the name DUNHAM This nameplate identifies a genuine DUNHAM Thermostatic Radiator Tran



U. S. Patent No. 1644114. Additional patents in the United States, Canada and Foreign Countries now pending.

Over eighty sales offices in the United States, Canada and the United KingdombringDunham Heating Service as close to you as your telephone. Consult your telephone directory for the address of our office in your city. An engineer will counsel with you on any project.





The Beauty of the new Reynolds Building is more than stone deep



100D proportions, a I surface of excellent limestone, a rich and handsome bronze doorway, lobbies and corridors of marble, and whatever else helps to give the Reynolds Building a look of character, would not make it in fact a good building. All these might be as fine as they are and yet the frame and substance of a really good building might be absent. What makes it likely that the Reynolds Building will be an ornament to Winston-Salem for many a year to come, is that it is well constructed of good materials.

Byers Pipe was on the specification list of the Reynolds Building, just completed at a cost of two million dollars. Byers was used for all cold water supply lines, fire lines, vent

lines, and down spouting, and for other incidental purposes.

Extraordinary resistance to corrosion at reasonable cost is commending Byers Pipe to architects and engineers more and more. It is necessarily sold at a higher price than steel; but the difference is trifling when applied to the whole cost of a pipe installation. In the average case, wrought iron piping costs about 5% more.

The Reynolds Building was designed by Shreve and Lamb of New York, architects, the consulting engineers being Thomas J. Ashe and Warren W. Chapin, both of New York. The plumbing contractors were Riggs, Distler & Co. of Baltimore, and the plumbing supply house the Atlas Supply Company of Winston-Salem.

A. M. BYERS COMPANY Established 1864 Pittsburgh, Pa.

PA

GENUINE WROUGHT IRON




Part Two

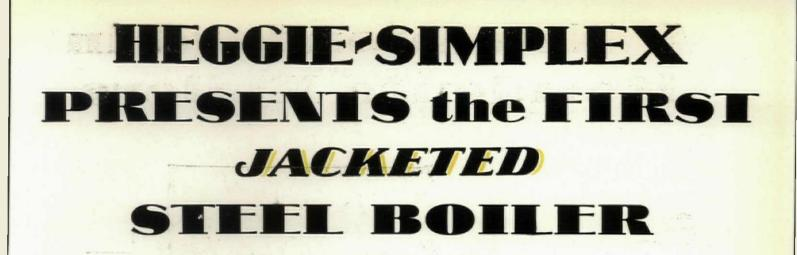


THE NEW YORKER-NEW YORK CITY

Another triumph in building wonders . . . New York's tallest and largest hotel . . . joins America's long list of imposing hostelries. The New Yorker's towering lines of beauty, its luxury and comforts are backed by quality material, particularly in the mechanical part of the structure . . . its major pipe tonnage bears the name NATIONAL Copper-Steel Pipe . . . especially resistant to atmospheric corrosion in soil, waste, vent lines and rain leaders. Ask for Bulletin No. 11—Copper-Bearing Steel Pipe.

> NATIONAL TUBE COMPANY, PITTSBURGH, PA. Subsidiary of United States Steel Corporation





OT just another jacketed boiler! This new Heggie-Simplex unit is, first of all, of crackproof steel construction; designed to produce heat at an unprecedented low cost.

The sparkling beauty of its jacket is made permanent by tough lacquer finish. Thick blankets of rock wool insulate all sides. Its smart coloring-French grey with black trim-is what women want. They like its dignified, unobtrusive beauty, and practical value in not showing dust. At a recent exhibit, attended by thousands, this boiler was displayed in a variety of colors, including those usually used on jacketed boilers. When asked their preference, 92% chose this French grey and black.

92% Chose this Grey



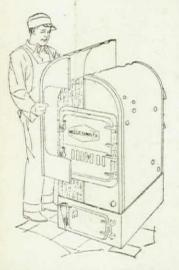
Adding the Beauty of Modern Coloring to the Permanence of Steel

A New Standard in Residence Boilers




Rock Wool Blankets Insulate ALL Sides

Ready-cut blankets of Rock Wool that only have to be laid in place, are supplied for *all* sides of this Heggie-Simplex Boiler. This material the Bureau of Standards has shown is twice as valuable as that ordinarily furnished with jackets.



Just Two Pieces Form This Jacket

It is so easy and simple to assemble this Heggie-Simplex jacket that the time required is negligible. Two halves form the entire jacket, clamping together without screws or bolts.



Heat without waste

THE permanence of crackproof construction and high efficiency that have made steel boilers the accepted standard in large buildings, plus modern artistic beauty, now are available for houses and small buildings in the new Heggie-Simplex Jacketed Steel Boiler.

This new model not only adds color to the basement, but it operates at a fraction of the cost of ordinary residence boilers. Its spacious combustion chamber, large amount of direct heating surface, tubular flues and unrestricted circulation of water provide the essentials necessary to burn *all* of the fuel and utilize its heat without waste. The blanket of *rock wool* insulation that lines the jacket adds further to the boiler's economy.

Its large fuel capacity minimizes care. Its unit construction minimizes installation cost. It is adaptable to any fuel—coal, gas, oil. Full details on request.

Heggie-Simplex Boiler Company, Joliet, Illinois. Representatives in principal cities—telephone and address listed under "Heggie-Simplex Boilers."



171

June, 1929

don Auprin

Self-Releasing Fire Exit Latches

Announcing a Catalog of Rare Interest To Architects

We are now prepared to supply a complete line of Von Duprin devices for listed swinging hollow metal and metal clad Paneled Fire Doors —these devices being listed as Standard by the Underwriters' Laboratories. Complete information will be found in our new Catalog Supplement No. 29V, sent on request—

Von Duprin

Underwriters' Laboratories Listed Fire and Panic Exit Door Devices

> VONNEGUT HARDWARE CO. Indianapolis, Ind.



ARCHITECTURAL ENGINEERING AND BUSINESS

Part Two

ERE'S A NATIONAL FOR EVERY



National Jacketed Boiler No. 4 Series

Brings a new conception of what a boiler can offer in outstanding attractiveness, full-saving efficiency, and upstanding service; a striking and colorful jacket, and contrasting trim.




National Low Water Line Boiler Where lack of head room is the problem, this boiler is always the best, often the only, solution; highly efficient.



National Round Boiler In residential and small building heating, its staggered fire travelleads straight to efficiency, economy, and complete and permanent user satisfaction.



Aero Radiation Aero Radiators pioneered the way to new heating efficiency, were the first to supply beauty for every setting and utility for every heating purpose.



For all Structures

For large homes or small ones, for theatres, churches, or schools, for apartments or office buildings—for every structure, everywhere, there's a National *Made-to-Measure* Heating System that can be expertly installed, efficiently and economically operated.

The systems embody outstanding equipment which enjoys unusual prestige won in years of demonstrated dependability. Aero Radiators, that pioneered the way to new heating efficiency and beauty, and National Bonded Boilers, renowned for honest ratings and dependable performance, have long been synonymous with complete heating satisfaction.

For all Conditions

Perhaps the problem is the lack of boiler head room so frequently encountered in theatre buildings, and in structures in tide-water country; or perhaps it is a combustion problem in some locality with a rigid smokeordinance.

In either case, there's a National Bonded Boiler to solve it efficiently and completely. Perhaps the problem is the selection of radiation to harmonize with certain finishes or furnishings. There's an Aero Radiator that will fit in perfectly. Whatever the requirements, National *Made-to-Measure* Heating Systems will meet them completely, efficiently, and with permanent dependability.



June, 1929

HEATING SYSTEM Building Need



For all Types of Fuel


National Boilers are Bonded to deliver their published ratings, and are designed to perform efficiently with leading types of fuels, such as all domestic sizes of anthracite, bituminous coal, oil, gas and coke. They can be converted on the ground to meet the individual characteristics of the fuel selected. The engineering design of the grate surfaces, air spaces, sizes and shapes of combustion chambers, design of fire travels, waterways, and the systems of air intake and damper control combine to set up a balanced condition resulting in economical combustion and satisfactory heating performance.

For all Purses

The National Protective Payment Plan permits the installation of a National Made-to-Measure Heating System on a low down payment, the balance being retired in easy monthly installments. A fire, disability, and death insurance clause protects the purchaser during the period of payment.

One Source of Supply —One Responsibility

All heating needs can now be filled from a single source of supply, backed by a responsibility that does not quibble or compromise, that positively assures satisfaction to the user. Fill out the coupon, and receive full information.





National Jacketed Gas Boiler No. 1

Cleanliness, convenience, accurate maintenance of any desired degree of warmth—are the contributions of this strikingly attractive, highly efficient boiler.



National Super-Smokeless Boiler

Specifically designed for the efficient and smokeless combustion of all grades of fuel. Distinguished for its swirling scarlet flame, and balanced secondary air supply.



National Novus Boilers These businesslike, dependable, effective boilers have for 18 years been demonstrating their worth in all types of applications, all over the country.



National Boilers are backed by a bond, issued by a great surety company, which guarantees performance, assures satisfaction.

State

National Radiator Corporation, 55 West 42d Street, New York, N.Y.

Please send me full information concerning National Made-to-Measure Heating Systems, and the services behind them.

Name	
Street	-

City.....

180 Madison Ave., New York

Helmle & Corbett, and Henry I. Oser, Architects. Raisler Heating Co., Heating Contractors

Textile Trade Uses SARC

RADIATOR TRAPS

This 23-story building, designed especially to meet the peculiarly exacting requirements of the textile industry, is equipped throughout with Sarco Radiator Traps.

In selecting Traps for your next building, why not consider these important advantages of the Sarco:


They are unusually long lived because the metal in the expansion element is stressed less than in ordinary constructions.

The wide open movement of the valve provides free discharge at all times. No steam or vapor can enter the return. Maximum closing pressure and perfect setting insure a positively tight valve. Sarco Traps will not bind, water hammer or freeze.

Other advantages are explained in Booklet AK-110. Send for a copy.

SARCO CO., Inc. 183 Madison Avenue New York, N. Y.

Boston Chicago Detroit Buffalo Cleveland Philadelphia Pittsburgh St. Louis Peacock Bros., Ltd., Montreal





Mr. De Forest Hulburd

T Lake Forest, Illinois, on the estate of Mr. De Forest Hulburd, President of the Elgin National Watch Company, a Kewanee System furnishes an unfailing supply of water under strong pressure at all times.

There is a Kewanee High Pressure System for water supply, electric light and sewage disposal for every need. There are over 200 models suitable for every installation from the most modest bungalow to the largest estate. Also a full line of Centrifugal Pumps and Deep Well Turbines from the small \$69.50 outfit to those which fit wells from 12" to 36" in diameter.

Kewanee will show you how to save dollars and troubles. Write for data.

KEWANEE PRIVATE UTILITIES COMPANY 442 S. Franklin Street Kewanee, Illinois

Dealer Correspondence Invited



174

Part Two

June, 1929

THE ARCHITECTURAL FORUM

The Earl C. Anthony Bldg., Station KFI, Los Angeles, John Parkinson and Donald Parkinson, Architects. The Berg Heating and Ventilating Company. heating engineers.

You can safely turn to TONCAN rust-resisting iron for permanence

TEN TONS of Toncan Copper Mo-lyb-den-um Iron were used to construct an exceptionally durable heating and ventilating plant for this new building in Los Angeles.

Toncan you know, is a scientific alloy of pure iron, copper and molybdenum and is more highly resistant to rust and corrosion than any other ferrous sheet metal.

Wherever there must be protection from the elements or moisture of any sort builders specify Toncan. They know they are building for permanence.

For roofing, gutters, spouts, metal lath, cornices, window frames, pipe and a hundred other places where repair costs and maintenance are such a vital issue.

We will be glad to assist you in adopting this remarkable metal to your building needs. Write to us.

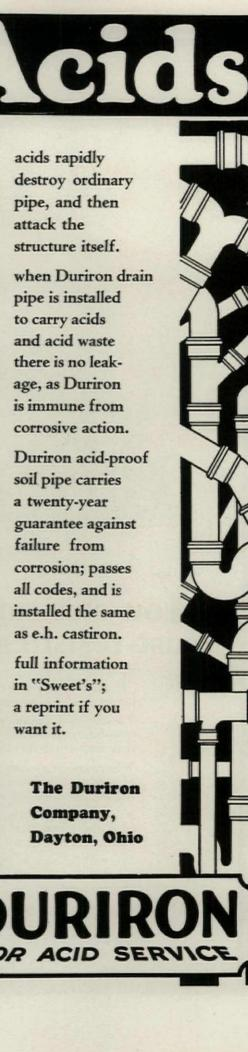
CENTRAL ALLOY STEEL CORP. Massillon and Canton, Ohio WORLD'S LARGEST AND MOST HIGHLY SPECIALIZED ALLOY STEEL PRODUCERS



ARCHITECTURAL ENGINEERING AND BUSINESS

Part Two





Occupants of the National Reserve Life Insurance Company, Topeka, Kansas, will never be aware of defects in their splendid heating and ventilating system, so smoothly and efficiently does it function. All sheet metal parts are of durable ARMCO Ingot Iron—specified by Architect Ralph E. Scamell.



INGOT IRON

Years of



dependable performance for your heating and ventilating systems



Part of a vast system of ARMCO Ingot Iron ventilating ducts, installed at the Muth Division of the National Biscuit Co., Cincinnati, Ohio. The conditions are abnormal here: steam, heat, and moisture combining to attack the metal. **PAINSTAKINGLY**, you plan an efficient heating and ventilating system. You protect the duct parts with long-lasting ARMCO Ingot Iron.

Bank on it . . . there are many years of dependable performance ahead for that installation.

Your client receives a substantial service return on his investment. And he has the assurance that those hidden parts so seldom inspected, and so costly to replace, are well protected.

ARMCO Development Engineers will gladly assist you in estimating your sheet metal requirements for heating and ventilating, or any other needs you may have. Just write the office nearest you.

For additional data on ARMCO Ingot Iron see page 510, Section A of Sweet's Architectural Catalog

THE AMERICAN ROLLING MILL COMPANY Executive Offices, Middletown, Ohio

Export: The ARMCO International Corp. Cable Address—ARMCO, Middletown (O) DISTRICT OFFICES

Chicago Cincinnati Cleveland Detroit New York Philadelphia Pittsburgh St. Louis San Francisco

ARMCO INGOT IRON RESISTS RUST

ARCHITECTURAL ENGINEERING AND BUSINESS



Made in All Types For Every Purpose




Otis Service is available at any time through nationwide branch offices.

OTIS ELEVATOR COMPANY Offices in All Principal Cities of the World

178

Part Two




tried to find a substitute for quality-but thus far all have failed. SEDGWICK

DUMB WAITERS and ELEVATORS

for all purposes WRITE FOR NEW CATALOG

Sedgwick Machine Works, 151 W. 15th St., New York Representatives in Many Principal Cities

Frigidaire gives perfect refrigeration even though placed beside the range in the Altamont Apartments.





Frigidaire adds to the convenience of Claridge Manor kitchens.

Frigidaire was placed in these apartments to meet public demand"

writes James H. Turner, Resident Manager, Altamont and Claridge Manor Apartments in Birmingham

IN Birmingham as in other cities throughout the country apartment residents prefer Frigidaire. Let's hear about it direct from James H. Turner, Resident Manager of two of the city's largest apartment buildings . . . the Altamont and the Claridge Manor.


"Frigidaire was placed in these two apartments to meet public demand. We found that our guests were not satisfied with ice ... that we could more easily rent apartments if equipped with automatic refrigerators. We considered all electrical refrigerators before selecting Frigidaire. We believe it is the best refrigeration for apartment houses."

And thousands of other apartment managers and owners believe it. They agree with Mr. Turner that public demand, easier rentals, quiet operation, quick freezing, efficient and dependable service are the best reasons in the world for selecting Frigidaire.

Dependable refrigeration means additional profit from your apartments or public buildings...so investigate the features which have placed more Frigidaires in use than all other electric refrigerators combined...take a moment now and drop us a line requesting complete information about Frigidaire equipment.

FRIGIDAIRE CORPORATION, Subsidiary of General Motors Corporation, Dayton, Ohio

When YORK engineers plan your refrigeration and YORK systems supply it, you can be certain of its economy, efficiency and exactness to a "split degree."



A YORK Refrigerating Machine may be installed at any convenient location in a building, and the refrigeration piped to various points where it is required.

Part Two

In the Atlanta Athletic Club, Atlanta, Ga., YORK Refrigeration is used for the preservation of foodstuffs in kitchens, pantries and storage rooms, and also for the cooling of drinking water.



YORK engineers' advice is free to all who use refrigeration.





THE JOHNS-MANVILLE CORPORATION ANNOUNCES the acquisition of SANACOUSTIC TILE

(A Development of C. F. Burgess Laboratories, Inc.)

This interesting sound-absorbing interior finish becomes an important part of the line of the pioneer of Architectural Acoustics

THE merits of Sanacoustic Tile are already known to the Architectural profession.

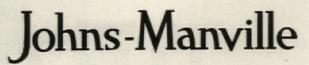
By adding this splendid acoustical material to its line, Johns-Manville follows its fixed policy of leadership in the field of Architectural Acoustics.



Boy's natatorium, Oak Park High School, Oak Park, Ill. Childs & Smith, Architects, Chicago, Ill. Aluminum Sanacoustic Tile upon all ceiling paness.

Johns-Manville Sanacoustic Tile has a high co-efficient of sound-absorption at a low cost per unit of absorption. With Johns-Manville Banroc Wool, a fibrous mineral, as the sound absorbing element, it is permanent; its sound-absorbing qualities *remain* permanent; it is an excellent light reflector, it has an easily cleaned, sanitary surface, and it may be installed in old or new buildings in an economical manner. In new work it provides a complete substitute for metal lath and plaster on furred ceilings.

Johns-Manville Acoustical Engineers are always at the service of architects without obligation. These men welcome opportunities to discuss any problem involving the acoustics of room interiors.




SOUND CONTROL AND ACOUSTICAL TREATMENT



BEAUTIFUL MODERN SCARSWOLD APART-MENTS, Scarsdale, New York, Electrolux-equipped. Townsend, Steinle and Haskel, architects.

GAS



REFRIGERATION

specified for beautiful Scarswold Apartments

Architect chooses Electrolux because of noiseless, economical operation

ABSOLUTE NOISELESSNESS... plenty of large ice cubes ... perfect refrigeration at all times ... no servicing or repair troubles. These are a few of the advantages Electrolux brings to the beautiful Scarswold Apartments, Scarsdale, New York.

And the Scarswold is but one of many fine new buildings that are installing the Gas Refrigerator. Increasing numbers of architects are specifying Electrolux for apartments. It's hardly surprising, Electrolux has so many unique features.


No Machinery ... No Noise

The Gas Refrigerator has no machinery. There are no moving parts to wear, need attention, or make the slight-

(Left) KITCHENETTE MODEL Electrolux is ideal for the small family. Food capacity-4 cubic feet, 36 large ice cubes between meals.

(Right) CHEF MODEL, specially designed for medium sized family. 7 cubic feet food capacity, 50 large ice cubes.

+



est sound. A tiny gas flame and a trickle of water do all the work of making cold. And no moving parts means no *whirr* or hum. The Electrolux is absolutely noiseless.

And, an important item, the Gas Refrigerator costs a great deal less to operate than any other refrigerating system.

A letter will bring you full information on Electrolux. No obligation. Just address your request to: Servel Sales, Inc., Evansville, Indiana.



Part Two



IS INCINOR-EQUIPPED

For Incineration, architects are specifying "INCINOR"

For seven years Mr. Perce G. Schley, A. I. A., designer for the Milwaukee architects, Geo. Schley & Sons, has specified

INCINOR for his charming residences. Notice the letter dates seven years' unqualified endorsement! Like many another architect alert to contemporary trend, Mr. Schley bases his sound, domestic design on owner pleasure and comfort. INCINOR, as an important element of comfort, is specified everywhere by modern architecture.



For incineration, advise INCINOR, the portable, gas-fired Home Incinerator, which destroys all garbage, trash and rub-

bish as fast as it accumulates, burning it with gas, "the decent way." INCINOR reduces several bushels of refuse to a handful of clean, sterile ash—safely, quickly, completely, inexpensively.

Investigate "INCINOR"—send the coupon today for complete Architectural File Data.

Sweet's Catalog C-4089

HOME INCINERATOR CO., MILWAUKEE, WISCONSIN SECURITY BUILDING

· I N CI NOR · THE HOME INCINERATOR Good Riddance

GARBAGE .. RUBBISH .. TRASH

HOME INCINERATOR COMPANY Dept. I-6 Security Building, Milwaukee, Wis. Please send me free Architectural File data on home incineration.



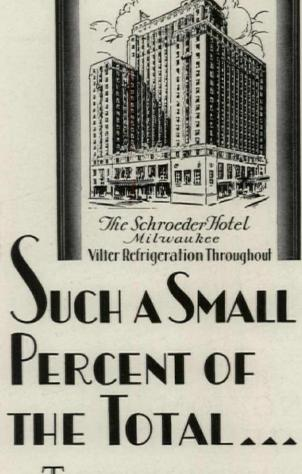
Name.	 	 	 	 	 	
Address						

@1929.H.I.Co.

183

ARCHITECTURAL ENGINEERING AND BUSINESS

Part Two




HE difference between installing ordinary refrigeration and a Vilter system engineered to meet specific needs can be, at most, a very small percentage of the total cost of the building. Yet the refrigeration system may easily be reckoned the most important unit entering into construction or replacement.

There is no need to use less than the world's standard of refrigeration. The architect, engineer and maintenance man all know Vilter as the leader—the maker of refrigeration systems which are low in installation cost, lowest in upkeep and most efficient in operation.

Your inquiry is solicited by our engineering department; full cooperation is promised. The Vilter Manufacturing Company, 815 Clinton Street, Milwaukee, Wisconsin.





The enviable standing

which Kitchen Maid Units enjoy with the architects of America is only a natural result of a manufacturer's ceaseless aim to keep in step with trends in architectural thought and practice.

Wasmuth-Endicott Co., 1812 Snowden St., Andrews, Ind. If in Canada, address Branch Office, Waterloo, Ontario

"Let the Kitchen Maid KITCHEN MAD STAN BARD UNIT SYSTEMS

KITCHEN PLANNING DESIGNING and ENGINEERING

This covers every phase of the kitchen, from its layout, to its complete equipment, for preparing and serving food. Savings in time and labor of operation assured.

Standardized and special equipment furnished. We recruit from the world's markets. No playing favorites. The need defines the selection.

BRAMHALL' DEANE' CO. 49-53 E. 21 St Street NEW YORK CITY

Does the Shadow of a Price Tag-

Confuse Your Judgmentof Value?

Sometimes price tags are confusing to the buyer of refrigeration because they tend to distort and mislead one's judgment of value.

But the measurement of true value is simple when you forget the price tag figures and look at the accurate yardstick of *real worth*—"cost of ownership."

Cost of ownership immediately fixes value without guesswork. It includes depreciation, *plus* cost of service, *plus* operating expense. It quickly determines the actual value of the equipment. Judge Lipman Electric Refrigeration on this value-revealing basis. Its price is fair. Its depreciation is small. Its cost of service is negligible. Its operating cost is surprisingly low. In short, it has the *lowest cost of ownership*.


Lipman maintains a free consulting service for architects. For the address of the office nearest you, consult Sweet's Catalog, pages C-3576 and C-3577, or write direct to us. The fullest cooperation will be extended to you without cost or obligation.



GENERAL REFRIGERATION CO., BELOIT, WIS.	□ Send Booklet "F-27." □ Send Engineer's Name
Name Fin	rm Name
AddressCi	ity and State

Part Two

and the modern



light-weight Unit Heater.

which has revolutionized space heating practice, is the direct offspring

of

AEROFIN

The Standardized Light-Weight Fan System Heat-Surface)

To make sure that you select the right Unit Heater all you need do is make sure that the Heat-Surface is AERDFIN*

In Unit Heaters offered by these leading Manufacturers the Heat-Surface is AERDEIN

B. F. Sturtevant Company Boston, Mass.

Buffalo Forge Company Buffalo, N. Y.

Ilg Electric Ventilating Company Chicago, Ill.

Clarage Fan Company Kalamazoo, Mich.

American Blower Corporation Detroit, Mich.

Canadian Blower & Forge Co.

Canadian Sirocco Co. Windsor, Ont.

Garden City Fan Company

Chicago, Ill.

Kitchener, Ont.

Sheldon's, Limited Galt, Ont. B. F. Sturtevant Co. of Canada, Ltd.

Galt, Ont.

*Made in 3 Types and more than 60 Standard Encased Unit Sizes, for pressures up to 350 lbs. gauge

Write to any of above for Unit Heater Data or to us for Aerofin information. Ask for Bulletin F-69

HERDFIN LORPORATION

Burnham Building CHICAGO

850 Frelinghuysen Avenue, NEWARK, N. J. 11 West 42nd Street, NEW YORK

Oliver Building PITTSBURGH


Paul Brown Building ST. LOUIS

Land Title Building PHILADELPHIA

United Artists Building DETROIT

AERDFIN is sold only by Manufacturers of nationally advertised Fan Heating Apparatus

186



THE MODINE CABINET HEATER

Replaces Ordinary Radiators and Enclosures

THOSE devoted to the designing of beautiful homes cannot help but have a deep professional interest in Modine Cabinet Heaters Obviously, they enhance room beauty by blending unobtrusively into any scheme of room decoration Better heating . . . more

healthful, more easily controlled . . . is a proven engineering fact that has been demonstrated by six years of field and laboratory service The floor type is illustrated above. The Wall Type Cabinet Heater is also available and is recommended where space saving is a factor.

Our Newest Catalog, in full color, will give you complete facts . . . Your copy is awaiting your request.

Originators of COPPER RADIATION



Manufacturers of MODINE UNIT HEATERS

MODINE MANUFACTURING CO., (Heating Division) 1718 Racine St., RACINE, WIS. Branch Offices in all Large Cities London Office: S. G. LEACH & CO. Ltd., 26-30 Artillery Lane.

What Is INCINERATION? The INCINERATOR Plus THE SERVICE Plus THE COMPANY

The Incinerator

The fire and ash doors, receiving hopper doors and frames, grates and grate rests, general shape of incinerator chamber — every detail of the material and the design of the KERNERATOR is the result of sixteen years of concentrated study, and accumulated incinerator experience.

That is why architects are so often heard to remark, "There is nothing in the field of incineration with which to compare or measure Kernerator quality and efficiency."



See our catalog in Sweet's

KERNER INCINERATOR CO. 715 EAST WATER STREET MILWAUKEE

Selected List of Manufacturers' Publications

FOR THE SERVICE OF ARCHITECTS, ENGINEERS, DECORATORS, AND CONTRACTORS

The publications listed in these columns are the most important of those issued by leading manufacturers identified with the Architectural Forum, 521 Fifth Ave., New York, or the manufacturer direct, in which case kindly mention this publication.

ACOUSTICS

- R. Guastavino Co., 40 Court St., Boston. Akoustolith Plaster. Brochure, 6 pp., 8½ x 11 ins. Important data on a valuable material.
 U. S. Gypsum Co., 205 W. Monroe St., Chicago, III. A Scientific Solution of an Old Architectural Problem. Folder, 6 pp., 8½ x 11 ins. Describes Sabinite Acoustical Plaster.

AIR FILTERS

- Staynew Filter Corporation, Rochester, N. Y. Protectomotor High Efficiency Industrial Air Filters. Booklet, 20 pp., 8½ x 11 ins. Illustrated. Data on valuable detail of
- apparatus. Making the Most of Your Protectomotor. Folder, 6 pp., $3\frac{1}{2} \ge 6\frac{1}{2}$ ins. Illustrated. The Protectomotor Industrial Air Filter. Folder, 6 pp., $4 \ge 9$ ins.
- The Protecto Illustrated.
- Introducing the Model C. P. Pipe Line Filter. Folder, 8 pp., 4×9 ins. Illustrated.

ASPHALT

- Barber Asphalt Company, New York, Philadelphia, Chicago, Pitts-burgh, Kansas City, St. Louis, San Francisco. Specifications for Applying Genasco Asphalt Mastic. Booklet, 16 pp., 8 x 9 ins. Genasco Trinidad Lake Asphalt Mastic. Brochure, 32 pp., 6 x 9 ins.

Specifications for Applying Genasco. Booklet, 16 pp., 8 x 101/2 ins.

BATHROOM FITTINGS

- ATHROOM FITTINGS
 A. P. W. Paper Co., Albany, N. Y.
 Onliwon for Fine Buildings. Folder, 8 pp., 3¼ x 6 ins. Illustrated. Deals with toilet paper fittings of metal and porcelain.
 Architects' File Card, 8½ x 11 ins. Illustrated. Filing card on toilet paper and paper towel cabinets.
 A Towel Built for Its Job. Booklet, 8 pp., 4¼ x 9% ins. Illustrated. Paper Towel System and Cabinets.
 Cabinets and Fixtures. Booklet, 32 pp., 5¼ x 4¾ ins. Illustrated. Catalog and price list of fixtures and cabinets.

BRICK

- American Face Brick Association, 1751 Peoples Life Building, Chicago, Ill.
- Chicago, III.
 Brickwork in Italy. 298 pp., size 7½ x 10½ ins., an attractive and useful volume on the history and use of brick in Italy from ancient to modern times, profusely illustrated with 69 line drawings, 300 half-tones, and 20 colored plates, with a map of modern and XII century Italy. Bound in linen. Price now \$3.00, postpaid (formerly \$6.00). Half Moroeco, \$7.00.
 Industrial Buildings and Housing. Bound Volume, 112 pp., 8½ x 11 ins. Profusely illustrated. Deals with the planning of factories and employes' housing in detail. Suggestions are given for interior arrangements, including restaurants and rest rooms. Price now \$1.00 postpaid (formerly \$2.00).
 Common Brick Mfrs. Assn. of America, 2134 Guarantee Title Bldg., Cleveland.

- Cleveland. Brick; How to Build and Estimate. Brochure, 96 pp., 8½ x 11 ins. Illustrated. Complete data on use of brick. The Heart of the Home. Booklet, 24 pp., 8½ x 11 ins. Illus-trated. Price 25 cents. Deals with construction of fireplaces and chinneys.
- and chimneys. Skintled Brickwork. Brochure, 16 pp., 8½ x 11 ins. Illustrated. Tells how to secure interesting effects with common brick. Building Economy. Monthly magazine, 22 pp., 8½ x 11 ins. Illustrated. \$1 per year, 10 cents a copy. For architects, builders and contractors.
- Hanley Company, Bradford, Pa. General Catalog. 16 pp. 8½ x 11 ins. Illustrated. Bradford Reds. Folder. 8 pp., 3 x 8 ins. Illustrated.

CEMENT

- Carney Company, The, Mankato, Minn. A Remarkable Combination of Quality and Economy. Booklet, 20 pp., 8½ x 11 ins. Illustrated. Important data on valuable material.

- 20 pp., 8½ x 11 ins. Illustrated. Important data on valuable material.
 Kosmos Portland Cement Company, Louisville, Ky.
 Kosmortar for Enduring Masonry. Folder, 6 pp., 3½ x 6½ ins. Data on strength and working qualities of Kosmortar.
 Kosmortar, the Mortar for Cold Weather. Folder, 4 pp., 3½ x 6½ ins. Tells why Kosmortar should be used in cold weather.
 Louisville Cement Co., 315 Guthrie St., Louisville, Ky.
 BRIXMENT for Perfect Mortar. Self-filing handbook, 8½ x 11 ins. 16 pp. Illustrated. Contains complete technical description of BRIXMENT for brick, tile and stone masonry, specifications, data and tests.
 Portland Cement Association, Chicago, Ill.
 Concrete Masonry Construction. Booklet, 48 pp., 8½ x 11 ins. Illustrated.
 Town and Country Houses of Concrete Masonry. Booklet, 20 pp., 8½ x 11 ins. Illustrated.
 Facts About Concrete Building Tile. Brochure, 16 pp., 8½ x 11 ins. Illustrated.

CEMENT-Continued

- The Key to Firesafe Homes. Booklet, 20 pp., 81/2 x 11 ins. Illus-trated.
- Design and Control of Concrete Mixers. Brochure, 32 pp., 8½ x 11 ins. Illustrated. Portland Cement Stucco. Booklet, 64 pp., 8½ x 11 ins. Illus-
- trated.
- Concrete in Architecture. Bound Volume, 60 pp., 8½ x 11 ins. Illustrated. An excellent work, giving views of exteriors and interiors.

CONCRETE BUILDING MATERIALS

Kosmos Portland Cement Company, Louisville, Ky. High Early Strength Concrete, Using Standard Kosmos Portland Cement. Folder, 1 page, 8½ x 11 ins. Complete data on securing high strength concrete in short time.

CONCRETE COLORINGS

- The Master Builders Co., 7016 Euclid Ave., Cleveland. Color Mix, Colored Hardened Concrete Floors (integral). Bro-chure, 16 pp., 8½ x 11 ins. Illustrated. Data on coloring for floors.
- Bychrome. Concrete Surface Hardener in Colors. Folder, 4 pp., 8 x 11 ins. Illustrated. Data on a new treatment.

CONSTRUCTION, FIREPROOF

- CONSTRUCTION, FIREPROOF
 Master Builders Co., Cleveland, Ohio.
 Color Mix. Booklet, 18 pp., 8½ x 11 ins. Illustrated. Valuable data on concrete hardener, waterproofer and dustproofer in permanent colors.
 National Fire Proofing Co., 250 Federal St., Pittsburgh, Pa.
 Standard Fire Proofing Bulletin 171. 8½ x 11 ins., 32 pp. Illustrated. A treatise on fireproof floor construction.
 North Western Expanded Metal Co., 1234 Old Colony Building, Chicago. Ill.
- Jorth Western Expanded Metal Co., 1234 Old Colony Building, Chicago, Ill.
 North Western Expanded Metal Products. Booklet, 8½ x 1034 ins.
 16 pp. Fully illustrated, and describes different products of this company, such as Kno-burn metal lath, 20th Century Corrugated, Plaster-Sava and Longspan lath channels, etc.
 A. I. A. Sample Book. Bound volume, 8½ x 11 ins., contains actual samples of several materials and complete data regard-ing their use.
- ing their use.

CONSTRUCTION, STONE AND TERRA COTTA

- Cowing Pressure Relieving Joint Company, 100 North Wells St., Chicago, Ill.
 Pressure Relieving Joint for Buildings of Stone, Terra Cotta or Marble. Booklet, 16 pp., 8½ x 11 ins. Illustrated. Deals with preventing cracks, spalls and breaks.

DAMPPROOFING

- DAMPPROOFING
 The Master Builders Co., 7016 Euclid Ave., Cleveland. Waterproofing and Dampproofing Specification Manual. Booklet, 18 pp., 8½ x 11 ins. Deals with methods and materials used. Waterproofing and Dampproofing. File. 36 pp. Complete de-scriptions and detailed specifications for materials used in building and concrete.
 Sonneborn Sons, Inc., L., 116 Fifth Ave., New York. Specification Sheet, 8½ x 11 ins. Descriptions and spectfications of compounds for dampproofing interior and exterior surfaces.
 Toch Brothers, New York, Chicago, Los Angeles. Handbook of R. I. W. Protective Products. Booklet, 40 pp., 4½ x 7½ ins.

 - 71/2 in:

 - x 7½ ins.
 The Vortex Mfg. Co., Cleveland, Ohio.
 Par-Lock Specifications "Forms A and B" for dampproofing and plaster key over concrete and masonry surfaces.
 Par-Lock Specification "Form J" for dampproofing the tile wall surfaces that are to be plastered.
 Par-Lock Dampproofing. Specification Forms C, F, I, and J. Sheets 8½ x I ins. Data on gun-applied asphalt dampproofing for floors and walls.

DOORS AND TRIM, METAL

- The American Brass Company, Waterbury, Conn. Anaconda Architectural Bronze Extruded Shapes. Brochure, 180 pp., 8% x 11 ins., illustrating and describing more than 2,000 standard bronze shapes of cornices, jamb casings, mould-Brochure, ings.
- ings, etc. Richards-Wilcox Mfg. Co., Aurora, Ill. Fire-Doors and Hardware. Booklet, 8½ x 11 ins., 64 pp. Illus-trated. Describes entire line of tin-clad and corrugated fire doors, complete with automatic closers, track hangers and all the latest equipment-all approved and labeled by Underwriters' Laboratories. Tureson Steel Company, Nonsectory, Ohio
- Laboratories.
 Truscon Steel Company, Youngstown, Ohio.
 Copper Alloy Steel Doors. Catalog 110. Booklet, 48 pp., 8½ x 11 ins. Illustrated.

DOORS, SOUNDPROOF

Irving Hamlin, Evanston, Ill. The Evanston Soundproof Door. Folder, 8 pp., 8½ x 11 ins. Illustrated. Deals with a valuable type of door.

SELECTED LIST OF MANUFACTURERS' PUBLICATIONS — Continued from page 189

DUMBWAITERS

- Sedgwick Machine Works, 151 West 15th St., New York, N. Y. Catalog and Service Sheets. Standard specifications, plans and prices for various types, etc. 4½ x 8½ ins., 60 pp. Illustrated. Catalog and pamphlets, 8½ x 11 ins. Illustrated. Valuable data on dumbwaiters.
- ELECTRICAL EOUIPMENT
 - Baldor Electric Co., 4358 Duncan Avenue, St. Louis, Mo. Baldor Electric Motors. Booklet, 14 pp., 8 x 10½ ins. Illustrated. Data regarding motors.
- Data regarding motors. General Electric Co., Merchandise Dept., Bridgeport, Conn. Wiring System Specification Data for Apartment Houses and Apartment Hotels. Booklet, 20 pp., 8 x 10 ins. Illustrated. Electrical Specification Data for Architects. Brochure, 36 pp., 8 x 10½ ins. Illustrated. Data regarding G. E. wiring mate-ricide and their use and
- 8 x 10½ ins. Illustrated. Data regarding G. E. wiring materials and their use.
 The House of a Hundred Comforts. Booklet, 40 pp., 8 x 10½ ins. Illustrated. Dwells on importance of adequate wiring.
 Harvey Hubbell, Inc., Bridgeport, Conn. Electrical Specialties. Catalog No. 19. 52 pp., 8½ x 10 ins. Illustrated. $8 \ge 10\frac{1}{2}$ ins. rials and the

- Illustrated.
 Pick-Barth Company, Inc., Albert, 1200 West 35th St., Chicago, and Cooper Square, New York.
 School Cafeterias. Booklet, 6 x 9 ins. Illustrated. The design and equipment of school cafeterias with photographs of instal-lation and plans for standardized outfits.
 Westinghouse Electric & Mfg. Co., East Pittsburgh, Pa.
 Electric Power for Buildings. Brochure, 14 pp., 8½ x 11 ins. Illustrated. A publication important to architects and engi-peers.
- neers

- meers.
 Variable-Voltage Central Systems as Applied to Electric Elevators. Booklet, 12 pp., 8½ x 11 ins. Illustrated. Deals with an important detail of elevator mechanism.
 Modern Electrical Equipment for Buildings. Booklet, 8½ x 11 ins. Illustrated. Lists many useful appliances.
 Electrical Equipment for Heating and Ventilating Systems. Booklet, 24 pp., 8½ x 11 ins. Illustrated. This is "Motor Application Circular 7379."
 Westinghouse Panelboards and Cabinets (Catalog 42-A). Booklet, 32 pp., 8½ x 11 ins. Illustrated. Important data on these details of equipment.
 Beauty; Power; Silence; Westinghouse Fans. (Dealer Catalog 45.) Brochure, 16 pp., 8½ x 11 ins. Illustrated. Valuable information on fans and their uses.
 Electric Range Book for Architects (A. I. A. Standard Classi-

- mation on fans and their uses. Electric Range Book for Architects (A. I. A. Standard Classi-fication 31 G-4). Booklet, 24 pp., 8½ x 11 ins. Illustrated. Cooking apparatus for buildings of various types. Westinghouse Commercial Cooking Equipment (Catalog 280). Booklet, 32 pp., 8½ x 11 ins. Illustrated. Equipment for cook-ing on a large scale. Electric Appliances (Catalog 44-A). 32 pp., 8½ x 11 ins. Deals with accessories for home use.

ELEVATORS

- CLEVATORS
 Otis Elevator Company, 260 Eleventh Ave., New. York, N. Y. Otis Push Button Controlled Elevators. Descriptive leaflets, 8½ x 11 ins. Illustrated. Full details of machines, motors and con-trollers for these types.
 Otis Geared and Gearless Traction. Elevators of All Types. De-scriptive leaflets, 8½ x 11 ins. Illustrated. Full details of machines, motors and controllers for these types.
 Escalators. Booklet, 8½ x 11 ins., 22 pp. Illustrated. Describes use of escalators in subways, department stores, theaters and industrial buildings. Also includes elevators and dock elevators.
 Richards-Wilcox Mfg. Co., Aurora, Ill.
 Elevators. Booklet, 8½ x 11 ins., 24 pp. Illustrated. Describes complete line of "Ideal" elevator door hardware and checking devices, also automatic safety devices.
 Sedgwick Machine Works, 151 West 15th St., New York, N. Y. Catalog and descriptive pamphlets, 4¼ x 8¼ ins., 70 pp. Illus-trated. Descriptive pamphlets, 44 x 8¼ ins., 70 pp. Illus-trated. Descriptive pamphlets, 44 x 8¼ ins., 70 pp. Illus-trated. Descriptive pamphlets, 44 x 8¼ ins., 70 pp. Illus-trated. Descriptive pamphlets, 44 x 8¼ ins., 70 pp. Illus-trated. Descriptive pamphlets, 44 x 8¼ ins., 70 pp. Illus-trated. Descriptive pamphlets, 44 x 8¼ ins., 70 pp. Illus-trated. Descriptive pamphlets, 44 x 8¼ ins., 70 pp. Illus-trated. Descriptive pamphlets, 44 x 8¼ ins., 70 pp. Illus-trated. Descriptive pamphlets, 44 x 8¼ ins., 70 pp. Illus-trated. Descriptive pamphlets, 454 x 84 ins., 70 pp. Illus-trated. Descriptive pamphlets, 454 x 84 ins., 70 pp. Illus-trated. Descriptive pamphlets, 454 x 84 ins., 70 pp. Illus-trated. Descriptive pamphlets, 454 x 84 ins., 70 pp. Illus-trated. Descriptive pamphlets, 454 x 84 ins., 70 pp. Illus-trated. Descriptive pamphlets, 454 x 84 ins., 70 pp. Illus-trated. Descriptive pamphlets, 454 x 84 ins., 70 pp. 100 ins.

ESCALATORS

Otis Elevator Company, 260 Eleventh Ave., New York, N. Y. Escalators. Booklet, 32 pp., 8½ x 11 ins. Illustrated. A valuable work on an important item of equipment.

FIREPLACE CONSTRUCTION

H. W. Covert Company, 243 East 44th Street, New York, N. Y. Covert Fireplace Construction. Booklet, 12 pp., 8½ x 11 ins. Illustrated. Valuable data on an important topic.

FIREPROOFING

- INELFROOFING
 Concrete Engineering Co., Omaha, Neb.
 Handbook of Fireproof Construction. Booklet, 54 pp., 8½ x 11 ins. Valuable work on methods of fireproofing.
 North Western Expanded Metal Co., 407 South Dearborn Street, Chicago, Ill.
 A. I. A. Sample Book. Bound volume, 8½ x 11 ins. Contains actual samples of several materials and complete data regarding their use.

FLOOR HARDENERS (CHEMICAL)

- LOOK HARDENERS (CHEMICAL) Master Builders Co., Cleveland, Ohio. Concrete Floor Treatment. File, 50 pp. Data on securing hard-ened dustproof concrete. Concrete Floor Treatments—Specification Manual. Booklet, 24 pp., 8½ x 11 ins. Illustrated. Valuable work on an important artificient.
- pp., 81/2 subject.

Subject.
Subject.
Subject.
Subject.
Subject.
Subject.
Subject.
Subject.
Subject.
Subject.
Subject.
Subject.
Subject.
Subject.
Subject.
Subject.
Subject.
Subject.
Subject.
Subject.
Subject.
Subject.
Subject.
Subject.
Subject.
Subject.
Subject.
Subject.
Subject.
Subject.
Subject.
Subject.
Subject.
Subject.
Subject.
Subject.
Subject.
Subject.
Subject.
Subject.
Subject.
Subject.
Subject.
Subject.
Subject.
Subject.
Subject.
Subject.
Subject.
Subject.
Subject.
Subject.
Subject.
Subject.
Subject.
Subject.
Subject.
Subject.
Subject.
Subject.
Subject.
Subject.
Subject.
Subject.
Subject.
Subject.
Subject.
Subject.
Subject.
Subject.
Subject.
Subject.
Subject.
Subject.
Subject.
Subject.
Subject.
Subject.
Subject.
Subject.
Subject.
Subject.
Subject.
Subject.
Subject.
Subject.
Subject.
Subject.
Subject.
Subject.
Subject.
Subject.
Subject.
Subject.
Subject.
Subject.
Subject.
Subject.
Subject.
Subject.
Subject.
Subject.
Subject.
Subject.
Subject.
Subject.
Subject.
Subject.
Subject.
Subject.
Subject.
Subject.
Subject.
Subject.
Subject.
Subject.
Subject.
Subject.
Subject.
Subject.
Subject.
Subject.
Subject.
Subject.
Subject.
Subject.
Subject.
Subject.</p

- FLOOR HARDENERS (CHEMICAL)-Continued
- Sonneborn Sons, Inc., L., 116 Fifth Ave., New York, N. Y. Lapidolith, the liquid chemical hardener. Complete sets of specifications for every building type in which concrete floors are used, with descriptions and results of tests.
 Toch Brothers, New York, Chicago, Los Angeles. Handbook of R.I.W. Protective Products. Booklet, 40 pp., 4½ x 716 inc.
- 71/2 ins.

FLOORS-STRUCTURAL

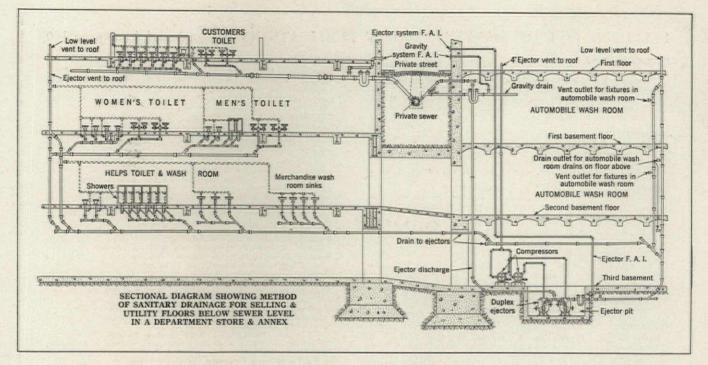
- LOORS-STRUCTURAL
 Truscon Steel Co., Youngstown, Ohio.
 Truscon Floretyle Construction. Booklet, 8½ x 11 ins., 16 pp. Illustrations of actual jobs under construction. Lists of prop-erties and information on proper construction. Proper method of handling and tables of safe loads.
 Structural Gypsum Corporation, Linden, N. J. Gypsteel Pre-cast Fireproof Floors. Booklet, 36 pp., 8½ x 11 ins. Illustrated. Data on flooring.

FLOORING

- Indistrated. Data on nooring.
 PLOORING
 American Blue Stone Co., 101 Park Avenue, New York, N. Y. Non-Slip Floors. Brochure, 12 pp., 8½ x 11 ins. Illustrated.
 Armstrong Cork Co. (Linoleum Division), Lancaster, Pa.
 Armstrong's Linoleum Floors. Catalog, 8½ x 11 ins., 44 pp. Color plates. A technical treatise on linoleum, including table of gauges and weights and specifications for installing linoleum floors. Newly revised, February, 1929.
 Armstrong's Linoleum Pattern Book, 1929. Catalog, 9 x 12 ins., 44 pp. Color plates. Reproduction in color of all patterns of linoleum and cork carpet in the Armstrong line.
 Linoleum Layer's Handbook. 5 x 7 ins., 36 pp. Instructions for linoleum layers and others interested in learning most satis-factory methods of laying and taking care of linoleum.
 Enduring Floors of Good Taste. Booklet, 6 x 9 ins., 48 pp. Illustrated in color. Explains use of linoleum for offices, stores, etc., with reproductions for laying.
 Blabon Company, Geo. W., Nicctown, Philadelphia, Pa.
 Planning the Color Schemes for Your Home. Brochure, illus-trated in color; 36 pp., 7½ x 10½ ins. Gives actual sam-ples of "Battleship Linoleum, or ofk carpet, "Feltex," etc.
 Blabon's Linoleum. Booklet, illustrated in color; 128 pp., 3½ x 8½ ins. Gives patterns of a large number of linoleum.
 Blabon's Linoleum. Booklet, illustrated in color; 128 pp., 3½ x 8½ ins. Gives patterns of a large number of linoleum.
 Blabon's Plain Linoleum and Cork Carpet. Gives quality sam-ples, 3 x 6 ins. of various types of floor coverings.
 Bonded Floors Company, Inc., 1421 Chestnut St., Philadelphia, Pa.
 Andy Guality Sample Folder of Linoleums.
 Blaboh's Plain Linoleum and Cork Carpet. Gives quality sam-ples, 3 x 6 ins. of various types of floor coverings.
- Bonded Floors Company, Inc., 1421 Chestnut St., Philadelphia, Pa. A series of booklets, with full color inserts showing standard colors and designs. Each booklet describes a resilient floor material

- as follows: Battleship Linoleum. Explains the advantages and uses of this durable, economical material. Marble-ized (Cork Composition) Tile. Complete information on cork composition marble-ized tile and many artistic effects obtainable with it. Treadlite (Cork Composition) Tile. Shows a variety of colors and patterns of this adaptable cork composition flooring. Natural Cork Tile. Description and color plates of this super-quiet, resilient floor. Resilient Floors in Schools. Resilient Floors in Stores. Resilient Floors in Hospitals. Resilient Floors in Offices. Resilient Floors in Apartments and Hotels. Booklets, 8 pp., 8½ x 11 ins. Illustrated.
- Specifications for Resilient Floors. Leather bound booklet, 48 pp., 8½ x 11 ins. Illustrated. Practical working specifications for installing battleship linoleum, cork composition tile and cork til
- Carter Bloxonend Flooring Co., Keith & Perry Bldg., Kansas City,
- Missouri. Bloxonend Flooring. Booklet, 3¼ x 6¼, ins., 20 pp. Illustrated. Describes uses and adaptability of Bloxonend Flooring to con-crete, wood or steel construction, and advantages over loose wood blocks.
- wood blocks. File Folder. 93% x 113/4 ins. For use in connection with A. I. A. system of filing. Contains detailed information on Bloxonend Flooring in condensed loose-leaf form for specification writer and drafting room. Literature embodied in folder includes standard Specification Sheet covering the use of Bloxonend in general industrial service and Supplementary Specification Sheet No. 1, which gives detailed description and explanation of an approved method for installing Bloxonend in gymnasiums, armories, drill rooms and similar locations where maximum resiliency is required. is required. resiliency

- armories, drill rooms and similar locations where maximum resiliency is required.
 Cellized Oak Flooring, Memphis, Tenn. Style in Oak Floors. Booklet, 16 pp., 6 x 9 ins. Illustrated.
 Thomas Moulding Floor Co., 165 W. Wacker Drive, Chicago, Ill. Better Floors. Folder, 4 pp., 11½ x 13¼ ins. Illustrated. Floors for office, administration and municipal buildings.
 Better School Floors. Folder, 4 pp., 11½ x 13¼ ins. Illustrated. Floors for office, administrations and uses. Brochure, 16 pp., 11½ x 13¼ ins. Illustrated.
 Characteristics, Specifications and Uses. Brochure, 16 pp., 11½ x 13¼ ins. Illustrated. Pardee Works, 9 East 45th St., New York, N. Y., and 1600 Walnut St., Philadelphia, Pa.
 Pardee Tiles. Bound Volume, 48 pp., 8½ x 11 ins. Illustrated.
 Structural Gypsum Corporation, Linden, N. J.
 Gypsteel Pre-cast Fireproof Floors. Booklet, 36 pp., 8½ x 11 ins. Illustrated. Data on floorings.
 U. S. Gypsum Co., Chicago.
 Pyrobar Floor Tile. Folder, 8½ x 11 ins. Illustrated. Data on building floors of hollow tile and tables on floor loading.
 United States Quarry Tile Co., Parkersburg, W. Va.
 Quarry Tiles for Floors. Booklet, 120 pp., 8½ x 11 ins. Illustrated.



When basements are below sewer level

TRAVITY flow from fixtures to sewer is unnecessary if the installation of a Jennings Sewage Ejector is planned. Lavatories, automobile wash rooms and other facilities can be placed in department store basements below street sewer grade. Automatically controlled, working by low pressure air furnished

sewage and drainage continually at low

operating cost and with a minimum of attention. Simplified in design, it employs no troublesome air valves or air storage tanks. All moving parts operate out of contact with the sewage. Capacity cannot be lowered ... as so often happens in other type ejectors when impellers and other parts become clogged or

by a Nash Hytor Compressor, the Jen- caked with solid matter. The Jennings nings Ejector will handle unscreened retains its original efficiency throughout its entire life.

RETURN LINE AND AIR LINE VACUUM HEATING PUMPS CONDENSATION PUMPS COMPRESSORS AND VACUUM PUMPS FOR AIR AND GASES - STANDARD



Jennings Sewage Ejectors are furnished in standard with capacities ranging from 30 to 1,500 g.p.m Heads up to 50ft. Write for Bulletin 67.

> AND SUCTION CENTRIFUGAL PUMPS HOUSE SER-VICE PUMPS G +> SEWAGE EJECTORS C+> SUMP PUMPS STAT BOX PUMPS MARINE PUMPS



June, 1929

SELECTED LIST OF MANUFACTURERS' PUBLICATIONS - Continued from page 190

FLOORING-Continued

- Art Portfolio of Floor Designs. 9¼ x 12¼ ins. Illustrated in colors. Patterns of quarry tiles for floors.
 U. S. Rubber Co., 1790 Broadway, New York, N. Y. Period Adaptations for Modern Floors. Brochure, 8 x 11 ins., 60 pp. Richly Illustrated. A valuable work on the use of rubber tile for flooring in interiors of different historic styles.

FURNITURE

- American Seating Co., 14 E. Jackson Blvd., Chicago, Ill. Art Ecclesiastical Booklet, 6 x 9 ins., 48 pp. Illustrations of church fitments in carved wood. Theatre Chairs. Booklet, 6 x 9 ins., 48 pp. Illustrations of
- theatre chairs
- Incarte chairs.
 Booklet, U.Y. Y. May, A. P.J., Machanabar and the theorem of the second s

GARAGES

- ARAGES
 Ramp Buildings Corporation, 21 East 40th St., New York, N. Y. Building Garages for Profitable Operation. Booklet, 3½ x 11 ins. 16 pp. Illustrated. Discusses the need for modern mid-city parking garages, and describes the d'Humy Motoramp system of design, on the basis of its superior space economy and features of operating convenience. Gives cost analyses of garages of different sizes, and calculates probable earnings.
 Garage Design Data. Series of informal bulletins issued in loose-leaf form, with monthly supplements.

GLASS CONSTRUCTION

- Adamson Flat Glass Co., Clarksburg, W. Va. Quality and Dependability. Folder, 2 pp., 8½ x 11 ins. Illus-trated. Data in the company's product.
 Libbey-Owens Sheet Class Co., Toledo, Ohio. Flat Glass. Brochure, 12 pp., 5½ x 7½ ins. Illustrated. History of manufacture of flat, clear, sheet glass.

GREENHOUSES

- King Construction Company, North Tonawanda, N. Y.
 King Greenhouses for Home or Estate. Portfolio of half-tone prints, varnishes, 8½ x 10½ ins.
 William H. Lutton Company, 267 Kearney Ave., Jersey City, N. J. Greenhouses of Quality. Booklet, 50 pp., 8½ x 11 ins. Illustrated. Conservatories making use of Lutton Patented Galvanized Steel V-Bar.

HARDWARE

- IARDWARE
 P. & F. Corbin, New Britain, Conn. Early English and Colonial Hardware. Brochure, 8½ x 11 ins. An important illustrated work on this type of hardware. Locks and Builders' Hardware. Bound Volume, 486 pp., 8½ x 11 ins. An exhaustive, splendidly prepared volume.
 Colonial and Early English Hardware. Booklet, 48 pp., 8½ x 11 ins. Illustrated. Data on hardware for houses in these styles.
 Cutler Mail Chute Company, Rochester, N. Y. Cutler Mail Chute Model F. Booklet, 4 x 9¼ ins., 8 pp. Illus-trated.
 McKinney Mir. Co., Pittsburgh, Pa.

- Cutter Mathe Child Fir. Dooklet, Y & 7/4 May, 6 pp. 1980
 Trated.
 McKinney Mig. Co., Pittsburgh, Pa.
 Forged Iron by McKinney. Booklet, 6 x 9 ins. Illustrated. Deals with an excellent line of builders' hardware.
 Forged Lanterns by McKinney. Brochure, 6 x 9 ins. Illustrated. Describes a fine assortment of lanterns for various uses.
 Richards-Wilcox Mig. Co., Aurora, Ill.
 Distinctive Garage Door Hardware. Booklet, 8½ x 11 ins., 66 pp. Illustrated. Complete information accompanied by data and illustrations on different kinds of garage door hardware.
 Distinctive Elevator Door Hardware. Booklet, 90 pp., 10½ x 16 ins. Illustrated.
 Russell & Erwin Mig. Co., New Britain, Conn.
- ussell & Erwin Mfg. Co., New Britain, Conn. Hardware for the Home. Booklet, 24 pp., 3½ x 6 ins. Deals with residence hardware.
- Door Closer Booklet. Brochure, 16 pp., 3½ x 6 ins. Data on a valuable detail.
- Valuable detail. Garage Hardware. Booklet, 12 pp., 3½ x 6 ins. Hardware in-tended for garage use. Famous Homes of New England. Series of folders on old homes and hardware in style of each.

HEATING EQUIPMENT

- American Blower Co., 6004 Russell St., Detroit, Mich. Heating and Ventilating Utilities. A binder containing a large number of valuable publications, each 8½ x 11 ins., on these important subjects.
- Important subjects.
 American Radiator Company, The, 40 West 40th St., N. Y. C.
 Ideal Boilers for Oil Burning. Catalog 5½ x 8½ ins., 36 pp.
 Illustrated in 4 colors. Describing a line of Heating Boilers especially adapted to use with Oil Burners.
 Corto—The Radiator Classic. Brochure, 5½ x 8½ ins., 16 pp.
 Illustrated. A brochure on a space-saving radiator of beauty and high efficiency.

HEATING EQUIPMENT-Continued

- ATING EQUIPMENT—Continued
 Ideal Arcola Radiator Warmth. Brochure, 6¼ x 9½ ins. Illustrated. Describes a central all-on-one-floor heating plant with radiators for small residences, stores, and offices.
 How Shall I Heat My Home? Brochure, 16 pp., 5¼ x 8½ ins. Illustrated. Full data on heating and hot water supply.
 New American Radiator Products. Booklet, 44 pp., 5 x 7¾ ins. Illustrated. Complete line of heating products.
 A New Heating Problem. Brilliantly Solved. Broadside, 4 pp., 10¾ x 15 ins. Illustrated. Data on the IN-AIRID invisible air valve.
- 103/4 3 valve
- Valve. In-Airid, the Invisible Air Valve. Folder, 8 pp., $3\frac{1}{2} \times 6$ ins. Illustrated. Data on a valuable detail of heating. The 999 ARCO Packless Radiator Valve. Folder, 8 pp., $3\frac{1}{2} \times 6$ ins. Illustrated.

- 6 ins. Illustrated.
 James B. Clow & Sons, 534 S. Franklin St., Chicago, Ill.
 Clow Gasteam Vented Heating System. Brochure, 24 pp., 8½ x 11 ins. Illustrated. Deals with a valuable form of heating equipment for using gas.
 C. A. Dunham Company, 450 East Ohio St., Chicago, Ill.
 Dunham Radiator Trap. Bulletin 101, 8 x 11 ins., 12 pp. Illustrated. Explains working of this detail of heating apparatus.
 Dunham Packless Radiator Valves. Bulletin 104, 8 x 11 ins., 8 pp. Illustrated. A valuable brochure on valves.
 Dunham Return Heating System. Bulletin 109, 8 x 11 ins. Illustrated. Covers the use of heating apparatus of this kind.
 Dunham Vacuum Heating System. Bulletin 110, 8 x 11 ins., 12 pp. Illustrated.
 The Dunham Differential Vacuum Heating System. Bulletin 110, 8 x 11 ins., 12 pp.

 - 12 pp. Illustrated. The Dunham Differential Vacuum Heating System. Bulletin 114. Brochure, 12 pp., 8 x 11 ins. Illustrated. Deals with heating for small buildings.

- Brochure, 12 pp., 8 x 11 ins. Illustrated. Deals with heating for small buildings.
 The Dunham Differential Vacuum Heating System. Bulletin 115. Brochure, 12 pp., 8 x 11 ins. Illustrated. Deals with heating for large buildings. **The Fulton Sylphon Company**, Knoxville, Tenn.
 Sylphon Temperature Regulators. Illustrated brochures, 8½ x 11 ins., dealing with general architectural and industrial applications of special instruments.
 Sylphon Heating Specialties. Catalog No. 200, 192 pp., 3½ x 6¾ ins. Important data on heating. **Hoffman Specialty Company, Inc.**, 25 West 45th St., New York, N. Y. Heat Controlled With the Touch of a Finger. Booklet, 46 pp., 5¾ x 8¼ ins. Illustrated.
 How to Lock Out Air, the Heat Thief. Brochure, 48 pp., 5 x 7¼ ins. Illustrated. **Janette Manufacturing Company**, 556 West Monroe Street, Chicago. More Heat from Any Hot Water System on Less Fuel. Folder. 4 pp., 8½ x 11 ins. Illustrated. Deals with use of the "Hydrolator."
 S. T. Johnson Co., Oakland, Calif.
- lator."
 T. Johnson Co., Oakland, Calif.
 Bulletin No. 4A. Brochure, 8 pp., 8½ x 11 ins. Illustrated. Data on different kinds of oil-burning apparatus.
 Bulletin No. 31. Brochure, 8 pp., 8½ x 11 ins. Illustrated. Deals with Johnson Rotary Burner with Full Automatic Control.
 Cewanee Boiler Corporation, Kewanee, Ill.
 Kewanee on the Job. Catalog, 8½ x 11 ins., 80 pp. Illustrated. Showing installations of Kewanee boilers, water heaters, radia-tors, etc.
- tors

- tors. etc.
 Catalog No. 78, 6 x 9 ins. Illustrated. Describes Kewanee Firebox Boilers with specifications and setting plans.
 Catalog No. 79, 6 x 9 ins. Illustrated. Describes Kewanee power boilers and smokeless tubular boilers with specifications.
 May Oil Burner Corp., Baltimore, Md.
 Adventures in Comiort. Booklet, 24 pp., 6 x 9 ins. Illustrated. Non-technical data on oil as fuel.
 Taking the Quest Out of the Question. Brochure, 16 pp., 6 x 9 ins. Illustrated. For home owners interested in oil as fuel.
 McQuay Radiator Corporation, 35 East Wacker Drive, Chicago, Ill.
 McQuay Visible Type Cabinet Heater. Booklet, 4 pp., 8½ x 11 ins. Illustrated. Cabinets and radiators adaptable to decorative schemes. tive schemes.
- McQuay Concealed Radiators. Brochure, 4 pp., 8½ x 11 ins. Illustrated.
- Illustrated.
 McQuay Unit Heater. Booklet, 8 pp., 8½ x 11 ins. Illustrated. Gives specifications and radiator capacities.
 Modine Mfg. Co., Racine, Wisc.
 Modine Copper Radiation. Booklet, 28 pp. 8½ x 11 ins. Illustrated. Deals with industrial, commercial and domestic heat-interval.

- trated. Deals with industrial, commercial and domestic trateging.
 A Few Short Years. Folder. 4 pp. 8½ x 11 ins. Illustrated. Heating for garages.
 Dairy Plant Heating. Folder. 4 pp., 8½ x 11 ins. Illustrated.
 Nash Engineering Company, South Norwalk, Conn.
 No. 37. Devoted to Jennings Hytor Return Line Vacuum Heating Pumps, electrically driven, and supplied in standard sizes up to 300,000 square feet equivalent direct radiation.
 No. 16. Dealing with Jennings Hytor Air Line Heating Pumps, sizes up to 70,000 square feet equivalent direct radiation.
 No. 17. Describing Jennings Hytor Condensation Pumps, sizes up to 70,000 square feet equivalent direct radiation.
 No. 25. Illustrating Jennings Return Line Vacuum Heating Pumps. Size M, for equivalent direct radiation up to 5,000 square feet. No. 25. Pumps. Siz

- square teet. National Radiator Corporation, Johnstown, Pa. Aero Radiators; Beauty and Worth. Catalog 34. Booklet, 6 x 9 ins., 20 pp., describing and illustrating radiators and accessories. Six Great Companies Unite to Form a Great Corporation. Book-let, 28 pp., 8½ x 10½ ins. Illustrated. Valuable data on heat-ing. ing
- Oil Heating Institute, 420 Madison Ave., New York, N. Y. What About the Supply of Oil Fuel? Booklet, 16 pp., 5½ x 8 ins. Illustrated.
- Petroleum Heat & Power Co., 511 Fifth Avenue, New York, N. Y. Heating Homes the Modern Way. Booklet, 8½ x 11¼ ins. Illus-trated. Data on the Petro Burner.

The new building (in foreground) of the Atwater-Kent Company, at Philadelphia, has a "Gold Bonded" Carey Built-up While Top Roof—selected largely because of the complete satisfaction given by the Carey roof on the original Atwater-Kent factory.

The Ballinger Company, Architects, Philadelphia, Pa. The William Steele & Sons Company, Contractors, Philadelphia, Pa.


Announcing Carey GOLD BONDED Roofs

A RCHITECTS know that every Carey Built-up Roof has in it those plus qualities of good workmanship and good materials that bring many extra years of repair-free protection.

And now, another outstanding advantage has been added to every Carey Built-up Roof. Each is GOLD BONDED. Five to twenty year guaranties on Carey Built-up Roofs, applied as Carey specifies. Specification roof bonds issued by the Fidelity & Casualty Company of New York . . . forty-million-dollar surety!

The good name Carey has now even greater significance.

THE PHILIP CAREY COMPANY - Lockland - CINCINNATI, OHIO



Idelity

anty Bond

SELECTED LIST OF MANUFACTURERS' PUBLICATIONS — Continued from page 192

HEATING EQUIPMENT-Continued

- Residence Oil Burning Equipment. Brochure, 6 pp., 8½ x 11 ins. Illustrated. Data regarding Petro Burner in a bulletin ap-proved by Investigating Committee of Architects and Engineers. Petro Mechanical Oil Burner & Air Register. Booklet, 24 pp., 8½ x 11 ins. Illustrated. Data on industrial installations of Petro Burners.

- Petro Burners.
 Present Accepted Practice in Domestic Oil Burners. Folder, 4 pp., 8½ x 11 ins. Illustrated. A reprint from Heating and Ventilating Magazine.
 Sarco Company, Inc., 183 Madison Ave., New York City, N. Y. Steam Heating Specialties. Booklet, 6 pp., 6 x 9 ins. Illustrated. Data on Sarco Packless Supply Valves and Radiator Traps for vacuum and vapor heating systems.
 Equipment Steam Traps and Temperature Regulations. Booklet, 6 pp., 6 x 9 ins. Illustrated. Deals with Sarco Steam Traps for hospital, laundry and kitchen fixtures and the Sarco Self-contained Temperature Regulation for hot water service tanks.
 Spencer Heater Co., Williamsport, Pa.
- contained Temperature Regulation for hot water service tanks.
 Spencer Heater Co., Williamsport, Pa.
 Catalog. Booklet, 20 pp., 6½ x 9 ins. Illustrated. Complete line of magazine feed cast iron sectional and steel tubular heaters. The Fire that Burns Uphill. Brochure, 24 pp., 6½ x 9¼ ins. Illustrated in color. Magazine feed heaters for steam, vapor and hot water heating.
 B. F. Sturtevant Company, Hyde Park, Boston, Mass. Tempervane Heating Units. Catalog 363. Booklet, 44 pp., 8½ x 11 ins. Illustrated. Data on "Heating Every Corner with Maximum Economy."

- Maximum Economy."
 Trane Co., The, La Crosse, Wis.
 Bulletin 14, 16 pp., 8½ x 1056 ins. Covers the complete line of Trane Heating Specialties, including Trane Bellows Traps, and Trane Bellows Packless Valves.
 Bulletin 20. 24 pp., 8½ x 1056 ins. Explains in detail the opera-tion and construction of Trane Condensation. Vacuum, Booster, Circulating, and similar pumps.
 How to Cut Heating Costs. Booklet, 18 pp., 8½ x 11 ins. Illus-trated.
- trated. HOSPITAL EOUIPMENT

- The Leton Leton State Comparent of North Comparent State Comparent North Nort
- The International Nickel Company, 67 Wall St., New York, N. Y. Hospital Applications of Monel Metal. Booklet, 8½ x 11½ ins., 16 pp. Illustrated. Gives types of equipment in which Monel Metal is used, reasons for its adoption, with sources of such

- Metal is used, reasons for its adoption, with sources of such equipment.
 Pick-Barth Company, Inc., Albert, 1200 West 35th St., Chicago, and Cooper Square, New York.
 Some Thoughts Abont Hospital Food Service Equipment. Booklet, 22 pp., 7½ x 9¼ ins. Valuable data on an important subject.
 Wilmot Castle Company, Rochester, N. Y.
 Sterilizer Equipment for Hospitals. Booklet, 76 pp., 8½ x 11 ins. Illustrated. Gives important and complete data on sterilization of utensils and water, information on dressings, etc.
 Sterilizer Specifications. Brochure, 12 pp., 8½ x 11 ins. Fractical specifications for use of architeets and contractors.
 Architects' Data Sheets. Booklet, 16 pp., 8½ x 11 ins. Illustrated. Information on piping, venting, valving and wiring for hospital sterilizer installations.
 Hospital Sterilizing Technique. Five booklets, 8 to 16 pp., 6 x 9 ins. Illustrated. Deals specifically with sterilizing instruments, dressings, utensils, water, and rubber gloves.

HOTEL EQUIPMENT

- Pick-Barth Company, Inc., Albert, 1200 West 35th St., Chicago, and Cooper Square, New York. Some Thoughts on Furnishing a Hotel. Booklet, 7½ x 9 ins. Data on complete outfitting of hotels.
- INCINERATORS

- Home Incinerator Co., Milwaukee, Wis. The Decent Way. Burn it with Gas. Brochure, 30 pp., 5¼ x 7¼ ins., inside. Illustrated. Incinerator sanitation equipment for residence use.
- Home Incinerator Co., Milwaukee, Wis.
 The Decent Way. Burn it with Gas. Brochure, 30 pp., 5¼ x 7¼ ins., inside. Illustrated. Incinerator sanitation equipment for residence use.
 A. I. A. File, 12 pp., 8¼ x 10¼ ins., inside. Suggestions for architect on incineration, showing installation and equipment. Specialized Home Comforts Service Plan Book. 40 pp., 8½ x 11 ins., inside. Illustrated. A complete outline of the many advantages of incineration.
 Blue Star Standards in Home Building. 16 pp., 5½ x 8½ ins., inside. Illustrated. Explaining fully the Blue Star principles, covering heat, incineration, refrigeration, etc.
 Kerner Incinerator Company, 715 E. Water St., Milwaukee, Wis. Incinerators (Chimney-fed). Catalog No. 15 (Architect and Builders' Edition). Size 8½ x 11 ins., 16 pp. Illustrated. Describes principles and design of Kernerator Chimney-fed Incinerator Guyes and gives general information and working data.
 Sanitary Elimination of Household Waste. Booklet, 4 x 9 ins. 16 pp. Illustrated. Gives complete information on the Kernerator for residences.
 Garbage and Waste Disposal for Apartment Buildings. Folder, 8¼ x 11 ins., 16 pp. Illustrated. Secure Sign of Kernerator Chimney-fed Incinerator for apartments and gives general information.

INCINERATORS-Continued

- service is taken care of with the Kernerator. Gives list of hospitals where installed.
- The Kernerator (Chimney-fed) Booklet. Catalog No. 17, 20 pp., 8½ x 11 ins. Illustrated. Data on a valuable detail of equip-ment.

INSULATION

- Isulation Cork & Insulation Co., Pittsburgh, Pa.
 Armstrong Cork & Insulation Co., Pittsburgh, Pa.
 The Insulation of Roofs with Armstrong's Corkboard. Booklet. Illustrated. 7½ x 10½ ins., 32 pp. Discusses means of insulating roofs of manufacturing or commercial structures.
 Insulation of Roofs to Prevent Condensation. Illustrated booklet, 7½ x 10½ ins., 36 pp. Gives full data on valuable line of roof insulation.
 Evaluation.

- of root insulation. Filing Folder for Pipe Covering Data. Made in accordance with A. I. A. rules. The Cork-lined House Makes a Comfortable Home. $5 \ge 7$ ins. 32 pp. Illustrated. Armstrong's Corkboard. Insulation for Walls and Roofs of Build-ings. Booklet, 66 pp., $9\frac{1}{2} \ge 11\frac{3}{4}$ ins. Illustrates and describes use of insulation for structural purposes.

Cabot, Inc., Samuel, Boston, Mass.
Cabot's Insulation for structural purposes.
Cabot's Insulating Quilt. Booklet, 7½ x 10½ ins., 24 pp. Illustrated. Deals with a valuable type of insulation.
Structural Gypsum Corporation, Linden, N. J.
Heat Insulation Value of Gypsteel. Folder, 4 pp., 8½ x 11 ins. Brochure, by Charles L. Norton, of M. I. T.

JOISTS

- Bates Expanded Steel Truss Co., East Chicago, Ind. Catalog No. 4. Booklet, 32 pp., 8½ x 11 ins. Illustrated. Gives details of truss construction with loading tables and specifications.
- Concrete Steel Company, 42 Broadway, New York, N. Y.
 Structural Economies for Concrete Floors and Roofs. Booklet, 32 pp., 8½ x 11 ins. Illustrated.
 Modern Concrete Reinforcement. Brochure, 32 pp., 8½ x 11 ins.
- Illustrated.
- Illustrated.
 Construction Details for Installing Havemeyer Trusses. Data sheets, 8½ x 11 ins. Illustrated.
 Standard Practice for Placing Havemeyer Reinforcement in Col-umns, Beams and Slabs. Data sheets, 8½ x 11 ins. Illustrated.

KITCHEN EQUIPMENT

- CITCHEN EQUIPMENT
 The International Nickel Company, 67 Wall St., New York, N. Y. Hotels, Restaurants and Cafeteria Applications of Monel Metal. Booklet, 8½ x 11 ins., 32 pp. Illustrated. Gives types of equipment in which Monel Metal is used, with service data and sources of equipment.
 Pick-Barth Company, Inc., Albert, 1200 West 35th St., Chicago, and Cooper Square, New York.
 School Cafeteria. Booklet, 6 x 9 ins. Illustrated. The design and equipment of school cafeterias with photographs of in-stallation and plans for standardized outfits.

- stallation and plans for standardized outfits.
 LABORATORY EQUIPMENT
 Alberene Stone Co., 153 West 23rd Street, New York City.
 Booklet, 834 x 111/4 ins., 26 pp. Stone for laboratory equipment, shower partitions, stair treads, etc.
 Duriron Company, Dayton, Ohio.
 Duriron Acid, Alkali and Rust-proof Drain Pipe and Fittings.
 Booklet, 81/2 x 11 ins., 20 pp. Full details regarding a valuable form of piping.

LANTERNS


ANTERNS Todhunter, Arthur, 119 E. 57th St., New York, N. Y. Hand-wrought Lanterns. Booklet. 5½ x 6¼ ins., 20 pp. Illus-trated in black and white. With price list. Lanterns appro-priate for exterior and interior use, designed from old models and meeting the requirements of modern lighting.

LATH, METAL AND REINFORCING

- ATH, METAL AND REINFORCING
 Milwaukee Corrugating Co., Milwaukee
 The Milcor Manual. Booklet, 96 pp., 8½ x 11 ins. Illustrated. Data on metal lath and similar materials.
 Milcor Metal Ceiling Catalog. Booklet, 288 pp., 8½ x 11 ins. Illustrated. Data on metal ceiling and wall construction.
 National Steel Fabric Co., Pittsburgh, Pa.
 Better Walls for Better Homes. Brochure, 16 pp., 7¼ x 11¼ ins. Illustrated. Metal lath, particularly for residences.
 Steeltex for Floors. Booklet, 24 pp., 8½ x 11 ins. Illustrated. Combined reinforcing and form for concrete or gypsum floors and roofs.

- and roofs.
- North
- Combined Femiorcing and form for concrete of gypsum noors and roofs.
 Steeltex Data Sheet No. 1. Folder, 8 pp., 8½ x 11 ins. Illustrated. Steeltex for floors on steel joists with round top chords.
 Steeltex Data Sheet No. 2. Folder, 8 pp., 8½ x 11 ins. Illustrated. Steeltex for floors on steel joists with flat top flanges.
 Steeltex Data Sheet No. 3. Folder, 8 pp., 8½ x 11 ins. Illustrated. Steeltex for floors on steel joists with flat top flanges.
 Steeltex Data Sheet No. 3. Folder, 8 pp., 8½ x 11 ins. Illustrated. Steeltex for folders on wood joists.
 Storth Western Expanded Metal Co., 1234 Old Colony Building, Chicago, Ill.
 North Western Expanded Metal Products. Booklet, 8½ x 10¼ ins., 20 pp. Fully illustrated, and describes different products of this company, such as Kno-burn metal lath, 20th Century Corrugated. Plasta-saver and longspan lath channels, etc.
 Longspan ¾-inch Rib Lath. Folder, 4 pp., 8½ x 11 ins. Illustrated. Deals with a new type of V-Rib expanded metal.
 A. I. A. Sample Book. Bound volume, 8½ x 11 ins. Contains actual samples of several materials and complete data regarding their use.
 Norwest Metal Lath. Folder, 8½ x 11 ins. Illustrated. Data

ing their use. Norwest Metal Lath. Folder, 8½ x 11 ins. Illustrated. Data on Flat Rib Lath. **Truscon Steel Company**, Youngstown, Ohio. Truscon ¼-inch Hy-Rib for Roofs, Floors and Walls. Booklet, 8½ x 11 ins. illustrating Truscon ¼-inch Hy-Rib as used in industrial buildings. Plates of typical construction. Progres-sive steps of construction. Specification and load tables.



Perfect Fitting...Moisture Proof TROUBLE FREE

A RMSTRONG'S Cork Covering meets all the requirements of an ideal insulation for refrigerated drinking water systems.

First, it is perfect fitting—molded in sections to the exact measurements of standard pipe sizes and fittings. Carefully applied according to instructions, there are no air pockets where moisture may condense.

Second, it is moisture-proof. The cork granules of which it is made are naturally resistant to moisture. In addition, Armstrong's Cork Covering is protected by a heavy coating of air and moistureproof asphalt mastic, ironed on at the factory. Third, it is trouble free. Lines properly insulated with Armstrong's Cork Covering can safely be enclosed in walls and pipe chases with the assurance that the insulation will last and continue to function effectively for the life of the building.

The Armstrong engineering service offers to architects and engineers, free of cost, the benefit of years of experience in designing drinking water systems. Write for the book, "Refrigerated Drinking Water." Armstrong Cork & Insulation Company, 900 Concord Street, Lancaster, Pa.; McGill Building, Montreal; 11 Brant Street, Toronto.

Armstrong's Cork Covering

for Cold Lines, Coolers and Tanks

SELECTED LIST OF MANUFACTURERS' PUBLICATIONS - Continued from page 194

LAUNDRY CHUTES

Chapter Company, 217 Cutler Building, Rochester, N. Y. Pfaulder Glass-Lined Steel Laundry Chutes. Booklet, 5½ x 7¾ ins., 16 pp. Illustrated. A beautifully printed brochure de-scribing in detail with architects' specifications THE PFAUD-LER GLASS-LINED STEEL LAUNDRY CHUTES. Contains views of installations and fist of representative examples.

LAUNDRY MACHINERY

- AUNDRY MACHINERY
 American Laundry Machinery Co., Norwood Station, Cincinnati, O. Functions of the Hotel and Hospital Laundry. Brochure, 8 pp., 8½ x 11 ins. Valuable data regarding an important subject.
 Troy Laundry Machinery Co., Inc., 9 Park Place, New York City. Laundry Machinery for Large Institutions. Loose-Leaf booklet, 50 pp., 8½ x 11 ins. Illustrated.
 Laundry Machinery for Small Institutions. Loose-leaf brochure, 50 pp., 8½ x 11 ins. Illustrated.
 Accessory Equipment for Institutional Laundries. Leather bound book, 50 pp., 8½ x 11 ins. Illustrated.
 Dry Cleaning Equipment for Institutional Purposes. Brochure, 50 pp., 8½ x 11 ins. Illustrated.

LIBRARY EQUIPMENT

- Art Metal Construction Co., Jamestown, N. Y. Planning the Library for Protection and Service. Brochure, 52 pp., 8½ x 11 ins. Illustrated. Deals with library fittings of different kinds. birary Bureau Division. Remington Rand, N. Tonawanda, N. Y. Like Stepping into a Story Book. Booklet, 24 pp., 9 x 12 ins. Deals with equipment of Los Angeles Public Library. Lib

LIGHTING EQUIPMENT

- JGHTING EQUIPMENT
 The Frink Co., Inc., 369 Lexington Ave., New York, N. Y. Catalog 415, 8½ × 11 ins., 46 pp. Photographs and scaled crosssections. Specialized bank lighting, screen and partition reflectors, double and single desk reflectors and Polaralite Signs.
 Holophane Company, Inc., 342 Madison Ave., New York, N. Y. The Lighting of Schools; A Guide to Good Practice. Booklet. 24 pp., 8½ x 11 ins. Illustrated.
 Lighting Specifications for Hospitals. Brochure, 30 pp., 8½ x 11 ins. Illustrated.
 Industrial Lighting. Bulletin 448A. Booklet, 24 pp., 8½ x 11 ins. Illustrated.
 Holophane Catalog. Booklet, 48 pp., 8½ x 11 ins. Combination

- Industrated.
 Booklet, 24 pp., 8½ x 11 ins.
 Illustrated.
 Holophane Catalog. Booklet, 48 pp., 8½ x 11 ins. Combination catalog and engineering data book.
 The Lighting of Schools. A Guide to Good Practice. Booklet, 24 pp., 8½ x 11 ins. Illustrated.
 Pass & Seymour, Inc., Syracuse, N. Y.
 Lighting Your Home with Alabox. Folder, 6 pp., 3 x 6 ins.
 Smyser-Royer Co., 1700 Walnut Street, Philadelphia, Pa.
 Catalog "J" on Exterior Lighting Fixtures. Brochure, illustrated, giving data on over 300 designs of standards, lanterns and brackets of bronze or cast iron.
 Todhunter, 119 East 57th 5t., New York. N. Y.
 Lighting Fixtures, Lamps and Candlesticks. 24 pp., 8½ x 11 ins. Illustrated. Fine assortment of lighting accessories.
 Wessinghouse Electric & Manufacturing Co., East Pittsburgh, Pa. Industrial Lighting Equipment. Booklet, 32 pp., 8½ x 11 ins. Illustrated.

Commercial Lighting. Brochure, 24 pp., 8½ x 11 ins. Illustrated. Airport and Floodlighting Equipment. Booklet, 20 pp., 8½ x 11 ins. Illustrated.

LUMBER

National Lumber Mfrs. Assn., Washington, D. C. Use of Lumber on the Farm. Booklet, 38 pp., 8½ x 11 ins. Illustrated.

MAIL CHUTES

Cutler Mail Chute Company, Rochester, N. Y. Cutler Mail Chute Model F. Booklet, 4 x 9¼ ins., 8 pp. Illustrated.

MANTEIS

Arthur Todhunter, 119 E. 57th St., New York, N. Y. Georgian Mantels. New booklet, 24 pp., 534 x 634 ins. A fully illustrated brochure on eighteenth century mantels. Folders give prices of mantels and illustrations and prices of fireplace equipment.

MARBLE

The Georgia Marble Company, Tate, Ga.; New York Office, 1328 Broadway.

- Broadway.
 Why Georgia Marble Is Better. Booklet, 3% x 6 ins. Gives analysis, physical qualities, comparison of absorption with granite, opinions of authorities, etc.
 Convincing Proof. 3% x 6 ins., 8 pp. Classified list of buildings and memorials in which Georgia Marble has been used, with names of Architects and Sculptors.
 Hurt Building, Atlanta; Senior High School and Junior College, Muskegon, Mich. Folders, 4 pp., 8½ x 11 ins. Details.

METALS

- Aluminum Company of America, Pittsburgh.
 Architectural Aluminum. Brochure, 30 pp., 8½ x 11 ins. Illustrated. An excellent booklet on the subject.
 Central Alloy Steel Corporation, Massillon, Ohio.
 Sheet Iron Primer. Booklet, 64 pp., 5½ x 734 ins. Illustrated. The Path to Permanence. Brochure, 52 pp., 8½ x 11 ins. Illustrated. Data on sheet iron.
 The International Nickel Company, 67 Wall St., New York N. Y. Monel Metal Primer. 8 folders, 4 pp., 8½ x 11 ins. Illustrated. Valuable data on use of monel in kitchens, laundries, etc.

MILL WORK-See also Wood

- Curtis Companies Service Bureau, Clinton, Iowa. Architectural Interior and Exterior Woodwork. Standardized Book, 9 x 11½ ins., 240 pp. Illustrated. This is an Architects Edition of the complete catalog of Curtis Woodwork, as de signed by Trowbridge & Ackerman. Contains many color Standardized plates.
 - Better Built Homes. Vols. XV-XVIII, incl. Booklet, 9 x 12 ins., 40 pp. Illustrated. Designs for houses of five to eight rooms, respectively, in several authentic types, by Trowbridge & Ackerman, architects for the Curtis Companies.
- Curtis Details. Booklet, 191/2 x 231/2 ins., 20 pp. Illustrated. Complete details of all items of Curtis woodwork, for the use of architects.
- Curtis Cabinet and Stair Work. Booklet, 48 pp., 734 x 101/2 ins. Illustrated.
- Curtis Windows. Brochure, 73/4 x 101/2 ins. Illustrated.
- Curtis Interior Doors. Booklet, 734 x 101/2 ins. Illustrated. Curtis Entrances and Exterior Doors. Brochure, 734 x 10½ ins. Illustrated.
- Hartmann-Sanders Company, 2155 Elston Ave., Chicago, Ill. Column Catalog, $7\frac{i}{2} \ge 10$ ins., 48 pp. Illustrated. Contains prices on columns 6 to 36 ins. diameter, various designs and illustrations of columns and installations.
- The Pergola Catalog. $7\frac{1}{2} \ge 10$ ins., 64 pp. Illustrated. Contains illustrations of pergola lattices, garden furniture in wood and cement, garden accessories.
- Klein & Co., Inc., Henry, 11 East 37th St., New York, N. Y. Two Driwood Interiors. Folder, 4 pp., 6¼ x 9 ins. Illustrated. Use of moulding for paneling walls.
- New Style in Interior Decoration. Folder, 4 pp., $6\frac{1}{4} \ge 9$ ins. Ilustrated. Deals with interior woodwork. A Illustrated.
- Driwood Period Mouldings in Ornamented Wood. Booklet, 28 pp., 8½ x 11 ins. Illustrated.
- pp., 8½ x 11 ins. Illustrated.
 How Driwood Period Mouldings in Ornamented Wood Set a New Style in Decoration. Folder.
 Roddis Lumber and Veneer Co., Marshfield, Wis.
 Roddis Doors. Brochure, 24 pp., 5¼ x 8½ ins. Illustrated price list of doors for various types of buildings.
 Roddis Doors, Catalog G. Booklet, 184 pp., 8½ x 11 ins. Com-pletely covers the subject of doors for interior use.
 Roddis Doors for Hospitals. Brochure, 16 pp., 8½ x 11 ins. Illustrated work on hospital doors.
 Roddis Doors for Hotels. Brochure, 16 pp., 8½ x 11 ins. Illustrated

- Roddis Doors for Hotels. Brochure, 16 pp., $8\frac{1}{2} \ge 11$ ins. Illustrated work on doors for hotel and apartment buildings.

MORTAR AND CEMENT COLORS

- Clinton Metallic Paint Co., Clinton, N. Y. Clinton Mortar Colors. Folder, 8½ x 11 ins., 4 pp. Illustrated in colors, gives full information concerning Clinton Mortar Colors with specific instructions for using them.
- Something New in Stucco. Folder, $3\frac{1}{2} \ge 6$ ins. An interesting folder on the use of coloring matter for stucco coated walls.

ORNAMENTAL PLASTER

- Jacobson & Co., 241 East 44th St., New York, N. Y. A Book of Old English Designs. Brochure, 47 plates, 12 x 9 ins. Deals with a fine line of decorative plaster work.
 - Architectural and Decorative Ornaments. Cloth bound volume, 184 pp., 9 x 12 ins. 18 plates. Price, \$3.00. A general cata-log of fine plaster ornaments.

Geometrical ceilings. Booklet, 23 plates, 7 x 9 ins. An important work on decorative plaster ceilings.

PAINTS, STAINS, VARNISHES AND WOOD FINISHES


Cabot, Inc., Samuel, Boston, Mass. Cabot's Creosote Stains. Booklet, 4 x 8½ ins., 16 pp. Illustrated.

- Capor s Creosore Stains. Booklet, 4 x 8½ ins., 16 pp. Illustrated. Minwax Company, 11 West 42nd Street, New York, N. Y. Color Card,—Brick and Cement Coating. Folder, 4 pp., 8½ x 11 ins. Illustrated. It describes a waterproof paint for stucco, brick, and concrete.
- National Lead Company, 111 Broadway, New York, N. Y.
 Handy Book on Painting. Book, 5½ x 3¼ ins., 100 pp. Gives directions and formulæ for painting various surfaces of wood, plaster, metals, etc., both interior and exterior.
 Red Lead in Paste Form. Booklet. 6¼ x 3½ ins., 16 pp. Illustrated. Directions and formulæ for painting metals.
- Came Lead. Booklet, 6 x 834 ins., 12 pp. Illustrated. Describes various styles of lead cames.

- Pratt & Lambert, Inc., Buffalo, N. Y. Specification Manual for Paint, Varnishing and Enameling. Book-let, 38 pp., 7½ x 10% ins. Complete specifications for painting, varnishing and enameling interior and exterior wood, plaster, and metal work.
- Sherwin-Williams Company, 601 Canal Rd., Cleveland, Ohio. Painting Concrete and Stucco Surfaces. Bulletin No. 1. 8½ x 11 ins., 8 pp. Illustrated. A complete treatise with complete specifications on the subject of Painting of Concrete and Stucco Surfaces. Color chips of paint shown in bulletin.
- Surfaces. Color chips of paint shown in bulletin.
 Enamel Finish for Interior and Exterior Surfaces. Bulletin No. 2, 8½ x 11 ins., 12 pp. Illustrated. Thorough discussion, including complete specifications for securing the most satisfactory enamel finish on interior and exterior walls and trim.
 Painting and Decorating of Interior Walls. Bulletin No. 3, 8½ x 11 ins., 20 pp. Illustrated. An excellent reference book on Flat Wall Finish, including texture effects, which are taking the country by storm. Every architect should have one on file.

Engineering Achievements and the Perfect School House

In the days of Not so long ago School houses boasted no modern heating plants no brine cooled drinking water systems



Shown above are four Sylphon Regulators installed on storage tanks in the new Roosevelt School at Des Moines, Iowa. Sylphon Temperature Regulation is an important factor in maintaining an even school-room temperature, and in regulating the brine cooled drinking water system.

The Sylphon Bellows



All Sylphon Instruments, whether designed for the control of temperatures or pressures of air, liquids or gases, for the control of brine cooled refrigerating systems, or the maintenance of predetermined room temperatures, have as their motor element, the original and only genuine Sylphon Bellows. This, the most sensitive, flexible and durable expansion element known to science, was originated and patented by The Fulton Sylphon Company.

Specified for Many of the Nation's Finest School Buildings

NTROL

Temperature

MODERN engineering skill has given to America adequate heating plants, efficient ventilation, and brine cooled drinking water systems to keep pace with its thousands of splendid examples of school architecture.

Sylphon Temperature Control has contributed largely to these heating and refrigerating triumphs. In the Nation's great hotels, industrial plants,—office buildings and hospitals too, Sylphon Temperature Regulators are performing, without supervision or repair, a service of highest dependability.

Whether the job be large or small it will pay you to install Sylphon Instruments. You are invited to submit to our engineers (with out obligation) problems involving the use of Slyphon Specialties. Write for Bulletin AT-110 and AT-106



Representatives in all Principal Cities in U. S. A.-European Representatives. Crosby Valve and Engineering Company. Ltd., 41-2 Foley St., London, W. 1. England-Canadian Representatives, Darling Bros., Ltd., 140 Prince St., Montreal, Que., Canada

SELECTED LIST OF MANUFACTURERS' PUBLICATIONS - Continued from page 196

PAINTS, STAINS, VARNISHES and WOOD FINISHES-Continued

Protective Paints for Metal Surfaces. Bulletin No. 4, 8½ x 11 ins., 12 pp. Illustrated. A highly technical subject treated in a simple, understandable manner. ins., 12 a simple

- a simple, understandable manner. Sonneborn Sons, Inc., L., Dept. 4, 116 Fifth Ave., New York. N. Y. Paint Specifications. Booklet, 8½ x 103⁄4 ins., 4 pp. Toch Brothers, New York, Chicago, Los Angeles. Architects' Specification Data. Sheets in loose leaf binder, 8½ x 11 ins., dealing with an important line of materials. U. S. Gutta Percha Paint Co., Providence, R. I. Barreled Sunlight. Booklet, 8½ x 11 ins. Data on "Barreled Sun-light" with specifications for its use. Valentine & Co., 456 Fourth Ave. New York N. Y

- light" with specifications for its use.
 Valentine & Co., 456 Fourth Ave., New York, N. Y.
 How to Use Valepar. Illustrated booklet, 32 pp., 334 x 8 ins.
 Deals with domestic uses for Valspar.
 How, to Keep Your House Young. Illustrated brochure, 24 pp., 7 x 8½ ins.
 A useful work on the upkeep of residences.
 Architectural Four-Hour Varnishes and Enamels. Booklet, 8 pp., 4½ x 6 ins.

PAPER

P. W. Paper Co., Albany, N. Y. Here's a Towel Built for Its Job. Folder, 8 pp., 4 x 9 ins. Deals with "Onliwon" paper towels. A H

PARCEL DELIVERY DEVICES Receivador Sales Company, Grand Rapids, Mich. Architects' Portfolio. Booklet, 12 pp., 8½ x 11 ins. Illustrated. Deals with delivery problems and their solution.

PARTITIONS

- ARTIFICAS
 Circle A. Products Corporation, New Castle, Ind.
 Circle A. Partitions Sectional and Movable. Brochure. Illustrated. 8½ x 11½ ins., 32 pp. Full data regarding an important line of partitions, along with Erection Instructions for partitions of three different types.
- Dahlstrom Metallic Door Company, Jamestown, N. Y. Dahlstrom Standard Steel Partitions. Booklet, 24 pp., 8½ x 11 ins. Illustrated.

- ins. Illustrated.
 Hauserman Company, E. F., Cleveland, Ohio.
 Hollow Steel Standard Partitions. Various folders, 8½ x 11 ins. Illustrated. Give full data on different types of steel partitions, together with details, elevations and specifications.
 Improved Office Partition Company, 25 Grand St., Elmhurst, L. I. Telesco Partition. Catalog, 8½ x 11 ins., 14 pp. Illustrated. Shows typical offices laid out with Telesco partitions, cuts of finished partition units in various woods. Gives specifications and cuts of buildings using Telesco.
 Detailed Instructions for Erecting Telesco Partitions. Booklet, 24 pp., 8½ x 11 ins. Illustrated. Complete instructions, with cuts and drawings, showing how easily Telesco Partition can be erected.
- he erected.
- be erected.
 Richards-Wilcox Mfg. Co., Aurora, Ill.
 Partitions. Booklet, 7 x 10 ins., 32 pp. Illustrated. Describes complete line of track and hangers for all styles of sliding parallel, accordion and flush-door partitions.
 U. S. Gypsum Co., Chicago, Ill.
 Pyrobar Partition and Furring Tile. Booklet, 8½ x 11 ins., 24 pp. Illustrated. Describes use and advantages of hollow tile for inner partitions.
- pp. Illustrated. for inner partitions.

PIPF.

- PIPE
 American Brass Company, Waterbury, Conn.
 Bulletin B-1. Brass Pipe for Water Service. 8½ x 11 ins., 28 pp. Illustrated. Gives schedule of weights and sizes (I.P.S.) of seamless brass and copper pipe, shows typical installations of brass pipe, and gives general discussion of the corrosive effect of water on iron, steel and brass pipe.
 American Rolling Mill Company, Middletown, Ohio.
 How ARMCO Dredging Products Cut Costs. Booklet, 16 pp., 6 x 9 ins. Data on dredging pipe.
 Clow & Sons, James B., 534 S. Franklin St., Chicago, Ill. Catalog A. 4 x 16½ ins., 700 pp. Illustrated. Shows a full line of steam, gas and water works supplies.

- Cohoes Rolling Mill Company, Cohoes, N. Y. Cohoes Pipe Handbook. Booklet, 40 pp., 5 x 7½ ins. Data on wrought iron pipe.
- wrought iron pipe.
 Duriron Company, Dayton, Ohio.
 Duriron Acid, Alkali, Rust-proof Drain Pipe and Fittings. Booklet, 20 pp., 8½ x 11 ins. Illustrated. Important data on a valuable line of pipe.
 National Tube Co., Frick Building, Pittsburgh, Pa.
 "National" Bulletin No. 2. Corrosion of Hot Water Pipe, 8½ x 11 ins., 24 pp. Illustrated. In this bulletin is summed up the most important research dealing with hot water systems. The text matter consists of seven investigations by authorities on this subject.
 "National" Bulletin No. 3. The Protection of Pipe Against In
 - this subject.
 "National" Bulletin No. 3. The Protection of Pipe Against Internal Corrosion, 8½ x 11 ins., 20 pp. Illustrated. Discusses various causes of corrosion, and details are given of the deactivating and deareating systems for eliminating or retarding corrosion in hot water supply lines.
 "National" Bulletin No. 25. "National" Pipe in Large Buildings. 8½ x 11 ins., 88 pp. This bulletin contains 254 illustrations of prominent buildings of all types, containing "National" Pipe, and considerable engineering data of value to architects, engineers, etc.
 - engineers etc
 - Modern Welded Pipe. Book of 88 pp., 8½ x 11 ins., profusely illustrated with halftone and line engravings of the important operations in the manufacture of pipe.

PLASTER

- Best Bros. Keene's Cement Co., Medicine Lodge, Kans. Information Book. Brochure, 24 pp., 5 x 9 ins. Lists grades of plaster manufactured; gives specifications and uses for plaster.

PLASTER-Continued

- Plasterers' Handbook. Booklet, 16 pp., 3½ x 5½ ins. A small manual for use of plasterers.
 - Interior Walls Everlasting. Brochure, 20 pp., 6¼ x 9¼ ins. Illustrated. Describes origin of Keene's Cement and views of buildings in which it is used.

PLUMBING EOUIPMENT

Clow & Sons, James B., 534 S. Franklin St., Chicago, Ill. Catalog M. 91/4 x 12 ins., 184 pp. Illustrated. Snows complete line of plumbing fixtures for Schools, Railroads and Industrial Plants.

- Crane Company, 836 S. Michigan Ave., Chicago, Ill. Flumbing Suggestions for Home Builders. Catalog, 3 x 6 ins., 80 pp. Illustrated.
- Plumbing Suggestions for Industrial Plants. Catalog, 4 x 6½ ins., 34 pp. Illustrated.
 Planning the Small Bathroom. Booklet, 5 x 8 ins. Discusses planning bathrooms of small dimensions.
 John Douglas Co., Cincinnati, Ohio.
 Douglas Plumbing Eixtures Bound volume 200 pp. 8½ x 11 ins.
- ohn Douglas Co., Cincinnan, Onio. Douglas Plumbing Fixtures. Bound volume, 200 pp., 8½ x 11 ins. Illustrated. General catalog. Another Douglas Achievement. Folder, 4 pp., 8½ x 11 ins. Illustrated. Data on new type of stall.

- trated. Data on new type of stall.
 Hospital. Brochure, 60 pp., 8½ x 11 ins. Illustrated. Deals with fixtures for hospitals.
 Duriron Company, Dayton, Ohio.
 Duriron Acid, Alkali and Rust-Proof Drain Pipe and Fittings. Booklet, 8½ x 11 ins., 20 pp. Full details regarding a valuable form of piping.
- Imperial Brass Mfg. Co., 1200 W. Harrison St., Chicago, Ill. Watrous Patent Flush Valves, Duojet Water Closets, Liquid Soap Fixtures. etc. 8½ x 11 ins., 136 pp., loose-leaf catalog, showing roughing-in measurements, etc.
- Maddock's Sons Company, Thomas, Trenton, N. J. Catalog K. Booklet, 150 pp., 8½ x 10% ins. Illustrated. Data on vitreous china plumbing fixtures with brief history of Sani-tary Pottery.
- Speakman Company, Wilmington, Del. Catalog K. Booklet, 150 pp., 8½ x 10% ins. Illustrated. Data on showers and equipment details.
- Trenton Potteries Company, Trenton, N. J. The Blue Book of Plumbing. Bound volume, 182 pp., 8½ x 10½ ins. Illustrated.
- Wolff Co., 2057 W. Fulton St., Chicago, Ill. General Catalog. Bound volume. 8½ x 10½. Illustrated. A fine publication dealing with an excellent line of fixtures. Modern and Ancient Luxury. Brochure. 24 pp. 5 x 734 ins. Il-lustrated. Fixtures for domestic use.

PUMPS

- Kewanee Private Utilities Co., 442 Franklin St., Kewanee, Ill. Bulletin E. 734 x 1034 ins., 32 pp. Illustrated. Catalog. Com-plete descriptions, with all necessary data, on Standard Service Pumps, Indian Brand Pneumatic Tanks, and Complete Water Systems, as installed by Kewanee Private Utilities Co.

- Systems, as installed by Kewanee Frivate Unites co.
 The Trane Co., La Crosse, Wis.
 Trane Small Centrifugal Pumps. Booklet, 334 x 8 ins., 16 pp. Complete data on an important type of pump.
 Weil Pump Co., 215 W. Superior St., Chicago, III.
 Pumps. Booklet, 8½ x 11 ins. Illustrated. Individual bulletins with specifications on sewage ejectors, and bilge, house, condensation, booster and boiler feed pumps.

RADIO EQUIPMENT

- Radio Corporation of America, Woolworth Building, New York City, N. Y.
- C. A. Antenna Distribution System for Multiple Receivers. Booklet, 16 pp., 8½ x 11 ins. Illustrated. Apparatus for apart-ment houses and similar large buildings.
- t. C. A. Centralized Radio Receiving Equipment. Br 8 pp., 9×11 ins. Illustrated. Radio equipment for hospitals, etc. Brochure, for hotels, R.

RAMPS

- Ramp Buildings Corporation, 21 East 40th St., New York, N. Y. Building Garages for Profitable Operation. Booklet, 8½ x 11 ins. 16 pp. Illustrated. Discusses the need for modern mid-city, parking garages, and describes the d'Humy Motoramp system of design, on the basis of its superior space economy and fea-tures of operating convenience. Gives cost analyses of garages of different sizes, and calculates probable earnings.
 - Garage Design Data. Series of informal bulletins issued in loose-leaf form, with monthly supplements.

REFRIGERATION

The Fulton Syphon Company, Knoxville, Tenn. Temperature Control of Refrigeration Systems. Booklet, 8 pp., 8½ x 11 ins. Illustrated. Deals with cold storage, chilling of water, etc.

REINFORCED CONCRETE-See also Construction, Concrete

- North Western Expanded Metal Company, Chicago, Ill. Designing Data. Book, 6 x 9 ins., 96 pp. Illustrated. Covers the use of Econo Expanded Metal for various types of reinforced concrete construction.
 - Longspan 34-inch Rib Lath. Folder, 4 pp., 81/2 x 11 ins. Il trated. Deals with a new type of V-Rib expanded metal.
- Truscon Steel Company, Youngstown, Ohio. Shearing Stresses in Reinforced Concrete Beams. Booklet, 8½ x 11 ins., 12 pp.

lammed up!-slammed down! stood on! Kicked!



Aonstant abuse is the lot of the public toilet seat. Constant expense for replacements is the result-unless you install seats so strong that they simply cannot be smashed.

Whale-bone-ite is such a seat. Though it costs no more than the cheapest composition closet seat made, its unbreakable construction-guaranteed for the life of the building-immediately ends all replacement expense.

Its handsome polished Whalebone-ite surface will last a lifetime. It is easy to clean and noninflammable. Its hinge also is covered with Whale-bone-ite, giving it the same strong polished surface as the seat, and making it non-corrosive.


Its use is spreading to the guest bathrooms of fine hotels. Many new apartment houses are equipping all toilets with it.

Send for free cross-section - see its strength yourself

Figures show that on the average ordinary seats have to be replaced about every three years. If you want to end this needless expense, just as it already has been

ended in more than a million public toilets in modern and remodelled buildings, simply install Whale-bone-ite Seats as fast as other seats wear out. Not only will the replacement expense end, but the toilets will be cleaner as Whalebone-ite is easier to keep clean. Without obligation send for a free Whale-bone-ite cross-section. Simply address Dept. A-4, Seat Division, The Brunswick-Balke-Collender Co., 623 South Wabash Avenue, Chicago.

THE WHALE-BONE-ITE Seat and Hinge form an unbreakable unit. The seat is molded around a laminated core of alternating-grain layers of hardwood, making it proof against warping, cracking and splitting. The die-cast hinge is molded integral with the seat.



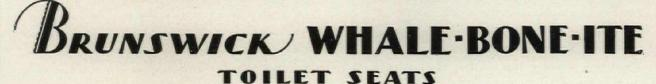
THE BRUNSWICK-BALKE-COLLENDER CO. + Chicago Chicago Cincinnati Cleveland Dallas New York Philadelphia Pittsburgh Richmond Atlanta Birmingham

Boston Buffalo Charlotte

Detroit El Paso Harrisburg Houston Kansas City Los Angeles Denver Des Moines Toronto

Memphis Minneapolis Nashville New Haven New Haven New Orleans Havana San Antonio San Francisco

Seattle St. Louis Tampa Washington Montreal Ottawn



SELECTED LIST OF MANUFACTURERS' PUBLICATIONS — Continued from page 198

ROOFING

- The Barrett Company, 40 Rector St., New York City. Architects' and Engineers' Built-up Roofing Reference Series; Volume IV Roof Drainage System. Brochure, 64 pp., 8½ x 11¼ ins. Gives complete data and specifications for many details many details
- Federal Cement Tile Co., 608 S. Dearborn Street, Chicago.
 Federal Nailing Concrete Roof Slabs. Folder. 4 pp., 8½ x 11 ins. Illustrated.
 - Roof Standards. Booklet. 30 pp., 8½ x 11 ins. Illustrated. Federal Interlocking Tile and Glass Tile. Folder. 4 pp., 8½ x 11
 - ins. ... ederal ins. Illustrated. Federal Long-Spare Roof Slab. Folder. 4 pp., 8½ x 11 ins. Illustrated.

- Inis. Inisiated.
 Federal Long-Spare Roof Slab. Folder. 4 pp., 8½ x 11 ins. Illustrated.
 New Federal Light Six Roof Slab. Folder. 4 pp., 8½ x 11 ins. Illustrated.
 Heinz Roofing Tile Co., 1925 West Third Avenue, Denver, Colo.
 Plymouth-Shingle Tile with Sprocket Hips. Leaflet, 8½ x 11 ins. Illustrated.
 Heinz Roofing Tile Co., 1925 West Third Avenue, Denver, Colo.
 Plymouth-Shingle Tile with Sprocket Hips. Leaflet, 8½ x 11 ins. Illustrated. Shows use of English shingle tile with special hips. Italian Promenade Floor Tile. Folder, 2 pp., 8½ x 11 ins. Illustrated. Floor tiling adapted from that of Davanzati Palace.
 Mission Tile. Leaflet, 8½ x 11 ins. Illustrated. Tile such as are used in Italy and Southern California.
 Georgian Tile. Leaflet, 8½ x 11 ins. Illustrated. Tiling as used in old English and French farmhouses.
 Ludowici-Celadon Company, 104 So. Michigan Ave., Chicago, Ill.
 "Ancient" Tapered Mission Tiles, Leaflet, 8½ x 11 ins., 4 pp. Illustrated. For architects who desire something out of the ordinary this leaflet has been prepared. Describes briefly the "Ancient" Tapered Mission Tiles, hand-made with full corners and designed to be applied with irregular exposures.
 Milwaukee Corrugating Co., Milwaukee.
 Milcor Sheet Metal Handbook. Brookner. 128 pp., 8½ x 11 ins. Illustrated. Deals with rain-carrying equipment, etc.
 Structural Gypsum Corporation, Linden, N. J.
 Relative Effectiveness of Various Types of Roofing Construction in Preventing Condensation of the Under Surface. Folder, 4 pp., 8½ x 11 ins. Illustrated. Information regarding a valuable type of roofing.
 U. S. Gypsum Co., Chicago, Ill.
 Pyrobar Roof Construction. Booklet, 8 x 11 ins., 48 pp. Illustrated. Gives valuable data on the use of tile in roof construction. Sheetrock Pyrofill Roof Construction. Folder, 8½ x 11 ins. Illustrated. Gives valuable data on the use of tile in roof construction.

- trated. Gives valuable data on the struction. Sheetrock Pyrofill Roof Construction. Folder, 8½ x 11 ins. Illus-trated. Covers use of roof surfacing which is poured in place.

SEWAGE DISPOSAL

Kewanee Private Utilities, 442 Franklin St., Kewanee, Ill. Specification Sheets. 734 x 10¼ ins., 40 pp. Illustrated. Detailed drawings and specifications covering water supply and sewage disposal systems.

SCREENS

- CREENS
 American Brass Co., The, Waterbury, Conn.
 Facts for Architects About Screening. Illustrated folder, 9½ x 11¼ ins., giving actual samples of metal screen cloth and data on fly screens and screen doors.
 Athey Company, 6015 West 65th St., Chicago, Ill.
 The Athey Perennial Window Shade. An accordion pleated window shade, made from translucent Herringbone woven Coutil cloth, which raises from the bottom and lowers from the top. It eliminates awnings, affords ventilation, can be dry-cleaned and will wear indefinitely.
 Orange Screen Co., Maplewood, N. J.
 Orsco Aluminum Screens. Booklet, 8 pp., 8 x 11 ins. Illustrated. Data on a valuable line of screens.
 Orsco Screens and Other Products. Brochure, 20 pp., 8 x 11 ins. Illustrated. Door and window screens and other hardware.

SHADE CLOTH AND ROLLERS

Columbia Mills, Inc., 225 Fifth Avenue, New York, N. Y. Window Shade Data Book. Folder, 28 pp., 8½ x 11 ins. Illustrated.

SHELVING-STEEL

David Lupton's Sons Company, Philadelphia, Pa. Lupton Steel Shelving. Catalog E. Illustrated brochure, 40 pp. 85% x 11 ins. Deals with steel cabinets, shelving, racks, doors partitions, etc.

SOUND DEADENER

Cabot, Inc., Samuel, Boston, Mass. Cabot's Deadening Quilt. Brochure, 7½ x 10½ ins., 28 pp. Illus-trated. Gives complete data regarding a well-known protec-tion region to a standard state of the sta tion against sound.

STEEL PRODUCTS FOR BUILDING

- Bethlehem Steel Company, Bethlehem, Pa. Steel Joists and Stanchions. Booklet, 72 pp., 4 x 634 ins. Data for steel for dwellings, apartment houses, etc.
- for steel for dwellings, apartment houses, etc. Steel Frame House Company, Pittsburgh, Pa. (Subsidiary of Mc-Clintic-Marshall Corp.) Steel Framing for Dwellings. Booklet, 16 pp., 8½ x 11 ins. Illustrated.
- trated. Steel Framing for Gasoline Service Stations. Brochure, 8 pp., 8½ x 11 ins. Illustrated. Steel Frame Standard Gasoline Service Stations. Booklet, 8 pp., 8½ x 11 ins. Illustrated. Three standard designs of stations. Wessinghouse Electric & Mfg. Co., East Pittsburgh, Pa. The Arc Welding of Structural Steel. Brochure, 32 pp., 8½ x 11 ins. Illustrated. Deals with an important structural process.

STONE, BUILDING

- STONE, BUILDING
 Indiana Limestone Company, Bedford, Ind.
 Volume 3, Series A.3. Standard Specifications for Cut Indiana Limestone work, 8½ x 11 ins., 56 pp. Containing specifications and supplementary data relating to the best methods of specifying and using this stone for all building purposes.
 Volume 1. Series B. Indiana Limestone Library, 6 x 9 ins., 36 pp. Illustrated. Giving general information regarding Indiana Limestone, its physical characteristics, etc.
 Volume 4. Series B. Bocklet. New Edition, 8½ x 11 ins., 64 pp. Illustrated. Indiana Limestone as used in Banks.
 Volume 5. Series B. Indiana Limestone Library. Portfolio, 11¼ x 8¼ ins. Illustrated. Describes and illustrates the use of stone for small houses with floor plans of each.
 Volume 6. Series B. Indiana Limestone School and College Buildings. 8½ x 11 ins., 48 pp. Illustrated.
 Volume 12. Series B. Distinctive Homes of Indiana Limestone. 8½ x 11 ins., 48 pp. Illustrated.
 Old Gothic Random Ashlar. 8½ x 11 ins., 16 pp. Illustrated.

STORE FRONTS

- Brasco Manufacturing Co., 5025-35 South Wabash Ave., Chicago, III.
 Catalog No. 33. Series 500. All-Metal Construction. Brochure, 20 pp., 8½ x 11 ins. Illustrated. Deals with store fronts of a high class.
 Catalog No. 34. Series 202. Standard construction. Booklet, 16 pp. 8½ x 11 ins. Illustrated, complete data on an important type of building.
 Detail Sheets. Set of seven sheets, 8½ x 11 ins., printed on tracing paper, giving full-sized details and suggestions for store front designs.
 Davis Solid Architectural Bronze Sash. Set of six chests. 8½ x 11

- Tront designs. Davis Solid Architectural Bronze Sash. Set of six sheets, 8½ x 11 ins., printed on tracing paper. Full-sized details and suggestions for designs of special bronze store front construction. **Be Kawneer Company**, Niles, Mich. Store Front Suggestions. Booklet, 96 pp., 6 x 8½ ins. Illus-trated. Shows different types of Kawneer Solid Copper Store Fronts.

- Fronts. Catalog K. 1927 Edition. Booklet, 32 pp., 8½ x 11 ins. Illus-trated. Details of Kawneer Copper Store Fronts. Detail Sheets for Use in Tracing. Full-sized details on sheets 17 x 22 ins. Kawneer Construction in Solid Bronze or Copper. Booklet, 64 pp., 8½ x 11 ins. Illustrated. Complete data on the subject. Modern Bronze Store Front Co., Chicago Heights, Ill. Introducing Extruded Bronze Store Front Construction. Folder, 4 pp., 8½ x 11 ins. Illustrated. Contains full-sized details of metal store fronts. Zouri Drawn Metals Company. Chicago Heights Ill
- Zouri Drawn Metals Company, Chicago Heights, Ill. Zouri Safety Key-Set Store Front Construction. Catalog, 8½ x 10½ ins., 60 pp. Illustrated. Complete information with detailed sheets and installation instructions convenient for architects' files.
- International Store Front Construction. Catalog, 8½ x 10 ins., 70 pp. Illustrated. Complete information with detailed sheets and installation instructions convenient for architects' files. Store Fronts by Zouri. Booklet, 30 pp., 9 x 12 ins. Illustrated.

TELEPHONE SERVICE ARRANGEMENTS

- All Bell Telephone Companies. Apply nearest Business Office, or American Telephone and Telegraph Company, 195 Broadway, New York.
- Planning for Home Telephone Conveniences. Booklet, 52 pp., 8½ x 11 inches. Illustrated. Planning for Telephones in Buildings. Brochure, 74 pp., 8½ x 11 inches. Illustrated.


TERRA COTTA

- National Terra Cotta Society, 19 West 44th St., New York, N. Y. Standard Specifications for the Manufacture, Furnishing and Setting of Terra Cotta. Brochure, 8½ x 11 ins., 12 pp. Com-plete Specification, Glossary of Terms Relating to Terra Cotta and Short Form Specification for incorporating in Architects' Specification
- and Short Form Specification for incorporating in Architects' Specification. Color in Architecture. Revised Edition. Permanently bound vol-ume, 9% x 12% ins., containing a treatise upon the basic prin-ciples of color in architectural design, illustrating early Euro-pean and modern American examples. Excellent illustrations in color
- Present Day Schools. 8½ x 11 ins., 32 pp. Illustrating 42 ex-amples of school architecture with article upon school building design by James O. Betelle, A. I. A. Better Banks. 8½ x 11 ins., 32 pp. Illustrating many banking buildings in terra cotta with an article on its use in bank design by Alfred C. Bossom, Architect.

TILE, HOLLOW

- National Fire Proofing Co., 250 Federal St., Pittsburgh, Pa. Standard Wall Construction Bulletin 174, 8½ x 11 ins., 32 pp. Illustrated. A treatise on the subject of hollow tile wall construction.
- Standard Fireproofing Bulletin 171. 8½ x 11 ins., 32 pp. Illus-trated. A treatise on the subject of hollow tile as used for floors, girder, column and beam covering and similar construction.
- Natco Double Shell Load Bearing Tile Bulletin. 81/2 x 11 ins.,
- Natco Double Shell Load Bearing Tile Bulletin. 8½ x 11 ins., 6 pp. Illustrated. Natco Face Tile for the Up-to-Date. Farm Bulletin. 8½ x 11 ins. Natcoflor Bulletin. 8½ x 11 ins., 6 pp. Illustrated. Natco Header Backer Tile Bulletin. 8½ x 11 ins., 4 pp. Illus-trated trated

Natco Unibacker Tile Bulletin. 81/2 x 11 ins., 4 pp. Illustrated.



"The finest possible development of the nation's capital should have the support of all Americans".- Horace W. Peaslee.

SELECTED LIST OF MANUFACTURERS' PUBLICATIONS — Continued from page 200

TILES

- Hanley Company, Bradford, Pa.
- Hanley Quarry Tile. , Folder. 4 pp., 5 x 8 ins. Illustrated.
- C. Pardee Works, 9 East 45th St., New York, N. Y., and 1600 Walnut St., Philadelphia, Pa. Pardee Tiles. Bound volume, 48 pp., 8½ x 11 ins. Illustrated.
- United States Quarry Tile Co., Parkersburg, W. Va.
- Quarry Tiles for Floors. Booklet, 120 pp., 8½ x 11 ins. Illus-trated. General catalog. Details of patterns and trim for floors. Portfolio of Floor Designs. 91/4 x 121/4 ins. Illustrated in lors. Patterns of quarry tiles for floors. Art

VALVES

- Crane Co., 836 S. Michigan Ave., Chicago, Ill.
- o. 51. General Catalog. Illustrated. Describes the complete line of the Crane Co. No.
- C. A. Dunham Co., 450 East Ohio St., Chicago, Ill. The Dunham Packless Radiator Valve. Brochure, 12 pp., 8 x 11 ins. Illustrated. Data on an important type of valve.

Jenkins Bros., 80 White St., New York, N. Y. The Valve Behind a Good Heating System. Booklet, 4½ x 7¼ ins., 16 pp. Color plates. Description of Jenkins Radiator Valves for steam and hot water, and brass valves used as boiler connections.

Jenkins Valves for Plumbing Service. Booklet, 4½ x 7¼ ins. 16 pp. Illustrated. Description of Jenkins Brass Globe, Angle Check and Gate Valves commonly used in home plumbing, and Iron Body Valves used for larger plumbing installations.

VENETIAN BLINDS

Burlington Venetian Blind Co., Burlington, Vt.

Venetian Blinds. Booklet, 7 x 10 ins., 24 pp. Illustrated. De-scribes the "Burlington" Venetian blinds, method of operation, advantages of installation to obtain perfect control of light in the room.

VENTILATION

American Blower Co., Detroit, Mich.

- American H. S. Fans. Brochure, 28 pp., 81/2 x 11 ins. Data on an important line of blowers.
- Duriron Company, Dayton, Ohio.
- Acid-proof Exhaust Fans. Folder, 8 x 10½ ins., 8 pp. D garding fans for ventilation of laboratory fume hoods Data re-Specification Form for Acid-proof Exhaust Fans. Folder, 8 x 101/2

Staynew Filter Corporation, Rochester, N. Y.

Protectomotor High Efficiency Industrial Air Filters. Booklet, 20 pp., 8½ x II ins. Illustrated. Data on valuable detail of 20 pp., 81/ apparatus.

WATERPROOFING

- Master Builders Company, Cleveland, Ohio.
- Waterproofing and Dampproofing and Allied Products. Sheets in loose index file, 9 x 12 ins. Valuable data on different types of materials for protection against dampness. Waterproofing and Dampproofing File. 36 pp. Complete descrip-tions and detailed specifications for materials used in building
- tions and deta with concrete.

Minwax Company, 11 West 42nd Street, New York, N. Y. Minwax Products. Booklet, 6 pp., 8½ x 11 ins. Illustrated.

- Color Card—Flat Finish. Folder, 4 pp., 8½ x 11 ins. Illustrated. Deals with a penetrative, preservative stain finish, giving stain and a soft, wax effect.
- Sommers & Co., Ltd., 342 Madison Ave., New York, N. Y. "Permatile Liquid Waterproofing" for making concrete and ce-ment mortar permanently impervious to water. Also circulars on floor treatments and cement colors. Complete data and specifications. Sent upon request to architects using business stationery. Circular size, 8½ x 11 ins.
- Sonneborn Sons, Inc., L., 116 Fifth Ave., New York, N. Y. Pamphlet, 334 x 834 ins., 8 pp. Explanation of waterproofing principles. Specifications for waterproofing walls, floors, swim-ming pools and treatment of concrete, stucco and mortar.
- Toch Brothers, New York, Chicago, Los Angeles Architects' Specification Data. Sheets in loose leaf binder, 8½ x 11 ins., dealing with an important line of materials.
- The Vortex Mfg. Co., 1978 West 77th St., Cleveland, Ohio.
- Par-Lock Specification "Form D" for waterproofing surfaces to be finished with Portland cement or tile. Par-Lock Specification "Forms E and G" membrane waterproof-ing of basements, tunnels, swimming pools, tanks to resist hydrostatic pressure.
- Par-Lock Waterproofing. Specification Forms D. E, F and G. Sheets, 8½ x 11 ins. Data on combinations of gun-applied asphalt and cotton or felt membrane, built up to suit requirements.
- Par-Lock Method of Bonding Plaster to Structural Surfaces. Folder, 6 pp., 8½ x 11 ins. Official Bulletin of Approved Prod-ucts-Investigating Committees of Architects and Engineers.

WEATHER STRIPS

Athey Company, 6035 West 65th St., Chicago, Ill. The Only Weatherstrip with a Cloth to Metal Contact. Booklet, 16 pp., 8½ x 11 ins. Illustrated. Data on an important type of weather stripping.

WINDOWS

- The Kawneer Company, Niles, Mich.
 Kawneer Solid Nickel Silver Windows. In casement and weighthung types and in drop-down transom type. Portfolio, 12 pp., 9 x 11½ ins. Illustrated, and with demonstrator.
 David Lupton's Sons Company, Philadelphia, Pa.
 Lupton Pivoted Sash. Catalog 12-A. Booklet, 48 pp., 85% x 11 ins. Illustrates and describes windows suitable for manufacturing buildinge
- buildings.

WINDOWS, CASEMENT

- Crittall Casement Window Co., 10951 Hearn Ave., Detroit, Mich. Catalog No. 22. 9 x 12 ins., 76 pp. Illustrated. Photographs of actual work accompanied by scale details for casements and composite steel windows for banks, office buildings, hospitals and residences.
- Hone & Sons, Henry, 103 Park Ave., New York, N. Y. Catalog, 12¼ x 18½ ins., 30 pp. Illustrated. Full-size details of outward and inward opening casements.

- outward and inward opening casements.
 The Kawneer Company, Niles, Mich.
 Kawneer Solid Nickel Silver Windows. In casement and weighthing types and in drop-down transom type. Portfolio, 12 pp., 9 x 11½ ins. Illustrated, and with demonstrator.
 David Lupton's Sons Company, Philadelphia, Pa.
 Lupton Casement of Copper Steel. Catalog C-217. Booklet, 24 pp., 85 x 11 ins. Illustrated brochure on casements, particularly for residences.

- Tor residences.
 Lupton Heavy Casements. Detail Sheet No. 101, 4 pp., 8½ x 11 ins. Details and specifications only.
 Richards-Wilcox Mfg. Co., Aurora, Ill.
 Casement Window Hardware. Booklet, 24 pp., 8½ x 11 ins. Illustrated. Shows typical installations, detail drawings, construction details, blue-prints if desired. Describes AIR-way Multifold Window Hardware.
- Architectural Details. Booklet, 8½ x 11 ins., 16 pp. Tables of specifications and typical details of different types of construction.
- List of Parts for Assembly. Booklet, 81/2 x 11 ins., 16 pp. Full lists of parts for different units.

WINDOW SCREENS

Orange Screen Company, Maplewood, N. J. New Vogue Aluminum Frame Screens. Booklet, 12 pp., 3½ x 8½ ins. Illustrated.

WINDOW SHADES AND ROLLERS

Columbia Mills, Inc., 225 Fifth Avenue, New York, N. Y.

Window Shade Data Book. Folder, 28 pp., 8½ x 11 ins. Illus-trated.

WINDOWS, STEEL AND BRONZE

- David Lupton's Sons Company, Philadelphia, Pa. A Rain-shed and Ventilator of Glass and Steel. Pamphlet, 4 pp., 85% x 11 ins. Deals with Pond Continuous Sash. Sawtooth Roois, etc.
- How Windows Can Make Better Homes. Booklet, 3% x 7 ins., 12 pp. An attractive and helpful illustrated publication on use of steel casements for domestic buildings.

of steel casements for domestic buildings. **Truscon Steel Company**, Youngstown, Ohio. Drafting Room Standards. Book, 8½ x 11 ins., 120 pages of me-chanical drawings showing drafting room standards, specifica-tions and construction details of Truscon Steel Windows, Steel Lintels, Steel Doors and Mechanical Operators.

- Truscon Solid Steel Doors and Mechanical Operators. Truscon Solid Steel Double-Hung Windows. 24 pp. Booklet, 8½ x 11 ins. Containing illustrations of buildings using this type of window. Designs and drawings of mechanical details. Continuous Steel Windows and Mechanical Operators. Catalog 126. Booklet, 32 pp., 8½ x 11 ins. Illustrated.

WOOD-See also Millwork

- American Walnut Mfrs. Association, 618 So. Michigan Boulevard, Chicago, Ill.
- American Walnut. Booklet, 7 x 9 ins., 46 pp. Illustrated. A very useful and interesting little book on the use of walnut in Fine Furniture with illustrations of pieces by the most notable furniture makers from the time of the Renaissance down to the present.
- American Walnut for Interior Woodwork and Paneling. 7 x 9 ins. Illustrated. Discusses interior woodwork, giving costs, specifications of a specimen room, the different figures in Wal-nut wood, Walnut floors, finishes, comparative tests of physi-cal properties and the advantages of American Walnut for wood-works. work

- Curtis Companies Service Bureau, Clinton, Iowa. Curtis Cabinet and Stair Work. Booklet, 47 pp., 734 x 10½ ins. Illustrated.
- Curtis Windows. Brochure, 7¼ x 10½ ins. Illustrated. Curtis Interior Doors. Booklet, 7¾ x 10½ ins. Illustrated.
- Curtis Entrances and Exterior Doors. Brochure, 73/4 x 101/2 ins. Illustrated.

National Lumber Mfrs. Assn., Washington, D. C. Airplane Hangar Construction. Booklet, 24 pp., 8½ x 11 ins. Use of lumber for hangars.

STROWGER D-A-X

Check These Features of Strowger P-A-X

Absolute Privacy Special Services 24-Hour Service Unfailing Accuracy Instantaneous Connections Low Cost of Operation

These are the requirements of a perfect Interior Telephone System.

MAINTAINS UNDIMINISHING 24-HOUR SERVICE

Day or night—at every moment— Strowger P-A-X stands ready to render its duty as an automatic interior telephone system. No matter what exigency may arise, or what task of interior communication may be imposed, P-A-X responds with uniform accuracy and speed.

Strowger P-A-X is never "off duty". It is automatic—therefore requires no human intermediary to serve it. A simple turn or two of the Strowger dial—and P-A-X carries your message immediately and accurately to the proper person.

The makers of Strowger P-A-X are the originators and foremost manufacturers of automatic telephone systems for both public and private service. Strowger engineers will be glad to submit studies on any project in which telephone equipment is specified Strowger P-A-X Systems are available in any capacity from five lines and upwards.



STROWGER DIAL SYSTEMS INCLUDE: Public Automatic Telephone Systems Private Automatic Telephone Systems—(Strowger P-A-X.) Code Signal Systems Watch man Supervisory Systems Tele-Chec Systems (for theatres) Industrial Fire Alarm Systems Railway Signalling and Communication Equipment. Engineered, Designed, and Manufactured by

Automatic Electric Inc.

Factory and General Offices: 1033 West Van Buren St., Chicago, U. S. A.

Los Angeles Clevel Boston St. Pa

Sales and Service Offices in the Following Cities: Cleveland New York Dallas St. Louis St. Paul Atlants Detroit Philadelphia

Export Distributors: For Australasia—Automatic Telephones, Ltd.; Sydney. For Canada—Independent Sales & Engineering Co., Ltd.; Vancouver. Elsewhere—The Automatic Electric Company, Ltd.; Chicago.



ARCHITECTURAL ENGINEERING AND BUSINESS



Almost!

You can see that this modern apartment house* is rapidly nearing completion. Many a fine building is advanced to this point—even to occupancy—without being completed. Some are *never* completed.

Why? Because the standard of completeness is changing. Modern building practice requires the protection of inhabitants and contents and also demands that a structure protect *itself*. Both requirements call for *calking* to exclude air currents, moisture, cold and dust.

Owner, architect and builder of the building illustrated have agreed to carry it to completion. Windows and door frames, cross and bed joints of copings, and all joints in projecting courses of masonry will be calked with Pecora Calking Compound.

* 530 E. 86th St., New York City Owner, Vincent Astor Architect, Chas. A. Platt Builders, Geo. A. Fuller Co. Calking to be done by the pneumatic proc- ess by the Ev-Air-Tight Calking Co., Philadelphia, Pa., using Pecora Calking Compound.
PECORA PAINT COMPANY, 4th and Venango Sts., Philadelphia Please tell me why a building isn't completed until it is calked. And give me full information on Pecora Calking Compound.
Name Firm Name
Street and No
City and State



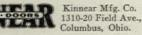
College of Music, Cincinnati, O. Harry Hake, Architect.

They Answer Exacting Requirements

KINNEAR Steel Rolling Doors and Shutters lend themselves to the harmony of architectural design and when not in use are out of sight. Constructed of interlocking steel slats heavily galvanized, they are durable, easily operated and a protection against fire and theft. Engineering Department at your service for consultation.

Branch Offices in Principal Cities





The Authority of Accomplishment

TOCH BROTHERS, during 80 years of exhaustive research and painstaking manufacturing care, have perfected waterproofing and dampproofing compounds that meet every requirement in every type of structure large or small.

The Toch organization stands ready and willing to cooperate with architects and builders to the fullest extent of their ability. For catalogs, prices and complete information address Toch Brothers, 443 Fourth Avenue, New York.



NEW YORK CHICAGO LOS ANGELES LONDON

REM

EMBER IT'S WATERPROOF

division of STANDARD VARNISH WORKS

204

Part Two

Dependability

NO WELDS IN STRESS—one piece of steel—expanded—without rivets, bolts or welds in shear or tension—these are the features responsible for the rapid gain in Bates-Truss Joist popularity.

ece

ives

A simple I-beam section is expanded into a lattice truss web. The expansion increases the depth of the beam the truss materially increases its strength. The points of contact of the lacing and flange members are simply unsheared portions of the original plain web. By this process, all defective beams are automatically eliminated.

Contractors, engineers, builders should all know about the Bates Expanded Steel Truss. We have prepared a book giving complete information. A copy will be mailed to you upon request.



Sales, Engineering and Executive Offices


5.10

CHICAGO, IN

The expanded section is covered by basic commodity and process patents, owned, controlled and operated under exclusively by this company.

PANTAGES THEATRE, Fresno, Cal. B. Marcus Priteca, Archt. Earl B. Newcomb, Eng. 205

ARCHITECTURAL ENGINEERING AND BUSINESS



SPEED

Up go the floors . . . Havemeyer Trusses laid without scaffolding . . . spaced and secured by common labor in an astonishingly few moments ... and concrete poured without forms! This speed and ease of handling result in a finished concrete slab floor laid for an average cost of about two-thirds that of older, more cumbersome methods. And speed means saving of time almost as important as saving of money. ~

Because of the demand for comprehensive data on the various uses of Havemever Trusses, Concrete Steel Company has produced a complete folio of 32 pages and 3 data sheets giving the most recent information. In requesting this book "Structural Economies for Concrete Floors and Roofs," please address Executive Offices.

HAVEMEYER TRUSS

oncrete



42 Broadway New York



DISTRICT OFFICES: Birmingham, Boston, Chicago, Detroit, Milwaukee, Minneapolis, Philadelphia, Pittsburgh, St. Paul, Syracuse, Washington.

THE ARCHITECTURAL FORUM

For All Light Occupancy Structures

BRANCHES Boston Chicago Dallas Detroit Jacksonville Kansas City Los Angeles Export Dept .-- Canton, Ohio

Minneapolts New York **Philadelphia** Pittsburgh Roanoke Sin Francisco St. Louis

DEQUATE strength, yet light A enough to effect appreciated savings in the superstructure and footings.

Adequate information for the architectural draftsman for detailing any structural detail.

Adequate production facilities to meet your building schedule.

Adequate interest in you and your future business to see that your joist jobs move smoothly and with a minimum amount of your time.

THE BERGER MFG. CO. CANTON, OHIO


METAL LUMBER AND BAR JOISTS. METAL LATH AND PLASTER-ING COMMODITIES.

BERLOY STEEL JOISTS



Homes with Steel Frame skyscraper construction





Part Two

Why shouldn't steel be best for building homes, too? It provides the strongest and most rigid framework known in the building industry. Steel means permanent construction —a framework that is both fireproof and windproof, and will never warp or shrink to cause settling or plaster cracks.

And with Steel Framing you are not limited in architectural design in any way. Specifications are taken direct from the original architect's plans—no special provisions need be made. The complete framework arrives at the building site cut to fit and ready for quick and easy erection with ordinary tools by home-building workmen.


Steel Framing provides modern homes—better homes, of increased value—by bringing to home building all the advantages of skyscraper construction at a cost comparable to that of ordinary construction.

Write for descriptive booklet "Steel Framing for Dwellings."

STEEL FRAME HOUSE CO., OLIVER BLDG., PITTSBURGH, PA.



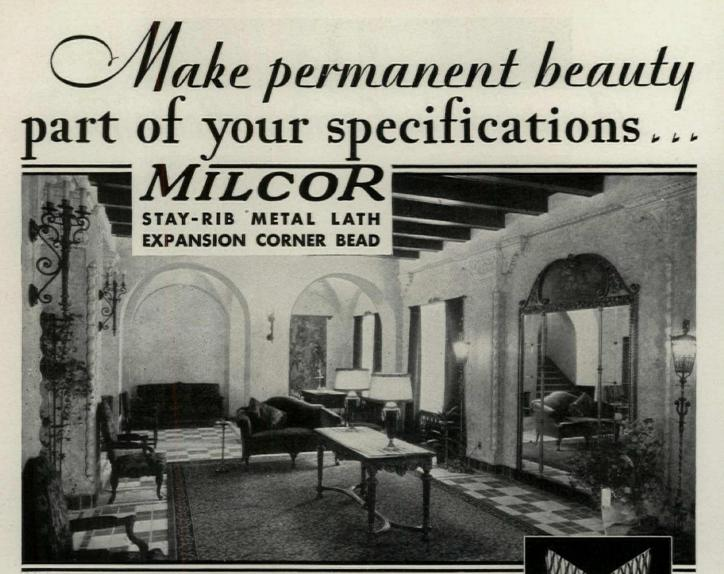




THE PALMOLIVE BUILDING—CHICAGO Holabird & Root, Architects The Lundoff-Bicknell Company, General Contractors




Subsidiary of United States Steel Corporation



THE many structural advantages of *Milcor* Products achieve permanent beauty in home construction. In its design *Milcor* Stay-Rib Metal Lath is unique in its unusual rigidity and strength. It provides fire safeness and assures maximum protection against cracking. The expanded metal wings which distinguish *Milcor* Expansion Corner Bead and Casing from all other similar products, allows the keying of the plaster right to the actual corner—eliminating the danger of the plaster checking off or cracking...Complete details and recommended specifications are contained in the "*Milcor* Manual". We will gladly send you a copy for your file.

210

MILWAUKEE CORRUGATING COMPANY 1405 Burnham Street, Milwaukee, Wisconsin Branches: Chicago, III., Kansas City, Mo., La Crosse, Wis. Sales Offices: Boston, Mass., Detroit, Mich., Atlanta, Ga. Little Rock, Ark., Minneapolis, Minn. Eastern Plant: The Eller Manufacturing Co., Canton, Ohio. Specimentions for every nome, large or small, should include these three Milcor products . . Expansion Corner Bead for arches and corners . . Stay-Rib Metal Lath for better plastering . . and Expansion Metal Casing for windows and doors. Write for more information.



EXPANSION CORNER BEAD

Part Two



EXPANSION METAL CASING

MILCOR PRODUCTS FOR FINER CONSTRUCTION

New York Central Railroad Company Central Passenger Station

In BUFFALO

Rand Building Marine Trust Company



These four structures, like many other Buffalo buildings, have Bethlehem Wide-Flange Structural Shapes—generally known as Bethlehem Sections — in their steel framework.

The light weight of Bethlehem Sections and their economy in cost of fabrication and erection have led to their extensive adoption by architects, engineers and contractors.

Thousands of structures, the world over, have Bethlehem Sections in their steel framework.



211

BETHLEHEM STEEL COMPANY General Offices: Bethlehem, Pa.

District Offices: New York, Boston, Philadelphia, Baltimore, Washington, Atlanta, Pittsburgh, Buffalo, Cleveland, Detroit, Cincinnati, Chicago, St. Louis, Seattle, San Francisco, Los Angeles, Portland, Honolulu.


Bethlehem Steel Export Corporation, New York Sole Exporter of our Commercial Products

Above : Victor and Company Building

Right: Curtiss Aeroplane and Motor Company Plant



BETHLEHEM Wide flange STRUCTURAL SHAPES



Where Clinton Lath is More than Lath

In the Charity Hospital in Cleveland, O., Clinton Wire Lath was used to serve as re-enforcement as well as lath in constructing the two-inch non-bearing partitions.

The door frames were set instead of bucks and grounds. A single layer of lath was erected on the centre line of the partitions. Then the plaster applied first on one side and then on the other. Clinton Wire Lath is made of finely tempered wire woven with a close, even mesh. A double key, both vertical and horizontal, is provided irrespective of the direction of the stroke used in plastering. It may be had black painted, made of galvanized wire or hot dipped galvanized after the fabric is woven.

Progressive builders have found many uses for Clinton Wire Lath other than lath. It stands up. They can trust it.

Let us send you complete information.

WICKWIRE SPENCER STEEL COMPANY 41 East 42nd Street, New York, N. Y.

Worcester Buffalo Cleveland Chicago

CKWIRE SPENCER

Los Angeles Seattle Portland Atlanta San Francisco Architect-The George S. Rider Co.

Contractor-The Lundoof-Bickwell Co. Plasterer-The Lennox Halderman Co.

LINTON WIRE LATH

THE CUTLER MAIL CHUTE

In its perfected form is the outcome of long experience, and is designed to meet the requirements of public use under Postoffice Regulation. It is simple and substantial in design and construction, durable in finish, and has an Architectural quality which is appreciated and much commended by Architects.

> Full information, details, and specifications on request.

THE CUTLER MAIL CHUTE CO. GENERAL OFFICES AND FACTORY ROCHESTER, N.Y.



There is no substitute for

"Genuine" Wrought Iron pipe making, as practiced by Cohoes, is a fine art.

Each process—from the meticulous care employed in hand puddling to the hydrostatic pressure testing of every length of pipe—is done with one aim in view:—to make pipe of such superlative quality as to defy substitution.

> Send for our hand book "Pipe Facts" for complete information regarding uses and sizes.

Old Fashioned Hand Puddled Genuine Wrought Iron Pipe COHOES ROLLING MILL CO. COHOES, NEW YORK

BRANCH OFFICES: NEW YORK-CHICAGO-LOS ANGELES-SEATTLE-PORTLAND-BOSTON CLEVELAND - DETROIT - NORFOLK - MINNEAPOLIS

Part Two



When You Are In Chicago (We will be delighted to have you call at our)

new offices

75 East Wacker Drive MATHER TOWER BUILDING


THE ARCHITECTURAL FORUM is pleased to announce that its mid-western staff is now located in new offices in the Mather Tower Building, 75 East Wacker Drive, Chicago, Ill. Together with the staffs of the other fifteen publications which make up NATIONAL TRADE JOURNALS, INC., they are now occupying the entire sixth floor of this beautiful new structure. With all modern facilities now available to make for prompt and efficient service, the members of THE ARCHITECTURAL FORUM staff extend a cordial invitation to all their friends to call.

If visitors wish to make our offices their business headquarters while in Chicago, they will be furnished a private office for conferences and with stenographic, telegraphic and mail service to suit their requirements. Delivery of telegrams and mail will receive most careful attention.

As now organized, there are four groups, and a nucleus for a fifth, making up NATIONAL TRADE JOURNALS, INC., each group having their respective staff in these offices. These groups are: National Building Publications; National Food Products Publications; National Diesel Publications; National Sports Publications; and a National Textile Publication. Specialty Salesman Magazine is also a property of NATIONAL TRADE JOURNALS, INC.

The magazines of NATIONAL BUILDING PUBLICATIONS are: THE ARCHITECTURAL FORUM, BUILDING AGE, HOME BUILDERS' CATALOG, GOOD FURNITURE MAGAZINE, THE HEATING & VENTILATING MAGAZINE.

Mather Tower Building is conveniently located for business visitors to Chicago. THE ARCHITECTURAL FORUM staff will welcome the opportunity to serve you when you are in Chicago.




What About the Core?

To be good and sound, for long keeping, an apple must have a healthy core. The buildings of tomorrow demand this same qualification — and the metal lath you specify for wall, ceiling and concrete floor construction must be of the highest grade. Kalman offers you an unusually high-quality line of metal lath to choose from. Specifying any one of them will give you the permanency that is demanded in improved, fire-safe construction.



3/8" Rib Kalmanlath



Troff Kalmanlath



KALMAN STEEL COMPANY



Detroit Houston Columbus

Milwaukee Kansas City Newark Dayton


MODERN. BUILDING Minneapolis

New York (Export Office—New York) Pittsburgh

New Haven Niles

St. Paul Syracuse Youngstown Washington, D. C.

Part Two



ONE OF AMERICA'S MOST BEAUTIFUL TOWERS

In the case of the American Insurance Union, beauty is more than skin deep. It is equipped with stair hall doors of United Metal construction, permanent, fire-safe, thoroughly in keeping with a structure of this character.

As the world's largest exclusive producer of Hollow Metal Interior Trim, we offer the Architect a decidedly valuable service on this type of construction. Write us.

THE UNITED METAL PRODUCTS CO.

CANTON, OHIO


Sales and Service

OFFICES IN ALL PRINCIPAL CITIES

WEIL TYPE "EM" MULTI-STAGE PUMP

Opposed suction eliminates end thrust. Ball bearing-greater efficiency-lower maintenance cost. Write for Bulletin E-1900.

(Few Agencies Still Open)





Heating and Ventilating Units

You can specify PeerVent Units with complete confidence. They are positively silent in operation, highly efficient, and dependable. Peerless Units built eighteen years ago are still giving perfect satisfaction. The latest PeerVent is improved throughout—better radiator, better motor, better fans, and better controls. Catalogue F-4.

Peerless Unit Ventilation Co., Inc. Pioneers in Unit Ventilation Bridgeport, Connecticut Selling Agents in Principal Cities from Coast to Coast



HIGH IN HEAT TRANSFER

WALK into the boiler room of any big building where Fitzgibbons steel boilers are giving, day and night, year 'round fuel saving service.

Look in the combustion chamber—an even spread of intense glowing heat. The temperature is at the maximum in that fiery vault. Now walk to the other end of the Fitzgibbons Boiler—lay your hand on the rear flue door—you can rest it there. Open the flue doors. Still no great heat. What more simple and convincing eviFitzgibbons Steel Boilers are of distinctive design to secure maximum heat trans-

The heat has been absorbed by the water.

fer. Of multiple fire tube single flue pass design they are quick steaming. They have repeatedly demonstrated fuel savings of 20% to 40%. Their maintenance cost is nil.

Available in any size from 300 sq. ft. to 36,000 sq. ft. steam rating, they come to the job complete, tight, set-up, ready for service. Minimum installation costs and maximum fuel economy make Fitzgib-

dence of the high heat transfer of Fitzgibbons Steel Boilers?

FITZGIBBONS BOILER COMPANY 570 SEVENTH AVENUE, NEW YORK CITY Works: Oswego, N. Y. bons Boilers the first choice of both architect and engineer.

BRANCHES AND REPRESENTATIVES Baltimore Boston

June, 1929

Bridgeport Buffalo Detroit Louisville Pittsburgh Pittsfield ES FITZGIBBONS BRANCHES AND REPRESENTATIVES Philadelphia Reading Richmond Rochester San Antonio Syracuse Winston-Salem

concrete Rib

THE MERCHANDISE



Note the clean-cut, good-looking joists when Meyer Steelforms are used. Meyter Steelforms are installed and removed by a trained organization. A nominal rental charge based on continued re-use of the starty steel forms covers installation and removal.



Colossus of Market

Already Chicago's river front presents a spectacle that is typical of this city's giant advance in commerce and industry. And now comes the "colossus of market places"— the Merchandise Mart—shortly to dominate its skyline.

When completed, the Merchandise Mart will be the largest building in the world. Significant, therefore, is the fact that the floors in this huge structure are of concrete rib floor construction. And that approximately 50 acres of floor area having open and suspended ceilings will be constructed with Meyer Steelforms!

Here is tribute indeed to the economy and dependability of Meyer Steelforms and service. Meyer Steelforms are installed by an organization especially trained to render the greatest possible co-operation to archi-

THE ORIGINAL REMOVABLE STEEL FORMS

THE ARCHITECTURAL FORUM



Places . .

tect and contractor. A nominal rental charge based on continued re-use of the sturdy steel forms covers installation and removal.

You are invited to ask a representative to call and show you how Meyer Steelforms will help you to realize a construction that does full justice to your plans.

CONCRETE ENGINEERING COMPANY General Offices: Omaha, Nebraska Sales Offices and Warehouses:

Chicago Detroit Milwaukee Minneapolis Des Moines Kansas City St. Louis Dallas Houston San Antonio Oklahoma City Los Angeles Pittsburgh San Francisco MERCHANDISE MART, CHICAGO Architects: Graham, Anderson, Probst & White, Chicago Contractors: John Griffiths & Son Co., Chicago



FOR CONCRETE RIB FLOOR CONSTRUCTION

ARCHITECTURAL ENGINEERING AND BUSINESS

Part Two

GAUGE BOARDS

American Gauge Board in Rice Hotel, Houston, Texas

American Gauges, Recording Gauges, Dial Thermometers, Recording Thermometers and Clocks are furnished in the same case for uniformity of appearance, either for wall or flush mounting. They make ideal gauge board installations.

Write for the following Catalogs:


Gauge Catalog	.A-8
Recording Gauge Catalog	
Gauge Tester Catalog	
Relief and Pop Valve Catalog	
Thermometer Catalog	
Dial Thermometer Catalog	
Recording Thermometer Catalog	
Temperature Controller Catalog	



Subsidiary of Manning, Maxwell and Moore, 100 East 42nd Street, New York City

HANCOCK CO. INC.

CONSOLIDATED ASHCROFT



Cold rooms in Winter and hot rooms in Summer are a thing of the past in buildings insulated with Mineral Wool.

Placed in the walls, floors and rafters of a building, Mineral Wool acts as a protective shield which repels heat, cold and sound.


It is a real economy—saving enough in Winter fuel within a short period to cover installation cost—adds untold comfort and increased resale value to a building.

Mineral Wool is a sanitary, indestructible, entirely mineral material, easy to apply and inexpensive. Write for free sample and illustrated booklet.

U. S. MINERAL WOOL CO. 280 Madison Avenue, New York

Western Connection:

COLUMBIA MINERAL WOOL CO. South Milwaukee, Wis.



AUTOMATIC SELF-LOCKING DELIVERY RECEPTACLE

Installed in door or outside wall, apartment or residence. After a delivery is made, outside door automatically locks and remains so until delivery is removed through inside door. After delivery is removed inside door automatically locks and outside door is unlocked for next delivery. On market 13 years. In many finest residences and apartment buildings in United States. Permanently lasting as the building itself. Highly refined, in accordance with every architectural and building standard: yet not expensive. Architect's portfolio explains in complete detail, with interesting drawings of installation and usages. Write for copy now. Or see Sweet's catalog.



Foresight in Industrial Building Shown by Architectural Engineers has been responsible for New Production Economies



RCHITECTURAL Engineers have given detailed study to manufacturers' handling problems and have been of invaluable assistance in effecting production economies by including Standard Conveyor Systems in building plans.

In one industry nine men performed the same amount of work in one-third the time formerly required by twenty-two men after Standard Conveyors had been included in the building plans. In other industries similar results were obtained due to the foresight of Architectural Engineers in planning new buildings or redesigning old ones.

Because of comprehensive experience in designing conveying systems for every type of handling, our Conveyor Counselors can be of valuable assistance to Architectural Engineers. This cooperation on the part of our Conveyor Counselors is being taken advantage of and is available at any time.




NORTH ST. PAUL, MINNESOTA

Baltimore Office, 2125 Lyndhurst Avenue Boston Office, 755 Boylston Street Buffalo Office, 908 Ellicott Square Chicago, Ill., 549 West Washington Street Cincinnati Office, 609 American Bldg. Cleveland Office, 5005 Euclid Avenue Dallas Office, 6313 Oram Street Detroit Office, 420 U. S. Mortgage Bldg. Kansas City Office, 215 Manufacturers Exchange Bldg. Los Angeles Office, 335 South San Pedro Street New Orleans Office, 1003 Magazine Street New York City Office, 420 Lexington Avenue San Francisco Office, 4401 San Bruno Avenue Seattle Office, 321 Lumber Exchange Bldg.

ARCHITECTURAL ENGINEERING AND BUSINESS

Part Two



Sterling Lifelong Blackboard So Dependable It Needs No Alternate

Sterling Lifelong Blackboard has proved its superiority in actual service in thousands of schools and colleges everywhere. You can specify it for *any* school room installation where quality is of importance.

A permanent investment, you can be certain of its performance, for it is warp and buckle proof, strictly fireproof, — with a body that seasons and improves with age. And its jet black writing surface takes a clearer, cleaner chalk mark—erases easily, and is easier to write upon.

When you specify "Sterling" you may be sure you have specified complete and lasting blackboard satisfaction.


Our pledge of satisfaction stands behind this finer product. Each foot that leaves our factories must perform to uphold our 46 year old reputation. Sterling Lifelong Blackboard with its many outstanding features is a product that every architect should know.

Free to Architects A. I. A. File No. 35-b-12

Prepared for you by an Architect -ready for your files—15 pages of plans, elevations, and detailed specifications for installation of *anyblackboard*. Write for free copy and sample. Address Dept.ZS6.

Weber Costello Co.

CHICAGO HEIGHTS, ILLINOIS Makers of Sterling Lifelong Blackboard Old Reliable Hyloplate Globes · Maps · Erasers · Crayon



ATLANTIC CITY **CONVENTION HALL** Atlantic City, N.J. Architects & Engineers: Lockwood Greene Co., Inc. Boston General Contractors: M. B. Markland Company Atlantic City

Erected under direction of the Department of Streets and Public Improvements. -

Dens-tect applied on interior of exterior walls above grade (149,000 sq. ft.); Par-Lock on all concrete surfaces plastered direct (90,000 sq. ft.);

THE ARCHITECTURAL FORUM



Wall Treatment and Key That Supplants Furring (Developed by the Par-Lock People)

TLANTIC CITY'S splendid new A auditorium, fronting on the wind-swept ocean, has an interior wall protection in keeping with its drastic needs and its structural perfection. On ceilings the long tested Par-Lock plaster key is used and the new wall treatment developed by the Par-Lock People is used on the interior of the exterior walls.

This is Dens-tect - a new gun applied wall treatment that offers an impervious coating of tangible thickness. It fills every joint in the masonry and can be built out to afford lasting resistance to moisture.


The Dens-tect system comprises

a gun applied priming coat of asphalt, followed by a coating of asphalt and a finely graded aggregate thoroughly mixed at the nozzle, building itself into a dense, protective coating of substantial thickness.

Dens-tect may be specified with complete assurance as a wall treatment and plaster base for the interior of exterior walls, and for light waterproofing in exterior applications below the grade line.

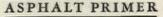
For complete information and quotation, get in touch with the nearest Par-Lock Applier-assuring expert, interested and responsible application of

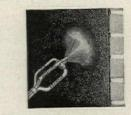




MASONRY WALL





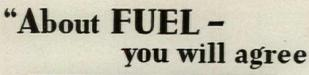


BUILT-UP COAT



PROTECTED PLASTER

THE VORTEX MANUFACTURING CO. . 1984 W. 77th St., Cleveland





The Electric Furnace-Mai

Patented Automatic Coal Burner

AFTER all, it's the fuel that's the most important. Investigate! Make certain that you recommend no automatic home-heating system until you are convinced that the fuel it uses is absolutely safe.

About ANTHRACITE you don't need to have the slightest concern. Everybody knows it is safe. But we do ask you to thoroughly investigate MODERN AUTO-MATIC ANTHRACITE which is completely solving the heating problem of home owners.

Here is a scientific development that is worthy of your fullest confidence. Time-tested-no uncertainty about it. Its EFFICIENCY and RELIABILITY-proved be-

yond all doubt by thousands of installation records-will give you a new conception of heating comfort.

AUTOMATIC ANTHRA-CITE is not the name of a product merely. It represents home heating SERVICE. It is not only the latest, but the ultimate, method for providing uniform heat with efficiency, cleanliness, safety and economy.



For every system-warm air, steam, vapor and hot water Also Hot Water Supply

The device which makes ANTHRACITE the MODERN AUTOMATIC FUEL is the ELECTRIC FURNACE-MAN. Burns Buckwheat or Rice sizes-feeds it as required to the firepot-consumes the distilled gases as the coal is forced UPWARD-converts all the fuel into useful UNIFORM HEAT-and, finally, removes the ash into a dust-tight container outside the furnace. There is no waste-no smoke, smudge or odor. Simple in op-eration, and dependable. Can be installed in a few hours.

Authorized Distributors in Principal Cities Patented product of DOMESTIC STOKER COMPANY Gillespie Bldg. 7 Dey St. New York

KITCHEN MANAGEMENT Construction, Planning, Administration J. O. DAHL

Author of "Restaurant Management"

HERE is a work of enormous value to restaurant owners and managers, architects, chefs, stewards, kitchen engineers and manufacturers, in fact to all in any way connected with institutional kitchens. The author is a well known authority in the hotel and restaurant field. This book is the result of his experience, and of his interviews with literally thousands of experts, over 200 of whom directly coöperated in preparing the work.

It discusses expertly all phases of kitchen design, construction, equipment, and administration. points out methods of standardizing every branch,and in the most efficient, economical manner. Filled with practical suggestions and concrete examples, this work will save owners and managers of large kitchens many thousands of dollars. It is indispensable in the equipment of restaurants, hotels, clubs, community houses, and in architects' offices.

Price \$5

NATIONAL TRADE JOURNALS 521 Fifth Avenue

New York

American Apartment Houses CITY AND SUBURBAN

By R. W. SEXTON

A comprehensive study of the modern American apartment house in its various phases, its designing and planning. Fully illustrated with views of exteriors, interiors and plans, and including text which makes plain the entire subject of apartment houses, their planning and management.

> 316 pages, 91/2 x121/2 inches Price \$16

NATIONAL TRADE JOURNALS **521 FIFTH AVENUE** NEW YORK

MINWAX PRODUCTS · SEAL · PROTECT · BEAUTIFY



During the past year we have received orders to supply New York, Philadelphia and Boston subways with 1,700,000 yards of Minwax Cotton Fabric Waterproofing.

FOR OVER 17 YEARS

Minwax has protected the Boston Subways

The construction of the first Boston subway presented many waterproofing and dampproofing problems. The Minwax Company, called in consultation, was able to recommend methods and materials that proved so successful that they became standard in later additions.

Minwax Elastic Membrane Waterproofing has been used throughout these Boston subways for 17 years, through the successive rack and movement inevitable in such construction, and has in every way accomplished the required result. The Minwax Company was the original creator of Cotton Fabric Waterproofing System, and the proof of greater final economy and efficiency it has given has made this system the standard of the engineering world. In any operation where there is possibility of movement or vibration, or where maximum protection is desired, there is no substitute for the Minwax Membrane System.

Any of our district representatives will be glad to confer with you on any such problem that confronts you. Or we will send complete data by mail. See our catalogue in Sweet's.



Engineers and Manufacturers of Waterproofing and Protective Products Branch: 230 East Ohio St. 11 West 42nd Street Factory: Delawanna Chicago, Ill. New Jersey New York City Representatives Refer to telephone directory listing in the following cities: CLEVELAND, OHIO TAMPA, FLA. ATLANTA, GA. MINNEAPOLIS, MINN. COLUMBUS, OHIO BALTIMORE, MD. DETROIT, MICH. PHILADELPHIA, PA. BOSTON, MASS. PITTSBURGH, PA. JACKSONVILLE, FLA. BUFFALO, N. Y. CHARLOTTE, N. C. LOS ANGELES, CAL. PORTLAND, ORE. CINCINNATI, OHIO MIAMI, FLA. RICHMOND, VA. ST. LOUIS, MO. SAN FRANCISCO, CAL. Canadian Representative

The Raines Co. of Canada, 1008 Anderson Street, Montreal, Que.

Minwax Company, Inc.	-MINWAX->
11 West 42nd St., N. Y. C.	Products
Please send me literature on	Membrane Waterproofing Foundation Dampproofing Caulking Compounds
	Plasterbond Dampproofing Asphalt Products Brick and Cement Coating
Name	Transparent Waterproofing Concrete and Terrazzo Floor Finish
Address	Concrete Floor Paint Wood Finishes and Waxes

Preserving the impressive beauty of the Indiana World War Memorial

with 92 Josam Drains

D_{RIPPING} water can discolor the most beautiful building in the world. It can deteriorate the strongest structure. Drip.... drip....just dripping water.

But the Indiana World War Memorial is protected against the ravaging hand of the elements because Josam Drains are placed on all stairway landings, on the promenade, on the set-back steps of the roof.

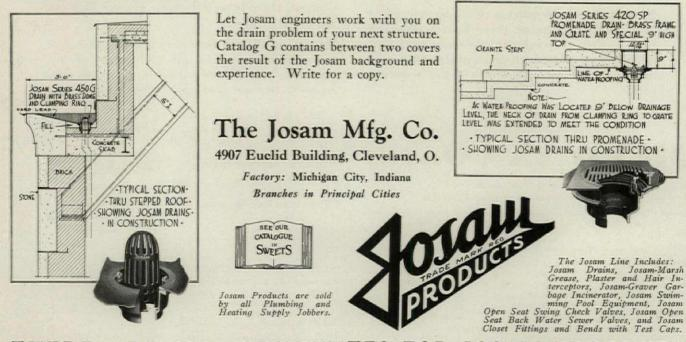
Thus the rain will leave no ugly streaks, no tell-tale marks. The moisture will find no place to collect and freeze.

Josam Drains are not only installed in some of the most outstanding structures of the country but are placed throughout in the most strategic points of the buildings—often where no one ever thought of placing drains—yet at points where they definitely filled a need.

Josam Drains have behind them the engineering experience of 35 years, the enthusiasm of an organization that never stops trying, the curiosity of the inventor that leads them on and on in developing new products, in bettering their present line even though they are already looked upon as leaders in the field.



The Indiana World War Memorial—Indianapolis, Indiana Walker & Weeks, Architects—Cleveland Hunkin-Conkey Construction Company, General Contractors—Cleveland Freyn Brothers, Plumbers—Indianapolis, Indiana



THERE ARE NO SUBSTITUTES FOR JOSAM PRODUCTS

No. 57 of a series of advertisements featuring prominent laundry installations

Have this man bring a "laundry" to YOUR office

of laundries for hospitals, hotels, schools, clubs and apartment buildings. He knows laundry practise from A to Z. He can show

"HIS is an "American" engineer who has nish you with helpful suggestions about the collaborated with architects in the design placing and powering of machinery-advise you about weights and floor space and troughings-help you with problems of lighting and ventilation. His services are at your disposal,

you blue-prints and photographs of every type of installation. He can suggest layouts-fur-



without obligation. Write - have him bring a "picture laundry" to your office.

Shea & Shea, San Francisco, Calif., Architects.

A laundry like this, for example . . . This is the laundry at St. Mary's Hospital, San Francisco, "all-American," from washers to presses. It handles, weekly, a tremendous flow of hospital flat work and apparel. Our engineers have helped to install scores of similar institutional laundries-write for some interesting material for your files.


THE AMERICAN LAUNDRY MACHINERY COMPANY, Norwood Station, CINCINNATI, OHIO

The Canadian Laundry Machinery Co., Ltd., 47-93 Sterling Road, Toronto 3, Ont., Canada Agents: British-American Laundry Machinery Co., Ltd., Underhill St., Camden Town, London, N.W. 1, England

WORLD'S LARGEST SINGLE SPAN ROOF Decked With GYPSTEEL Pre-Cast Gypsum Slabs

THE entire roof of the Atlantic City Convention Hall, is decked with Gypsteel Pre-Cast Long Span Gypsum Slabs. The auditorium roof, alone, has an area of 170,000 square feet. It is about 500 feet long, and has a clear span of 350 feet.

Lockwood, Green & Co., the engineers, used the Gypsteel System on this roof because they had used it before and knew its qualifications. They knew it was fireproof. They knew its light weight meant economies in steel. They knew that no scaffolding or false work would be required. They knew that there would be practically no heat loss in



Method of tying Gypsteel Roof Slabs to give roof definite, computable, structural strength

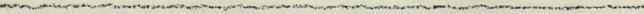
winter —that the saving in heating cost, over other roofs, would amount to from \$1.50 to \$3.50, for each 100 square feet of roof. They knew that there would be no maintenance or up-keep costs.

Part Two

There were no delays in the Gypsteel installation over this vast area of roof. The roof progressed as rapidly as the steel was in place. Work went on regardless of temperature, as Gypsteel roofs can be laid in any weather in which men can work.

Additional information on the Gypsteel Pre-Cast Roof and information on the Gypsteel Pre-Cast Gypsum Floor System and Gypsteel Partition Tile, will be found on

Partition Tile, will be found on Page A-178 of Sweet's Catalogue. Our complete Catalogue with designing details, will be sent on request.





The Convention Hall at Atlantic City has a roof area of 220,000 square feet. The roof deck is of Gypsteel Pre-Cast Gypsum Slabs. Lockwood, Green & Co., Engineers



General Offices: Linden, N. J. STRUCTURAL GYPSUM CORPORATION Sales Offices in Principal Cities

WHEN

YOU

BUILD

wood -

OR

INSULATE

Insulatin

YOUR

0

HOUSE

BO

a

REMODEL

The Luxurious Comfort of an Insulated Home Is Within the Reach of the Most Modest Income

Fiber

At very low cost your clients may have homes insulated with INSULITE. This cost is more than paid back in greater structural strength and reduced fuel bills, to say nothing of the all-year comfort that the occupants will enjoy.

INSULITE Building Board is ideal for use as sheathing and wall board. INSULITE Plaster Base enjoys a fine record of successful service. INSULITE in roof insu-


> lation—for lining attics and garages—for sound control and acoustical correction—and various other uses—has won the commendation of thousands of architects, builders and owners.

> Please write for samples and as many copies of the INSULITE Specification Portfolio as you may require.

THE INSULITE COMPANY (A Backus-Brooks Industry) 1201 Builders Exchange, Dept. 10 MINNEAPOLIS, MINN.

THE NATION'S PROTECTION AGAINST HEAT AND COLD WITH

Part Two



TWO TYPES HEATING

FOR over 25 years Vento Cast Iron Heaters have been the leading choice of the world's heating and ventilating engineers—and for over 25 years Vento has maintained a perfect record, for there is not one known instance of failure.

There are reasons for Vento's outstanding success. The superior grade of cast iron from which Vento is cast gives this heating surface an unlimited life. It will not rust or laminate under the action of air, gas, water, or summer dampness. The unique design and construction of Vento insures rapid circulation of steam and breaks up air currents so that the entire surface of the Heater gives full heating efficiency.

Write today for engineering data and catalog.

AMERICAN RADIATOR COMPANY


816 So. Michigan Avenue Chicago BRANCHES IN ALL

230

ARCOBLAST ENCASED SECTIONS

OF INDIRECT SURFACE

PRINCIPAL CITIES



THE Arcoblast encased section pictured above is especially designed for central fan and plenum chamber work, and is recommended when building construction will not permit the use of the heavier cast iron Vento surfaces.

The encased Arcoblast is built on the same engineering principles and design used in the construction of Arcoblast surface for Unit Heaters. Many thousands of these Heaters are now in operation and their performance as well as their endorsement by leading Unit Heater manufacturers offers convincing proof of their success.


Write today for catalog giving complete information and all engineering data.

AMERICAN RADIATOR COMPANY

40 W. 40th Street New York

231

ARCHITECTURAL ENGINEERING AND BUSINESS



To select the right types and sizes consult Troy Advisory Service

TROY makes laundry machinery in engineers anticipate and answer the many types, in many sizes, for every laundry purpose. To help you select the proper equipment for an 800 room hotel, for a 200 bed hospital, a private school, a clubhouse, Troy offers the TROY ARCHITECTS' AD-VISORY SERVICE which will also cooperate with you in preparing plans and layouts.

questions which are so certain to arise over conservation of power, proper routing of goods to be laundered, provision for future expansion, and innumerable other problems involved in the equipping and operation of a laundry plant.

Part Two

Feel free to enlist Troy Service on every commission requiring laundry facilities.

Without charge or obligation, Troy


TROY LAUNDRY MACHINERY CO., INC. Chicago + New York + San Francisco + Seattle + Boston + Los Angeles JAMES ARMSTRONG & CO., Ltd., European Agents: London + Paris + Amsterdam + Oslo. Factories: East Moline, Ill., U. S. A



SINCE 1879 THE WORLD'S PIONEER MANUFACTURER OF LAUNDRY MACHINERY

THE ARCHITECTURAL FORUM





Trane Concealed Heaters offer the Ultimate in Heating Style and Efficiency

Concentration of efforts in the development of a fool-proof and efficient heating element has placed Trane Concealed Heaters on the highest plane of home heating science. They not only provide a most practical method of heating homes but answer the modern demand for beauty. Made to harmonize with the interiors, they permit any decorative scheme to be used without the hindrance of unsightly and awkward radiators.

Trane Heating Systems are complete in every detail with exception of the boiler and piping. Installation is simple — it's a one man job. A removable section in

the baseboard gives complete accessibility for cleaning and inspection should it ever be necessary.



H E A T TRANE CONCEALED CABINETS TRANE HEATERS N PUMPS, UNIT HEATERS, AND HEATING SPECIALTIES A

The same high standards of quality and efficiency apply to all Trane Heating Specialties. Trane Bellows Packless Valves are positively sealed against leakage of steam under pressure, and the entrance of air into systems operating under vacuum. Trane Bellows Traps with balanced pressures are quick acting, giving free flow to condensate but closing rapidly against steam. Trane Specialties are rigidly tested under typical working conditions before leaving the plant.

You can recommend a Trane Concealed Heating System with assurance that it will give satisfaction in every respect. We will gladly furnish you complete details.

> THE TRANE CO., LA CROSSE, WIS. In Canada: The Trane Co. of Can., Ltd., Toronto, 2, Ontario

			e, Wis.	Contraction of the		
	send free	booklet on	the new st	yle in he	eating	
Name		No. 110. State				
Address	and and the second	and the second sec		A a los		

233

Part Two



GLASS-LINED LAUNDRY CHUTES

ARE BUILT OF HEAVIER STEEL AND LINED ONLY WITH GENUINE GLASS ENAMEL

The Pfaudler chute has the distinction of being the only one that is made of steel and lined with a genuine glass enamel. It also has the distinction of being installed in more hospitals and hotels than any other single type.

This can mean only one thing. It meets every requirement, the most important of which is sanitation.

Aside from this, Pfaudler chutes are built of heavier steel, which prevents buckling, fracture, and general unfitness. Specifications and descriptive literature sent on application.

The Pfaudler Co., Laundry Chutes, Rochester, N. Y.





A DURAFLEX TILE INSTALLATION in the International Magazine Building, 959 Eighth Avenue, New York City. Huberth & Huberth, Agents, 2 Columbus Circle, New York City.

TILE — That Hushes Footsteps and Defeats Wear

DURAFLEX TILE is resil-ient — quiet underfoot — restful, a joy to walk on. And, like Duraflex-A Flooring, it will last for years because of the time-tested Duraflex formula of resilient and wear resistant ingredients. Easy to keep clean and sanitary because its smooth surface is impervious to acids, alkalies, fire or water. Comes in a variety of colors and the floors can be used immediately after laying. Write for Color Chart and other data. The Duraflex Company, Inc., Baltimore, Md.Offices in principal Cities.

DURAFLEX MASTIC TILE and DURAFLEX:A FLOORING



The Modern English House

An excellent presentation of the different forms being used in modern English domestic architecture,—particularly "small house" architecture. It includes illustrations of exteriors and interiors, and in many instances the floor plans are given. The materials used are wood; half-timber; stone and brick; concrete; stucco over various sorts of masonry or on wood or metal lathing. The volume would be invaluable alike to the architect, builder or home owner or to anyone interested in building.

> Text and 192 pages of half-tone illustrations, 81/2x11 ins. Price \$8.50

THE ARCHITECTURAL FORUM 521 Fifth Avenue, New York

111 Notes to assist in analysis. of heating problems.



FOLLOWING in the well-established footsteps of Williams Oil-O-Matic, which is giving satisfactory service in more than 80,000 homes, comes Williams Dist-O-Matic, a genuine Williams oil burner built for the small home and priced for the modest income.

Williams Dist-O-Matic provides genuine Oil-O-Matic comfort, convenience and cleanliness for 5 and 6 room homes. It is automatic — turns self on and off—quiet — economical — dependable. It burns only when needed and guards its fuel carefully.

Williams Dist-O-Matic may be installed in any heating plant, be it hot water, warm air or steam. The installation of a Dist-O-Matic is decidedly


simple either in a new house or remodeling job.

Installation charges of Williams Dist-O-Matic are nominal and depend upon basement conditions, oil storage capacity and local requirements. Your clients may pay for Dist-O-Matic on a generous budget savings plan if they desire. Let your nearest Williams dealer give you further details – or send coupon below for Architects Manual on Williams Dist-O-Matic installation.

Hear - Williams "Hits of the Air"

Williams Oil-O-Matics—Tune in WJZ, WGN and associated NBC stations Tuesday nights, 10:00-10:30 Eastern Daylight Time. Williams Oil-O-Matics—Tune in WGN, Chicago, Friday nights, 8:30-9:00 Central Daylight Time.

WILLIAMS OIL-O-MATIC HEATING CORPORATION, Bloomington, Illinois



	Williams Oil-O-Matic Heating Corporation A. F.—6- Bloomington, Illinois.
	Gentlemen: Please send me your Architect's Manual for Williams Oil-O-Matic installation.
1	Name
	Address
	City

ARCHITECTURAL ENGINEERING AND BUSINESS

Part Two



The New York Life Building, New York City.

The George A. Posey Tube, linking Oak-land and Alameda, California.

Four Classics of Ventilating Science and initiative

. . The Holland Tunnel with its specially built giant fans handling 1400 tons of air per minute;

... The Presbyterian Hospital, New York, one of the most modern-and exacting-heating and ventilating achievements. 369,000 cubic feet of outdoor air, properly tempered, supplied every minute;

. The New York Life Building where one million cubic feet of air is supplied every minute to an army of workers:

... The George A. Posey Tube linking Oakland and Alameda, California, -flooded with 80 tons of pure air every minute-unfailingly!

It is significant that Sturtevant equipment was the choice

of the Architects and Engineers for all of these striking examples of American constructional genius . . . But the reason that the name "Sturtevant" is linked with these great enterprises is because of the superior operating characteristics of Sturtevant ventilating equipment!

It would be a pleasure to send you the Catalogs which describe in detail the Fans, Turbines or other equipment operating in the above mentioned tunnels and buildings. Please address our nearest Branch office.


B. F. STURTEVANT COMPANY

Plants and Offices at: Berkeley, Cal., Camden, N. J., Framingham, Mass., Galt, Ontario., Hyde Park, Mass., Sturtevant, Wis. Cana-dian Representative: Kipp Kelly, Ltd., Winnipeg, also Branches in Principal Cities and Agents in Foreign Countries.





City



HIS MAJESTY, THE JANITOR

* * * has the Architect made him so lazy?

"I am a superintendent of a thirty-six (36) family house with a boiler, and find it does not give service as it should. Have heard of your Spencer Steam Boilers being so good and would be thankful to you if you would let me know of a place with your boiler in it that needs a Superintendent."

THAT'S a letter that came in one morning, as a regular part of the daily mail. There are more like it in the files.

Maybe janitors are lazy. Maybe the architect who specifies Spencer Heaters helps to make them more lazy—but it is a historical fact that lazy men, seeking an easier way to do work, are responsible for most of the short cuts and time-savers in industry today.

A Spencer Heater is a time-saver. Its automatic Magazine Feed does away with the night fireman. A superintendent gives it attention only once or twice a day. It does save the time of an apartment house superintendent, and he can use that time for other duties.

That's just one part of the saving that a Spencer makes. It is built, whether in the cast iron sectional or steel tubular type, with the sloping Gable-Grate exclusive in Spencer Heaters. This is the grate that lets fire burn uphill, and fuel roll down. This fire that burns up-hill burns small sizes of fuel without blowers, without mechanical apparatus, and without any outside power. In Beaufort Gardens, the magnificent new apartment building in Mt. Vernon, Mr. August Stolz, owner, says that he installed Spencer Magazine Feed Heaters, for the lowest cost heat he could buy—heat and hot water the year 'round at less than nine cents a day for each family.

You know that small size fuels cost less than larger sizes. No. 1 Buckwheat anthracite, for instance, costs about half as much as the so-called domestic sizes. Building owners as well as superintendents know how much the Spencer saves.

Every Spencer Heater is precision built — with heat travel, combustion chamber, and water-ways scientifically designed to get as much heating efficiency from any fuel as any other heaters. In addition to this is the saving they make by burning small size, low cost fuels. They are made in cast iron sectional and steel tubular types, in sizes for every kind of building, from bungalow to skyscraper. Write for illustrations, descriptions and capacities that are guaranteed in actual square feet of cast iron column radiation. Spencer Heater Company, Williamsport, Pa.





Some of the national magazines in which advertising of Johnson Oil Burners is regularly appearing.






Your clients know about Johnson Oil Burners,,



+ + that's why they voice approval when you specify a "Johnson".

Through the leading magazines of the nation, home owners are being told the story of the efficiency and dependability of Johnson Oil Burners. They are becoming more and more familiar with the reasons why Johnson Oil Burners have been chosen by tens of thousands from Maine to California.

You can recommend and use Johnson Oil Burners for every heating and power purpose with the assur-



ance that they will give enduring satisfaction day in and day out, year after year.

There is a size and type for every requirement. And each product, fully guaranteed, is the result of more than 23 years experience in the exclusive manufacture of oil burning equipment.

The accumulated data of our engineering department is available to you. We will be glad to help you in the solution of any of your heating or power problems.

Separately bound copies of our catalogue in Sweet's for drafting room use will be mailed free on request.




LISTED AS STANDARD BY THE UNDERWRITERS' LABORATORIES

S. T. JOHNSON CO. Main Office and Factory: 940-50 Arlington St., Oakland. Calif.



Factory Branches: SAN FRANCISCO, SACRAMENTO STOCKTON, PHILADELPHIA

YOU WILL FIND OUR LOCAL REPRESENTATIVE'S ADDRESS IN YOUR TELEPHONE DIRECTORY



OilBurningEquipmentforEvery Heating and Power Purpose

Johnson Rotary Burners, with either manual, semi-automatic or full automatic control, are made in three styles and six sizes—giving a range of from 250 to 27,800 square feet of steam radiation or the equivalent. We also manufacture natural draft, whirlwind, low pressure air and steam atomizing oil burners; also electric and steam driven oil pumping and preheating equipment.

THE ARCHITECTURAL FORUM

New ventilating data for your reference files

AMERICAN BLOWER CORPORATION

A 40-page reference book for architects full of valuable data, prices, etc. /

C

June, 1929

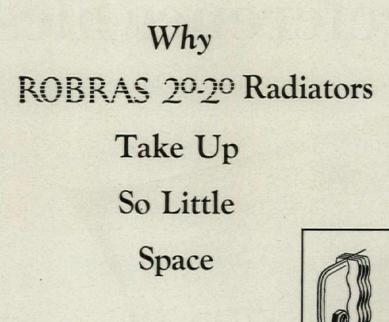
ENGINEERING DATA BOOK PRICES AND DATA ELECTRICALLY DRIVEN FANS AND BLOWERS Exhausting Ventilating Blowing Drying Cooling Price Book No. 7129

Installation views—dimension diagrams —motor and control data and the complete story of electric ventilation FREE to Architects

239

AMERICAN BLOWER CORPORATION, DETROIT, MICHIGAN CANADIAN SIROCCO COMPANY, LIMITED, WINDSOR, ONT. BRANCH OFFICES IN ALL PRINCIPAL CITIES





These are the fins. How a four-section ROBRAS 20-20 radiator of sixty feet capacity fits in a recess four inches deep, under a window.

The different lengths of sections determine the ratings of these radiators.

W^{HEN} interested clients ask you, "How can such a little radiator give out as much heat as the large one?" you can say:

"Because both sides of the thin fins, at right angles to the prime surface of the radiator, are heating surfaces, throwing off heat at higher temperatures than could the old-fashioned radiators.

"Then, because the fins of each section form flues when enclosed singly, or in multiple sections, which accelerate the flow of air. Thus the air in the room is brought more frequently through the radiator. "These radiators go in-the-wall, out-of-sight and out-of-the-way. They heat up more quickly. None of the heat is wasted through radiation through the outside walls."

Due to the ease of installation these radiators are no more expensive than enclosing oldfashioned radiators, yet the satisfaction of the owner of having the radiators out-of-sight is enormous.

Our booklet, "Proof of the Pudding," is ready to be mailed to you. It shows many interesting ways of installing these radiators out-of-sight and out-of-the-way. Please send us your name so that we may send it to you.

ROME BRASS RADIATOR

ONE EAST FORTY-SECOND STREET

NEW YORK CITY



KNOW ELECTROL BY THE HOMES IT HEATS Residence of D. R. Calhoun, St. Louis County, Missouri

Electrol service gives you a slide rule on heating specifications

Electrol, accepted when oil heating was still a problem, has made automatic oil heat applicable to every heating job . . . adaptable to every type of heating plant.

You can specify Electrol secure in the knowledge that it will adequately meet the heating requirements of any home, large or small. You can work with confidence with the local sales organizations which distribute and service the Electrol Automatic Oil Burner. They know oil burners—Electrol in particular

—and their specialized knowledge and ability are always exercised under your direction . . . Draw freely upon Electrol service. Electrol is electrically operated, electrically controlled, electrically ignited. Quiet . . . Economical . . . Entirely Automatic. Wherever it is sold you will find a complete oil heating service, backed by a sound, large and growing manufacturing organization.

Electrol models range from 200 to 5,000 square feet of steam radiation, exclusive of piping and risers or equivalent. Purchase can be financed along with the financing of the new building. Write for the Electrol

> regulation A. I. A. Folder, or consult the Electrol Sales and Service Representative in your city.

ELECTROL INCORPORATED 179 Dorcas St. St. Louis, U. S. A



The OIL BURNER with The Master Control

LISTED AS STANDARD BY THE UNDERWRITERS' LABORATORIES

Heat-<u>down</u> in the "Working Areas" -Instantaneously [Proved by the Smoke Test at Minneapolis Thresher Co.]

Turn on the heat, and the fan, and instantly a flood of warmed air starts to circulate—down in the working areas where it is needed. These photographs taken in one of the buildings of the Minneapolis Thresher Co., tell the story of McQuay efficiency better than words.

One McQuay Heater (Number 660), weighing less than 150 pounds will heat as much floor space as 4000 pounds of cast iron radiation, comfortably warming 2500 sq. ft. of area, and driving the heat as far as 75 feet.



Cut your heating costs in two ways. They get the heat down where it is needed, so they don't use a big share of the heat to warm the unused parts of your factory—up near the roof—as with old-time heating methods.

And they cost less to install. Another saving.

Heating Element — All Copper — Braised Eliminating Leaks



Before a Heater leaves our factory it is triply tested. First with a steam pressure far greater than will ever be put into it. Second to be sure it gives all the heat guaranteed by its rated capacity. Third to be sure the fan is noiseless. So you can bank on a McQuay to be right, work right, and stay right.

Any Heating Contractor will quote Prices and Specifications.

MEQUAY RADIATOR CORPORATION General Sales Office: 35 East Wacker Drive Chicago


Boston: 10 High Street New York: 2148 Graybar Building Newark, N. J.: J. F. McLaughlin Co., 738 Broad Street Pittsburgh: Bushnell Machinery Co., Century Building



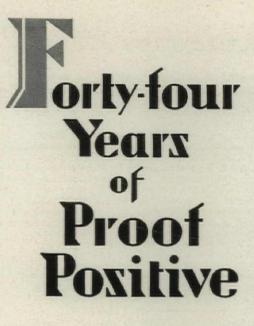
Taken immediately after turning on the heat and fan this photo shows the flow of heated air starting down.



5 Seconds Afterward the heat is down to the floor and starting to spread.



Another 5 Seconds and the heat has spread—along near the floor as far as 75 feet from the heater. Note that all the heated air is forced down into the working area.



The Johnson Service Company originated automatic temperature regulation 44 years ago.

Up through all these great many years automatic temperature regulation has grown in use, and has constantly improved under the scrutiny, field and laboratory engineering of The Johnson Service Company.

Imitating equipment, substitute devices have come and gone in this long Johnson time: inadequate, mediocre, failing attempts at temperature regulation have been not uncommon.

> ".... the system in our building became very unsatisfactory, and after con-

> satisfactory, and after considerable worry and expense at attempts to have it repaired we had the system removed and The Johnson

> removed and The Johnson System installed . . and we find Johnson equipment and service satisfactory and complete in every way."

Name Of Writer On Request.

While The Johnson System continued, survived, and today remains as the recognized complete and thorough method of control, in principle, design and construction; apparatus, equipment and service efficiency; reliable, responsible, tried and found faithful.

The scope of The Johnson System Of Heat And Humidity Control evidences the thoroughness with which The Johnson Service Company occupies the field.

Briefly, Johnson Service pertains to the automatic regulation of temperature and humidity in homes, school, business and industrial buildings, private and public institutions of every kind.

It applies to every form and method of heating and ventilating: and the thermostatic control of refrigeration and for products requiring varying degrees of temperature in their processes of manufacture.

> And it is not a device, simply an attachment or installation alone that is offered. Johnson *Service* is the allembodying, accomplishing factor; an essential completeness for permanency and the required results.

JOHNSON SERVICE COMPANY MILWAUKEE, . . . WISCONSIN ESTABLISHED 1885.

BRANCHES IN ALL PRINCIPAL CITIES.



HEAT & HUMIDITY CONTROL

The All Metal System . . . The All Perfect Graduated Control of Valves & Dampers

JOHNSON

MILWAUKEE CORRUGATING COMPANY, Milwaukee. "Metallic Construction for the Modern Home." Its use.

Every year sees the wider and more varied use of metal in building construction, and particularly in structures of a residential character. The advantages of using metal are obvious, one being its being fireproof or at least fire-resisting, while another lies in its not being subject to expansion or contraction with constant changes in atmospheric temperatures. Another advantage is found in the great durability of metal, and still another in the ease with which it is kept clean. This booklet presents in most attractive form the materials made and sold by the Milwaukee Corrugating Company for use in residential buildings,—metal lath, corner beads, door and window casings, base screeds, and picture mouldings. All these materials are described, their advantages explained, and illustrations as well as diagrams and other detailed drawings make the methods of their use easily understood. The company is to be congratulated on the excellent taste shown in designing those of its materials in which good taste counts as a factor,—particularly its casings.

HOLOPHANE COMPANY, INC, New York. "The Lighting of Modern Office Buildings. A brochure on the subject.

One cannot work unless one can see. One cannot see unless one has two things,—eyesight and light. If light is cut down, vision is decreased, just as though one had cut down on eyesight. Office lighting deserves the attention of every executive, and fortunately it is securing that attention in more offices. Business men are realizing daily that the amount of work their employes accomplish, the number of mistakes made, the health and general efficiency of employes' pocketbooks are directly affected by office lighting. Artificial lighting in offices is as important as daylight. In the latitude of New York there are only 110 days in the normal year when for six hours a day the daylight can be described as really bright. On other days, artificial light is necessary in most offices during the greater part of the day. A careful analysis of the lighting requirements of an office building of the most modern type, bearing in mind the necessity for both economy of operation and efficiency of the workers, leads to a separation of the spaces into certain groups, such as, general office space, private rooms, and executive offices. Entrance halls should not be overlooked, as their appearance is of the utmost importance. This catalog offers valuable information regarding modern office lighting and equipment.

WOLFF CO., 2057 W. Fulton St., Chicago. "Wolff Superior Plumbing Fixtures." A work on bathroom equipment.

The modern bathroom reflects the character of the home, and the increasing preference for the beautifully colored rainbow enameled iron bath tubs and lavatories has brought forth a demand for vitreous chinaware in color to match. Wolff "Duroware" is a high grade product made in all the staple designs in the regular white finish or in the new colors, including old ivory, turquoise, dove gray, sea foam green, shell pink, dark sea green, and many other excellent colors. In the preparation of the Wolff "G" Earthenware Catalog the organization has endeavored to present a complete line of fixtures such as are preferred by the modern architect and plumber. The selection made will be found to be adequate to meet the requirements of all. The catalog illustrates and describes these fixtures in logical sequence, enabling the architect, plumber, general contractor, builder or owner to make a selection of such material as may be needed to completely fill any specification. Vitreous china ware and solid porcelain ware are carefully graded in accordance with the uniform grading rules adopted by the Sanitary Potteries in conjunction with the U. S. Bureau of Standards of the Department of Commerce. Absolute perfection is commercially impossible in the production of this ware, and when inspected and passed as "regular," selection must be accepted as representing the standard under which Sanitary earthenware is sold. Wolff Superior Plumbing has always represented the highest quality, and the specification of this product gives assurance of satisfaction. Wolff "Duroware" vitreous china fixtures can be supplied in colors to match Wolff "Rainbow Enamel," and in many styles.

KOHLER COMPANY, Kohler, Wis. "Kohler of Kohler News." A monthly publication issued by the company.

Slow bath tub draining has always been a source of trouble in residences, hotels, apartments, or individual homes. In a home where bathing equipment is limited or the family is large, the bathroom is constantly in demand. The same is true when more than one guest occupies a hotel room. And often the time lost by a slow-acting bath drain causes inconvenience and embarrassment. The "Rapidrain" described in a recent issue of the *Kohler News* is all that the name implies. Because of remarkable construction of the removable strainer plate, the large sized holes and increased draining area, a tub is drained with the utmost rapidity,—in fact, the work is done twice as quickly as an ordinary drain does it. The rapid action of the draining water causes friction with the fitting, helping to keep it clean and sanitary. Because of the "Rapidrain's" simple means of access, installation and construction, costs are likely to be considerably reduced. This little publication is issued monthly at Kohler, Wis., by and for the Kohler organization.

DETROIT STEEL PRODUCTS COMPANY, Detroit. "Fenestra Screen Casements." An important detail of equipment.

The screen casement has only recently been announced, but it has already been hailed by the architects who have seen it as the solution of the problem of screening open-out steel casements. Casements in which non-warping, metal-to-metal contact is permanently assured between flat screen frame and flat window frame, will greatly interest the archi-tect. By screening the house or office with screen casements, one will have extra light; better ventilation; a 100 per cent opening if desired; finger touch operation without swelling, shrinking, warping or sticking; strong, fire-resisting solid steel members; extension hinges that make outside washing easy from within the room. "Fenestra Screen Casements" is a folder published by the Detroit Steel Products Company describing the advantages of the new Fenestra Casement that comes equipped with a screen. For the first time it is possible to use a flat all-metal' screen fastened directly to the inside of the casement, entirely independent of the window trim. The folder describes how this is accomplished, the types and sizes of screens, and the changes that have been made in the hardware. Write the Detroit Steel Products Company, 2250 E. Grand Boulevard, Detroit, for this folder. It is worth the attention of architects and engineers.

JANETTE MFG. CO., 556 West Monroe Street, Chicago. "More Heat from Any Hot Water System on Less Fuel."

Progress in the development of heating has been largely a matter of development of details for use with heating sys-tems. The booklet noted here deals with the "Hydrolator," described as "a motor-driven centrifugal pump designed to operate on balanced hot water systems, open or closed type. It consists of a sturdy Janette Repulsion-Induction motor mounted on a 12-inch pipe section with the pump and valve assembly located in the pipe section. Pump rotor is located off the line of natural water flow. Rotor and valve are rust-proof and trouble-proof." The brochure says that the 'Hydrolator" solves many problems of hot water circulation : "(1) Sluggish Circulation: The Hydrolator provides posi-tive, rapid circulation: overcomes sluggishness. (2) Poor tive, rapid circulation; overcomes sluggishness. (2) Poor Circulation Where Radiators Are on a Level With or Below the Boiler: The Hydrolator will force circulation to every radiator, no matter where located. (3) Heating One Building from Another: A problem encountered where a garage be heated from a boiler in the basement of a house. With the introduction of the Hydrolator this is no longer a (4) Long, Horizontal Pipe Runs, as in greenproblem. houses; The Hydrolator provides a rapid circulation hereto-fore impossible on such system. (5) 'Traps' and 'Short Circuits': The Hydrolator easily overcomes both of these Circuits': The Hydrolator easily overcomes both of these evils. (6) Heating Additional Rooms Built Onto a House, or providing proper heat on systems with insufficient radiation. (7) Poor Circulation in One Section of a Building: The Hydrolator in this case is usually mounted on the return from this section, with a valve placed on the boiler side of the Hydrolator to regulate the flow," all valuable qualities.

THE ARCHITECTURAL FORUM



"A step forward" sums up the comments of architects and engineers familiar with the various special features embodied in the BROWNELL welded steel boiler.

One of these is the tapered water legs, which are larger at the top than at the bottom This construction allows for the natural expansion of the water as it takes up heat in its travel upward thru the "legs." In this way the usual resistance to expansion is lessened with consequent improvement in the entire circulation system. Another is the provision of considerably more radiant heating surface than usual. Still others are the double section economy grates, and the installation of the service coils in the upper part of the tapered water legs. This last feature makes it possible to have hot water in mild weather without keeping up a full head of steam (low fire sufficient). It also eliminates installation of an auxiliary hot water heater.

This equipment is built for either coal or oil firing, or both at the same time, and is fully illustrated and discussed in special Bulletins ready to mail.

THE BROWNELL COMPANY Founded 74 Years Ago Dayton, Ohio REPRESENTATIVES IN PRINCIPAL CITIES



THE COLUMBIA MILLS, NEW YORK. "Columbia Venetian Blinds." A valuable booklet on the subject.

Nearly as important as the provision of daylight is the matter of its proper use, which in turn is dependent upon its correct distribution. A large, open office area, for example, may have windows only at one end, which means that unless those whose desks are placed near the windows are willing to work in the blinding glare of brilliant light, it is necessary to draw down window shades which of course darkens the entire area excepting the end near the windows and which often renders the opposite end of the room almost useless. This could easily be prevented by using at the windows Venetian blinds, which, being lowered, render it possible to so regulate the light that its total exclusion may be had, or else it may be filtered, reflected, ampli-fied, or brought in uninterruptedly as desired. "Recently, in the research laboratory of a leading university, it was es-tablished that with Venetian blinds it is possible to increase the natural daylight in the darker portions of a room from the natural daylight in the darker portions of a room from 100 per cent to 130 per cent, according to the color, finish and angle of the slats. This conclusively demonstrates the possibilities and practical value of Venetian blinds as a means for increasing as well as controlling the natural light in a room. The findings further reveal that the most scientific and valuable effect of a properly made Venetian blind is, perhaps, a very noticeable and agreeable alteration in the arount within a room. While shut in the quality of the natural lighting in a room. While shutting out excessive sunshine or large expanses of bright sky, it is possible to throw a larger part of the intercepted light upon the ceiling or side walls so that it may become effective as an indirect component in the illumination of the room." This useful brochure presents a study into the use of Venetian blinds in making more comfortable and con-venient large working areas in banks, stores, lodges, schools and offices, or else such areas as solariums and verandas.

DETROIT STEEL PRODUCTS COMPANY, Detroit. "Suggestions for Use of Steel Sash for Ornamental Buildings."

Few people other than architects realize how great may be the effect upon a building's appearance of the sash which are used at its openings. Even an intelligent layman might examine a structure, note any excellence possessed by its proportions, and even appraise any possible merit attaching to the spacing of its windows and any good qualities belonging to it because of care taken in other ways, and yet quite fail to realize that much of a possibly happy result is due to the character of its window sash. It was indeed a fortunate day for architecture when use of steel for making sash was begun, for the extreme slenderness which use of steel makes possible for muntins and other members brought about refinement which sash of wood might never have attained, since with wood the requisite strength could be had only by using sheer bulk of material. This excellent brochure was prepared by Preston J. Bradshaw of St. Louis, and presumably in view and in light of his experience. He says: "My idea in presenting this little booklet suggesting the use of standard units of steel sash in ornamental buildings was prompted by the thought that possibly the widespread use of steel sash in industrial buildings may have dulled the thought of the adaptability of this material to structures other than of factory and warehouse construction. The possibilities of this comparatively recent product in the building world are so many, that it is hard to give a clear, concise idea of upon just how many and what kinds of buildings it can be used in to advantage. I have found in my own personal experience many smaller types of buildings where standard steel sash, properly ornamented with different colorings, have brought about a remarkable improvement in the architectural appearance of the structure. The low cost and the adaptability of standard steel sash, its provision for providing proper ventilation, its indestructubility and the delicate lines it enables the architect to employ, should clearly demonstrate the folly of usin Kermit H. Smith, 1602 Avenue C, East, Cedar Rapids, Ia., desires the publications issued by manufacturers.

Edward Birmingham announces his removal from 45 Warburton Avenue to 11 Manor House Square, Yonkers, N. Y.

Herbert A. Brand announces his removal from 510 North Dearborn Street to 1941 Daily News Building, 400 West Madison Street, Chicago.

Albert E. Taylor, formerly of Vernon Road, Drexel Hill, Pa., desires that his name be removed from manufacturers' mailing lists until further notice.

Owing to the retirement of Frank J. Helmle, the firm of Helmle, Corbett & Harrison will after this be known as Corbett, Harrison & MacMurray.

S. T. Crowere & Associates announce their recent removal from 22 West Monroe Street to the Willoughby Tower, Madison Street and Michigan Avenue, Chicago.

The Colorado Chapter of the American Institute of Architects announces the election at their recent annual meeting of George P. Heinz, founder of the Heinz Roofing Tile Company, as an honorary member.

BRYANT ELECTRIC CO., Bridgeport, Conn. "Spartan Flush Receptacles and Flush Plates." Their adaptability.

The high excellence to which use of electricity has been brought,—excellence which approaches perfection,—is due largely to the ingenuity with which the makers of the countless details involved have met the demands made upon them. Even details seemingly unimportant have been made the objects of endless effort. This folder, for example, deals with a highly improved type of the receptacle or plate widely used with lighting or other forms of electrical service. "Spartan" receptacles incorporate fwo main features,—interchangeability and standardization. They are designed to receive plugs with prongs or blades which are either parallel or tandem. The "Spartan" design has become standard throughout the world,—is used more extensively than any other in the making of convenience outlets. All Bryant "Spartan" receptacles are made with heavy, high quality composition or porcelain bodies, heavy bronze contact arms and brass contacts, and with large size and full length binding screws. A distinctive Bryant feature is the cupping of the receptacle boss and the forming of a raised rib of composition across the cup between the slots, making easy and convenient the insertion of either type of the prongs of the cap.

VAN RENSSELAER P. SAXE, C.E.

Consulting Engineer


STRUCTURAL STEEL CONCRETE CONSTRUCTION

Knickerbocker Building

Baltimore

THE ARCHITECTURAL FORUM





Builder: John F. Charlesbois

To withstand the ceaseless traffic of scuffling, hurrying feet . . . This School used [APIDOLITH on its



Some other Sonneborn Products

Hydrocide Colorless-the invisible waterproofing for exposed exterior walls. Penetrates brick, stone or cement, caulking the pores against the weather.

Cemcoat-Exterior or interior wall coating. Stays white after others turn yellow. Can be washed over endlessly.

New York

L. SONNEBORN SONS, Inc. 114 Fifth Avenue

concrete floors This liquid chemical hardens, dust-proofs, and wear-proofs by penetrating deep into the porous concrete and binding the loose particles into a homogeneous mass that withstands years of service. If you want granite-hard, smooth concrete floors, be certain they are treated with Lapidolith-the original concrete floor hardener.

LIGNOPHOL on its



wood floors This penetrating preservative for wood floors must not be confused with mere surface treatments that soon wear off or evaporate. Lignophol penetrates and carries to the wood cells life-giving gums and oils that keep the floor from cracking, checking, warping or splintering and protect it from dry or wet rot.

L. Sonneborn Sons, Inc., 114 Fifth Ave., New York.
Please send me, without obligation, demonstration samples and
literature on:-Lapidolith; Lignophol; Cemcoat; Hydrocide
Colorless; (Check products that interest you.)

----- COUPON ------

INDEX TO ADVERTISING ANNOUNCEMENTS

PART 1-ARCHITECTURAL DESIGN

3

6

93

14 90

82 55 20

100 100

111 51 80

43 51 69

13 103 67

48

23

15 99

16	Eagle-Picher Lead Company, The
96	Lagre Frener Dead company, Factor
58	Federal Cement Tile Company
	rederar cement the company
89	C 1 TH .: C 02
78	General Electric Company
9	General Electric Company
46	Guth Company, The Edwin F
42	Hamlin, Irving
67	Hanley Company
19	
107	Hauserman Co. The F. F.
	Hauserman Co., The E. F Heinz Roofing Tile Co., The Hess Warming & Ventilating Co
104	Heinz Rooning The Co., The
76	Hess Warming & Ventilating Co
	Higgins & Co., Chas. M
44	Holophane Co., Inc Fourth Co
88	Hope & Sons, Henry
84	
65	Improved Office Partition Co
48	Indiana Limestone Company
85	International Nickel Company, Inc.,
30	The
113	
67	Kawneer Co., The
07	Kawneer Co., The Component
63	Kensington Mig. Company
	Kensington Mfg. Company Kent-Costikyan King Construction Company
96	King Construction Company
67	Kittinger Company
26	Kittinger Company
36	Kosmos Portland Cement Company, In-
82	corporated
33	
21	Lehigh Portland Cement Company 12,
60	Libbey Owens Sheet Glass Co., The
98	Long-Bell Lumber Co., The
53	Long-Den Lumber Co., Theormanated
22	Louisville Cement Co., Incorporated
109	Ludowici-Celadon Company
34	Lupton's Sons Co., David Lutton Company, Inc., Wm. H
45	Lutton Company, Inc., Wm. H
	MILLE OL O
24	Macbeth-Evans Glass Co
52	Maple Flooring Manufacturers Ass'n.
51	Maplewood Club
84	Modern Bronze Store Front Co
105	Mullins Manufacturing Corp

Murphy Varnish Company..... 73 Nashville Hdw. Flooring Co..... National Lead Company..... National Terra Cotta Society...... Newcomb Mfg. Company, F. J..... 67 84 10 50 83 Orange Screen Company..... Ramp Buildings Corporation...... Ritter Lumber Company, W. M...... Roddis Lumber & Veneer Co...... Russell & Erwin Mfg. Co..... 11 82 56 25 Tennessee Oak Flooring Co..... Thorp & Co., Inc., J. H.... Todhunter, Inc. Truscon Steel Company... Tuttle & Bailey Mfg. Co.... 67 50 48 47 United States Rubber Company...... 79 Ward Leonard Electric Company..... Western Pine Manufacturers Association Wheeler Osgood Company, The..... "White" Door Bed Company, The..... Wickwire Spencer Steel Co..... 57 54 106 49 88

Zouri Drawn Metals Company

15

PART 2-ARCHITECTURAL ENGINEERING AND BUSINESS

Sylphon Company, The..... 197

Aerofin Corporation	186	Fulton
American Blower Corp	239	A Constant of the
American Diower Corport The	153	Genera
American Brass Company, The American Institute of Steel Construction,	100	Genfire
		Gillis
Inc	150	Gundo
American Laundry Machinery Co., The	227	Hardin
American Radiator Company, 116, 139,	230	Heggie
	231	Hoffma
American Rolling Mill Company, The	177	Home
American Shaeffer & Budenberg Corp	220	
American Telephone & Telegraph Co.	143	Hubbel
American Telephone & Telegraph Co	195	Imperia
Armstrong Cork and Insulation Company		
Automatic Electric, Inc	203	Insulite
		Interna
Barber Asphalt Company, The	119	Townstein
Barrett Company, The	135	Janette
Bates Expanded Steel Truss Co	205	Jenkin
Berger Mfg. Company, The	207	Johns-M
Berger Mig. Company, The	211	Johnson
Bethlehem Steel Company	184	Tohnso
Bramhall Deane Co		Josam
Brownell Company, The	245	Jusam
Brunswick-Balke-Collender Co., The	199	Kalman
Bryant Electric Company, The	128	Kerner
Byers Company, A. M	167	
Djers company, in million		Kewan
Carey Company, The Philip	193	Kewan
	209	Kinnea
Carnegie Steel Company		Kohler
Carter Bloxonend Flooring Company	137	
Central Alloy Steel Corp	175	Maddo
Clow & Sons, James B	163	Master
Cohoes Rolling Mill Co	213	
Concrete Engineering Co	219	May C
Concrete Steel Co	206	McQua
Consolidated Ashcroft Hancock Co., Inc.	220	Milwat
Consolidated Asheroit Hancock Col, Inc.	176	
Cowing Pressure Relieving Joint Co	212	Minwa
Cutler Mail Chute Co., The	414	Modine
		Muelle
Dixon Crucible Company, Joseph	145	
Domestic Stoker Company	224	Nash I
Douglas Co., The John	156	Nationa
Dunham Co., C. A	166	Nationa
Durafler Company The	234	Nation
Duraflex Company, The Duriron Company, The	176	Nation
Duriron Company, The	110	
		North
Electric Storage Battery Company, The.	125	-
Electrol, Inc., of Missouri	241	Otis E
Frigidaire Corporation	179	Pecora
Fitzgibbons Boiler Company	217	Peerles
Turkinoons Doner company	and a second	

Acme Brick Company..... Adamston Flat Glass Company..... Aiports Alberene Stone Company..... Aluminum Company of America... American Brass Company..... American Seating Company..... American Walnut Manufacturers Asso-ciation

Arkansas Oak Flooring Company..... Arkansas Oak Flooring Company..... Armstrong Cork Company..... Art Metal Construction Company, The Athey Company Atlas Portland Cement Company, The

Carney Company, E. D. Casement Hardware Co., The CELLized Oak Flooring, Inc. Circle A Products Corporation Clemetsen Co., The Clinton Metallic Paint Co. Columbia Mills, Inc., The Covert Company, The H. W., Crane Co. Curtis Companies Service Bureau, The


Dahlstrom Metallic Door Co.....

20

General Refrigeration Company	185
Genfire Steel Company	129
Gillis & Geoghegan, Inc	-121
Hardinge Brothers, Inc	249 170 162 183 147
Imperial Brass Mfg. Co., The	178
Insulite Company, The	229
International Nickel Company, The	157
Janette Manufacturing Company Jenkins Bros	174 201 181 238 243 226
Kalman Steel Company	215
Kerner Incinerator Co	188
Kewanee Boiler Corporation	118
Kewanee Private Utilities Co	174
Kinnear Mfg. Co	204
Kohler Co.	154
Maddock's Sons Co., Thos	158 132 134
May Oil Burner Corporation	250
McQuay Radiator Corporation	242
Milwaukee Corrugating Company	210
Minwax Company, Inc	225
Modine Manufacturing Company	187
Mueller Co.	155
Nash Engineering Co., The	191 148 115 173 168 212
Otis Elevator Company	178
Pecora Paint Company	204
Peerless Unit Ventilation Co., Inc	216

Pfaudler Company, The	234
Pfaudler Company, The Pick-Barth Companies, The Albert	136
Radio Corporation of America	140
Raymond Concrete Pile Company	117
Reading Iron Company	164
Receivador Sales Co	220
Republic Iron & Steel Co122	-123
Richards Wilcox Mfg. Co Second C Rome Brass Radiator Corporation	over
Rome Brass Radiator Corporation	240
S C I	
Sarco Co., Inc Sedgwick Machine Works	174
Sedgwick Machine Works	178
Servel Sales, Inc	182
Sonneborn Sons, Inc., L	247
Speakman Company	160
Spencer Heater Company	237
Standard Conveyer Company Steel Frame House Company	221
Structural Gypsum Corporation	208
Sturtevant Co., B. F	228
Sturtevant Co., D. F	236
Titusville Iron Works Co., The	127
Toch Brothers	204
Trane Co. The	233
Trenton Potteries Company, The	165
Troy Laundry Machinery Co., Inc	232
Truscon Steel Company Fourth C	over
United Chromium, Incorporated	161
United Metal Products Co., The	216
U. S. Mineral Wool Company	220
Van Range Co., The John	136
Vilter Manufacturing Company, The	184
Vonnegut Hardware Co	171
Vonnegut Hardware Co Vortex Manufacturing Co., The	223
Wasmuth-Endicott Company	184
Weber Costello Co	222
Weil Pump Company	216
Westinghouse Electric & Manufacturing	
Weil Pump Company. Westinghouse Electric & Manufacturing Company	over
Weyerhaeuser Forest Products	138
Wickwire Spencer Steel Co	212
Williams Oil-O-Matic Heating Corpora-	
tion	235
York Ice Machinery Corporation	180
Youngstown Sheet & Tube Co., The	159
a standard a stand only thereit	

An Oil Burner For Every Purse and Purpose



Another one of America's Finest Hotels Equipped with Hardinge

Thirty-eight years of painstaking research and experience in the manufacture of precision-built instruments has brought a nation-wide recognition to the Hardinge line of oil burners. Architects and engineers are invited to look over the long list of prominent hotels and big buildings everywhere which are being efficiently and economically heated with the Hardinge fuel oil burner. Our two models, Domestic and Industrial, in 9 different sizes and combinations, enable specific treatment for every heating problem from bungalow to skyscraper. When you specify Hardinge you are specifying ten years of absolutely guaranteed oil heating efficiency.




Hardinge Brothers, Inc.


Factory and General Offices 4149 Ravenswood Avenue, Chicago, III.

Factory Branches: Chicago-Michigan Avenue at Ohio Street. Boston-843 Beacon Street.

ARCHITECTURAL ENGINEERING AND BUSINESS



WHEN OIL is chosen as the fuel for any standard heating unit, The May Automatic Oil Burner offers the mechanical means of producing a flame inside the boiler or furnace.



ARCHITECT'S MANUAL

Our Manual of Information for Architects on Automatic Oil Burners is a useful book in connection with the installation of any standard make of oil burner. We have also included in the Manual the latest *Regulations* of the National Board of Fire Underwriters covering oil burners. (Note: Many architects' offices have not as yet secured these regulations covering oil burners. For this reason we included them in our Manual on automatic oil burners.)

Part Two

A PICTURE BOOK FOR THE HOME OWNER

We have prepared a picture book with illustrations in perspective, realistically rendered, with walls cut away to show the various units that make up a complete heating system which uses oil as the fuel.

> Either or both of these books will be sent to you. Use coupon below.

MAY OIL BURNER CORPORATION 3500 E. Biddle St., Baltimore, Md.

3500 E. B Please send	URNER CORPORATION siddle St., BALTIMORE, MD. me items checked below: Manual for Architects	F-
Individual	Book for Home-Owner	
c/o Firm		Sec. C
Street	State	

250

THE ARCHITECTURAL FORUM

INDEX TO VOLUME L

d Airport, Dearborn, Mich., ex., April 597, 599 II F

B

*Illustrated

in.-interior

ex.-exterior

JANUARY TO JUNE INCLUSIVE, 1929

*Chanin Building, The, By Matlack Price, May I
*Chapel at St. George's School, Newport, The, By Matlack Price, May I
*Getroit Institute of Arts, The, By Richard F. Bach, Feb. I
*Industrial Trust Company Building, Provi-dence, By M. P. Gregory, May I
*State Tower Building, The, Syracuse, By Henry S. Churchill, Jan I.
Bullard, Roger H., Archt., Shops for Edward Hawkes, York Harbor, Me., ex., June I..879
Bus Terminal Baltimore and Ohio Railroad, Chanin Building, New York, Sloan & Robertson, Archts., May I.
*Chanin Schurchs, May I.
*Chanin Building, New York, Sloan & Robertson, Archts., May I.
*Company Schurchs, May I.
*Company Schurchs, May I.
*Chanin Building, New York, Sloan & Robertson, Archts., May I.

C

Caldwell, E. L. and Foster, James E., Au-thors, "Paint on Concrete Surfaces, Feb. II

ii

- 321 I First Presbyterian Church, Concord, N. C., Hobart B. Upjohn, Archt., ex. in., March
- 360-367
- Gorat B. Opponn, Archt., ex. in., March
 First Presbyterian Church, Greensboro, N. C., Hobart B. Upjohn, Archt., ex. in., March I.
 March I.
 First Unitarian Church, Los Angeles, Allison & Allison, Archts., ex. in. pl., March
 Jack M 368

*Illustrated

- .106
- - 582

ex.-exterior

in.-interior

- Cons

- D
- 376
- 569
- April Dean &

- Airports,-The New Architectural Oppor-tunity, By Tyler Stewart Rogers, April II
- II *Architecture and Trade Marks, By Shepard Vogelgesang, June 1 594

869

885

.483

Harmony Grove School, San Joaquin Coun-ty, Cal., Victor Galbraith, Archt., April I

*Illustrated

E

Education In the Interest of Architectural Design, By George Malcolm Beal, April

867

F

ex.-exterior

in.-interior

111

G

H Hall, George Frederic, Archt., Industrial Trust Company Building, Providence, ex. in. pl., Walker & Gillette, Archts., George Frederic Hall, Associate, May I Frontis.

Hall, H. G., Author, *Aerial Drafting, Feb.

- Anderson, Association 106 II Infirmary, Choate School, Wallingford, Conn., Cram & Ferguson, Archts., ex. pl., 529-535
- Ho

I

J

- June Juny Room Essex County Hall of Records, Newark, Guilbert & Betelle, Archts., Feb. 191

K

- Side
 Entrance to the Olympic Stadium, Amsterdam
 42

 New Motion
 Picture Theater, Nuremberg, 43
 43

 Courtyard of the Town Hall, Stockholm, ...,44
 Main Entrance, Olympic Stadium, Amster-dam
 45

 "Chilehaus," Hamburg
 46

 Railroad Station, Stuttgart
 48

 Modern Hospital in Amsterdam
 49

 Town Hall, Stockholm
 50

 Planetarium, Leipsig
 51
- - *Illustrated

L

- <text><text>

M

- Holy Angels Church, Dayton, ex., March I.
 High Agels Church, Jamaica Methodist Episcopal Church, Jamaica, N. Y., Joseph Hudnut, Archt. W. E. Manhart, Associate.
 ex. in. pl., March I.
 Markets Plaza Market, Los Angeles, Morgan, Walls & Clements, Archts.
 ex. in. 901, 903
 Marquis. Donald E., Author, "Spanish Stores of Morgan, Walls & Clements, The, June I.
 901
 Marching & Maxhury Archts. Warner Store

ex.-exterior

in.-interior

- I st Church, Cranbrook, Mich., ex. in. pl., March I. Church of the Heavenly Rest and Chapel of the Beloved Disciple, New York, ex. in. pl., March I. Perspective Sketch of a College Chapel, ex., March I. St. John's Church, Buffalo, ex. in., March I

- - .96

Index to The Architectural Forum, January to June, 1929-Continued

in., 4. 905 003

N

0

*Illustrated

P

in.-interior

ex.-exterior

S

pl.-plan

V

R

- 819
- 33
- 644

- I 872 Nat Lewis, New York, Nat Lewis, Design-er, June I 831 Nicolas Wine Shop, Paris, Patout, Archt. June I 792
- er C June 860
- She

*Illustrated

- Roessle, Olschner & Wiener, Archts., ex.
 pl., June I
 Barnett & Fitzgerald, Inc., Pasadena, Cyril
 Bennett & Fitch H. Haskell, Archts., ex.,
 June I
 Silver & Co., Designers, ex. in., June I
 878
 Silver & Co., Designers, ex. in., June I
 837, 839
 Mrs. Franklin, Inc., Chicago, Tilden, Register & Pepper, Archts., Walcott & Work, Associate Archts., in. pl., Jourt I..., 841, 842
 Germany, Department Store, Bruno Paul, Archt., ex. in., June I
 800-802
 Edward Hawkes, York Harbor, Me., Roger H. Bullard, Archts., ex., June I
 879
 Maylard Building, Los Angeles, Morgan, Walls & Clements, Archts., ex., June I
 915, 916
 *Heating and Ventilating the Department

- ex.-exterior in.-interior

Perugia Shop, Paris, Perugia, Designer, ex.

- By George F, and Louis A. Axt, June H.

 By George F, and Louis A. Axt, June H.

 935

 Tilt Store Building, Pasadena, Kenneth A.

 Gordon. Archt., ex., June I.

 Warner Store Building, Pasadena, Marston & Maybury, Archts., ex. in., June I...863, 865

 Warner Store Building, Pasadena, Marston & Maybury, Archts., ex. in., June I.

 Morgan, Walls & Clements, Archts., ex.

 June I

 907-909, 912

 William Wilson Company Building, Pasa

 dena, Marston, Van Pelt & Maybury,

 Archt., ex., June I.

 Stott, Frederick S, Archt, Oakdale School,

 Douglas County, Neb., Third Mention,

 Class A, 1928 Common Brick School Com

 petition, ex. pl., April I.

 Stabes, Raymond, Designer, Communion

 Rail, Chapel, S.S. "He de France," Feb. I

 242

 Door Schon dez Arietter Feb. I

 242

- Stucco

- 505-519
- Sweden Hogalid's Church, Stockholm, 1245, 2 Tengbon, Archt, ex. in, April I...505-5 Swimming Pools Clara Ford Nurses' Home, Detroit, Albert Kahn, Inc., Archts., Feb. I .175
- I dward Lee McLain High School, Green-field, O., William B. Ittner, Archt., Feb. Edward 269

T

U

*Illustrated

Copying versus Creating, Jan. I. Museum and The Architect, The, April I... Voorhees, Gmelin & Walker, Archts., Tele-phone Building, Syracuse, ex. in. pl., Jan I..... April I...591

w

<section-header>


ex.-exterior

in.-interior

Z

pl.-plan

vii





PURE WHITE and AZURE BLUE HANLEY GLAZED BRICK

The color combinations available in Hanley Glazed Brick include Pure White, Blue, Tan, Green and Cream White. These colors by virtue of their glazed finish gather very little dirt and are readily washed to their original eyecatching brilliance.



If an eight inch sanitary wall glazed inside, outside or in washrooms is desired, these bricks are available in any color ... glazed on both faces and ends. This construction reduces the cost of a glazed brick filling station to a point where it costs little more than face brick.

ESTABLISHED 1893 HANLEY COMPANY

Largest Manufacturers and Distributors of Face Brick in the East BOSTON-260 TREMONT ST. BRADFORD, PA. NEW YORK-565 FIFTH AVE.

THE ARCHITECTURAL FORUM Published Monthly by National Building Publications Division of National Trade Journals, Inc., 521 Fifth Avenue, New York, N. Y. Yeariy Subscription: U. S. A. Insular Possessions and Cuba, \$7.00. Canada, \$8.00. Foreign Countries in the Postal Union, \$9.00. Single copies: Quarterly Reference Numbers, \$3.00; Regular Issues, \$1.00. Entered as Second Class Mail Matter at the Post Office, New York, N. Y., under the Act of March 3, 1879. VOLUME LI Number 1


O^{HE} enviable position which Heinz "Plymouth" Tile have gained in modern Old World Architecture is due not alone to their genuine coloring and texture, for in such detail as shown in the valley above, Heinz artisans have

The Charles W. Dunn Residence at South Norwalk, Conn., Frank J. Forester, Architect

THE HEINZ ROOFING TILE CO. 3659 COUNCIL ST., LOS ANGELES, CALIF. 101 PARK AVE., NEW YORK DENVER, COLORADO

become supreme.

NO FUSES NO SWITCHES



In the branch circuits

THE Westinghouse type NAB Nofuz panelboards are a radical departure from previous types of lighting control panels. Instead of the conventional toggle switch and fuse, the branch circuits are protected and controlled by automatic circuit-breakers.

These circuit-breakers, which operate on the Deion principle, have many characteristics which make them ideal for general lighting control. There are no fuses to replace when overloads occur. Unnecessary tripping is avoided because of the inverse-timelimit characteristics of the breaker. The calibration of the breaker can not be altered nor its action blocked so as to remove its protective features.

Nofuz panelboards are built with a solid neutral and

are available in capacities of from 2 to 64 circuits in multiples of two circuits. Further information can be obtained from the nearest Westinghouse office.



se

WESTINGHOUSE ELECTRIC & MANUFACTURING COMPANY BROOKLYN WORKS BROOKLYN, NEW YORK SALES OFFICES IN ALL PRINCIPAL CITIES T 30549

D



Products for the Building Industry include:

Circuit-Breakers Fans Fuses Insulating Materials Mazda Lamps Meters Lighting Fixtures Motors and Control Panelboards Ranges Safety Switches Solar Glow Heaters Switchboards Transformers Water Heaters



Insulated and Waterproofed LAID LIKE BOARDS

Roofdecks of Truscon Ferrobord are as easily installed as boards. The six inch wide units interlock along their lengths forming rigid reinforcing ribs which are securely attached to the purlins without perforating the roofdeck. Butt Joint Clips securely join ends of Ferrobord insuring

> a continuous, smooth surface for application of insulation and waterproofing. ((Truscon Ferrobord provides a strong, light-weight, fireproof roofdeck. Its initial low cost is supplemented by savings effected in structural supports. Ferrobord is fur-

> > nished in 18 or 20 gage rust-resisting Armco Ingot Iron and in two depths of ribs. Write for complete information and literature.

The three types—Ferrobord, I-Plates and Ferrodeck—meet any roof condition in new buildingsorreplacementwork.



TRUSCON STEEL COMPANY Youngstown, Ohio STEELDECK ROOF DIVISION

Trussed Concrete Steel Company of Canada, Limited, Walkerville, Ont.

Warehouses and Offices in Principal Cities of the United States and the Dominion of Canada

Section Showing Ferrobord Roofdeck, Insulation and Built-Up Roofing

intentras (expansioned) (erb)